Corey R. Steel
State Court Administrator



Deborah A. Minardi State Probation Administrator

MEMORANDUM

TO: ALL NEW EMPLOYEES

FROM: Administrative Office of the Courts & Probation

RE: Personnel Information Packet

Congratulations on your new job! We welcome you as a new employee of the Nebraska Supreme Court. The staff of the Administrative Office of the Courts/Probation is available to help you get started and answer any questions you may have.

This packet contains information regarding all benefits available to you as an employee of the Nebraska Supreme Court. It is extremely important that you read all the materials very carefully so the decisions you make regarding insurance etc., are those that best fit your needs.

Please note that any insurance coverage you elect will become effective on the 1st day of the month following one full month of employment. You must elect your insurance benefits within 30 days of your hire date. If you do not make your elections within the 30-day time frame, you will be ineligible for coverage until the next open enrollment period. Should you delay your selection and have to wait until the open enrollment period, you will have waiting periods on any pre-existing conditions.

The following is a list of materials included in this packet that need to be completed and submitted on your first day of employment so your employment eligibility can be E-Verified:

- 1. New Employee Status Form or Judicial Information Sheet (Judges only)
- 2. W-4 form
- 3. W-4N form
- 4. Form 1-9, Employment Eligibility Verification form
- 5. Direct Deposit form with a voided check attached

Please make sure you bring verification of all of these items on your first day.

If you have any questions or would like more information after looking at the enclosed Options Guide; you can go to https://link.nebraska.gov. Scroll down the page to the "My Benefits" column and select "Benefit Options".

To enroll in benefits, please go to https://link.nebraska.gov and sign into the Employee Work Center. You will be provided enrollment instructions, a user ID, and temporary password via email from Personnel.

RETIREMENT

All new full-time employees participate in this mandatory benefit immediately upon employment each pay period. Participation is voluntary for permanent part-time employees age 18 or older who work less than 20 hours per week. Nebraska Public Employees Retirement Systems website is https://npers.ne.gov/SelfService/.

PAYCHECKS

All employees will receive their pay on the last working day of the month via mandatory direct deposit. Paychecks can be split between a maximum of 6 financial institutions. You can view your paycheck by going to https://link.nebraska.gov and signing into the Payroll and Financial Center. You will be provided a user ID and temporary password via email from Personnel.

If you have any questions regarding the benefits available to you or your pay, please contact your Personnel Officer listed below:

Christyna Wells - Court Payroll and Benefits for all Employees and Judges 531-810-8016

Christyna.wells@nejudicial.gov

Jacob Widhalm - Payroll for all Court Employees and Judges 531-810-8012

Jacob.widhalm@nejudicial.gov

Angela Lancaster - Payroll for Probation staff 531-810-8013

Angela.lancaster@nejudicial.gov

Melanie Kuenning - Payroll for Probation staff 531-810-8015

Melanie.kuenning@nejudicial.gov

Brenda Gilliland - Payroll for Probation staff 531-810-8014
Brenda.Gilliland@nejudicial.gov

NEW EMPLOYEE STATUS FORM

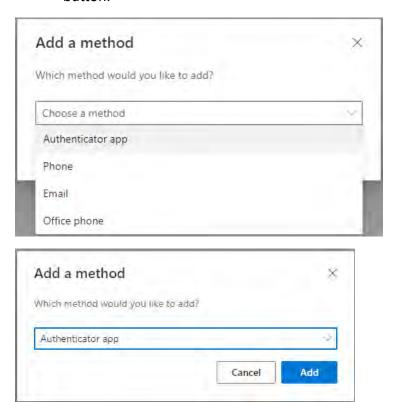
Court/Probat	tion District:	Social	Security No.:
Employees F	Full Name:		
Address:			
City:		State:	Zip:
Home Phone	e Number:		Birth Date:
SEX: Male Fema	le	Marital Status:	Single
Ethnic Group	Hispanic		_Black Asian Other
US Citizen:	Yes No	Military Service	: Yes No
Job Title:			
Depai	rtment Name:		No
	Full Time Part Time		
Temporary:	Full Time Part Time		per Week
Date tempor	ary employment will en	nd:	_
Supervisor's	Signature:		Date:

SSPR and MFA Registration/Contact Information

- 1. Navigate to aka.ms/mysecurityinfo on your computer.
- 2. If the webpage asks for a log in, then log in using your firstname.lastname@nejudicial.gov account.
- 3. While under Security Info on the left menu, select "Add sign-in method"



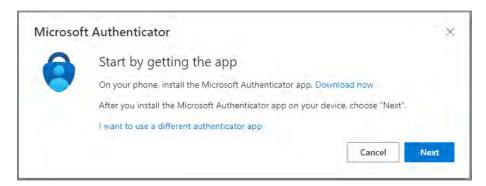
4. Add a method will pop up. Select a contact method from the drop-down list, and then select the Add button.



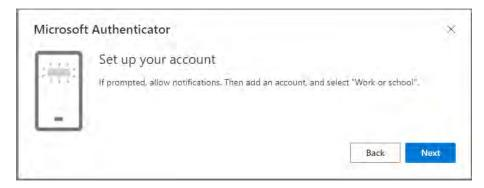
Note: Authenticator App and Phone (text message) are the approved methods for proving your identity.

Microsoft Authenticator method for MFA

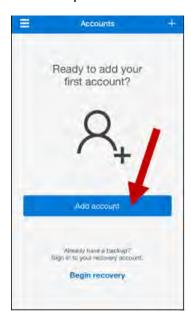
1. If you choose Authenticator as your MFA of choice, you'll get the following popup. You can simply click on the Next button. At this point, open your phone's app store to search for and download Microsoft Authenticator.



2. You can click on the Next button on the following prompt as well.

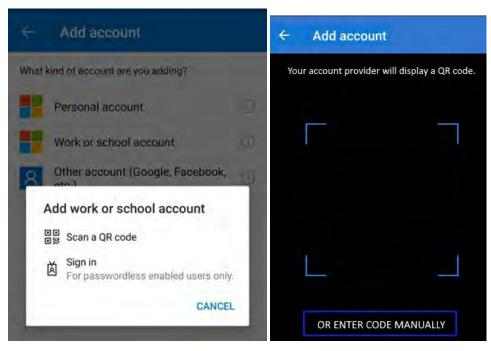


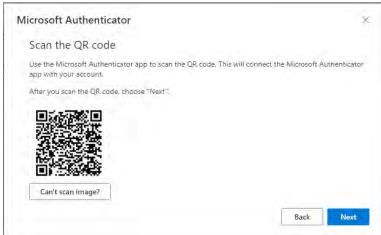
3. On your smartphone, open the Microsoft Authenticator app (it may simply be called Authenticator). Tap on *Add account* if that option shows up or hit the + sign at the top.



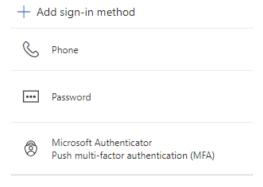
- 4. The app will ask which kind of account you would like to set up. Select *Work or school account*. It will ask you to *Scan a QR code* or *Sign in*.
 - a. If you select *Scan a QR code*, the phone will go into Photo mode. Point your camera to the QR code on your computer screen to add the account.

b. If you select *Sign in*, it will ask for your password. After entering your password and adding your account, you can click on the X in the upper right of the QR code screen as you will not need to use a code.



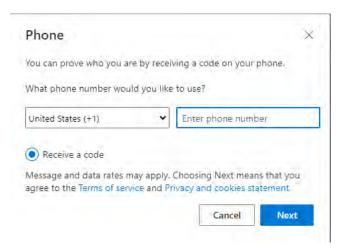


5. You should now see Microsoft Authenticator as a sign-in method on the Security Info page.



Phone (text message) method for MFA.

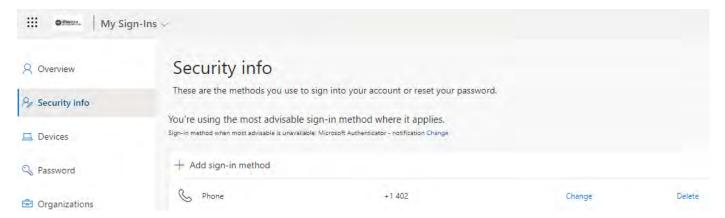
1. When you select Phone as the MFA method, it will ask you to enter a phone number of a device that will always be with you. After entering a phone number, click on Next.



2. Your phone will now receive a text message with a 6-digit code. Enter that code in the prompt and click on Next.



3. Now you should see Phone as a sign-in method on the Security Info page.



Employee's Withholding Certificate

Complete Form W-4 so that your employer can withhold the correct federal income tax from your pay.

Give Form W-4 to your employer.

OMB No. 1545-0074

Internal Revenue Se		bject to review by the IRS.		
Step 1:	(a) First name and middle initial Last na	ime	(b) So	cial security number
Enter Personal Information	Address City or town, state, and ZIP code		name of card? It credit for contact	our name match the on your social security f not, to ensure you get or your earnings, : SSA at 800-772-1213
			or go to	www.ssa.gov.
	(c) Single or Married filing separately			
	Married filing jointly or Qualifying surviving spouse Head of household (Check only if you're unmarried and	pay more than half the costs of keeping up a home for you	irself and	d a qualifying individual '
	ps 2-4 ONLY if they apply to you; otherwise, skip on from withholding, and when to use the estimator	p to Step 5. See page 2 for more information		
Step 2: Multiple Job or Spouse	s also works. The correct amount of withholdi	one job at a time, or (2) are married filing joir ng depends on income earned from all of the		
Works	or your spouse have self-employment in	F 657	*CONTRACTOR NAME	Steps 3–4). If you
		ge 3 and enter the result in Step 4(c) below; o		
	and the control of th	check this box. Do the same on Form W-4 foo) if pay at the lower paying job is more than be accurate		Artification in the contract of the contract o
	ps 3–4(b) on Form W-4 for only ONE of these job ate if you complete Steps 3–4(b) on the Form W-4 t		s. (You	r withholding will
Step 3:	If your total income will be \$200,000 or less	(\$400,000 or less if married filing jointly):		
Claim	Multiply the number of qualifying children	under age 17 by \$2,000 <u>\$</u>	9	
Dependent and Other	Multiply the number of other dependents	s by \$500 <u>\$</u>	R	
Credits	Add the amounts above for qualifying child this the amount of any other credits. Enter the		3	\$
Step 4 (optional):		want tax withheld for other income you ding, enter the amount of other income here.		
Other	This may include interest, dividends, and	retirement income	4(a)	\$
Adjustments	(b) beautions. If you expect to claim acad	ctions other than the standard deduction and Deductions Worksheet on page 3 and enter	4(b)	\$
	(c) Extra withholding. Enter any additional t	ax you want withheld each pay period	4(c)	\$
Step 5: Sign Here	Under penalties of perjury, I declare that this certificate,	o the best of my knowledge and belief, is true, co	rrect, a	nd complete.
	Employee's signature (This form is not valid unl	ess you sign it.) Dat	e	
Employers Only	Employer's name and address		Employe number	er identification (EIN)

Form W-4 (2024) Page **2**

General Instructions

Section references are to the Internal Revenue Code.

Future Developments

For the latest information about developments related to Form W-4, such as legislation enacted after it was published, go to www.irs.gov/FormW4.

Purpose of Form

Complete Form W-4 so that your employer can withhold the correct federal income tax from your pay. If too little is withheld, you will generally owe tax when you file your tax return and may owe a penalty. If too much is withheld, you will generally be due a refund. Complete a new Form W-4 when changes to your personal or financial situation would change the entries on the form. For more information on withholding and when you must furnish a new Form W-4, see Pub. 505, Tax Withholding and Estimated Tax.

Exemption from withholding. You may claim exemption from withholding for 2024 if you meet both of the following conditions: you had no federal income tax liability in 2023 and you expect to have no federal income tax liability in 2024. You had no federal income tax liability in 2023 if (1) your total tax on line 24 on your 2023 Form 1040 or 1040-SR is zero (or less than the sum of lines 27, 28, and 29), or (2) you were not required to file a return because your income was below the filing threshold for your correct filing status. If you claim exemption, you will have no income tax withheld from your paycheck and may owe taxes and penalties when you file your 2024 tax return. To claim exemption from withholding, certify that you meet both of the conditions above by writing "Exempt" on Form W-4 in the space below Step 4(c). Then, complete Steps 1(a), 1(b), and 5. Do not complete any other steps. You will need to submit a new Form W-4 by February 15, 2025.

Your privacy. Steps 2(c) and 4(a) ask for information regarding income you received from sources other than the job associated with this Form W-4. If you have concerns with providing the information asked for in Step 2(c), you may choose Step 2(b) as an alternative; if you have concerns with providing the information asked for in Step 4(a), you may enter an additional amount you want withheld per pay period in Step 4(c) as an alternative.

When to use the estimator. Consider using the estimator at www.irs.gov/W4App if you:

- 1. Expect to work only part of the year;
- Receive dividends, capital gains, social security, bonuses, or business income, or are subject to the Additional Medicare Tax or Net Investment Income Tax; or
- 3. Prefer the most accurate withholding for multiple job situations.

Self-employment. Generally, you will owe both income and self-employment taxes on any self-employment income you receive separate from the wages you receive as an employee. If you want to pay these taxes through withholding from your wages, use the estimator at www.irs.gov/W4App to figure the amount to have withheld.

Nonresident alien. If you're a nonresident alien, see Notice 1392, Supplemental Form W-4 Instructions for Nonresident Aliens, before completing this form.

Specific Instructions

Step 1(c). Check your anticipated filing status. This will determine the standard deduction and tax rates used to compute your withholding.

Step 2. Use this step if you (1) have more than one job at the same time, or (2) are married filing jointly and you and your spouse both work.

Option (a) most accurately calculates the additional tax you need to have withheld, while option (b) does so with a little less accuracy.

Instead, if you (and your spouse) have a total of only two jobs, you may check the box in option (c). The box must also be checked on the Form W-4 for the other job. If the box is checked, the standard deduction and tax brackets will be cut in half for each job to calculate withholding. This option is accurate for jobs with similar pay; otherwise, more tax than necessary may be withheld, and this extra amount will be larger the greater the difference in pay is between the two jobs.



Multiple jobs. Complete Steps 3 through 4(b) on only one Form W-4. Withholding will be most accurate if you do this on the Form W-4 for the highest paying job.

Step 3. This step provides instructions for determining the amount of the child tax credit and the credit for other dependents that you may be able to claim when you file your tax return. To qualify for the child tax credit, the child must be under age 17 as of December 31, must be your dependent who generally lives with you for more than half the year, and must have the required social security number. You may be able to claim a credit for other dependents for whom a child tax credit can't be claimed, such as an older child or a qualifying relative. For additional eligibility requirements for these credits, see Pub. 501, Dependents, Standard Deduction, and Filing Information. You can also include other tax credits for which you are eligible in this step, such as the foreign tax credit and the education tax credits. To do so, add an estimate of the amount for the year to your credits for dependents and enter the total amount in Step 3. Including these credits will increase your paycheck and reduce the amount of any refund you may receive when you file your tax return.

Step 4 (optional).

Step 4(a). Enter in this step the total of your other estimated income for the year, if any. You shouldn't include income from any jobs or self-employment. If you complete Step 4(a), you likely won't have to make estimated tax payments for that income. If you prefer to pay estimated tax rather than having tax on other income withheld from your paycheck, see Form 1040-ES, Estimated Tax for Individuals.

Step 4(b). Enter in this step the amount from the Deductions Worksheet, line 5, if you expect to claim deductions other than the basic standard deduction on your 2024 tax return and want to reduce your withholding to account for these deductions. This includes both itemized deductions and other deductions such as for student loan interest and IRAs.

Step 4(c). Enter in this step any additional tax you want withheld from your pay each pay period, including any amounts from the Multiple Jobs Worksheet, line 4. Entering an amount here will reduce your paycheck and will either increase your refund or reduce any amount of tax that you owe.

Step 2(b) - Multiple Jobs Worksheet (Keep for your records.)



If you choose the option in Step 2(b) on Form W-4, complete this worksheet (which calculates the total extra tax for all jobs) on **only ONE** Form W-4. Withholding will be most accurate if you complete the worksheet and enter the result on the Form W-4 for the highest paying job. To be accurate, submit a new Form W-4 for all other jobs if you have not updated your withholding since 2019.

Note: If more than one job has annual wages of more than \$120,000 or there are more than three jobs, see Pub. 505 for additional tables; or, you can use the online withholding estimator at www.irs.gov/W4App.

,1	i	\$					
2	2c below. Otherwise, skip to line 3.						
	a Find the amount from the appropriate table on page 4 using the annual wages from the highest paying job in the "Higher Paying Job" row and the annual wages for your next highest paying job in the "Lower Paying Job" column. Find the value at the intersection of the two household salaries and enter that value on line 2a	2a	\$				
	b Add the annual wages of the two highest paying jobs from line 2a together and use the total as the wages in the "Higher Paying Job" row and use the annual wages for your third job in the "Lower Paying Job" column to find the amount from the appropriate table on page 4 and enter this amount on line 2b	2b	\$				
	c Add the amounts from lines 2a and 2b and enter the result on line 2c	2c	\$				
3	Enter the number of pay periods per year for the highest paying job. For example, if that job pays weekly, enter 52; if it pays every other week, enter 26; if it pays monthly, enter 12, etc.	3					
4	Divide the annual amount on line 1 or line 2c by the number of pay periods on line 3. Enter this amount here and in Step 4(c) of Form W-4 for the highest paying job (along with any other additional amount you want withheld)	4	\$				
	Step 4(b) - Deductions Worksheet (Keep for your records.)		#				
1	Enter an estimate of your 2024 itemized deductions (from Schedule A (Form 1040)). Such deductions may include qualifying home mortgage interest, charitable contributions, state and local taxes (up to \$10,000), and medical expenses in excess of 7.5% of your income.	1	\$				
2	Enter: * \$29,200 if you're married filing jointly or a qualifying surviving spouse * \$21,900 if you're head of household * \$14,600 if you're single or married filing separately	2	\$				
3	If line 1 is greater than line 2, subtract line 2 from line 1 and enter the result here. If line 2 is greater than line 1, enter "-0-"	3	\$				
4	Enter an estimate of your student loan interest, deductible IRA contributions, and certain other adjustments (from Part II of Schedule 1 (Form 1040)). See Pub. 505 for more information	4	\$				
5	Add lines 3 and 4. Enter the result here and in Step 4(b) of Form W-4	5	\$				

Privacy Act and Paperwork Reduction Act Notice. We ask for the information on this form to carry out the Internal Revenue laws of the United States, Internal Revenue Code sections 3402(f)(2) and 6109 and their regulations require you to provide this information; your employer uses it to determine your federal income tax withholding. Failure to provide a properly completed form will result in your being treated as a single person with no other entries on the form; providing fraudulent information may subject you to penalties. Routine uses of this information include giving it to the Department of Justice for civil and criminal litigation; to cities, states, the District of Columbia, and U.S. commonwealths and territories for use in administering their tax laws; and to the Department of Health and Human Services for use in the National Directory of New Hires. We may also disclose this information to other countries under a tax treaty, to federal and state agencies to enforce federal nontax criminal laws, or to federal law enforcement and intelligence agencies to combat terrorism.

You are not required to provide the information requested on a form that is subject to the Paperwork Reduction Act unless the form displays a valid OMB control number. Books or records relating to a form or its instructions must be retained as long as their contents may become material in the administration of any Internal Revenue law. Generally, tax returns and return information are confidential, as required by Code section 6103.

The average time and expenses required to complete and file this form will vary depending on individual circumstances. For estimated averages, see the instructions for your income tax return.

If you have suggestions for making this form simpler, we would be happy to hear from you. See the instructions for your income tax return.

Higher Paying Job			Married		-		g Survivi al Taxable					
Annual Taxable Wage & Salary	\$0 - 9,999	\$10,000 - 19,999	\$20,000 - 29,999	\$30,000 - 39,999	\$40,000 - 49,999	- An in		\$70,000 - 79,999		\$90,000 -	\$100,000 - 109,999	- \$110,000 - 120,000
\$0 - 9,999	\$0	\$0	\$780	\$850	\$940	\$1,020	\$1,020	\$1,020	\$1,020	\$1,020	\$1,020	\$1,370
\$10,000 - 19,999	0	780	1,780	1,940	2,140	2,220	2,220	2,220	2,220	2,220	2,570	3,570
\$20,000 - 29,999	780	1,780	2,870	3,140	3,340	3,420	3,420	3,420	3,420	3,770	4,770	5,770
\$30,000 - 39,999	850	1,940	3,140	3,410	3,610	3,690	3,690	3,690	4,040	5,040	6,040	7,040
\$40,000 - 49,999	940	2,140	3,340	3,610	3,810	3,890	3,890	4,240	5,240	6,240	7,240	8,240
\$50,000 - 59,999	1,020	2,220	3,420	3,690	3,890	3,970	4,320	5,320	6,320	7,320	8,320	9,320
\$60,000 - 69,999	1,020	2,220	3,420	3,690	3,890	4,320	5,320	6,320	7,320	8,320	9,320	10,320
\$70,000 - 79,999	1,020	2,220	3,420	3,690	4,240	5,320	6,320	7,320	8,320	9,320	10,320	11,320
\$80,000 - 99,999	1,020	2,220	3,620	4,890	6,090	7,170	8,170	9,170	10,170	11,170	12,170	13,170
\$100,000 - 149,999	1,870	4,070	6,270	7,540	8,740	9,820	10,820	11,820	12,830	14,030	15,230	16,430
\$150,000 - 239,999	1,960	4,360	6,760	8,230	9,630	10,910	12,110	13,310	14,510	15,710	16,910	18,110
\$240,000 - 259,999	2,040	4,440	6,840	8,310	9,710	10,990	12,190	13,390	14,590	15,790	16,990	18,190
\$260,000 - 279,999	2,040	4,440	6,840	8,310	9,710	10,990	12,190	13,390	14,590	15,790	16,990	18,190
\$280,000 - 299,999	2,040	4,440	6,840	8,310	9,710	10,990	12,190	13,390	14,590	15,790	16,990	18,380
\$300,000 - 319,999	2,040	4,440	6,840	8,310	9,710	10,990	12,190	13,390	14,590	15,980	17,980	19,980
\$320,000 - 364,999	2,040	4,440	6,840	8,310	9,710	11,280	13,280	15,280	17,280	19,280	21,280	23,280
\$365,000 - 524,999	2,720	6,010	9,510	12,080	14,580	16,950	19,250	21,550	23,850	26,150	28,450	30,750
\$525,000 and over	3,140	6,840	10,540	13,310	16,010	18,590	21,090	23,590	26,090	28,590	31,090	33,590
*******	512.05	1 -11-11	A-1-	Single o	100						1 2000	1
Higher Paying Job							al Taxable		Salary			
Annual Taxable Wage & Salary	\$0 - 9,999	\$10,000 - 19,999	\$20,000 - 29,999	\$30,000 - 39,999	\$40,000 - 49,999		\$60,000 - 69,999	\$70,000 - 79,999		\$90,000 - 99,999	\$100,000 - 109,999	\$110,000 - 120,000
\$0 - 9,999	\$240	\$870	\$1,020	\$1,020	\$1,020	\$1,540	\$1,870	\$1,870	\$1,870	\$1,870	\$1,910	\$2,040
\$10,000 - 19,999	870	1,680	1,830	1,830	2,350	3,350	3,680	3,680	3,680	3,720	3,920	4,050
\$20,000 - 29,999	1,020	1,830	1,980	2,510	3,510	4,510	4,830	4,830	4,870	5,070	5,270	5,400
\$30,000 - 39,999	1,020	1,830	2,510	3,510	4,510	5,510	5,830	5,870	6,070	6,270	6,470	6,600
\$40,000 - 59,999	1,390	3,200	4,360	5,360	6,360	7,370	7,890	8,090	8,290	8,490	8,690	8,820
\$60,000 - 79,999	1,870	3,680	4,830	5,840	7,040	8,240	8,770	8,970	9,170	9,370	9,570	9,700
\$80,000 - 99,999	1,870	3,690	5,040	6,240	7,440	8,640	9,170	9,370	9,570	9,770	9,970	10,810
\$100,000 - 124,999	2,040	4,050	5,400	6,600	7,800	9,000	9,530	9,730	10,180	11,180	12,180	13,120
\$125,000 - 149,999	2,040	4,050	5,400	6,600	7,800	9,000	10,180	11,180	12,180	13,180	14,180	15,310
\$150,000 - 174,999	2,040	4,050	5,400	6,860	8,860	10,860	12,180	13,180	14,230	15,530	16,830	18,060
\$175,000 - 199,999	2,040	4,710	6,860	8,860	10,860	12,860	14,380	15,680	16,980	18,280	19,580	20,810
\$200,000 - 249,999	2,720	5,610	8,060	10,360	12,660	14,960	16,590	17,890	19,190	20,490	21,790	23,020
\$250,000 - 399,999	2,970	6,080	8,540	10,840	13,140	15,440	17,060	18,360	19,660	20,960	22,260	23,500
\$400,000 - 449,999	2,970	6,080	8,540	10,840	13,140	15,440	17,060	18,360	19,660	20,960	22,260	23,500
\$450,000 and over	3,140	6,450	9,110	11,610	14,110	16,610	18,430	19,930	21,430	22,930	24,430	25,870
,	-,,,,,,	- 0,100	,,,,,			Househo		10,000	2.,,100	22,000		20,070
Higher Paying Job							al Taxable	Wage &	Salary			
Annual Taxable Wage & Salary	\$0 - 9,999	\$10,000 - 19,999	\$20,000 - 29,999	\$30,000 - 39,999	\$40,000 - 49,999	The second	\$60,000 - 69,999	\$70,000 - 79,999		\$90,000 -	\$100,000	\$110,000 - 120,000
\$0 - 9,999	\$0	\$510	\$850	\$1,020	\$1,020	\$1,020	\$1,020	\$1,220	\$1,870	\$1,870	\$1,870	\$1,960
\$10,000 - 19,999	510	1,510	2,020	2,220	2,220	2,220	2,420	3,420	4,070	4,070	4,160	4,360
\$20,000 - 29,999	850	2,020	2,560	2,760	2,760	2,960	3,960	4,960	5,610	5,700	5,900	6,100
\$30,000 - 39,999	1,020	2,220	2,760	2,960	3,160	4,160	5,160	6,160	6,900	7,100	7,300	7,500
\$40,000 - 59,999	1,020	2,220	2,810	4,010	5,010	6,010	7,070	8,270	9,120	9,320	9,520	9,720
\$60,000 - 79,999	1,070	3,270	4,810	6,010	7,070	8,270	9,470	10,670	11,520	11,720	11,920	12,120
\$80,000 - 99,999	1,870	4,070	5,670	7,070	8,270	9,470	10,670	11,870	12,720	12,920	13,120	13,450
\$100,000 - 124,999	2,020	4,420	6,160	7,560	8,760	9,960	11,160	12,360	13,210	13,880	14,880	15,880
\$125,000 - 149,999	2,040	4,440	6,180	7,580	8,780	9,980	11,250	13,250	14,900	15,900	16,900	17,900
\$150,000 - 174,999	2,040	4,440	6,180	7,580	9,250	11,250	13,250	15,250	16,900	18,030	19,330	20,630
\$175,000 - 199,999	2,040	4,510	7,050	9,250	11,250	13,250	15,250	17,530	19,480	20,780	22,080	23,380
\$200,000 - 249,999	2,720	5,920	8,620	11,120	13,420	15,720	18,020	20,320	22,270	23,570	24,870	26,170
\$250,000 - 449,999	2,970	6,470	9,310	11,810	14,110	16,410	18,710	21,010	22,960	24,260	25,560	26,860
	3,140	6,840	9,880	12,580	15,080	17,580	20,080	22,580	24,730	26,230	27,730	29,230



Nebraska Withholding Allowance Certificate

• Whether you are entitled to claim a certain number of allowances or exemption from withholding is subject to review by the Nebraska Department of Revenue (DOR).

FORM W-4N

Your First Name and Initial	Last Name	Your Social Security Number
Current Mailing Address (Number and Street or PO Bo	<u> </u> x)	
		Single Married Filing Jointly or Qualifying Widow(er)
City	Note: If married, filing separately, or spouse is a nonresident alien, check the "Single" box. Individuals filing income tax returns with a "Head of Household" status check the "Single" box.	
Total number of allowances you are clair	ming (from line 4f on the worksheet below	v)
 Additional amount, if any, you want with I claim exemption from withholding and of the following conditions for exemption 	can provide satisfactory evidence to my .	employer that I meet both
	all Nebraska income tax withheld becaus	
The state of the s	raska income tax withheld because I exp	-
<u> </u>	meet both conditions, write "Exempt" he	
_	at I have examined this certificate and to the best of	my knowledge and belief, it is correct and complete.
sign		
here Employee's or Other Payee's Signature	9	
— — — Separate here and giv	ve Form W-4N to your employer or payor. K	eep the bottom part for your records. — — — —
	Personal Allowances Works • Keep for your records.	sheet
Allowances approximate tax deductio including, but not limited to, filing statutax return.	ns that may reduce your tax liability. The us, how many jobs you have, and how many	number of allowances is determined by many factors y children or dependents that you claim on your income
	N are used by your employer or payor to d et your Nebraska state income tax obligation	letermine the Nebraska state income tax withheld from on.
4 a Enter "1" for yourself if no one else of	can claim you as a dependent	4a
b Enter "1" if:		
You are single and have only one		
You are single and have only one You are married bays only one is	pension; b, and your spouse does not work; or	
-	your spouse's wages (or the total of both	for the year) are \$1,500
	e pension	
	nay choose to enter "-0-" if you are marrie	
	ion or more than one job. (Entering "-0-"	
- ·		
	exemptions (other than your spouse or yo	
•	is is the number of children and depende	
	lify for either the child or dependent tax c	
	usehold on your income tax return	
f Enter total of lines a through e here a	and an United Allebasia (Nietas This areas had a	
exemptions you claim on your Nebra		different from the number of

Instructions

Purpose. The Nebraska WIthholding Allowance Certificate, Nebraska Form W-4N, was developed due to significant differences between the federal and Nebraska laws regarding standard deductions and because personal exemption credits are allowed on the Nebraska income tax return.

The Nebraska Form W-4N will be used by your employer in conjunction with the <u>Nebraska Circular EN</u> to determine the correct Nebraska income tax withholding. For every federal Form W-4 employers receive, after January 1, 2020 a Nebraska Form W-4N must be completed. If you did not complete a federal Form W-4 prior to January 1, 2020 or beginning January 1, 2020 completed a federal Form W-4 but did not submit a Nebraska Form W-4N, your employer must withhold as if you were single and claimed no withholding allowances.

Nebraska taxpayers that receive pension or annuity payments may also use a Nebraska Form W-4N to determine the correct withholding for those payments. Beginning January 1, 2022, the Nebraska Form W-4N will be used by your pension or annuity payor in conjunction with the Nebraska Circular EN to determine the correct Nebraska income tax withholding when the federal Form W-4P is completed on or after January 1, 2022.

Withholding allowances directly affect how much money is withheld. The amount withheld is reduced for each allowance taken. Depending on your personal circumstances, you may not want to claim every allowance you are eligible to take. If you do not have enough state income tax withheld, you may incur a penalty for underpayment of estimated tax.

There are penalties for not paying enough Nebraska income tax during the year, either through withholding or estimated tax payments. You may want to complete the worksheet in the Nebraska Individual Estimated Income Tax Payment Vouchers booklet to compute an estimated tax liability.

For Employees

Complete the Nebraska Form W-4N so your employer can withhold the correct Nebraska income tax from your wage payment. When your personal or financial situation changes, consider completing a new Nebraska Form W-4N.

If you are an employee claiming exemption from withholding, skip lines 1 and 2, write "exempt" on line 3, and sign the form to validate it. **An exemption is valid for only 1 year**. You must give your employer a new Nebraska Form W-4N by February 15 each year to continue your exemption. You cannot claim exemption from withholding if another person can claim you on their tax return; and your total income exceeds \$1,100 and includes more than \$350 of unearned income.

If your employer is subject to the special withholding procedures specified in the Nebraska Circular EN, you may be required to submit documentation to your employer to support your claim for exemption from withholding.

For Employers

An employer may withhold an amount that is less than 1.5% of the employee's taxable wages if the employee provides sufficient documentation to verify that a lesser amount of income tax withholding is justified in the employee's particular circumstance. Documentation may include:

- Verification of the number of children/dependents;
- Marital status; or
- The amount of itemized deductions.

Without documentation, the employee's income tax withholding must be set either at 1.5% or within the non-shaded area of the income tax withholding tables in the Nebraska Circular EN for the employee's taxable wage.

Penalties. An employer may be subject to a penalty of up to \$1,000 for each employee under-withheld if the employee's low income tax withholding is not substantiated.

A taxpayer who intentionally claims an excessive number of exemptions is guilty of a Class II misdemeanor.

Any person who willfully attempts to evade the Nebraska income tax is guilty of a Class IV felony.

Any person who willfully fails to withhold, deduct, and truthfully account for and pay over any income tax withheld is guilty of a Class IV felony.

Pensions and Annuities

For periodic payments of employer-provided pensions and annuities, the income tax withholding is determined in the same manner as income tax withholding from wages. Payees with periodic payments from employer-provided pensions and annuities are subject to Nebraska income tax withholding when the payee (recipient) has elected the payor to withhold federal income tax from the payments. Payors must use the same number of allowances and the marital status as claimed by the payee on the Withholding Certificate for Pension or Annuity Payments, Federal Form W-4P, filed with the payor if the federal Form W-4P was completed prior to January 1, 2022. If the payee completes a federal Form W-4P on or after January 1, 2022, a Nebraska Form W-4N must be completed for Nebraska income tax withholding purposes.

Payees that chose not to have federal income tax withheld on the federal Form W-4P may elect to be exempt from withholding income tax for Nebraska on the Nebraska Form W-4N. Payees completing the Nebraska Form W-4N may skip lines 1 and 2 and write "exempt" on line 3 of the Nebraska Form W-4N. If you change the federal Form W-4P to withhold federal income tax, you must complete a new Nebraska Form W-4N to withhold Nebraska income tax.

For pension and annuity payments, the Nebraska Form W-4N exemption stays in effect until you change the federal Form W-4P to withhold federal income tax or you change the Form W-4N to withhold Nebraska income tax without changing the federal Form W-4P to withhold federal income tax.

Note: Nonperiodic payments or eligible rollover distributions are subject to Nebraska income tax to be withheld at a rate of 5% of the distributions and cannot be exempt from income tax withholding.

For nonperiodic payments or eligible rollover distributions subject to either the 10% or 20% federal income tax withholding rate, Nebraska income tax will be withheld at a rate of 5% of the distribution. A taxpayer may request to have additional Nebraska income tax withheld by completing a Nebraska Form W-4N. Do not give a federal Form W-4P to your payor unless you want an additional amount withheld for Nebraska income tax. Also payees who are not required to have federal income tax withheld, may request to have state income tax withheld by completing a Nebraska Form W-4N.



Employment Eligibility Verification

Department of Homeland Security

U.S. Citizenship and Immigration Services

USCIS Form I-9

OMB No.1615**-**0047 Expires 07/31/2026

START HERE: Employers must ensure the form instructions are available to employees when completing this form. Employers are liable for failing to comply with the requirements for completing this form. See below and the Instructions.

ANTI-DISCRIMINATION NOTICE: All employees can choose which acceptable documentation to present for Form I-9. Employers cannot ask employees for documentation to verify information in **Section 1**, or specify which acceptable documentation employees must present for **Section 2** or Supplement B, Reverification and Rehire. Treating employees differently based on their citizenship, immigration status, or national origin may be illegal.

Section 1. Employee day of employment,	Information out not before	n and Attesta re accepting a	ation: Emp a job offer.	oloy	ees must comp	lete an	nd sign	Section Section	on 1 of Fo	orm I-9 n	no late	er than the first
Last Name (Family Name)		First Na	ame (Given N	ame)	Middle	Initial (i	if any)	Other Last	Names Us	sed (if a	any)
Address (Street Number an	d Name)	l	Apt. Numbe	er (it	f any) City or Towr	1				State		ZIP Code
Date of Birth (mm/dd/yyyy)	U.S. So	cial Security Num	nber E	mpl	loyee's Email Addres	s				Employee	s's Tele	phone Number
I am aware that federal provides for imprisonr fines for false stateme use of false document connection with the co this form. I attest, und of perjury, that this inf	1. A citiz 2. A non 3. A lawf	1. A citizen of the United States 2. A noncitizen national of the United States (See Instructions.) 3. A lawful permanent resident (Enter USCIS or A-Number.) 4. A noncitizen (other than Item Numbers 2. and 3. above) authorized to work until (exp. date, if any)								,		
including my selection attesting to my citizens immigration status, is correct.	of the box ship or	If you check Ite	lumber		nter one of these: Form I-94 Admission	on Numl	ber	Forei	gn Passpo	rt Number	r and C	Country of Issuance
Signature of Employee							Today'	's Date (mm/dd/yyyy	′)		
If a preparer and/or tr	anslator assis	ted you in comp	leting Sectio	n 1,	, that person MUST	comple	te the P	reparer	and/or Tra	nslator Ce	ertifica	tion on Page 3.
Section 2. Employer business days after the e authorized by the Secreta documentation in the Add	mployee's firs	st day of employ ocumentation fr ation box; see	yment, and om List A C Instructions	mus OR a	st physically exam a combination of d	ine, or ocumer	ntative examir ntation	ne cons from Li	istent with st B and L	nd sign Se an a l tern ist C. En	ative per ter and	procedure y additional
		List A		OR _	Lis	st B		A	ND		List	: C
Document Title 1												
Issuing Authority												
Document Number (if any)												
Expiration Date (if any)				A -1-								
Document Title 2 (if any)				Aac	ditional Informati	on						
Issuing Authority												
Document Number (if any)												
Expiration Date (if any)												
Document Title 3 (if any)												
Issuing Authority												
Document Number (if any)												
Expiration Date (if any)					Check here if you u	used an a	alternati	ive proce	edure autho	rized by DI	HS to e	examine documents.
Certification: I attest, unde employee, (2) the above-lis best of my knowledge, the	ted document	ation appears to	be genuine	and	to relate to the em					First Day (mm/dd/		nployment
Last Name, First Name and	Title of Employe	er or Authorized R	depresentative	9	Signature of Em	ployer o	or Author	rized Re	presentative	Э	Today	/'s Date (mm/dd/yyyy)
Employer's Business or Orga	anization Name		Employ	/er's	Business or Organiz	zation Ad	ddress,	City or T	own, State,	ZIP Code	1	

Form I-9 Edition 08/01/23 Page 1 of 4

LISTS OF ACCEPTABLE DOCUMENTS

All documents containing an expiration date must be unexpired.

* Documents extended by the issuing authority are considered unexpired.

Employees may present one selection from List A or a combination of one selection from List B and one selection from List C.

Examples of many of these documents appear in the Handbook for Employers (M-274).

LIST A		LIST B	LIST C								
Documents that Establish Both Identity and Employment Authorization	OR	Documents that Establish Identity AN	D Documents that Establish Employment Authorization								
U.S. Passport or U.S. Passport Card Permanent Resident Card or Alien Registration Receipt Card (Form I-551)		Driver's license or ID card issued by a State or outlying possession of the United States provided it contains a photograph or information such as name, date of birth,	A Social Security Account Number card, unless the card includes one of the following restrictions:								
Foreign passport that contains a temporary I-551 stamp or temporary I-551 printed notation on a machine-readable immigrant visa Employment Authorization Document		- 		gender, height, eye color, and address 2. ID card issued by federal, state or local government agencies or entities, provided it contains a photograph or information such as name, date of birth, gender, height, eye color,	(2) VALID FOR WORK ONLY WITH INS AUTHORIZATION (3) VALID FOR WORK ONLY WITH DHS AUTHORIZATION						
that contains a photograph (Form I-766) 5. For an individual temporarily authorized		and address 3. School ID card with a photograph	2. Certification of report of birth issued by the Department of State (Forms DS-1350,								
to work for a specific employer because of his or her status or parole:		4. Voter's registration card	FS-545, FS-240) 3. Original or certified copy of birth certificate								
a. Foreign passport; and		5. U.S. Military card or draft record	issued by a State, county, municipal authority, or territory of the United States								
b. Form I-94 or Form I-94A that has the following:		6. Military dependent's ID card	bearing an official seal 4. Native American tribal document								
(1) The same name as the		7. U.S. Coast Guard Merchant Mariner Card	Value American India document U.S. Citizen ID Card (Form I-197)								
passport; and (2) An endorsement of the		8. Native American tribal document	6. Identification Card for Use of Resident								
individual's status or parole as long as that period of	-	Driver's license issued by a Canadian government authority	Citizen in the United States (Form I-179)								
endorsement has not yet expired and the proposed employment is not in conflict with any restrictions or		-								For persons under age 18 who are unable to present a document listed above:	7. Employment authorization document issued by the Department of Homeland Security
limitations identified on the form.									10. School record or report card	For examples, see Section 7 and Section 13 of the M-274 on uscis.gov/i-9-central.	
6. Passport from the Federated States of Micronesia (FSM) or the Republic of the							11. Clinic, doctor, or hospital record	The Form I-766, Employment			
Marshall Islands (RMI) with Form I-94 or Form I-94A indicating nonimmigrant admission under the Compact of Free Association Between the United States and the FSM or RMI		12. Day-care or nursery school record	Authorization Document, is a List A, Item Number 4. document, not a List C document.								
		Acceptable Receipts									
May be prese	ntec	d in lieu of a document listed above for a to	emporary period.								
		For receipt validity dates, see the M-274.									
Receipt for a replacement of a lost, stolen, or damaged List A document.	OR	Receipt for a replacement of a lost, stolen, or damaged List B document.	Receipt for a replacement of a lost, stolen, or damaged List C document.								
Form I-94 issued to a lawful permanent resident that contains an I-551 stamp and a photograph of the individual.											
Form I-94 with "RE" notation or refugee stamp issued to a refugee.											

^{*}Refer to the Employment Authorization Extensions page on <u>I-9 Central</u> for more information.

Form I-9 Edition 08/01/23 Page 2 of 4



Last Name (Family Name) from Section 1.

Last Name (Family Name)

Address (Street Number and Name)

Supplement A, Preparer and/or Translator Certification for Section 1

Department of Homeland Security

U.S. Citizenship and Immigration Services

First Name (Given Name) from Section 1.

USCIS Form I-9 Supplement A OMB No. 1615-0047 Expires 07/31/2026

Middle Initial (if any)

ZIP Code

Middle initial (if any) from Section 1.

State

r	Instructions: This supplement must be completed by any preparer and/or translator who assists an employee in completing Section 1 of Form I-9. The preparer and/or translator must enter the employee's name in the spaces provided above. Each preparer or translator must complete, sign, and date a separate certification area. Employers must retain completed supplement sheets with the employee's completed Form I-9.								
I attest, under penalty of perjury, that I have assisted in the completion of Section 1 of this form and that to the best of my knowledge the information is true and correct.									
;	Signature of Preparer or Translator	Da	te (mm/dd/yyyy)						

First Name (Given Name)

City or Town

I attest, under penalty of perjury, that I have assisted in the completion of Section 1 of this form and that to the best of my knowledge the information is true and correct.

knowledge the information is true and correct.									
Signature of Preparer or Translator			Date (mm/	/dd/yyyy)					
Last Name (Family Name)	First I	Name (Given Name)			Middle Initial (if any)				
Address (Street Number and Name)		City or Town		State	ZIP Code				

I attest, under penalty of perjury, that I have assisted in the completion of Section 1 of this form and that to the best of my knowledge the information is true and correct.

Signature of Preparer or Translator			Date (mm.	/dd/yyyy)	
Last Name (Family Name)	First I	Name (Given Name)			Middle Initial (if any)
Address (Street Number and Name)	•	City or Town		State	ZIP Code

I attest, under penalty of perjury, that I have assisted in the completion of Section 1 of this form and that to the best of my knowledge the information is true and correct.

Signature of Preparer or Translator			Date (mn	n/dd/yyyy)	
Last Name (Family Name)	First I	Name (Given Name)		Middle Initial (if any)	
Address (Street Number and Name)		City or Town		State	ZIP Code

Form I-9 Edition 08/01/23 Page 3 of 4



Supplement B, **Reverification and Rehire (formerly Section 3)**

Department of Homeland Security

U.S. Citizenship and Immigration Services

USCIS Form I-9 **Supplement B** OMB No. 1615-0047 Expires 07/31/2026

Last Name (Family Name) from Section 1.	First Name (Given Name) from Section 1.	Middle initial (if any) from Section 1 .

Instructions: This supplement replaces Section 3 on the previous version of Form I-9. Only use this page if your employee requires

the employee's name in the completing this page. Kee	e fields above. Use a new s	section for each reverifica mployee's Form I-9 record	completed, or provides procition or rehire. Review the Folia. Additional guidance can be	orm I-9 i	nstructions	
Date of Rehire (if applicable)	New Name (if applicable)					
Date (mm/dd/yyyy)	Last Name (Family Name)		First Name (Given Name)			Middle Initial
	l ee requires reverification, you prization. Enter the document		present any acceptable List A o pelow.	or List C	documentati	ion to show
Document Title		Document Number (if any)		Expirat	ion Date (if any	y) (mm/dd/yyyy)
			yee is authorized to work in o be genuine and to relate to			
Name of Employer or Authorize	ed Representative	Signature of Employer or Aut	horized Representative		Today's Date	(mm/dd/yyyy)
Additional Information (Initi	al and date each notation.)			□ a		ou used an edure authorized nine documents.
Date of Rehire (if applicable)	New Name (if applicable)					
Date (mm/dd/yyyy)	Last Name (Family Name)		First Name (Given Name)			Middle Initial
	ee requires reverification, you prization. Enter the document		present any acceptable List A opelow.	or List C	documentat	ion to show
Document Title		Document Number (if any)		Expirat	ion Date (if any	y) (mm/dd/yyyy)
			yee is authorized to work in o be genuine and to relate to			
Name of Employer or Authorize	ed Representative	Signature of Employer or Auth	norized Representative		Today's Date	(mm/dd/yyyy)
Additional Information (Initi	al and date each notation.)			□ а		ou used an edure authorized nine documents.
Date of Rehire (if applicable)	New Name (if applicable)					
Date (mm/dd/yyyy)	Last Name (Family Name)		First Name (Given Name)			Middle Initial
	ee requires reverification, you prization. Enter the document		present any acceptable List A o pelow.	or List C	documentat	ion to show
Document Title		Document Number (if any)		Expirat	ion Date (if any	r) (mm/dd/yyyy)
			yee is authorized to work in o be genuine and to relate to			
Name of Employer or Authorize	ed Representative	Signature of Employer or Aut	horized Representative		Today's Date	(mm/dd/yyyy)
Additional Information (Initi	al and date each notation.)			Па		ou used an edure authorized nine documents.

Form I-9 Edition 08/01/23 Page 4 of 4



Instructions for Form I-9, Employment Eligibility Verification

Department of Homeland SecurityU.S. Citizenship and Immigration Services

Form I-9
OMB No. 1615-0047
Expires 07/31/2026

USCIS

Anti-Discrimination Notice: Employers must allow all employees to choose which acceptable documentation to present for Form I-9. Employers cannot ask employees for documentation to verify information entered in Section 1, or specify which acceptable documentation employees must present for Section 2 or Supplement B, Reverification and Rehire. Employees do NOT need to prove their citizenship, immigration status, or national origin when establishing their employment authorization for Form I-9 or E-Verify. Requesting such proof or any specific document from employees based on their citizenship, immigration status, or national origin, may be illegal. Similarly, discriminating against employees in hiring, firing, recruitment, or referral for a fee, based on citizenship, immigration status, or national origin may be illegal. Employers should not reject acceptable documentation due to a future expiration date. For more information on how to avoid discrimination or how to report it, contact the Immigrant and Employee Rights Section in the Department of Justice's Civil Rights Division at www.justice.gov/ier.

Purpose of Form I-9

Employers and employees must complete their respective sections of Form I-9. The form is used to document verification of the identity and employment authorization of each new employee (both U.S. citizen and noncitizen) hired after November 6, 1986, to work in the United States. In the Commonwealth of the Northern Mariana Islands (CNMI), employers must complete Form I-9 to document the verification of the identity and employment authorization of each new employee (both U.S. citizen and noncitizen) hired after November 27, 2011.

Definitions

Employee: A person who performs labor or services in the United States for an employer in return for wages or other remuneration. The term "employee" does not include individuals who do not receive any form of remuneration (e.g., volunteers), independent contractors, or those engaged in certain casual domestic employment.

Employer: A person or entity, including an agent or anyone acting directly or indirectly in the interest thereof, who engages the services or labor of an employee to be performed in the United States for wages or other remuneration. This includes recruiters and referrers for a fee who are agricultural associations, agricultural employers, or farm labor contractors.

Authorized Representative: Any person an employer designates to complete and sign Form I-9 on the employer's behalf. Employers are liable for any statutory and regulatory violations made in connection with the form or the verification process, including any violations committed by any individual designated to act on the employer's behalf.

Preparer and/or Translator: Any individual who helps the employee complete or translates Section 1 for the employee.

General Instructions

Form I-9 consists of:

- Section 1: Employee Information and Attestation
- Section 2: Employer Review and Verification
- Lists of Acceptable Documents
- Supplement A, Preparer and/or Translator Certification for Section 1
- Supplement B, Reverification and Rehire (formerly Section 3)

Form I-9 Instructions 08/01/23 Page 1 of 8

EMPLOYEES

Employees must complete and sign **Section 1** of Form I-9 no later than the first day of employment (i.e., the date the employee begins performing labor or services in the United States in return for wages or other remuneration). Employees may complete **Section 1** before the first day of employment, but cannot complete the form before acceptance of an offer of employment.

EMPLOYERS

Employers in the United States, except Puerto Rico, must complete the English-language version of Form I-9. Only employers located in Puerto Rico may complete the Spanish-language version of Form I-9 instead of the English-language version. Any employer may use the Spanish-language form and instructions as a translation tool.

All employers must:

- Make the instructions for Form I-9 and Lists of Acceptable Documents available to the employee when completing the Form I-9 and when requesting that the employee present documentation to complete Supplement B, Reverification and Rehire. See page 5 for more information.
- Ensure that the employee completes **Section 1**.
- Complete Section 2 within three business days after the employee's first day of employment. If you hire an individual for less than three business days, complete Section 2 no later than the first day of employment.
- Complete Supplement B, Reverification and Rehire when applicable.
- Leave a field blank if it does not apply and allow employees to leave fields blank in **Section 1**, where appropriate.
- Retain completed forms. You are not required to retain or store the page(s) containing the Lists of Acceptable Documents or the instructions for Form I-9. Do not mail completed forms to U.S. Citizenship and Immigration Services (USCIS) or Immigration and Customs Enforcement (ICE).

Additional guidance about how to complete Form I-9 may be found in the <u>Handbook for Employers: Guidance for Completing Form I-9 (M-274)</u> and on <u>I-9 Central</u>.

Section 1: Employee Information and Attestation

Step 1: Employee completes Section 1 no later than the first day of employment.

- All employees must provide their current legal name, complete address, and date of birth. If other fields do not apply, leave them blank.
- When completing the name fields, enter your current legal name and any last names you previously used, including any hyphens or punctuation. If you only have one name, enter it in the Last Name field and then enter "Unknown" in the First Name field.
- Providing your 9-digit Social Security number in the Social Security number field is voluntary, unless your employer participates in E-Verify. See page 5 for instructions related to E-Verify. Do not enter an Individual Taxpayer Identification Number (ITIN) as your Social Security number.

Step 2: Attest to your citizenship or immigration status.

You must select one box to attest to your citizenship or immigration status.

- 1. A citizen of the United States.
- 2. A noncitizen national of the United States: An individual born in American Samoa, certain former citizens of the former Trust Territory of the Pacific Islands, and certain children of noncitizen nationals born abroad.
- **3.** A lawful permanent resident: An individual who is not a U.S. citizen and who resides in the United States under legally recognized and lawfully recorded permanent residence as an immigrant.

Conditional residents should select this status. Asylees and refugees should NOT select this status; they should instead select "A noncitizen authorized to work." If you select "lawful permanent resident," enter your 7- to 9-digit USCIS Number (A-Number) in the space provided.

Form I-9 Instructions 08/01/23 Page 2 of 8

- **4.** A noncitizen (other than Item Numbers 2. and 3. above) authorized to work: An individual who has authorization to work but is not a U.S. citizen, noncitizen national, or lawful permanent resident.
 - If you select this box, enter the date that your employment authorization expires, if any, in the space provided. In most cases, your employment authorization expiration date is found on the documentation evidencing your employment authorization. If your employment authorization documentation has been automatically extended by the issuing authority, enter the expiration date of the automatic extension in this space.
 - Refugees, asylees, and certain citizens of the Federated States of Micronesia, the Republic of the Marshall Islands, or Palau, and other noncitizens authorized to work whose employment authorization does not have an expiration date, should enter N/A in the Expiration Date field.

Employees who select "a noncitizen authorized to work" must enter **one** of the following to complete **Section 1**:

- (1) USCIS Number/A-Number (7 to 9 digits);
- (2) Form I-94 Admission Number (11 digits); or
- (3) Foreign Passport Number and the Country of Issuance

Your employer may not ask for documentation to verify the information you entered in Section 1.

Step 3: Sign and enter the date you signed Section 1. Do NOT back-date this field.

Step 4: Preparer and/or translator completes a Preparer and/or Translator Certification, if applicable.

If a preparer and/or translator assists an employee in completing Section 1, that person must complete a Certification area on Supplement A, Preparer and/or Translator Certification for Section 1, located on Page 3 of Form I-9. There is no limit to the number of preparers and/or translators an employee may use. Each preparer and/or translator must complete and sign a separate Certification area. Employers must ensure that they retain any additional pages with the employee's completed Form I-9. If the employee does not use a preparer or translator, employers are not required to provide or retain Supplement A.

Step 5: Present Form I-9 Documentation

Within three business days after your first day of employment, you, the employee, must present to your employer original, acceptable, and unexpired documentation that establishes your identity and employment authorization. For example, if you begin employment on Monday, you must present documentation on or before the Thursday of that week. However, if you were hired to work for less than three business days, you must present documentation no later than the first day of employment.

Choose which documentation to present to your employer from the Lists of Acceptable Documents. An employer cannot specify which documentation you may present from the Lists of Acceptable Documents. You may present either: 1.) one selection from List A or 2.) a combination of one selection from List B and one selection from List C. In certain cases, you may also present an acceptable receipt for List A, B, or C documents. For more information on receipts, refer to the M-274.

- List A documentations show both identity and employment authorization. Some documentation must be presented together to be considered acceptable List A documentation. If you present acceptable List A documentation, you should not be asked to present List B and List C documentation.
- List B documentation shows identity only and List C documentation shows employment authorization only. If you present acceptable List B and List C documentation, you should not be asked to present List A documentation. Guidance is available in the M-274 if you are under the age of 18 or have a disability (special placement) and cannot provide List B documentation.

Your employer must physically examine the documentation you present to complete Form I-9, or examine them consistent with an alternative procedure authorized by the Secretary of DHS. If your documentation reasonably appears to be genuine and to relate to you, your employer must accept the documentation. If your documentation does not reasonably appear to be genuine or to relate to you, your employer must reject it and provide you with an opportunity to present other documentation. Your employer may choose to make copies of your documentation, but must return the original(s) to you. Your employer may not ask for documentation to verify the information you entered in **Section 1**.

Form I-9 Instructions 08/01/23 Page 3 of 8

Section 2: Employer Review and Verification

Before completing **Section 2**, you, the employer, should review **Section 1**. If you find any errors or missing information in **Section 1**., the employee must correct the error, and then initial and date the correction.

You may designate an authorized representative to act on your behalf to complete Section 2.

You or your authorized representative must complete **Section 2** by physically examining evidence of the employee's identity and employment authorization within three business days after the employee's first day of employment. For example, if an employee begins employment on Monday, you must review the employee's documentation and complete **Section 2** on or before the Thursday of that week. However, if the individual will work for less than three business days, **Section 2** must be completed no later than the first day of employment.

Step 1: Enter information from the documentation the employee presents.

You, the employer or authorized representative, must either physically examine, or examine consistent with an alternative procedure authorized by the Secretary of DHS, the original, acceptable, and unexpired documentation the employee presents from the Lists of Acceptable Documents to complete the applicable document fields in **Section 2**. You cannot specify which documentation an employee may present from these Lists of Acceptable Documents. A document is acceptable if it reasonably appears to be genuine and to relate to the person presenting it. Photocopies, except for certified copies of birth certificates, are not acceptable for Form I-9. Employees must present one selection from List A or a combination of one selection from List B and one selection from List C.

You may use common abbreviations for states, document titles, or issuing authorities, such as: "DL" for driver's license, and "SSA" for Social Security Administration. Refer to the M-274 for abbreviation suggestions.

List A documentation shows both identity and employment authorization.

- Enter the required information from the List A documentation in the first set of document entry fields in the List A column. Some List A documentation consists of a combination of documents that must be presented together to be considered acceptable List A documentation. If the employee presents a combination of documents for List A, use the second and third sets of document entry fields in the List A column. Use the Additional Information space, as necessary, for additional documents. When entering document information in this space, ensure you record all available document information, such as the document title, issuing authority, document number and expiration date.
- If an employee presents acceptable List A documentation, do not ask the employee to present List B and List C documentation.

List B documentation shows identity only, and List C documentation shows employment authorization only.

- If an employee presents acceptable List B and List C documentation, enter the required information from the documentation under each corresponding column and do not ask the employee to present List A documentation.
- If an employee under the age of 18 or with disabilities (special placement) cannot provide List B documentation, see the M-274 for guidance.

In certain cases, the employee may present an acceptable receipt for List A, B, or C documentation. For more information on receipts, refer to the Lists of Acceptable Documents and the M-274.

Photocopies

- You may make photocopies of the documentation examined but must return the original documentation to the employee.
- You must retain any photocopies you make with Form I-9 in case of an inspection by DHS, the Department of Labor, or the Department of Justice, Civil Rights Division, Immigrant and Employee Rights Section.

Step 2: Enter additional information, if necessary.

Use the Additional Information field to record any additional information required to complete **Section 2**, or any updates that are necessary once **Section 2** is complete. Initial and date each additional notation. See the M-274 for more information. Such notations include, but are not limited to:

Form I-9 Instructions 08/01/23 Page 4 of 8

- Those required by DHS, such as extensions of employment authorization or a document's expiration date.
- Replacement document information if a receipt was previously presented.
- Additional documentation that may be presented by certain nonimmigrant employees.

You may also enter optional information, such as termination dates, form retention dates, and E-Verify case numbers, if applicable.

Step 3: Select the box in the Additional Information area if you used an alternate procedure for document examination authorized by the Secretary of DHS.

You must select this box if you used an alternative procedure authorized by DHS to examine the documents. You may refer to the M-274 for guidance on implementing alternative procedures for document examination approved by the Secretary of DHS.

Step 4: Complete the employer certification.

Employers or their authorized representatives, if applicable, must complete all applicable fields in this area, and sign and date where indicated.

Reverification and Rehire

To reverify an employee's work authorization or document an employee's rehire, use Supplement B, Reverification and Rehire (formerly Section 3). Employers need only complete and retain the supplement page when employment authorization reverification is required. Employers may choose to document a rehire on the supplement as well. Enter the employee's name at the top of each supplement page you use. In the New Name field, record any change the employee reports at the time of reverification or rehire. Use a new section of the supplement for each instance of a reverification or rehire, sign and date that section when completed, and attach it to the employee's completed Form I-9. Use additional supplement pages as necessary. Use the Additional Information fields if the employee's documentation presented for reverification requires future updates.

Reverifications

When reverification is required, you must reverify the employee by the earlier of the employment authorization expiration date stated in Section 1 (if any), or the expiration date of the List A or List C employment authorization documentation recorded in Section 2. Employers should complete any subsequent reverifications, if required, by the expiration date of the List A or List C documentation entered during the employee's most recent reverification.

For reverification, employees must present acceptable documentation from either List A or List C showing their continuing authorization to work in the United States. You must allow employees to choose which acceptable documentation to present for reverification. Employees are not required to show the same type of document they presented previously. Enter the documentation information in the appropriate fields provided.

You should not reverify the employment authorization of U.S. citizens and noncitizen nationals, or lawful permanent residents (including conditional residents) who presented a Permanent Resident Card (Form I-551) or other employment authorization documentation that is not subject to reverification (such as an unrestricted Social Security card). Reverification does not apply to List B documentation. Reverification may not apply to certain noncitizens. See the M-274 for more information about when reverification may not be required.

Rehires

If you rehire an employee within three years from the date the employee's Form I-9 was first completed, you may complete the supplement and attach it to the employee's previously completed Form I-9. If the employee remains employment-authorized, as indicated on the previously completed Form I-9, record the date of rehire and any name changes. If the employee's employment authorization or List A or C documents have expired, you must reverify the employee as described above.

Alternatively, you may complete a new Form I-9 for rehired employees. You must complete a new Form I-9 for any employee you rehired more than three years after you originally completed a Form I-9 for that employee.

Form I-9 Instructions 08/01/23 Page 5 of 8

Employee and Employer Instructions Related E-Verify

E-Verify uses Form I-9 information to confirm employees' employment eligibility. For more information, go to www.e-verify.gov or contact us at www.e-verify.gov/contact-us.

For employees of employers who participate in E-Verify:

- You must provide your Social Security number in the Social Security number field in Section 1.
 - If you have applied for, but have not yet received, your Social Security number, you should leave the field blank until you receive the number. Update this field once you receive it, and initial and date the notation.
 - o If you can present acceptable identity and employment authorization documentation to complete Form I-9, you may begin working while waiting to receive your Social Security number.
- Providing your email address and telephone number in **Section 1** will allow you to receive notifications associated with your E-Verify case.
- If you present a List B document to your employer, it must contain a photograph.

For E-Verify employers:

- Ensure employees enter their Social Security number in **Section 1**.
- You must only accept List B documentation that contains a photograph. This applies to individuals under the age
 of 18 and individuals with disabilities.
- You must retain photocopies of certain documentation.

What is the Filing Fee?

There is no fee for completing Form I-9. This form is not filed with USCIS or any other government agency. Form I-9 must be retained by the employer and made available for inspection by U.S. Government officials as specified in the "**DHS Privacy Notice**" below.

USCIS Forms and Information

Employers may photocopy or print blank Forms I-9. To ensure you are using the latest version of this form and corresponding instructions, visit the USCIS website at www.uscis.gov/i-9. You may order paper forms at www.uscis.gov/i-9. You may order paper forms at www.uscis.gov/i-9. You may order paper forms at www.uscis.gov/i-9. You may order paper forms at www.uscis.gov/i-9. You may order paper forms at www.uscis.gov/forms-by-mail or by contacting the USCIS Contact Center at 1-800-767-1833 (TTY).

For additional guidance about Form I-9, employers and employees should refer to the **Handbook for Employers: Guidance for Completing Form I-9** (M-274) or USCIS' Form I-9 website at **www.uscis.gov/i-9-central**.

You can obtain information about Form I-9 by e-mailing USCIS at <u>I-9Central@uscis.dhs.gov</u>. Employers may call **1-888-464-4218** or **1-877-875-6028** (TTY). Employees may call the USCIS employee hotline at **1-888-897-7781** or **1-877-875-6028** (TTY).

Retaining Completed Forms I-9

An employer must retain Form I-9, including any supplement pages, on which the employee and employer (or authorized representative) entered data, as well as any photocopies made of the documentation the employee presented, for as long as the employee works for the employer. When employment ends, the employer must retain the individual's Form I-9 and all attachments for one year from the date employment ends, or three years after the first day of employment, whichever is later. In the case of recruiters or referrers for a fee (only applicable to those that are agricultural associations, agricultural employers, or farm labor contractors), the retention period is three years after the first day of employment.

Completed Forms I-9 and all accompanying documents should be stored in a safe and secure location. Employers should ensure that the information employees provide on Form I-9 is used only as stated in the DHS Privacy Notice below.

Form I-9 Instructions 08/01/23 Page 6 of 8

Form I-9 may be generated, signed, and retained electronically, in compliance with Department of Homeland Security regulations at 8 CFR section 274a.2. Employers creating, modifying, or storing Form I-9 electronically are encouraged to review these and any other relevant standards for electronic signature, and the indexing, security, and documentation of electronic Form I-9 data.

Penalties

Employers may be subject to penalties if Form I-9 is not properly completed or for employment discrimination occurring during the employment eligibility verification process. See 8 U.S.C. section 1324a and section 1324b, 8 CFR section 274a.10 and 28 CFR Part 44. Individuals may also be prosecuted for knowingly and willfully entering false information, or for presenting fraudulent documentation, to complete Form I-9.

Employees: By signing **Section 1** of this form, employees attest under penalty of perjury (28 U.S.C. section 1746) that the information they provided, along with the citizenship or immigration status they select, and all information and documentation they provide to their employer, is true and correct, and they are aware that they may face penalties provided by law and may be subject to criminal prosecution for knowingly and willfully making false statements or using false documentation when completing this form. Further, falsely attesting to U.S. citizenship may subject employees to penalties or removal proceedings, and may adversely affect an employee's ability to seek future immigration benefits.

Employers: By signing **Sections 2** and **3**, as applicable, employers attest under penalty of perjury (28 U.S.C. section 1746) that they have physically examined the documentation presented by the employee, that the documentation reasonably appears to be genuine and to relate to the employee named, that to the best of their knowledge the employee is authorized to work in the United States, that the information they enter in **Section 2** is complete, true, and correct to the best of their knowledge, and that they are aware that they may face civil or criminal penalties provided by law and may be subject to criminal prosecution for knowingly and willfully making false statements or knowingly accepting false documentation when completing Form I-9.

DHS Privacy Notice

AUTHORITIES: The information requested on this form, and the associated documents, are collected under the Immigration Reform and Control Act of 1986, Pub. L. 99-603 (8 U.S.C. 1324a).

PURPOSE: The primary purpose for providing the requested information on this form is for employers to verify the identity and employment authorization of their employees. Consistent with the requirements of the Immigration Reform and Control Act of 1986, employers use the Form I-9 to document the verification of the identity and employment authorization for new employees to prevent the unlawful hiring, or recruiting or referring for a fee, of individuals who are not authorized to work in the United States. This form is completed by both the employer and the employee and is ultimately retained by the employer.

DISCLOSURE: The information employees provide is voluntary. However, failure to provide the requested information, and acceptable documentation evidencing identity and authorization to work in the United States, may result in termination of employment. Failure of the employer to ensure proper completion of this form may result in the imposition of civil or criminal penalties against the employer. In addition, knowingly employing individuals who are not authorized to work in the United States may subject the employer to civil and/or criminal penalties.

ROUTINE USES: This information will be used by employers as a record of their basis for determining eligibility of an individual to work in the United States. The employer must retain this completed form and make it available for inspection by authorized officials of the Department of Homeland Security, Department of Labor, and Department of Justice, Civil Rights Division, Immigrant and Employee Rights Section. DHS may also share this information, as appropriate, for law enforcement purposes or in the interest of national security.

Form I-9 Instructions 08/01/23 Page 7 of 8

Paperwork Reduction Act

An agency may not conduct or sponsor an information collection and a person is not required to respond to a collection of information unless it displays a currently valid OMB control number. The public reporting burden for this collection of information is estimated at 34 minutes per response, when completing the form manually, and 25 minutes per response when using a computer to aid in completion of the form, including the time for reviewing instructions and completing and retaining the form. Send comments regarding this burden estimate or any other aspect of this collection of information, including suggestions for reducing this burden, to: U.S. Citizenship and Immigration Services, Office of Policy and Strategy, Regulatory Coordination Division, 5900 Capital Gateway Drive, Mail Stop Number 2140, Camp Springs, MD 20588-0009; OMB No. 1615-0047. **Do not mail your completed Form I-9 to this address.**

Form I-9 Instructions 08/01/23 Page 8 of 8

Section 2 includes: Direct Deposit and Focus Card Enrollment Forms. After completing your portions, hit the "Print" button at the end of the section.

Direct Deposit Enrollment Form

Name		Addres	s book #	Agency #
	(Please check one:	Beginning new deposit	or changing existing inforn	nation)

Pursuant to State of Nebraska Accounting policy (#41 & #42), payments for all wages. stipends and expense reimbursements will be made by electronic funds transfer (EFT/Direct Deposit) to your choice of a financial institution or to a state authorized debit card. You must enroll into the electronic funds transfer system if you are to receive any of these payments.

Payroll or Stipend Payment:

- If you are an employee receiving wages or if you receive a stipend per your appointment, please complete the table below with the appropriate direct deposit information.
- If you are choosing the Focus Debit card option, complete the Focus Debit Card Sign-up Form; enter US Bank in the Bank Name column and leave the account information blank.

Ac	count Information		(S)aving or		
Bank Name	Routing Number	Account Number	(C)hecking	Code	Amount

Method Codes: \$ - Flat amount, % - percent of net pay deposited, R - Remainder of net for deposit

Expense Reimbursement Payment:

The following Expense Reimbursement information is separate from your payroll/stipend information and must be completed to process the electronic transfer of your reimbursement.

- Please complete the table below with the appropriate direct deposit information.
- If you are choosing the Focus Debit card option, complete the Focus Debit Card Sign-up Form; enter US
 Bank in the Bank Name column and leave the account information blank.

	Account Information		(S)aving or	Method	
Bank Name	Routing Number	Account Number	(C)hecking	Code	
				F	

Attachments Required:

When providing new account information for direct deposit, attach <u>one</u> of the following items for verification:

- Blank check (voided)*
- Photocopy of a check*
- Letter from your bank listing your routing and account numbers

* Do not use Deposit Tickets as they sometimes display different numbers from the checking account.



Sign below to complete your enrollment for electronic fund transfer.

I have elected to have my payroll, stipends and expense funds deposited into the account(s) designated above and have supplied the appropriate and correct information with which to set up the account(s).

Employee Name (please print) Signature Date

Please Note: There have been recent changes to the payment system rules for direct deposit of payroll. If you receive your payroll via direct deposit at a bank located in the United States and then have the entire payroll amount forwarded to a bank in another country, please advise the payroll department (or specific individual with your agency). There are new formatting requirements for these transactions that the State of Nebraska needs to follow. It will not impact your payroll.

Important Payroll Notice! GET YOUR PAY FASTER, SAFER, EASIER.



With the U.S. Bank Focus Card[™] your funds are immediately loaded to your card on payday.

BENEFITS



Keep more of your money. No fees to cash a paycheck.



No waiting for your paycheck or extra trips to the bank.



Your money is protected if lost or stolen.¹



Make Purchases – Everywhere MasterCard debit cards are accepted



Get Cash² – ATM | Teller | Cash Back

¹ MasterCard's Zero Liability Policy protects you against unauthorized transactions processed by MasterCard. You must call the number on the back of your Card immediately to report any unauthorized use.



PLEASE TYPE REQUIRED INFORMATION, PRINT, SIGN AND GIVE TO HR





First Name:	Employee ID
Last Name:	
Address:	
City:	
State:	
Zip Code:	
Phone Number:	
Social Security Number:	Do NOT Complete, we have this information
Date of Birth:	
Email Address:	
To help the government fight the verify, and record information the will ask for your name, address, license or other identifying documents of the series of the reby authorize my employer.	out Procedures For Opening A New Account e funding of terrorism and money laundering activities, Federal law requires all financial institutions to obtain, at identifies each person who opens an account. What this means for you: when you open an account, we date of birth, and other information that will allow us to identify you. We may also ask to see your driver's aments. It initiate credit entries (deposits) and to initiate, if necessary, debit entries and adjustments for any credit d. This authorization will remain in effect until cancelled by me with written notification to my employer.
Signature:	
Date:	

The Focus Card is issued by U.S. Bank National Association pursuant to a license from MasterCard International Incorporated. MasterCard is a registered trademark of MasterCard International Incorporated. © 2015 U.S. Bank. Member FDIC.

Corey R. Steel
State Court Administrator



Deborah A. Minardi State Probation Administrator

MEMORANDUM

TO: ALL NEW EMPLOYEES

FROM: Administrative Office of the Courts & Probation

RE: Participation in State Retirement

In 2006 the Nebraska Legislature passed a bill that mandated that all full-time permanent employees participate in the State Employees' Retirement Plan effective the first day of their employment. For the purposes of retirement contributions, the Retirement Office considers any permanent employee who works 20 hours or more per week, to be full-time.

All new plan members participate in the mandatory Cash Balance Plan.

The employee's contribution rate is a mandatory 4.8% of their pre-tax gross pay. The State matches that contribution by 156%. After 3 years of contributions an employee is considered to be 100% vested.

Attached is a Welcome from the Nebraska Public Employee Retirement Systems, a Beneficiary Designation Form (which must be notarized) and an Application for Vesting Credit/Prior Service Credit Form. **Both original** forms need to be returned to the Administrative Office of the Courts/Probation Human Resources.

Welcome, New State Plan Member!



Welcome to the Nebraska Public Employees Retirement Systems (NPERS). Whether you are beginning your career or you previously worked for the State, we welcome your membership and the opportunity to help you with your retirement plan.

We have created this document to provide new members with important information regarding the retirement benefits offered to State employees. Click on the links or visit our website to obtain copies. If you do not have internet access, your employer should provide these documents. If you have questions about the materials, please feel free to contact us.

- ☐ State Retirement Plan Handbook
- ☐ <u>Deferred Compensation</u> Plan (DCP) Handbook
- □ <u>DCP Enrollment Form</u>
- ☐ Beneficiary

 Designation Form
- □ Application for Vesting Credit



Rev. 12/2016

Nebraska Public Employees Retirement Systems

1526 K Street, Suite 400 or P.O. Box 94816 Lincoln, NE 68509-4816 402-471-2053 or 800-245-5712 Fax: 402-471-9493

npers.ne.gov

The Basics

State Retirement Plan

All new plan members participate in the *mandatory* **Cash Balance** benefit immediately upon employment.

Participation is voluntary for permanent, parttime employees age 18 or older and permanent part-time seasonal employees age 18 or older. To enroll, employees must submit a Cash Balance Voluntary Enrollment Form to NPERS within their first 30 days of employment.

- ■Members contribute 4.8% of salary pre-tax and the state matches contributions at 156%.
- ■Members are "vested" after three years.
- Member accounts receive an "interest credit rate" (rate of return) based on the federal mid-term rate plus 1.5% and are guaranteed a minimum annual rate of return of 5%.
- ■Members may choose to retire at age 55.
- Members have multiple payment options of their account at retirement.
- ■For more information, please refer to the **plan handbook**.

Deferred Compensation Plan (DCP)

All State of Nebraska employees may participate in this tax-sheltered, *voluntary* retirement plan, even if employed on a temporary or part-time basis.

- Participants may set and change contribution amounts, or cease and resume contributions.
- ■The minimum contribution is \$25 per month.
- Taxes on the contributions and earnings are deferred until disbursement.
- ■Plan participants choose their own investments from multiple funds.
- ■This is a *long-term* retirement plan, not a shortterm savings plan. Members cannot remove funds until they cease employment.
- For more information, please refer to the plan handbook and the Annual Investment Report.

Have you done your homework?

NPERS Financial Management Seminars

How much time have you spent learning how to manage your finances? Do you know the basics of investing and how to use savings plans that offer significant tax advantages? If you are like most of us, the answer is "NO," but as a Nebraska State Employee you have an excellent "perk" available to help you—NPERS Financial Management Seminars.

Eligible employees **under age 50** may attend *up to two* of these full-day seminars. These seminars provide a wealth of information and are conducted by NPERS staff and a licensed financial planner. The cost is \$20 per member and for an additional \$20 you may bring a guest. Food and materials are provided and your employer allows you a day off *with pay* to attend.

For those closer to retirement!

NPERS Retirement Planning Seminars

All employees **age 50 and over** are eligible to attend *up to two* of these full-day seminars. The focus is on your State Plan and your options at retirement. The cost is \$20 per member and for an additional \$20 you may bring a guest. Food and materials are provided and your employer allows you a day off *with pay* to attend.

Enroll in a seminar!

Financial Management and Retirement Planning seminars are held each year starting in September and ending in November. Registration brochures are mailed to eligible members approximately four weeks in advance. Brochures and seminar dates and locations will be posted on our website at that time.

Forms, Forms, Forms...

Beneficiary Designation Form—Upon the death of a plan member, NPERS needs to know who should receive the funds remaining in his/her retirement account. Complete this form and be sure to update as needed. Please be aware that when you select beneficiaries online through the Nebraska Information System (NIS) "Open Enrollment," it is for your life insurance, NOT your retirement account. Additional beneficiary forms may be printed from our website.

Application for Vesting Credit—If you have participated in another Nebraska governmental plan, that participation may count toward the three years required to vest in the State Plan. To qualify, you must complete this form and submit to NPERS within 180 days of your date of hire.

<u>DCP Enrollment Form</u>—To enroll in the voluntary DCP plan, simply complete this form and submit to your employer.



NPER.	S Nebraska Public Employees Retirement Systems

1526 K St., Ste. 400	PO Box 94816	Lincoln, NE 6850	9-4816	PHONE 402-471-2053	TOLL FREE 800	-245-5712
Last Name	First	Middle	Maiden	Date of Birth -	- P	lan Type
Social Security Number		Email Addre	ess			School State
Address		City	Stat	te Zip		County Judges
Home Phone	Work Phone	Em	ployer			Patrol DCP
	Be	eneficiary Des		Form		
supersedes prior bener trust and the trustee. S than five beneficiaries additional pages here. PRIMARY BENEFICIA Primary Beneficiaries de	EFORE COMPLETING: E ficiary designation forms. ubmit the original docum in either the Primary or C	Benefits will be paid to you name a trust or nent only; photocopies contingent category, you a following person(s) to by in the benefit unless I had a significant to be provided to the provi	your survivor other legal e and faxes v u must attach e my Primary nave included	s exactly as you provide on tity as your beneficiary, in the supplemental form(s) and Beneficiary(ies) for the Refa percentage (%) amount of	nclude the name of the name of the number of the noted	of both the te more umber of
following the date of birt	h below. (The shares of a	all Primary Beneficiarie	es must total	100%.) PLEASE PRINT.		
Name of Beneficiary		Spouse/Child/Othe	M/F Gender	Social Security Number	Date of Birth	
Name of Beneficiary		Spouse/Critic/Ottre		Social Security Number	Date of Biltin	70
Name of Beneficiary		Spouse/Child/Othe	$\frac{M/F}{Gender}$ –	Social Security Number	Date of Birth	%
			M/F			
Name of Beneficiary		Spouse/Child/Othe	er Gender	Social Security Number	Date of Birth	%
Name of Denoficion		0	<u>M/F</u>	Control Constitution Alicenter	Data of Birth	
Name of Beneficiary		Spouse/Child/Othe		Social Security Number	Date of Birth	%
Name of Beneficiary		Spouse/Child/Othe	$\frac{M/F}{Gender}$	Social Security Number	Date of Birth	
			BeneficiariesM/F	enefit unless I have included must total 100%.) PLEAS Social Security Number		
			M/F			
Name of Beneficiary		Spouse/Child/Othe	er Gender	Social Security Number	Date of Birth	%
Name of Beneficiary		Spouse/Child/Othe	M/F Gender	Social Security Number	Date of Birth	- — <u></u>
Name of Beneficially		opouse/ornid/otrie		Cocial Geodifity Number	Date of Biltin	70
Name of Beneficiary		Spouse/Child/Othe	$\frac{M/F}{\text{Gender}}$	Social Security Number	Date of Birth	%
			M/F			
Name of Beneficiary		Spouse/Child/Othe	er Gender	Social Security Number	Date of Birth	%
SIGNATURE OF MEM	RED				Date	
	above member, whose ide	entity I have established t	to mv own		Date	
	oluntarily signed this bene	-	•	ce.		
State of		:	STAMP HERE			
County of	}	_				
	fore me this day of	f				
Capsonbou and Sworn be	uay ol		,	-		
NOTARY PUBLIC SIG	NATURE			My commission 6	expires:	
NPERS1300 Rev. 03/20	18				Pa	ge 1 of

BAR CODE

Beneficiary Designation Supplemental Form

IMPORTANT: This form is to be used as a supplement to the Beneficiary Designation Form only if you wish to designate more than five Primary or Contingent Beneficiaries. You may use as many Supplemental forms as needed. **This form will NOT** be accepted without the original, notarized Beneficiary Designation Form.

NAME __

NPERS1300

Rev. 03/2018

	continued):				
in a percentage amount (%), for all	persons designated below (the si	hares of a	all primary beneficiaries r	nust total 100%.	
cluding those listed on page 1). If	· ·	·			
,	•	J, I	3		
Name of Danafisians	Spouse/Child/Other	$\frac{M/F}{2}$	Social Security Number	D-4f Di-4h	%
Name of Beneficiary	Spouse/Child/Other	Gender	Social Security Number	Date of Birth	90
		<u>M/F</u>			
Name of Beneficiary	Spouse/Child/Other	Gender	Social Security Number	Date of Birth	%
		M/E			
Name of Beneficiary	Spouse/Child/Other	Gender	Social Security Number	Date of Birth	%
•			•		
Name of Danaficians	Spouse/Child/Other	$\frac{M/F}{2}$	Control Constitution Notice to the	D-4f Di-4h	
Name of Beneficiary	Spouse/Child/Other	Gender	Social Security Number	Date of Birth	%
		<u>M/F</u>			
Name of Beneficiary	Spouse/Child/Other	Gender	Social Security Number	Date of Birth	%
		MAT			
Name of Beneficiary	Spouse/Child/Other	Gender	Social Security Number	Date of Birth	%
tame of Bononciary	opodoo, omia, o ma	Condo	Coolai Cocanty Hambol	Bato of Birth	,
	Spouse/Child/Other	M/F			
Name of Beneficiary	Spouse/Child/Other	Gender	Social Security Number	Date of Birth	%
		M/F			
Name of Beneficiary	Spouse/Child/Other	Gender	Social Security Number	Date of Birth	%
DNTINGENT BENEFICIARY(IE	persons designated below (the s	_	_		
in a percentage amount (%), for all	persons designated below (the s	_	_		
in a percentage amount (%), for all cluding those listed on page 1). If	persons designated below (the sall beneficiaries are to share equa	llly, no per M / F	centage needs to be listed	. PLEASE PRINT	•
in a percentage amount (%), for all cluding those listed on page 1). If	persons designated below (the s	llly, no per M / F	_		
l in a percentage amount (%), for all cluding those listed on page 1). If	persons designated below (the sall beneficiaries are to share equa	Illy, no per M / F Gender	centage needs to be listed	. PLEASE PRINT	•
in a percentage amount (%), for all cluding those listed on page 1). If	persons designated below (the sall beneficiaries are to share equa	Illy, no per M / F Gender	centage needs to be listed	. PLEASE PRINT	•
in a percentage amount (%), for all cluding those listed on page 1). If	persons designated below (the sall beneficiaries are to share equa	M/F Gender M/F Gender	centage needs to be listed Social Security Number	Date of Birth	•
in a percentage amount (%), for all cluding those listed on page 1). If Name of Beneficiary	persons designated below (the signal beneficiaries are to share equal Spouse/Child/Other Spouse/Child/Other Spouse/Child/Other	M/F $\frac{M/F}{Gender}$ $\frac{M/F}{Gender}$	Social Security Number Social Security Number	Date of Birth Date of Birth	
in a percentage amount (%), for all cluding those listed on page 1). If Name of Beneficiary	persons designated below (the sall beneficiaries are to share equa	M/F $\frac{M/F}{Gender}$ $\frac{M/F}{Gender}$	centage needs to be listed Social Security Number	Date of Birth	•
I in a percentage amount (%), for all cluding those listed on page 1). If Name of Beneficiary Name of Beneficiary	persons designated below (the signal beneficiaries are to share equal Spouse/Child/Other Spouse/Child/Other Spouse/Child/Other Spouse/Child/Other Spouse/Child/Other Spouse/Child/Other Spouse/Child/Other Spouse/Child/Other	olly, no per $\frac{M/F}{\text{Gender}}$ $\frac{M/F}{\text{Gender}}$ $\frac{M/F}{\text{Gender}}$ Gender	Social Security Number Social Security Number Social Security Number	Date of Birth Date of Birth Date of Birth	
I in a percentage amount (%), for all cluding those listed on page 1). If Name of Beneficiary Name of Beneficiary	persons designated below (the signal beneficiaries are to share equal Spouse/Child/Other Spouse/Child/Other Spouse/Child/Other	olly, no per $\frac{M/F}{\text{Gender}}$ $\frac{M/F}{\text{Gender}}$ $\frac{M/F}{\text{Gender}}$ Gender	Social Security Number Social Security Number	Date of Birth Date of Birth	
I in a percentage amount (%), for all cluding those listed on page 1). If Name of Beneficiary Name of Beneficiary	persons designated below (the signal beneficiaries are to share equal Spouse/Child/Other Spouse/Child/Other Spouse/Child/Other Spouse/Child/Other Spouse/Child/Other Spouse/Child/Other Spouse/Child/Other Spouse/Child/Other	M/F Gender M/F Gender M/F Gender M/F Gender M/F Gender	Social Security Number Social Security Number Social Security Number	Date of Birth Date of Birth Date of Birth	
In a percentage amount (%), for all cluding those listed on page 1). If Name of Beneficiary Name of Beneficiary Name of Beneficiary	persons designated below (the signal beneficiaries are to share equal spouse/Child/Other Spouse/Child/Other Spouse/Child/Other Spouse/Child/Other Spouse/Child/Other Spouse/Child/Other Spouse/Child/Other Spouse/Child/Other	olly, no per $\frac{M/F}{\text{Gender}}$ $\frac{M/F}{\text{Gender}}$ $\frac{M/F}{\text{Gender}}$ Gender	Social Security Number Social Security Number Social Security Number	Date of Birth Date of Birth Date of Birth Date of Birth	
I in a percentage amount (%), for all cluding those listed on page 1). If Name of Beneficiary Name of Beneficiary	persons designated below (the signal beneficiaries are to share equal Spouse/Child/Other Spouse/Child/Other Spouse/Child/Other Spouse/Child/Other Spouse/Child/Other Spouse/Child/Other Spouse/Child/Other Spouse/Child/Other	M/F Gender	Social Security Number Social Security Number Social Security Number Social Security Number	Date of Birth Date of Birth Date of Birth	- % - % - %
in a percentage amount (%), for all cluding those listed on page 1). If Name of Beneficiary Name of Beneficiary Name of Beneficiary Name of Beneficiary	persons designated below (the signal beneficiaries are to share equal spouse/Child/Other	olly, no per $\frac{M/F}{Gender}$ $\frac{M/F}{Gender}$ $\frac{M/F}{Gender}$ $\frac{M/F}{Gender}$ $\frac{M/F}{Gender}$ $\frac{M/F}{Gender}$ $\frac{M/F}{Gender}$	Social Security Number	Date of Birth	- % - % - % - %
in a percentage amount (%), for all cluding those listed on page 1). If Name of Beneficiary Name of Beneficiary Name of Beneficiary Name of Beneficiary	persons designated below (the signal beneficiaries are to share equal spouse/Child/Other Spouse/Child/Other Spouse/Child/Other Spouse/Child/Other Spouse/Child/Other Spouse/Child/Other Spouse/Child/Other Spouse/Child/Other	$\frac{M / F}{\text{Gender}}$	Social Security Number Social Security Number Social Security Number Social Security Number	Date of Birth Date of Birth Date of Birth Date of Birth	- % - % - %
In a percentage amount (%), for all cluding those listed on page 1). If Name of Beneficiary	persons designated below (the signal beneficiaries are to share equal spouse/Child/Other	$\frac{M/F}{\text{Gender}}$ $\frac{M/F}{\text{Gender}}$ $\frac{M/F}{\text{Gender}}$ $\frac{M/F}{\text{Gender}}$ $\frac{M/F}{\text{Gender}}$ $\frac{M/F}{\text{Gender}}$ $\frac{M/F}{\text{Gender}}$	Social Security Number	Date of Birth	- % - % - % - %
In a percentage amount (%), for all cluding those listed on page 1). If Name of Beneficiary	persons designated below (the signal beneficiaries are to share equal spouse/Child/Other	olly, no per $\frac{M/F}{Gender}$ $\frac{M/F}{Gender}$ $\frac{M/F}{Gender}$ $\frac{M/F}{Gender}$ $\frac{M/F}{Gender}$ $\frac{M/F}{Gender}$ $\frac{M/F}{Gender}$	Social Security Number	Date of Birth	- % - % - % - %
I in a percentage amount (%), for all cluding those listed on page 1). If Name of Beneficiary	persons designated below (the signal beneficiaries are to share equal spouse/Child/Other	M / F Gender	Social Security Number	Date of Birth	
I in a percentage amount (%), for all cluding those listed on page 1). If Name of Beneficiary Name of Beneficiary	persons designated below (the signal beneficiaries are to share equal spouse/Child/Other Spouse/Child/Other Spouse/Child/Other Spouse/Child/Other Spouse/Child/Other Spouse/Child/Other Spouse/Child/Other	Illy, no per $\frac{M/F}{Gender}$	Social Security Number Social Security Number	Date of Birth Date of Birth	%
in a percentage amount (%), for all cluding those listed on page 1). If Name of Beneficiary	persons designated below (the signal beneficiaries are to share equal spouse/Child/Other	M / F Gender	Social Security Number	Date of Birth	
in a percentage amount (%), for all cluding those listed on page 1). If Name of Beneficiary	persons designated below (the signal beneficiaries are to share equal spouse/Child/Other Spouse/Child/Other Spouse/Child/Other Spouse/Child/Other Spouse/Child/Other Spouse/Child/Other Spouse/Child/Other	Illy, no per $\frac{M/F}{\text{Gender}}$	Social Security Number Social Security Number	Date of Birth Date of Birth	%
in a percentage amount (%), for all luding those listed on page 1). If lame of Beneficiary Iame of Beneficiary	persons designated below (the signal beneficiaries are to share equal spouse/Child/Other Spouse/Child/Other Spouse/Child/Other Spouse/Child/Other Spouse/Child/Other Spouse/Child/Other Spouse/Child/Other	Illy, no per $\frac{M/F}{\text{Gender}}$	Social Security Number Social Security Number	Date of Birth Date of Birth	- % - % - % - % - % - % - % - %

BAR CODE

Page_

of

1526 K St., Ste. 400 PO Box 94816 Lincoln, NE 68509-4816 PHONE 402-471-2053 TOLL FREE 800-245-5712 FAX 402-471-9493 First Middle Last Plan Type Name Date of Birth (Check One) Social Security Number Retirement Number ☐ School ☐ State Address City State Zip ☐ County Home Phone Work Phone **Employer** ☐ Patrol **Application For Vesting Credit/Prior Service Credit** SEE REVERSE SIDE FOR COMPLETE INSTRUCTIONS School/State/County/Patrol ☐ FT Currently Employed By: □ PT DATE OF HIRE LIST ALL NEBRASKA PUBLIC EMPLOYMENT The following should be completed by you within 180 days of your date of hire. BELOW SHOULD REFLECT DATES YOU PARTICIPATED IN ANOTHER NEBRASKA GOVERNMENTAL PENSION PLAN. **DATES OF PARTICIPATION** (CHECK ONE) PLACE OF EMPLOYMENT FROM Full Time Part Time ☐ Full Time ☐ Part Time 1 Full Time Part Time **IDENTIFY CONTACT PERSON FOR PREVIOUS GOVERNMENT PLAN:** Name: Phone: Employer: Fax: Name: Phone: Employer: Fax: Name: Phone: Fax: Employer: I hereby certify and warrant that, to the best of my knowledge and belief, the foregoing is true and correct. Signature Date: / / of Member: NPERS2100 Rev. 04/2021 Page 1 of 2

BAR CODE

Instructions for Completing the Application for Vesting Credit

For State and County members, vesting means to qualify for the employer contributions made on your behalf.

For School and Patrol members, vesting means to qualify for a lifetime monthly retirement benefit (other eligibility requirements must also be met to receive a lifetime monthly retirement benefit).

All past retirement participation must be in Nebraska Governmental Plans. It is your responsibility to have the form properly completed and filed.

Examples of Nebraska Governmental Entities

- Nebraska State Agencies
- Nebraska Public Schools
- Nebraska County Agencies
- University of Nebraska Lincoln, Omaha, & Kearney
- University of Nebraska Medical Center (UNMC)
- Nebraska City Agencies
- Wayne State College
- Peru State College
- · Behavioral Health Regions

TOP SECTION (on page 1)

- School/State/County/Patrol Currently Employed By is where you work now.
- **Date of Hire** is the date you commenced working in your new position. If you are with the State Patrol, this would be your date of graduation from camp. **Check FT/PT** to indicate full or part time position.

MIDDLE SECTION (on page 1)

- List your Nebraska Governmental Retirement Plan information and/or past participation with your current employer here.
- Dates are the dates you were in the plan, not when you were employed.

Sign the form and forward it to NPERS immediately. Your Vesting Credit Application will be considered filed on time if your completed application is received by NPERS within 180 days of your employment. There are no exceptions.

If you need assistance, call NPERS at (402) 471-2053 or Toll-Free at 1 (800) 245-5712.

NPERS2100 Rev. 04/2021 Page 2 of 2

State of Nebraska Eligible Dependent(s) Affidavit

Please review the instructions and the definitions for the Types of Dependents Eligible for Coverage under the State Plan, on page (3) of this form. Complete the information below for those dependents who you are currently covering or wish to cover under the health, dental and/or vision benefit plans. Failure to return this affidavit will result in ineligibility for and/or loss of coverage for your dependents.

Eligible Dependent Gend Name/Date of Birth		Gender	Eligible Dependent Relationship to Employee	When Requested I can provide a copy of legal documents to verify my dependent eligibility	
First Name Middle Initial Last Name MM/DD/YYYY		Male/Female	See Dependent Verification Affidavit Instructions for Eligible Types	Yes/No If No, Please Explain	
1					
2					
3					
4					
5					
6					
IOT	E: You may attach a second sh	eet for additio	nal dependents.		

By my signature on this affidavit, I affirm that all the above information provided on this dependent verification	
affidavit is true, correct and current as of the date signed. I affirm that all dependents listed above are depender	ıts
eligible for coverage under the health, dental and/or vision State benefit plans. I agree to provide legal	
documentation upon the request of the State of Nebraska. $$ I understand that if I knowingly submit false informati	on
my dependent(s)'coverage may be terminated, dependent benefit claims may be rejected and returned to me fo	r
payment and I may be subject to disciplinary action up to and including termination of employment.	

EMPLOYEE:			
Signature	PrintName	Date	
If you ARE NOT claiming any eligible depende	nt(s) please read and sign page 2		
in you rive it or oldining any engine dependen	in(0), piedoe redd diid olgir page 2		Int

ENROLLING NO ELIGIBLE DEPENDENTS

By my below signature, I state that I AM NOT Cl vision benefit coverage purposes AT THIS TIME date during any open enrollment period.		
EMPLOYEE:Signature	PrintName	 Date

____Int.

DEPENDENT VERIFICATION AFFIDAVIT INSTRUCTIONS

This affidavit for health, dental and/or vision enrollment of eligible dependents must be signed and returned to your Human Resource representative with 30 days of your employment. Please list all Eligible Dependents, their Date of Birth, Gender, Eligible Dependent Relationship to Employee and whether or not you are able to provide legal documentation if requested to on page (1). If you need additional room to list dependent(s) please use and attach a supplemental dependent sheet. If you are not claiming any eligible dependent(s) for enrollment in health, dental and/or vision benefit coverage purposes, please read and sign page (2). Please initial all three pages where indicated and return all three pages to your Human Resource representative.

TYPE OF DEPENDENTS ELIGIBLE FOR COVERAGE UNDER THE PLAN ARE:

- 1. Legal Spouse: Employee's legal husband or legal wife under Federal guidelines, and the State of Nebraska does not recognize common law marriage.
- 2. Biological Child: Must be employee's biological or natural born child and is eligible for coverage up to the end of the month in which the employee's child turns 26.
- 3. Adopted Child: Must be employee's legally adopted child or a child placed with you for adoption. Is eligible for coverage up to the end of the month in which employee's child turns 26.
- 4. Disabled Biological or Adopted Child: Must be employee's biological, natural born or adopted child. Must be unmarried. Must be medically disabled and certified as disabled by our medical provider. Must depend chiefly on you for support and maintenance to remain covered over the age of 26.
- 5. Stepchild: Must be the employee's stepchild, stepchild's biological parent also must be enrolled for coverage on the State's health plan. The employee must be enrolled in family coverage. The Stepchild is eligible for coverage up to the end of the month in which step child turns 26.
- 6. Disabled Stepchild: Must be the employee's stepchild, stepchild's biological parent must also be enrolled for coverage on the State's health plan, stepchild be unmarried, stepchild be medically disabled and certified as disabled by our medical provider. Stepchild must depend chiefly on you for support and maintenance to remain covered over the age of 26.
- 7. Legal Ward: Must be employee's legal ward and have court appointed guardianship. Ward is eligible for coverage up to the end of the month in which ward turns 26.
- 8. Disabled Legal Ward: Must be the employee's legal ward and have court appointed guardianship, ward be unmarried, ward must be medically disabled and certified as disabled by our medical provider. Ward must depend chiefly on you for support and maintenance to remain covered over the age of 26.
- Qualified Medical Support Order: Must have a Qualified Medical Child Support Order from the courts.

LEGAL DOCUMENTS TO SUPPORT DEPENDENT ELIGIBILITY

State of Nebraska is entitled to request and you may be required to provide a copy of one or more documents, to include but not limited to, the following legal documents to support your dependents' eligibility:

- ✓ Marriage Certificate or License
- √ Final Adoption Certificate
- ✓ Legal Adoption or Placement Paperwork
- ✓ Divorce Decree
- ✓ Medical Child Support Order or Qualified Medical Support Order
- ✓ Birth Certificate
- ✓ Legal Court Documents In Support of Guardianship
- ✓ Tax Returns with in the last two years
- ✓ Juvenile Court documents.

		nf
	- 1	m

Additional Informational Resources

These topics and the links can be found on the Supreme Court Intranet.

https://supremecourt.nebraska.gov/intranet-home/hr

Payroll / Benefits

- State of Nebraska Benefit Information
- Best Care Employee Assistance Program (EAP)
- LINK Employee Information Instructions

Policies, Procedures, Codes

- Nebraska Supreme Court Personnel Policies and Procedures Manual
- Other Personnel-Related Policies*, which include: (the below policies are also available in this packet.)
 - o Furlough Policy *
 - Use of Social Media *
 - Workplace Harassment Policy * (also on next page)
 - Drug-Free Workplace Policy *
 - Travel Policies *
- Acceptable Use Policy for Computer and Internet Use
- Probation Administration Code of Ethics

The Nebraska Supreme Court Personnel Policies and Procedures

I,	, have received, read, understand and agree to
abide by the content of thi	s document.
Signature	Date
The Nebraska	Supreme Court Other Personnel-Related Policies
	Furlough Policy
	Social Media Policy
	Workplace Harassment Policy
	Drug-Free Workplace Policy
	Travel Policy
	Information Systems and Security Policy
I,	, have received, read, understand and agree to
abide by the content of the	ese documents.
Signature	Date
	Return to:

Ketuili te

nsc.hrhelpdesk@nejudicial.gov

Office of the Courts & Probation, PO Box 98910 Lincoln, NE 68509

1. Furlough Policy *

(* Note: See explanation under Other Related Policies.)

Furlough is involuntary leave without pay for a preset number of hours during one or more pay periods. No paid leave times shall be taken by an employee during a furlough.

If the Supreme Court deems it necessary to deviate from the standard workday or standard workweek due to shortage of funds, the Administrative Office shall submit a proposed furlough plan to the Supreme Court.

The furlough plan to be submitted to the Supreme Court shall specify:

- 1. The purpose of the furlough.
- 2. The job classifications, specific offices, funding sources, or any combination thereof affected by the proposed plan.
- 3. The criteria used to select the classification, specific offices, funding sources, or any combination thereof included in the furlough.
- 4. The approximate duration of the proposed furlough.
- 5. The preset number of hours during one or more pay periods that will be reduced.
- 6. The estimated cost savings generated by the proposed furlough.
- 7. Any other information requested by the Supreme Court.

After approval by the Supreme Court of a furlough plan, the Administrative Office shall notify appropriate supervisors of the affected offices. The supervisor shall notify employees affected by the furlough plan.

An employee's accrual of vacation and sick leave will continue during furlough periods at otherwise authorized rates notwithstanding other rules to the contrary. Social Security and retirement contributions shall be reduced in proportion to the reduction in the employee's gross pay. Such furloughs shall not affect an employee's health insurance, continuous service, length of service, or eligibility for authorized holiday compensation or longevity increases.

A furlough shall not be used as a disciplinary action against an employee.

Adopted 3-12-03

2. Use of Social Media *

(* Note: See explanation under Other Related Policies.)

The purpose of this policy is not to restrict the flow of useful and appropriate information, but to minimize the risk to the Nebraska Supreme Court and its employees. The Nebraska Supreme Court recognizes the growing importance of online social media networks as a communication tool and respects the right of employees to use these mediums during their personal time. Use of these mediums during working hours or on work equipment, however, should be kept to a minimum and shall not interfere with the conduct of state business.

The Nebraska Supreme Court takes no position on employees' decision to participate in the use of social media networks. However, employees who participate in social media may include information about their work with the Nebraska Supreme Court as part of their personal profile, as it would relate to a typical social conversation. This may include:

- · Work information such as work location, job title, and job duties.
- · Status updates regarding an employee's own job promotion.
- · Personal participation in court activities and sponsored events, including volunteer activities.

In general, employees who participate in social media are free to publish their own personal information without censorship by the Nebraska Supreme Court.

All employees are responsible for maintaining the Nebraska Supreme Court's positive reputation and presenting the Court in a manner that safeguards the positive reputation of themselves, as well as other employees and judges.

If an employee chooses to identify himself or herself as a court/probation employee on any social media network, he or she must state in clear terms that the views expressed are the employee's alone and that they do **not** reflect the views of the Nebraska Supreme Court. Employees are prohibited from acting as a spokesperson for the Nebraska Supreme Court or posting comments as a representative of the Court.

There are some types of information employees are not permitted to discuss or display online, including:

- · Information that is confidential or proprietary to the Nebraska Supreme Court, or to a third party that has disclosed information to the Court. For example: information about or identifying coworkers, judges, court cases, or parties in a case.
- · Statements disparaging the Nebraska Supreme Court, judges, attorneys, or coworkers.

- · Nebraska Supreme Court's seal on any social media network. Also, images of coworkers, judges, and court or office premises and property.
- · Statements, comments, or images referencing illegal drugs or that include profanity or could be considered obscene.
- · Statements, comments, or images that disparage any race, religion, gender, sexual orientation, disability, or national origin. Also, any communication that engages in personal or sexual harassment, unfounded accusations, or remarks that would contribute to a hostile work environment (racial, sexual, religious, etc.), as well as any behavior not in agreement with any Nebraska Supreme Court codes of conduct or personnel policies.

The nature of any social media posting and degree of harm to the Nebraska Supreme Court will be factors in determining whether discipline will be imposed and the severity of any such discipline, up to and including termination of employment.

Adopted 05-23-12

3. Workplace Harassment Policy *

(* Note: See explanation under Other Related Policies.)

It is the policy of the Nebraska Court System that all its officers, employees, and the recipients of its services be treated fairly and equally, with dignity and respect.

Accordingly, any court system officer or employee who, while on court system or related premises, engages in sexual harassment or in any manner utters, circulates, or publishes any inflammatory comment, joke, or innuendo based in whole or in part on race, color, religion, gender, age, disability, or national origin, when such

- (1) has the purpose or effect of creating an intimidating, hostile or offensive working environment, or
- (2) interferes unreasonably with one's work or employment opportunities or with the receipt of services, shall be deemed to have engaged in workplace harassment and shall be subject to appropriate discipline.

Any officer or supervisor who knowingly permits an employee to engage in such harassment shall also be subject to appropriate discipline.

For the purpose of this policy, "sexual harassment" shall be defined as any unwelcome sexual advance, request for sexual favors, and either verbal or physical conduct of a sexual nature when:

- (1) submission to such conduct is made, either explicitly or implicitly, a term of an individual's employment or a condition of an individual's receipt of court services, or
- (2) submission to or rejection of such conduct by an individual is used as the basis for employment or court system decisions affecting an employee or recipient of the court system services; or
- (3) such conduct, whether welcome or unwelcome, has the purpose or effect of unreasonably interfering with an employee's work performance or with an individual's receipt of court services, or of creating an intimidating, hostile or offensive environment.

Any officer or employee who believes that he or she has been the subject of workplace harassment is encouraged to report the alleged incident immediately to the Administrative Office which shall process complaints in a timely and confidential manner. Supervisors should contact the Administrative Office whenever they have information regarding a possible violation of this policy. Complainants and other persons involved in an investigation of an allegation of workplace harassment shall not be subjected to retaliation, coercion, intimidation or reprisal.

Amended 9-27-05; amended 7-9-15

4. Drug-Free Workplace Policy *

(* Note: See explanation under Other Related Policies.)

Drug abuse and use at the workplace are subjects of immediate concern in our society. These problems are extremely complex and ones for which there are no easy solutions. From a safety perspective, the use of drugs may impair the well-being of officers, employees, and the public at large, and may result in damage to court property. Therefore, it is the policy of the Nebraska Court System that the unlawful manufacture, distribution, dispensation, possession or use of a controlled substance in the workplace is prohibited. Any officer or employee violating this policy will be subject to discipline up to and including termination. The specifics of this policy are as follows:

1. The Nebraska Court System does not differentiate between drug users and drug pushers or sellers. Any officer or employee who gives or in any way transfers a controlled substance to another person, sells or manufactures a controlled substance, or violates any drug law while on the job or on court premises will be reported to the appropriate prosecuting authority and, whether convicted or not, will be subject to discipline up to and including termination.

- 2. The term "controlled substance" refers to any drug listed in 21 U.S.C. § 812 or a drug, substance, or immediate precursor listed in Schedules I to V of § 28-405 of the Nebraska Revised Statutes. Also included in the term are unauthorized prescription drugs.
- 3. Each officer and employee is required by law to inform the State Court Administrator or State Probation Administrator within 5 days after he or she is convicted of violating any federal or state criminal drug statute, where such violation occurred on the court system's premises. A conviction means a finding of guilt by a judge or jury in any federal or state court.
- 4. The Administrative Office will notify the U.S. government agency with which a contract has been made within 10 days after receiving notice from an employee or a judge or otherwise receiving actual notice of such a conviction.
- 5. If an officer or employee is convicted of violating any criminal drug statute while at the workplace, he or she will be subject to discipline up to and including termination. Alternatively, the Nebraska Court System may require the officer or employee to successfully finish a drug abuse program sponsored by an approved private or governmental institution.

As a condition of further employment on any federal government contract, the law requires all officers and employees to abide by this policy.

5. Travel Policies *

(* Note: See explanation under Other Related Policies.)

A. Travel Reimbursements

Reimbursements will be made only for travel expenses essential to the transaction of official business and all expenses claimed should reflect only those amounts actually expended. Expense vouchers should be fully itemized, including when, where, and why the travel expenses were incurred with expenditures listed by the day the expenses were incurred. Expense vouchers must be submitted at least on a monthly basis to the Administrative Office of the Courts/Probation. Expense voucher forms are available online at: http://www.supremecourt.ne.gov/forms/supremecourt-travel-report.shtml. If the reimbursement is for an expense related to education, the voucher should be submitted directly to the Judicial Branch Education Director.

B. Approval for Travel

Before an officer or employee attends a function, conference, or meeting requiring travel, approval should be obtained from the State Court Administrator, State Probation Administrator, or Judicial Branch Education Director. This does not include normal day-to-day travel required for regular job responsibilities or activities required or sponsored by the Administrative Office of the Courts/Probation including Judicial Branch Education. However, a judge exercising his or her authority to request assistance from another judge to cover cases on a temporary basis, shall request approval from the Administrative Office of the Courts only if the replacement judge must travel more than 60 miles (one way) to perform those duties. In all cases, prior approval must be obtained if the travel method chosen is not the most economical method of transportation.

Every effort shall be made to submit requests for approval for travel not later than 30 days prior to the event.

C. Mode of Travel

Air Travel

Air travel shall only be authorized by the State Court Administrator, State Probation Administrator, or Judicial Branch Education Director when it is more economical than surface transportation or will result in a substantial savings of expense or productive time. Reimbursement for commercial air travel will be limited to "coach" fare if such seating is available at the time of ticket purchase. Travel by privately-owned, state-owned, or personally rented airplanes must have the prior approval of the State Court Administrator, State Probation Administrator, or Judicial Branch Education Director. Employees and officers should coordinate with the State Court Administrator, State Probation Administrator, or Judicial Branch Education Director in booking air travel. The submission of a receipt showing booking terms is required for reimbursement.

Personal Automobiles

An employee will be reimbursed for use of a personal vehicle while on work-related business (this does not include commuting miles). When reimbursement is claimed for mileage by personal automobile, the points between which said mileage occurred, the times of arrival and departure, and the necessity and purpose of such travel should be shown on such claim. The license number, the employee's NIS number (the NIS number is shown on paycheck stub information available online), the owner of the automobile used, and the rate per mile being claimed should also be shown. Total mileage will be reimbursed at the current mileage rate per mile per vehicle as determined by the Nebraska Supreme Court regardless of the fact that one or more persons may have been transported in the same vehicle. Funds expended for parking may be claimed in addition to mileage.

If an officer or employee chooses to use his or her personal automobile in lieu of air travel even though air travel is a more economical method of transportation, the officer or employee will be reimbursed only the amount equal to the cost of the airfare. Other expenses such as lodging and meals that may be incurred because of traveling by personal automobile will not be reimbursed.

It is recommended that if a state vehicle is available, it be used in lieu of a personal vehicle when traveling in excess of 50 miles.

State Vehicles

No reimbursement for mileage will be allowed when such mileage accrues while using an automobile owned by the State of Nebraska.

Permanent state vehicle assignment will be considered when a vehicle is required for a period of 30 days or longer, will travel a minimum of 1,000 miles, and will be utilized 17 working days monthly.

Requests for permanently assigned vehicles should be submitted to the Administrative Office of the Courts/Probation at least 20 working days in advance of the required date. Requests should include the date the vehicle is desired; the type of vehicle desired, i.e., compact, intermediate, or regular sedan, et cetera; the estimated monthly mileage; the name of the principal driver; and the office location.

Personal use of any state-owned vehicle is prohibited by statute and is a Class V misdemeanor. See Neb. Rev. Stat. §81-1024 (Reissue 1999).

Whenever a state vehicle is permanently assigned to an officer or employee of the court, additional policies regarding the use of a state vehicle should be requested from the Administrative Office of the Courts/Probation.

Officers and employees are encouraged to carpool for travel to events, and the Administrative Office of the Courts/Probation reserves the right to require carpooling with state vehicles for specified functions.

D. Commuting

Commuting expenses are defined by the Internal Revenue Service as those expenses incurred in traveling from one's residence to one's place of work and return to residence no matter how often this occurs during a day. These expenses are considered personal expenses and are not considered reimbursable expenses. When using a state car for commuting, IRS rules require that \$1.50 each way be added to the employee's income reported on a W-2.

E. Conference / Meeting Expenses

The approval to attend a conference, workshop, or meeting that is not considered a normal job responsibility, or that is not sponsored by the Administrative Office of the Courts/Probation including Judicial Branch Education, shall be obtained from the State Court Administrator, State Probation Administrator or Judicial Branch Education Director prior to the individual's attendance at such function. If funding is being requested for an education event that is not sponsored by Judicial Branch Education, prior approval shall be requested by using the forms prescribed by the Judicial Branch Education Director. The forms are available at: https://supremecourt.nebraska.gov/sites/default/files/HR-2-15.pdf for the courts and https://supremecourt.nebraska.gov/sites/default/files/HR-2-12.pdf for probation.

Only conference/meeting expenses incurred on the days necessary to travel to and from the conference/meeting and those incurred on the actual days of the conference/meeting may be reimbursed. Prior approval from the State Court Administrator, State Probation Administrator, or Judicial Branch Education Director must be obtained for reimbursement of expenses that result from arriving early or result from extending departure. The following includes additional specific limitations in expense reimbursements.

(1) Meals

Only actual amounts paid for meals may be claimed. The Internal Revenue Service requires employees to substantiate the cost of meals under an accountable plan. The Administrative Office of the Courts/Probation requires all officers and employees to keep itemized receipts (not credit card receipts) for meal expenses. Transfer the receipt information to the expense voucher and attach the receipts to the expense voucher to satisfy the IRS requirement for an accountable plan. Unsubstantiated meal expenses will not be reimbursed. Again, the amounts claimed should be actual meal costs. Tips are a reimbursable expense. No reimbursement may be made for alcoholic beverages.

There are time limitations on reimbursements for meals. The time limitations do not include the time taken for the meal. If departure is before 6:30 a.m. or 1½ hours before the officer or employee begins work, whichever is earlier, breakfast may be reimbursed. Noon meals may be reimbursed if departure is at or before 11 a.m. (for overnight travel) or the return time is at or after 2 p.m. (from overnight travel). Noon meals for 1-day travel are not reimbursable. If the return time is after 7 p.m. or 2 hours after the officer's or employee's workday ends, whichever is later, the evening meal may be reimbursed. Meal expenses incurred in the city or town in which the residence or primary work location of such employee or officer is located are not reimbursable. Reimbursement for meal expenses incurred on 1-day travel is taxable income to the officer or employee if the expenses are \$200 or more in any one year--December 1 through November 30. The total amount is taxable income.

Reimbursements for meals will not exceed the U.S. General Services Administration (GSA) limit on meals. Meal allowances include tips. Guidelines for meal allowances can be found on the following Web site: www.gsa.gov. Employees or officers will not be reimbursed for any meal that was provided as part of an event or function should they choose to eat elsewhere absent good cause shown.

Amended December 11, 2013.

(2) Lodging

Lodging may be reimbursed if the attendance of a meeting or conference requires an officer or employee to be away from the general area of his or her normal work location for a period substantially longer than an ordinary day's work. The absence must be of such duration that the officer or employee cannot reasonably leave and return to that location before and after each day's work.

Generally, a person must be 50 miles or more from his or her workplace in order to be eligible for lodging reimbursement. Under special circumstances and with prior approval, lodging may be approved for distances less than 50 miles. A written request for such approval should be directed to either the State Court Administrator, State Probation Administrator or if the event is a Judicial Branch Education event, the Judicial Branch Education Director.

Receipts for lodging on motel/hotel letterhead are required for reimbursement (not the charge card receipt). Only actual expenses for lodging are reimbursable, and prior approval is generally required. No movie charges or alcohol charges are allowed. At the time a request is made to attend the conference/meeting, individuals should request that the State Court Administrator, State Probation Administrator, or the Judicial Branch Education Director try to arrange for direct billing.

The state rate for lodging should always be requested. In no event should the federal GSA per person per night rate be exceeded without advance approval. Any deviation from the federal per diem rates (GSA per diem rates: www.gsa.gov/perdiem) must be accompanied by documentation justifying the need for such deviation. If an officer or employee shares a room with an individual other than an officer or employee, only the single rate will be reimbursed. The difference must be paid when checking out. The motel/hotel should note the single rate on the bill. If a room is shared by two or more officers or employees, the name(s) should be noted on the bill.

It is the responsibility of an employee or officer to honor hotel/motel checkout times. If a late checkout results in a charge for that day, payment of that charge will be the responsibility of the officer or employee.

Often for meetings and conferences sponsored by the Supreme Court, lodging expenses will be direct billed. Billing should always be checked before leaving the hotel/motel. If

lodging is direct billed, individuals must pay additional costs, i.e., telephone calls, which may be indicated on the billing. Personal phone calls are not reimbursable.

If lodging is with friends or relatives, there are no reimbursable lodging expenses.

(3) Other Expenses

Registration fees for programs not funded by the Supreme Court are reimbursable if prior approval has been granted. The original receipt or canceled check should be included with the claim.

Parking expenses, tips, tolls, and baggage handling expenses are reimbursable. No receipts are necessary unless the expenses are unusually high.

Other ground travel expense (cab, shuttle bus, intra-city bus, et cetera) is reimbursable. No receipts are necessary unless the expense is unusually high.

Note: If an officer or employee of the Court registers for a conference or workshop and then fails to attend without canceling in adequate time, all expenses (i.e. registration fee, lodging, prescheduled meals, et cetera) will be the responsibility of the officer or employee of the court except under extraordinary circumstances.

F. Expense Reimbursement Document (Expense Voucher)

Expense vouchers should be submitted at least once a month but may be submitted more often if desired. Expense voucher forms are available online at: https://supremecourt.nebraska.gov/sites/default/files/HR-2-05.pdf. All expenses should be listed for conferences separately from other monthly travel expenses. Employees and officers must include their NIS number on the expense voucher. The NIS number is shown on paycheck stub information available online.

Expenses should be itemized so that the nature, purpose, and necessity of each item are apparent. Expense vouchers should include the time and place of departure and the time of return to the headquarter city in each instance. All items claimed for reimbursement for any one trip should be included on the same expense voucher.

One officer or employee may be reimbursed for actual expenses incurred on behalf of another officer or employee, such as when two employees sharing a motel room are billed jointly and one officer or employee pays the bill. The officer or employee to be reimbursed should provide the same detailed information on the expense voucher that would have been required if each officer or employee had been billed individually. In all cases, when one officer or employee is requesting reimbursement for expenses of more than one officer or employee, original receipts

should be provided, and the officers or employees' names listed and documents cross-referenced, when applicable. If two officers or employees are billed jointly, but each pays half and each requests reimbursement separately, the documents should be cross-referenced, since one officer or employee usually will not have an original receipt.

Expenses will be paid for officers and employees of the courts and probation only. In cases in which a spouse or other individual accompanies the officer or employee on official business, only the expenses of the officer or employee will be paid. In such cases, lodging and other receipts should indicate the appropriate single person charge.

Original signatures on all expense vouchers are required from both the officer or employee and appropriate supervisor (Division Approval). No stamped signatures will be accepted.

Information Systems and Security Policy

(Approved November 22, 2017; replaces the Acceptable Use Policy for Computer and Internet Use and the Electronic Communications Equipment Policy.)

I. Intent:

The purpose of the Information Systems and Security Policy is to protect the judicial branch's information technology (IT) resources and to allow for current and future oversight of IT resources, restricting access as needed for security while still promoting the daily ability to conduct business and provide services.

II. Applicability:

This Information Systems and Security Policy shall apply to all judicial officers and employees of the Nebraska Supreme Court (NSC). Where indicated, this policy shall also apply to contract workers and internship positions. Any judicial officer, employee, intern or contractor (end user) of the judicial branch is also governed by NITC (Nebraska Information Technology Commission) standards, when not in conflict with internal judicial branch policies.

III. Acceptable Use:

Use of judicial branch equipment and networks shall be prioritized for professional communications and handling of work-related business. Employees can use the equipment for personal use "within reasonable limits," which means it cannot result in loss of work productivity, interfere with official duties or result in additional expense. End users should not have any expectations of privacy regarding personal business conducted on equipment or networks provided through the judicial branch unless protected by state or federal law. All use is subject to applicable state and federal laws and regulations, such as public record laws of the State of Nebraska as well as Supreme Court rules. Routine monitoring of individual end users will not occur however NSC-IT will perform some routine monitoring of overall use of equipment or networks. In the event of reported or suspected violation of this policy, the State Court Administrator, the State Probation Administrator, or their designee may authorize monitoring of usage by a person subject to this policy, including Internet access and e-mail transmission, to be conducted by State of Nebraska Office of the Chief Information Officer (OCIO) or an applicable service provider. Unacceptable uses of judicial branch equipment and networks include, but are not limited to, violation of the privacy of other users and their data; malicious or disruptive use; unsolicited advertising, fund-raising or other for-profit activities;

misrepresentation of the judicial branch; and use of unauthorized software or hardware in violation of license agreements. See also: NITC 7-101: Acceptable Use Policy State Data Communication Network.

IV. Access Control:

a. Physical Access

- i. The data center shall only be accessible by the Network Administrator. If a contract worker or anyone else needs to access NSC's servers in the data center the Network Administrator must accompany them. Physical access to the data center shall be granted by smart card credentials and fingerprint scanning of the Network Administrator by the OCIO and building security.
- ii. Access to the storage vault(s) used for equipment storage by the NSC-IT (Nebraska Supreme Court Information Technology) Department in the basement of the state Capitol shall be controlled by the Court Administrator's office. The employee (employee, intern or contractor) must have smart card access to the basement of the Capitol and a vault key, or be accompanied by an authorized employee.
- iii. Access to the NSC-IT work areas will be secured to ensure the protection of stored computer assets, as well as preventing unauthorized access to any IT workstations and equipment.
- iv. NSC-IT will have a smart card and / or key access to all employee work areas before, during and after work hours for emergency IT purposes. NSC-IT will schedule visits ahead of time wherever possible.
- v. Devices are available for checkout that allow end users to utilize hardware or software needed to do their job while away from their office. NSC-IT will manage access to and security for these devices. End users are responsible for safekeeping during the period in which they are checked out.
- vi. Use of removable media shall be limited to purposes of direct support of work-related functions where other means of secure data transfer are not available. Only removable media issued by NSC-IT shall be used on judicial branch owned or leased equipment. NSC-IT will be responsible for scanning and securing removable media when not in use.

b. User Access

i. The Network Administrator and or NSC-IT is responsible for creating user accounts and accompanying passwords, active directory (AD) structures for different departments and the needed group policies (GPO) to accompany them within the NSCAP (Nebraska Supreme Court Administration and Probation) domain. The state OCIO is responsible for exchange services and all other services and applications it provides and administers support for.

- ii. When an employee position is open for hire, the hiring manager must notify the Network Administrator as soon as possible by submitting the approved NSC-IT checklist. This is necessary in order to facilitate procuring the hardware by the employee's start date.
- iii. Once an employee has passed a background check and has been formally hired, the manager must then notify NSC-IT by submitting the approved form. Depending upon the needs of the position and requirements of the hiring manager, the new employee will be given access to the NSCAP domain. This will facilitate the creation of AD accounts, creation of a state email account and forwarding of the new employee's information on to other departments for additional program accounts to be created. Employees may be issued state equipment for accessing state systems. Employees will also be given access needed for web applications and necessary software relating to the position.
- iv. State issued cellular devices are available upon the approval of the hiring manager assuming the position is eligible for a cellular device. The phone must be requested through the Network Administrator or other designated Communications Coordinators authorized to procure through the OCIO.
- v. Personal phones may have state email accounts installed on them but only after the required form is filled out and returned to the Network Administrator, signed by the Court Administrator and Chief Information Officer for the state. See: NITC 5-204: Linking a Personal Portable Computing Device to the State Email System.
- vi. Hiring managers must notify the NSC-IT department of any upcoming employee termination/separation. For security reasons, all accounts must be immediately disabled upon any employee leaving his or her position. Any data that is still needed, whether email or network-related, must be transferred or saved by 5 p.m. on the employee's last day. For unplanned separations, the hiring manager must contact NSC-IT immediately.

vii. Contractors / Interns

Access for contractors or interns must be requested by the administrator or director of the department under which the systems reside. An AD account and a state email account can be created by NSC-IT at the request of the administrator or director.

c. Network Access

- i. The Network Administrator is responsible for the NSCAP domain and all servers running within that domain. The Administrator is responsible for the daily upkeep, setup, disaster recovery and usage of these servers. The Administrator must be a part of any planned changes to the NSCAP domain, or usage of the domain by employees or third parties.
- ii. The Network Administrator shall be the only one who is allowed to make programmatic changes to the NSCAP servers unless designated otherwise by the Administrator. The NSC-IT department is allowed to access AD for user setup and disabling user accounts along with creating file server shares. The NSC-IT department is also allowed to push software installs and updates over the NSCAP domain to its employees as needed.
- iii. The Network Administrator shall utilize AD security event logs to log login and logout times for NSCAP domain access. The Network Administrator will also be responsible for administering the judicial branch's Mobile Device Management (MDM) solution for all state

purchased mobile devices.

- iv. The state OCIO department is responsible for VPN creation, upkeep and usage monitoring for all judicial branch employees, contractors and interns.
 - d. Computer Access
- i. Only NSC devices with NSCAP user accounts shall be allowed to log onto the NSCAP domain. No other devices will have access to shared drives or applications residing on the NSCAP domain or VPN access to the NSCAP domain.
- ii. User accounts will use ID's of employees' first initial of their first name and their whole last name. If this user ID is already taken, a middle initial will be used after the first initial of the first name. The password will conform to minimum password requirements. See NITC 8-302 Minimum Password Configuration. NSC-IT will not override these requirements for any employee.
- iii. All judicial branch employees with system administrative credentials and contractors must use the state's VPN solution with dual authentication.
 - e. Application Access
- i. All computers assigned from the NSC-IT department will have an operating system and basic software package that will allow employees to perform all necessary job responsibilities. Each office shall have software to fit their specific needs.
- ii. If the application is controlled by the NSC-IT department, they will furnish the username and password and be in charge of resetting passwords. If the application is controlled by the individual departments, that department must appoint a person to handle usernames and passwords.
- iii. Terminated end users must have their application access removed within 3 calendar days by the responsible department.

V. Procurement:

- a. The State Court Administrator, the State Probation Administrator or his or her designee, has the authority to approve contracts for the purchase or lease of electronic communications devices, and the accompanying services under which the Administrative Office of the Courts and Probation is the official "customer" to be billed. All purchases/leases of this type of equipment/services will be made through NSC-IT or the OCIO.
- b. The judicial branch may provide employees with computer equipment and appropriate licensed software for business use. The hiring manager is responsible for ensuring that purchase of any software and/or hardware for use by an employee conforms to the needs of the position. Hiring managers must follow procedures for requesting hardware/software through NSC-IT. Technology provided by the judicial branch for use in county courthouses will follow a set of published standards.

- c. The judicial branch may provide employees with mobile devices with a data plan for use in conducting official business outside the workplace when there is a significant business-related reason for doing so. Hiring managers must follow procedures for requesting mobile devices through NSC-IT.
- d. The judicial branch will only procure electronic payment services, either online or point-of-sale, that have been approved through the State of Nebraska's contract process. These contracts shall ensure that the provider is fully PCI-DSS compliant and is subject to annual reviews of compliance status.
- e. It is best practice when dealing with IT services to negotiate a Service Level Agreement (SLA). Be sure to keep the following points in mind when negotiating the SLA. Have the SLA reviewed by our legal counsel.
 - i. Full description of all services provided
 - ii. Responsibilities of all parties involved
 - iii. Ownership of data / programing code
 - iv. Uptime requirements

VI. Data Protection and Destruction:

- a. Network drive storage is provided for court employees with backup protection and disaster recovery for work-related data storage.
- b. All data created and or stored on state networks, computers, peripherals or otherwise is property of the Supreme Court.
- c. Any confidential or restricted data saved to the file server needs to be made a part of a data inventory maintained by NSC-IT. Examples include Social Security numbers, individual health information, financial information, et cetera. See NITC 8-902 Data Classification Categories.
 - d. Restricted and confidential data should not be transferred unless encrypted.
- e. Data that is past its retention period or that is no longer used or needed should be deleted in a timely manner. Hiring managers must inform NSC-IT upon an employee's separation from the judicial branch on whether local data, emails, and network data can be purged, or must be saved to another location.
- f. As physical data storage media such as hard drives, thumb drives, DVD's / CD's, et cetera, wear out, they must be physically destroyed by NSC-IT.

VII. Employee Responsibilities:

- a. It is the responsibility of all employees to follow the Information Systems and Security Policy. All judicial branch employees must also review IT security training materials each year to maintain compliance.
- b. All employees are responsible for being security minded when dealing with passwords, hardware and state data. Passwords shall not be written down. Encrypted password keepers and training on how to use them can be provided by NSC-IT.
- c. Employees should only login with their own credentials to any network or application. Sharing of login credentials is not allowed.
- d. When an employee leaves his or her desk or computer, the employee will lock the device (Win+L).
- e. An employee who is assigned technology equipment is responsible for safeguarding the equipment and controlling its use. Any employee whose equipment is mislaid or stolen should immediately report the loss or theft of such equipment to his or her supervisor and to the NSC-IT for proper incident reporting. If loss or damage of judicial branch owned equipment was caused by negligence on the part of the employee, the cost to replace or repair the item may be passed on to the employee. Upon separation from judicial branch employment, the employee is required to release any assigned equipment back to hiring manager or supervisor.
- f. An employee who detects malware or any other compromise of the employee's device should immediately make a report to NSC-IT for proper incident reporting.
- g. Employees will ensure that all removable media checked out to them will be secured at all times. Once an item of removable media has been used on a device not owned or leased by the judicial branch, it must be returned to NSC-IT for security scanning. Loss or theft of any item of removable media must be reported immediately to an employee's supervisor and NSC-IT.
- h. Employees/contractors must utilize VPN whenever they are not directly connected to the state network. VPN must be used on any unsecured or public connection.
- i. All judicial branch employees using state issued mobile devices must password protect the devices with a minimum of a 4-digit pin number. Stronger types of access control such as a longer password, thumbprint recognition are also acceptable. Personal mobile devices used to access state email must also adhere to the above guidelines.

VIII. Remedial Action:

Remedial action for a violation of this policy may include disciplinary proceedings against the individual or individuals responsible, including termination of employment or reporting to the appropriate disciplinary authority. Criminal activity performed using any judicial branch device or system can result in criminal investigation and/or prosecution.