Nebraska Judicial Branch

Weighted Caseload Report

# **County Courts**

## **Reporting Period Fiscal Year 2021**

July 1, 2020 to June 30, 2021



#### Table of Contents

Introduction	Ĺ
State Map – Nebraska County Court Judicial Need2	2
1 <sup>st</sup> Judicial District	3
2 <sup>nd</sup> Judicial District4	ł
3 <sup>rd</sup> Judicial District	5
4 <sup>th</sup> Judicial District	5
5 <sup>th</sup> Judicial District	7
6 <sup>th</sup> Judicial District	3
7 <sup>th</sup> Judicial District9	)
8 <sup>th</sup> Judicial District	)
9 <sup>th</sup> Judicial District	L
10 <sup>th</sup> Judicial District	2
11 <sup>th</sup> Judicial District	3
12 <sup>th</sup> Judicial District	F
Court Case Type Categories and Weights - Appendix15	5

#### Weighted Caseload Report Nebraska County Courts Weighted Caseload Report

Nebraska has a county court in each of its 93 counties, organized into 12 Judicial Districts. Pursuant to Neb. Rev. Stat. § 24-503, the Legislature determines the number of county court judges who serve in each judicial district, and the geographic boundaries of each judicial district. An objective assessment of judicial workload allows informed decisions about district boundaries and the number of judges needed to timely resolve the cases in each judicial district.

To assist in evaluating judicial workloads, Neb. Rev. Stat. § 24-1007(1) requires the Nebraska Administrative Office of the Courts and Probation (AOCP) to compile judicial workload statistics based on caseload numbers weighted by category of case. These weighted caseload statistics are used by the Judicial Branch, the Judicial Resources Commission, and the Legislature to evaluate judicial need, and guide decisions and recommendations on how best to allocate judicial resources across the state.

To ensure the validity, uniformity and accuracy of the AOCP's judicial workload statistics, a statewide judicial time study was conducted in 2019-2020 under the direction and leadership of the National Center for State Courts. For a full description of the judicial time study and the recommended weighting methodology and standards, see *Nebraska Judicial Workload Assessment Final Report* (October 2020) on the Nebraska Supreme Court Website. Because this Weighted Caseload Report utilizes the methodology and standards from the 2020 workload assessment, direct comparison to archived reports is not recommended.

No quantitative judicial workload assessment method, including the weighted caseload method, can determine the exact number of judges needed within each judicial district. But weighted caseload statistics can approximate the number of judges needed to handle the current caseload in each judicial district. When weighted caseload statistics are examined in conjunction with other important influencing factors it provides an objective and standardized way to assess judicial need and to fairly allocate judicial resources among judicial districts.

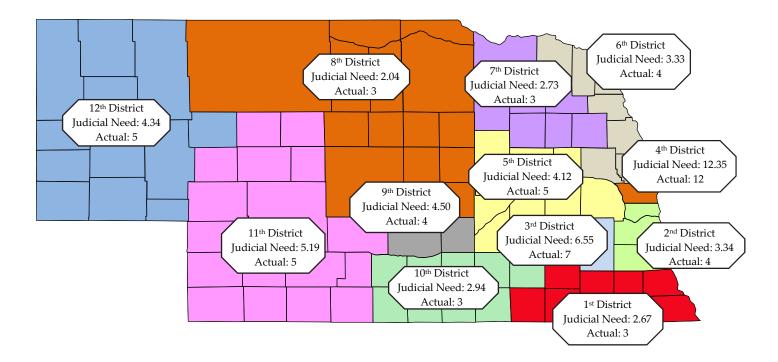


#### Corey R. Steel | Nebraska State Court Administrator Nebraska Supreme Court Administrative Office of the Courts & Probation

Rm. 1213 State Capitol | P.O. Box 98910 | Lincoln, NE 68509 T 402.471.3730 | F 402.471.2197 www.supremecourt.ne.gov

## Weighted Caseload Report Nebraska County Court Judicial Needs

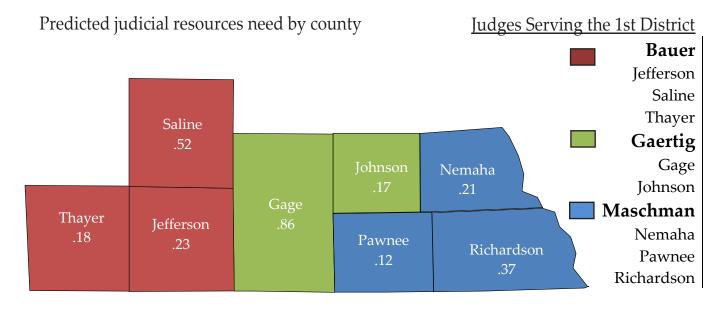
Fiscal Year 2021 (July 1, 2020 – June 30, 2021)

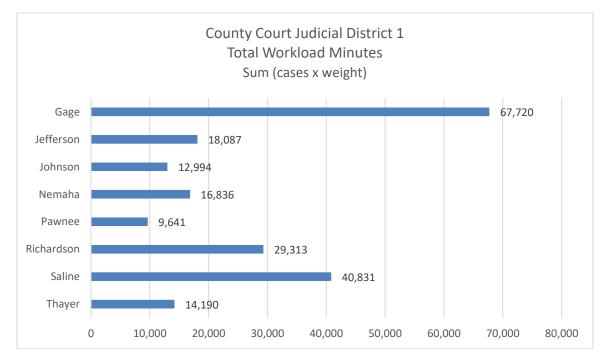


Differences between the total District Court Need for Judges and the sum of individual counties is due to rounding to the nearest one-hundredth.

#### Weighted Caseload Report 1<sup>st</sup> Judicial District – County Court

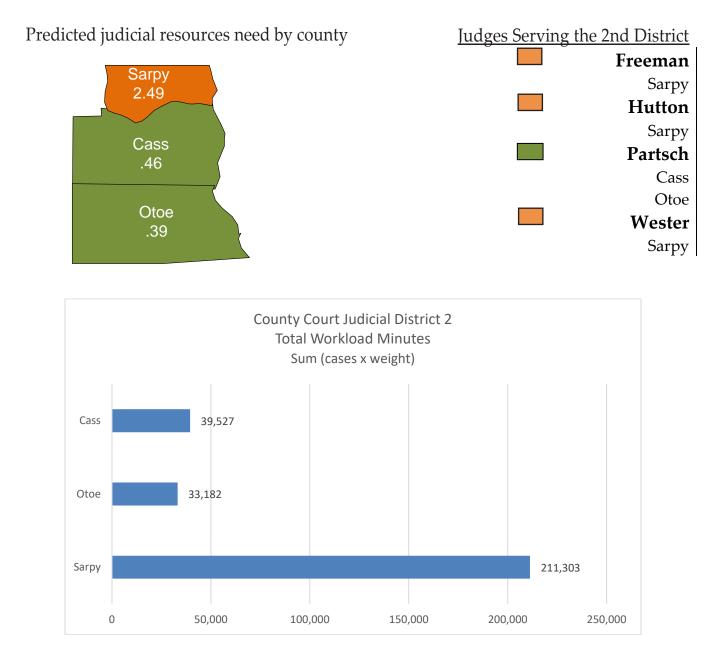
County court need for judges:	2.67
Current number of judges:	3
Workload per judge:	0.89





### Weighted Caseload Report 2<sup>nd</sup> Judicial District – County Court

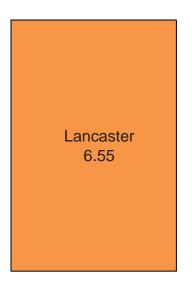
County court need for judges:	3.34
Current number of judges:	4
Workload per judge:	0.84



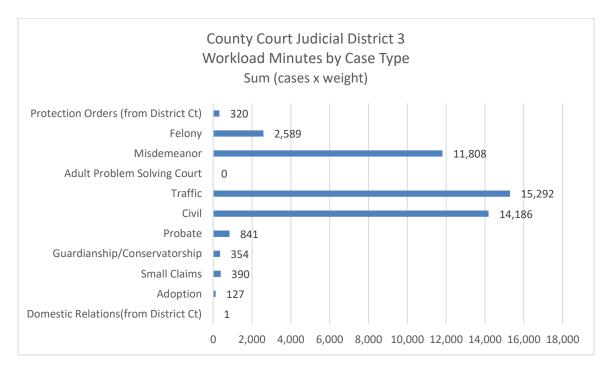
#### Weighted Caseload Report 3<sup>rd</sup> Judicial District –County Court

County court need for judges:	6.55
Current number of judges:	7
Workload per judge:	0.94

#### Predicted judicial resources need by county



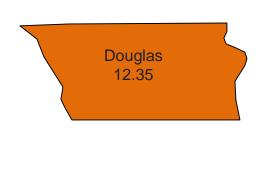
Acton
Dalton
Parsley
Phillips
Reuter
Yardley
Zimmerman



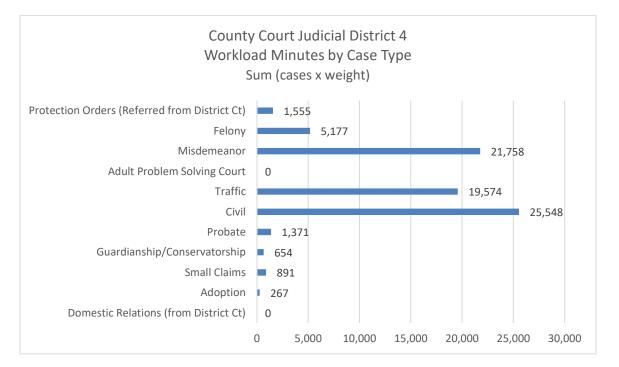
#### Weighted Caseload Report 4<sup>th</sup> Judicial District –County Court

County court need for judges:	12.35
Current number of judges:	12
Workload per judge:	1.03

Predicted	iudicial	resources	need b	v countv
ricultuu	juuiciui	icources	necu <i>D</i>	y county

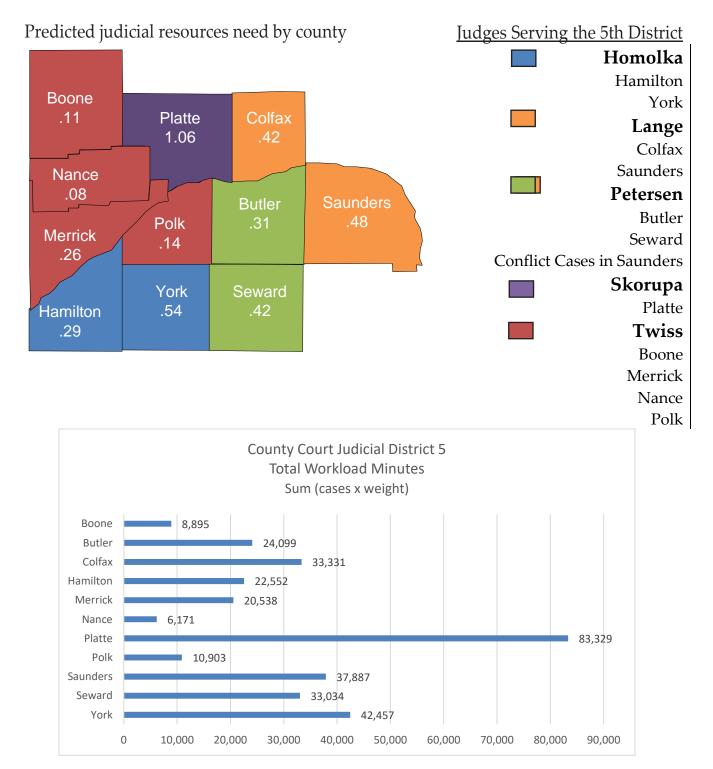


Judges Serving the 4th District
Forsberg
Hansen
Harmon
Hendrix
Huber
Keim
Lohaus
Lowe
Marcuzzo
McDermott
Shearer
Vaughn



## Weighted Caseload Report 5<sup>th</sup> Judicial District - County Court

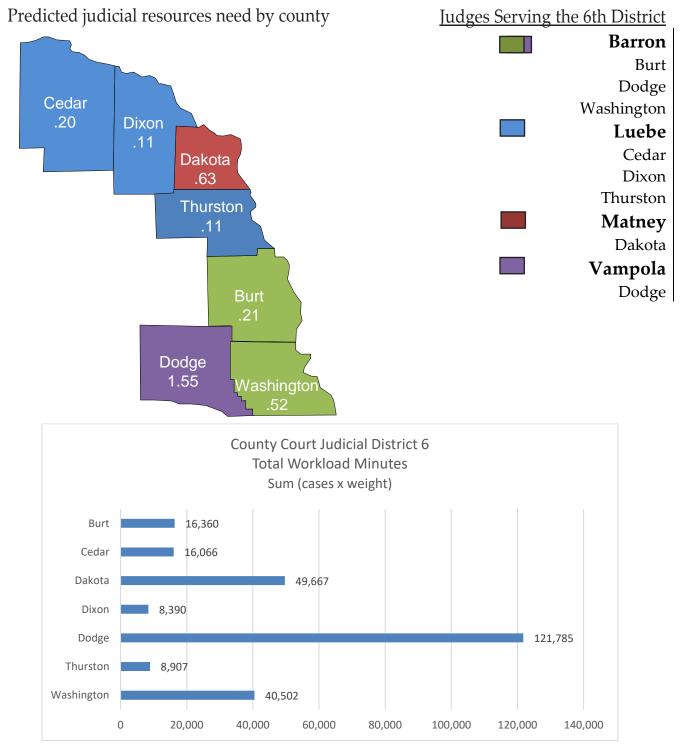
County court need for judges:	4.12
Current number of judges:	5
Workload per judge:	0.82



July 1, 2020 – June 30, 2021

### Weighted Caseload Report 6<sup>th</sup> Judicial District – County Court

County court need for judges:	3.33
Current number of judges:	4
Workload per judge:	0.83



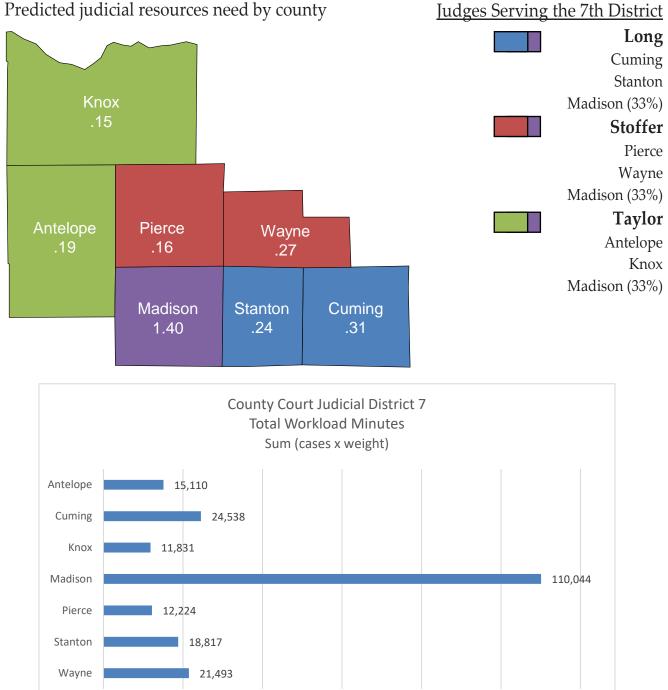
July 1, 2020 – June 30, 2021

## Weighted Caseload Report 7<sup>th</sup> Judicial District – County Court

County court need for judges:	2.73
Current number of judges:	3
Workload per judge:	0.91

0

20,000



120,000

60,000

80,000

100,000

40,000

## Weighted Caseload Report 8th Judicial District - County Court

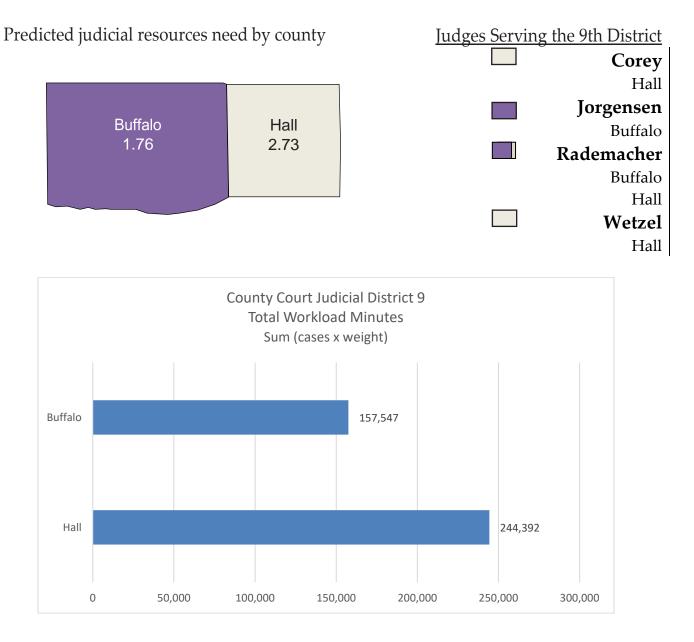
County court need for judges:	2.04
Current number of judges:	3
Workload per judge:	0.68

#### Predicted judicial resources need by county Judges Serving the 8th District **Burdick** Boyd Keya Paha Boyd .06 .01 Greeley Cherry Holt .21 Valley Rock Holt Brown Wheeler .15 .04 .35 Orr Blaine Garfield Wheeler **Blaine** Brown .02 .02 .02 Cherry Keya Paha Valley Greeley Loup .18 .06 Custer Rock .47 Sherman Schendt .17 .20 Custer Garfield Howard Loup Sherman **County Court Judicial District 8 Total Workload Minutes** Sum (cases x weight) Blaine 1,116 4,568 Bovd 10,975 Brown Cherry 14,855 33,615 Custer Garfield 6,817 Greeley 4,671 25,017 Holt Howard 14,034 Keya Paha 668 1,547 Loup Rock 2,556 Sherman 11,963 Valley 13,277 Wheeler 1,137 0 5,000 10,000 15,000 20,000 30,000 35,000 40,000

25,000

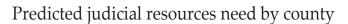
#### Weighted Caseload Report 9<sup>th</sup> Judicial District – County Court

County court need for judges:	4.50
Current number of judges:	4
Workload per judge:	1.12

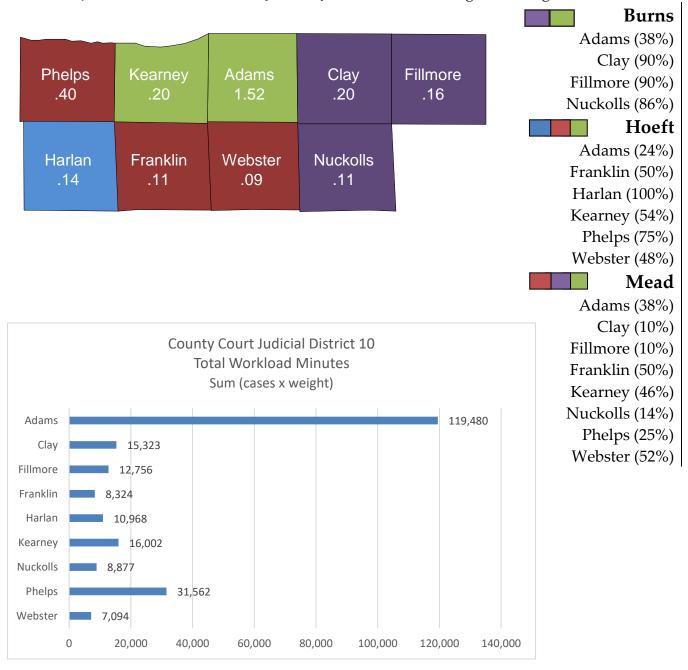


### Weighted Caseload Report 10<sup>th</sup> Judicial District – County Court

County court need for judges:	2.94
Current number of judges:	3
Workload per judge:	0.98



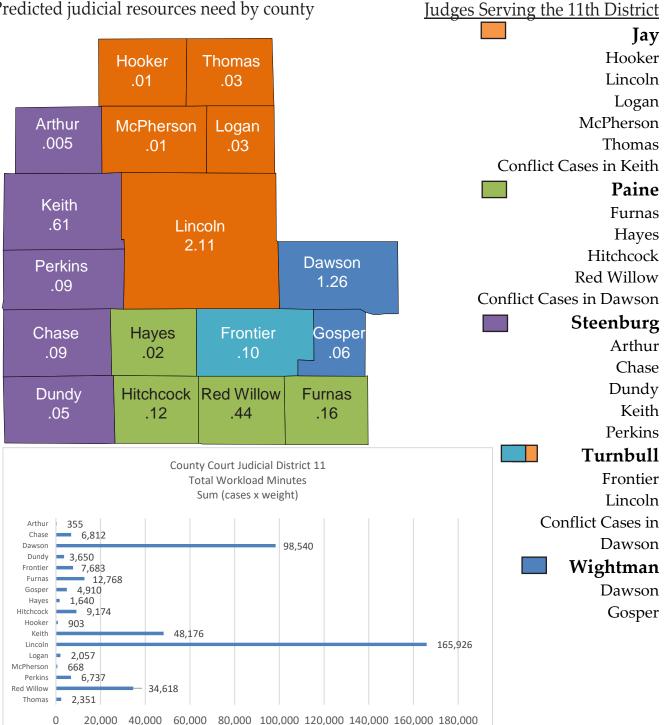
Judges Serving the 10th District



## Weighted Caseload Report 11th Judicial District – County Court

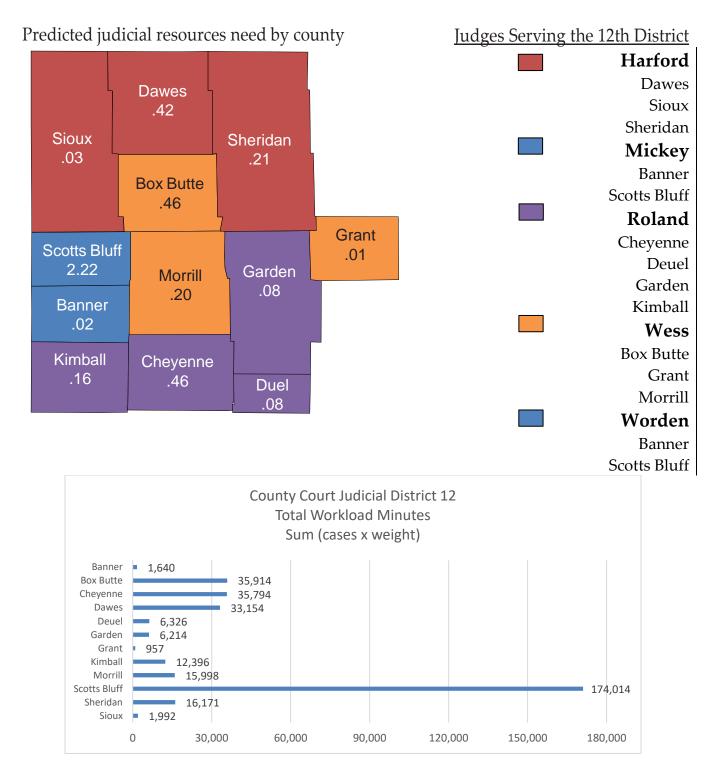
County court need for judges:	5.19
Current number of judges:	5
Workload per judge:	1.04

#### Predicted judicial resources need by county



## Weighted Caseload Report 12<sup>th</sup> Judicial District – County Court

County court need for judges:	4.34
Current number of judges:	5
Workload per judge:	0.87



#### July 1, 2020 – June 30, 2021

#### Weighted Caseload Report

Court Case Type Categories and Weights – Appendix

District Court Case Types	2021 Case Weight (minutes)
Problem Solving Court Cases	683
Protection Orders	32
Civil	219
Class I Felony	367
Other Criminal	149
Domestic Relations	97
Appeals	343
Administrative Appeals	540
County Court Case Types	2021 Case Weight (minutes)
Protection Orders	32
Felony	26
Misdemeanor	23
District Court: Adult Problem-Solving Court	683
Traffic	1
Civil	8
Probate	61
Guardianship/Conservatorship	133
Small Claims	30
Adoption	92
Domestic Relations	97
Juvenile: 3A Children	487
Juvenile: Delinquency	100
Juvenile: Status Offender 3B	37
Juvenile: Mentally Ill and Dangerous 3C	265
Juvenile: Bridge to Independence (B21)	58
Juvenile: Interstate Compact Hearings/Filings	2
Juvenile: Problem-Solving Court Cases	654
Separate Juvenile Court Case Types	2021 Case Weight (minutes)
Adoption	49
Domestic Relations	26
Juvenile: 3A Children	487
Delinquency	136
Status Offender 3B	54
Mentally III and Dangerous 3C	265
Bridge to Independence B21	36
Interstate Compact Hearing/Filings	2
Problem Solving Court Cases	654