

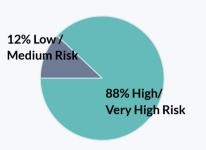
Post-Release Supervision (PRS) Quarterly Report:

Date Range: July 1 - September 30, 2021

(unless noted)



(September 30, 2021)



Average LS/CMI Score for PRS

27.0

9.9%

of the total Adult Probation population (including misdemeanors and felonies) are PRS adults

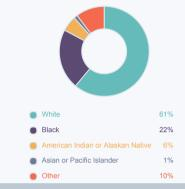
3.9%

of PRS are currently in Abscond classification without an issued warrant.

\$12.63/ day Al Population Cost (FY20)

AI is PRS,-CBI, PRS-CBR, PRS-Reframe, PRS-SSAS, PRS-TIP, PRS-CBI-SSAS, Reframe, SSAS, TIP

Ethnicity	# of Probationers
Hispanic Origin	177
Not of Hispanic Origin	1,201
Total	1,378



July - September 2021





An investigation allows an officer to effectively case plan and helps build the foundation for successful

11,580 **Drug Tests Collected**

PRS - % Investigations by District



6%

of custodial sanctions (N= 114) had a court hearing **576**

of Administrative Sanctions for PRS individuals

13.3%

of the total Department of Corrections population (N= 5,471) are PRS individuals.

(as of September 30, 2021)

Access to Behavioral/Mental Health Services (Q3 2021)

Evaluations:

120 individuals accessed financial assistance service dollars using **123** vouchers.

Total voucher amount:

\$38,025.00

Treatment:

128 individuals accessed financial assistance service dollars using

Total voucher amount:

\$183,926.00



the remaining 36% were due to Technical Violations

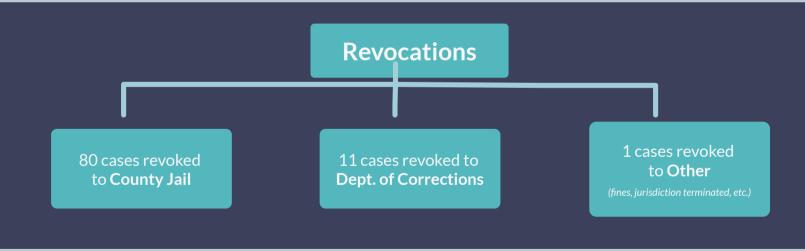
70%

of PRS cases are Not Revoked

Completed: 48% Unsatisfactory: 20%

Revoked: 30% Other: 2%

Completed includes completion of probation and early release. Other includes death, district override, problem-solving court.



Initial Risk score on 1st LS/CMI and decrease in the average LS/CMI score between a person's first and last assessment.





