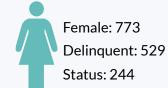


Juvenile Justice Reform Initiative: Quarterly Outcome Report

Date Range: April 1 - June 30, 2022 (unless otherwise noted)

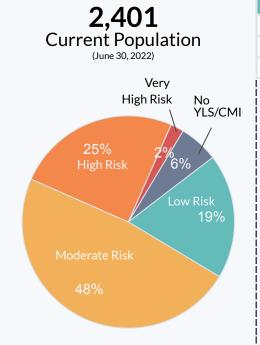
Current Population (June 30, 2022)





\$34.54 / day

FY 21 Average Supervision Cost



Lumberty	" of Javernies
Hispanic Origin	657
Not of Hispanic Origin	1,744
Total	2,401

American Indian or Alaskan Native

Asian or Pacific Islander

Maintain detention for only those youth who pose a significant risk to the community or are likely to flee the jurisdiction of the court.

of youth, who were detained, met the criteria on the detention screening instrument.

Detention Screenings Conducted



380

Black

of youth screened were released home or to an alternative.

19%

14%

A higher percentage of youth will be involved in pro-social activities including school and employment.



61%

of youth that were discharged in the last 3 months reduced their risk in the education and employment domain. The discharged youth were initially placed on probation with a high YLS/CMI score for education and employment and have reduced their risk related to those key areas by the end of the probation term.

An increase in status youth who are diverted from the juvenile justice system or who receive a decreased term of probation supervision.



12.83

Months Delinguent



11.09

Months Status

Increase use of community-based services while reducing out-of- home placements.

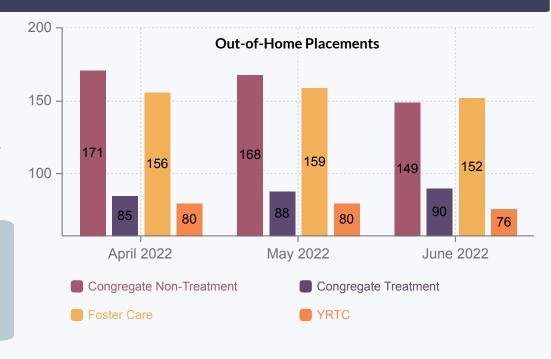


of youth are supervised while at home. The remaining 23% are supervised in out-of-home placements.

In the last 3 months - 305 youth have accessed funds for

Community-Based Treatment services.

- 964 youth have accessed funds for **Community-Based Non-Treatment** services.



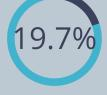
Youth involved in the juvenile justice system will receive targeted supervision and services that reduce post-program recidivism.

Investigations Ordered Drug Tests Collected 5972

of all youth released from 42% Probation saw a **decrease** in their overall risk score.

released from Probation.

Statewide Recidivism Rate



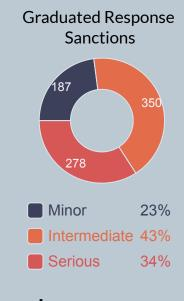
of youth that were successfully discharged from Probation, were

of youth were **successfully**

found responsible for a subsequent qualifying adjudication within one year of their release. This current recidivism rate is reported as of June 30, 2022.

3,140

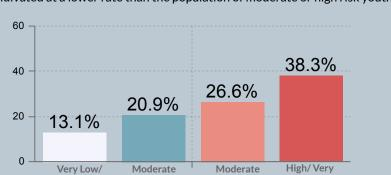
GRADUATED **RESPONSE INCENTIVES**



Recidivism by Risk Level As predicted by the validated risk assessment tool, Youth Level of Risk/Case

Low Risk

Management Inventory (YLS/CMI), the population of low risk youth who discharged successfully between September 30, 2019 and September 30, 2020 recidivated at a lower rate than the population of moderate or high risk youth.



Low Risk

High Risk

High Risk