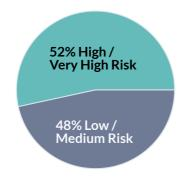


# Adult Probation Quarterly Report

Date Range:
July 1 - September 30, 2022
(unless otherwise noted)

12,888 Current Population (September 30, 2022)



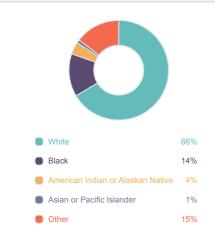
Adult Probation refers to individuals sentenced to a term of traditional probation. This excludes individuals sentenced to post-release supervision (PRS). Any data that includes both traditional and PRS will note as such.

Average Supervision Cost (FY22)

CBR \$4.11 / day CBI \$5.69 / day AI \$15.00 / day

Alternatives to incarceration (AI) population includes PRS, Reframe, SSAS and TIP classifications.

Ethnicity	# of Probationers
Hispanic Origin	2,328
Not of Hispanic Origin	10,560
Total	12,888



2,321

**Investigations Ordered** 

July-September 2022

77,156

**Drug Tests Collected** 

16,322

# of Reporting Center Visits for All Probationers

## Average LS/CMI Score by Classification Group

CBR 13.1 (N=3,939)

BR CBI 9.1 20.7 (N=3,902) Reframe 26.8

N=229)

**SSAS** 27.4

(N=513)

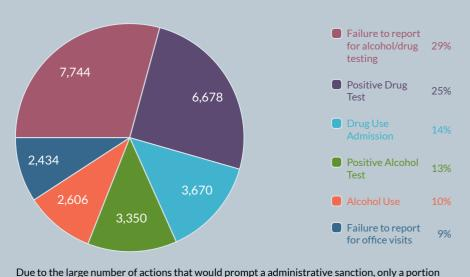
TIP

38.0 (N=2)

CBR: Community-based Resources; CBI - Community-based Intervention; SSAS - Specialized Substance Abuse Supervision; TIP - Transitional Intervention Program.

Only current, active adults with a LS/CMI assessment are included by classification. Not all adults are required to have an LS/CMI assessment. PRS classified adults are excluded.

#### **Top Administrative Sanctions**



of those that are the most used are displayed. This represents all administrative sanctions that have been applied to all active adult probationers as of the last day of the calendar quarter.

### Administrative Sanctions

**3,295** Sanctions Applied Average of 1.6 sanctions per adult

4%

of custodial sanctions (N = 208) had a court hearing between July and Sept. 2022.

4%

152 individuals (4%), of the 4,575 felony probation adults (traditional and PRS), are in jail on a custodial sanction every day across Nebraska, on average.

63%

of Motions to Revoke filed were due to New Law Violations



the remaining 37% were due to Technical Violations

July - September 2022

83%

of probation cases are **Not Revoked** 

Completed: 73% Unsatisfactory: 8% Revoked: 17% Other: 2%

Completed includes completion of probation and early release. Other includes death, district override, problem-solving court.



295 cases revoked to **County Jail**  50 cases revoked to **Dept. of Corrections** 

9 cases revoked to **Other** (fines, jurisdiction terminated, etc.)

#### Statewide Recidivism Rate



of adults who were successfully discharged from Probation, were found responsible for another qualifying offense within three years of their release. This current recidivism rate is reported as of September 30, 2022. At this time, PRS cannot be separated within the recidivism data and are included in this percentage.

# Recidivism by Risk Level

As predicted by the validated risk assessment tool, Level of Service/ Case Management Inventory (LS/CMI), the total population of low risk adults who discharge successfully between March 31, 2017 and March 31, 2018 (Supreme Court requires 3 years from date of release) recidivated at a lower rate than the total population of medium or high risk adults.

