

Problem-Solving Courts Quarterly Report:

Date Range: April 1 - June 30, 2021 (unless noted)

40% increase in population between FY16 and FY20.

FY 16: 1,026

FY 20: 1,431

Average Supervision Cost (FY20)

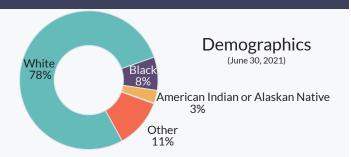
Adult - \$10.18 / day Youth - \$14.59 / day **Current Population**

June 30, 2021

In Referral Adults: 73 Youth: 0

In Program
Adults: 592

Youth: 12



Ethnicity	# of Adults	# of Juveniles
Hispanic Origin	64	4
Not of Hispanic Origin	528	8
Total	1,447	12

12,595

April - June 2021

280

Youth Drug Tests Collected

Access to Behavioral/Mental Health Services (Q2 2021)

Adult:

270 individuals accessed service

dollars using

564 vouchers.

Total voucher amount:

\$730,452.09

Youth:

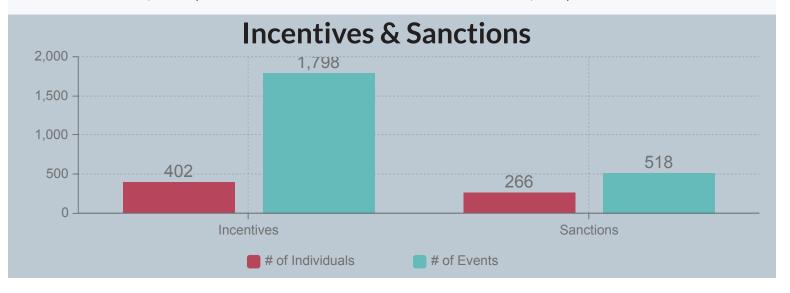
8 individuals accessed service

dollars using

33 vouchers.

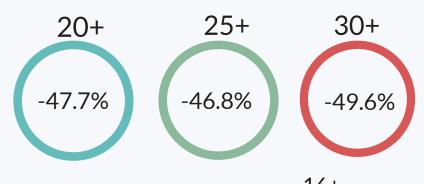
Total voucher amount:

\$57,101.03



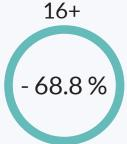
PSC Risk Reduction

Initial Risk score on 1st LS/CMI and decrease in the average LS/CMI score between a graduated adult's first and last assessment.






Initial Risk score on 1st YLS/CMI and decrease in the average YLS/CMI score between a graduated youth's first and last assessment.



48% of individuals graduated (April - June 2021)

Successful Completions

Every successful PSC completion is one more productive and contributing member of their community.



Statewide Recidivism Rate - Adult Only



of individuals who were successfully released from Problem-Solving Court, were found responsible for another qualifying offense within 3 years of their release. This current recidivism rate is reported as of June 30, 2021.