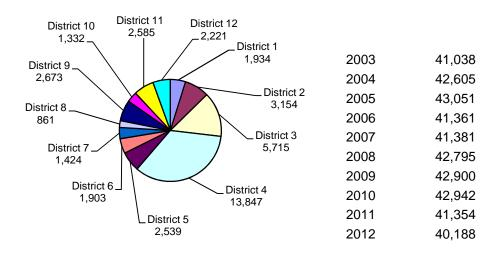
The Courts of Nebraska 2012



District Court Annual Caseload Report

Prepared by The Nebraska Supreme Court

District Court Statewide Totals

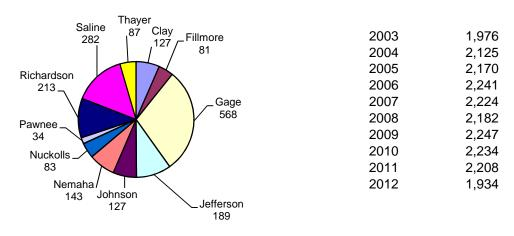


2012 Cases Filed By Category

Judicial	Criminal	Regular	Domestic	Appellate	Totals
District		Civil	Relations	Action	
1	299	341	1,240	54	1,934
2	658	441	2,010	45	3,154
3	1,449	908	3,279	79	5,715
4	3,671	2,065	7,937	174	13,847
5	667	370	1,462	40	2,539
6	492	292	1,104	15	1,903
7	414	190	801	19	1,424
8	179	188	484	10	861
9	957	287	1,408	21	2,673
10	272	239	790	31	1,332
11	677	381	1,502	25	2,585
12	460	508	1,215	38	2,221
Total	10,195	6,210	23,232	551	40,188

2012 Filings by County

Total Filings By Year

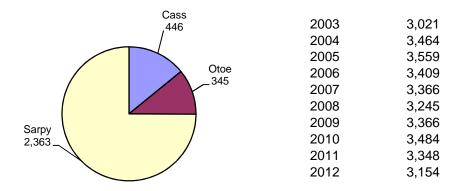


2012 Cases Filed By Category

County	Criminal	Regular Civil	Domestic Relations	Appellate Action	Totals
Clay	17	44	64	2	127
Fillmore	21	13	47	0	81
Gage	79	50	407	32	568
Jefferson	29	36	119	5	189
Johnson	20	51	50	6	127
Nemaha	19	21	102	1	143
Nuckolls	6	11	66	0	83
Pawnee	6	7	21	0	34
Richardso	14	40	158	1	213
Saline	71	45	160	6	282
Thayer	17	23	46	1	87
Total	299	341	1,240	54	1,934

2012 Filings by County

Total Filings By Year



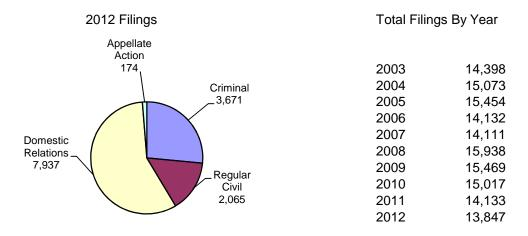
2012 Cases Filed By Category

County	Criminal	Regular Civil	Domestic Relations	Appellate Action	Totals
Cass	73	99	272	2	446
Otoe	61	47	234	3	345
Sarpy	524	295	1,504	40	2,363
Total	658	441	2,010	45	3,154

2012 Filings Total Filings By Year Appellate 2003 5,631 Action 5,590 2004 79 Criminal 2005 5,745 1,449 2006 5,619 2007 5,758 Domestic Relations 2008 5,847 3,279 Regular 2009 5,703 Civil 2010 5,801 908 2011 5,938 5,715 2012

2012 Cases Filed By Category

County	Criminal	Regular Civil	Domestic Relations	Appellate Action	Totals
Lancaster	1,449	908	3,279	79	5,715
Total	1,449	908	3,279	79	5,715



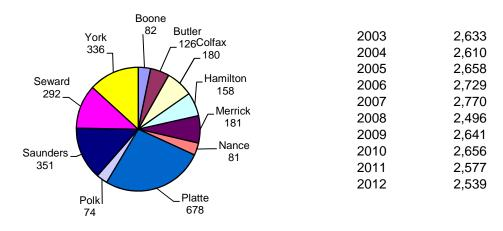
2012 Cases Filed By Category

County	Criminal	Regular	Domestic	Appellate	Totals
		Civil	Relations	Action	
Douglas	3,671	2,065	7,937	174	13,847
Total	3,671	2,065	7,937	174	13,847

^{1,417} domestic relations cases were referred to county judges

2012 Filings by County

Total Filings By Year

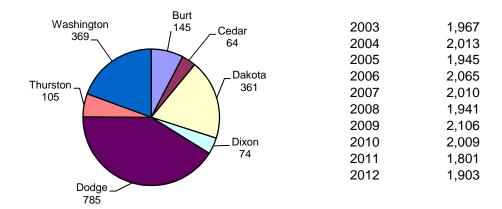


2012 Cases Filed By Category

County	Criminal	Regular	Domestic	Appellate	Totals
		Civil	Relations	Action	
Boone	11	16	54	1	82
Butler	44	23	55	4	126
Colfax	51	24	104	1	180
Hamilton	42	29	87	0	158
Merrick	50	33	97	1	181
Nance	22	14	45	0	81
Platte	147	75	445	11	678
Polk	13	17	44	0	74
Saunders	99	50	193	9	351
Seward	116	32	135	9	292
York	72	57	203	4	336
Total	667	370	1,462	40	2,539

2012 Filings by County

Total Filings By Year

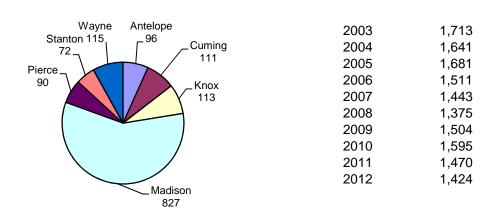


2012 Cases Filed By Category

County	Criminal	Regular Civil	Domestic Relations	Appellate Action	Totals
Burt	23	20	97	5	145
Cedar	4	21	36	3	64
Dakota	158	50	151	2	361
Dixon	19	7	47	1	74
Dodge	158	117	508	2	785
Thurston	12	14	79	0	105
Washingto	118	63	186	2	369
Total	492	292	1,104	15	1,903

2012 Filings by County

Total Filings By Year



2012 Cases Filed By Category

County	Criminal	Regular	Domestic	Appellate	Totals
		Civil	Relations	Action	
Antelope	39	7	48	2	96
Cuming	27	17	67	0	111
Knox	26	28	59	0	113
Madison	274	100	440	13	827
Pierce	20	12	57	1	90
Stanton	8	10	54	0	72
Wayne	20	16	76	3	115
			_		
Total	414	190	801	19	1,424

Total Filings By Year

2012

1,005

1,031

1,025

957

914

874

855

902

865

861

2012 Filings by County

Holt

Valley Wheeler Blaine Boyd 2003 Sherman73 2004 25 Rock Brown 2005 48 20 Loup . 9 2006 Cherry 98 2007 Keya Paha 2008 12 2009 Howard_ 2010 84 2011 Custer

232

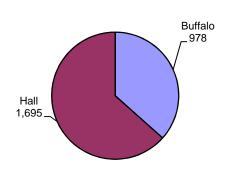
Greeley Garfield 18 21

2012 Cases Filed By Category

County	Criminal	Regular	Domestic	Appellate	Totals
		Civil	Relations	Action	
Blaine	3	0	4	0	7
Boyd	5	4	6	0	15
Brown	6	12	29	1	48
Cherry	18	24	56	0	98
Custer	49	39	138	6	232
Garfield	1	10	10	0	21
Greeley	3	3	11	1	18
Holt	52	37	102	1	192
Howard	9	15	60	0	84
Keya Paha	0	5	6	1	12
Loup	0	4	5	0	9
Rock	4	11	5	0	20
Sherman	3	5	17	0	25
Valley	26	13	34	0	73
Wheeler	0	6	1	0	7
			·		
Total	179	188	484	10	861

2012 Filings by County

Total Filings By Year



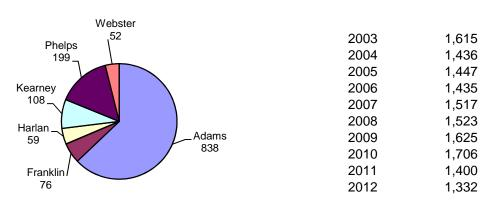
2003	2,401
2004	2,450
2005	2,444
2006	2,575
2007	2,611
2008	2,674
2009	2,634
2010	2,716
2011	2,788
2012	2,673

2012 Cases Filed By Category

County	Criminal	Regular Civil	Domestic Relations	Appellate Action	Totals
Buffalo	348	123	495	12	978
Hall	609	164	913	9	1,695
Total	957	287	1,408	21	2,673
าบเลเ	937	201	1,406	21	2,073

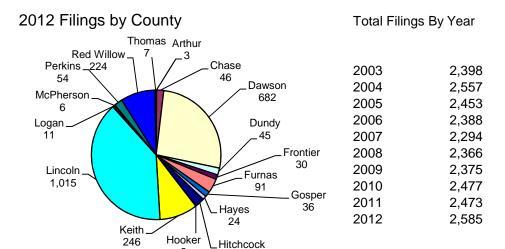
2012 Filings by County

Total Filings By Year



2012 Cases Filed By Category

County	Criminal	Regular	Domestic	Appellate	Totals
		Civil	Relations	Action	
Adams	229	130	453	26	838
Franklin	8	18	50	0	76
Harlan	3	18	38	0	59
Kearney	9	28	70	1	108
Phelps	21	33	141	4	199
Webster	2	12	38	0	52
Total	272	239	790	31	1,332

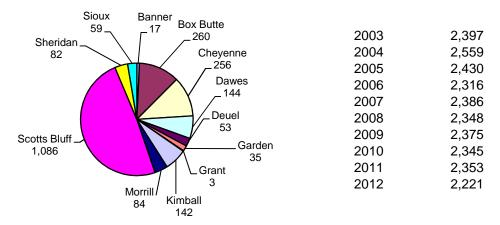


2012 Cases Filed By Category

County	Criminal	Regular	Domestic	Appellate	Totals
-		Civil	Relations	Action	
Arthur	0	2	1	0	3
Chase	4	12	30	0	46
Dawson	248	81	347	6	682
Dundy	11	20	14	0	45
Frontier	5	13	12	0	30
Furnas	13	19	59	0	91
Gosper	6	7	23	0	36
Hayes	3	15	6	0	24
Hitchcock	9	11	42	1	63
Hooker	0	1	1	0	2
Keith	98	29	116	3	246
Lincoln	237	118	651	9	1,015
Logan	0	5	6	0	11
McPherso	0	3	3	0	6
Perkins	5	7	41	1	54
Red Willow	37	36	146	5	224
Thomas	1	2	4	0	7
Total	677	381	1,502	25	2,585

2012 Filings by County

Total Filings By Year



2012 Cases Filed By Category

County	Criminal	Regular	Domestic	Appellate	Totals
		Civil	Relations	Action	
Banner	2	12	3	0	17
Box Butte	30	30	195	5	260
Cheyenne	52	45	154	5	256
Dawes	33	28	81	2	144
Deuel	21	4	28	0	53
Garden	11	7	17	0	35
Grant	0	0	3	0	3
Kimball	44	36	58	4	142
Morrill	5	22	54	3	84
Scotts Bluf	239	255	575	17	1,086
Sheridan	22	15	43	2	82
Sioux	1	54	4	0	59
Total	460	508	1,215	38	2,221