### Nebraska Judicial Branch

# **Weighted Caseload Report**

# **County Courts**

Reporting Period Calendar Year 2022

> Jan. 1, 2022 to Dec. 31, 2022



#### Table of Contents

Introduction	1
State Map – Nebraska County Court Judicial Need	
1st Judicial District	3
2 <sup>nd</sup> Judicial District	4
3rd Judicial District	5
4 <sup>th</sup> Judicial District	6
5th Judicial District	7
6th Judicial District	8
7 <sup>th</sup> Judicial District	9
8th Judicial District	10
9th Judicial District	11
10th Judicial District	12
11th Judicial District	13
12th Judicial District	
Court Case Type Categories and Weights - Appendix	

## Weighted Caseload Report Nebraska County Courts Weighted Caseload Report

Nebraska has a county court in each of its 93 counties, organized into 12 Judicial Districts. Pursuant to Neb. Rev. Stat. § 24-503, the Legislature determines the number of county court judges who serve in each judicial district, and the geographic boundaries of each judicial district. An objective assessment of judicial workload allows informed decisions about district boundaries and the number of judges needed to timely resolve the cases in each judicial district.

To assist in evaluating judicial workloads, Neb. Rev. Stat. § 24-1007(1) requires the Nebraska Administrative Office of the Courts and Probation (AOCP) to compile judicial workload statistics based on caseload numbers weighted by category of case. These weighted caseload statistics are used by the Judicial Branch, the Judicial Resources Commission, and the Legislature to evaluate judicial need, and guide decisions and recommendations on how best to allocate judicial resources across the state.

To ensure the validity, uniformity and accuracy of the AOCP's judicial workload statistics, a statewide judicial time study was conducted in 2019-2020 under the direction and leadership of the National Center for State Courts. For a full description of the judicial time study and the recommended weighting methodology and standards, see *Nebraska Judicial Workload Assessment Final Report* (October 2020) on the Nebraska Supreme Court Website. Because this Weighted Caseload Report utilizes the methodology and standards from the 2020 workload assessment, direct comparison to archived reports is not recommended.

No quantitative judicial workload assessment method, including the weighted caseload method, can determine the exact number of judges needed within each court. For example, judges may be asked to assist non-home districts to ensure speedy trials for all involved and that one district is not unduly overburdened. However, in that case, the Full-Time Equivalent (FTE) estimate without a weight for cases heard outside of their home district may underrepresent the actual FTE of both those districts. Left unadjusted, not only adds artificial FTE to the districts being assisted but the FTE for judge assistance between districts is also left unknown. To address this challenge, the Research and Data Team has developed a ratio of assistance to overall FTE. The weight for the help provided or received will be denoted at the top of the page in red.

Weighted caseload statistics approximate the number of judges needed to handle the current caseload based upon the calculations of a three-year rolling average of case filing data. Therefore, when weighted caseload statistics are examined in conjunction with other compelling and critical metrics, they provide a vital part of an objective and standardized assessment of judicial needs and the fair allocation of judicial resources across juvenile courts in the State of Nebraska.

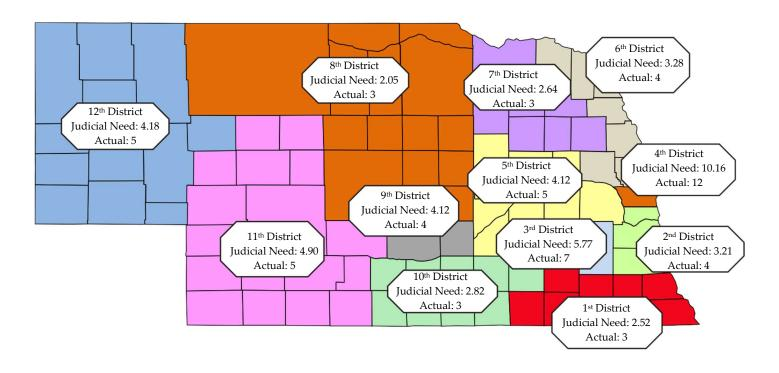


Corey R. Steel | Nebraska State Court Administrator Nebraska Supreme Court Administrative Office of the Courts & Probation

Rm. 1213 State Capitol | P.O. Box 98910 | Lincoln, NE 68509 T 402.471.3730 | F 402.471.2197 www.supremecourt.ne.gov

# Nebraska County Court Judicial Needs

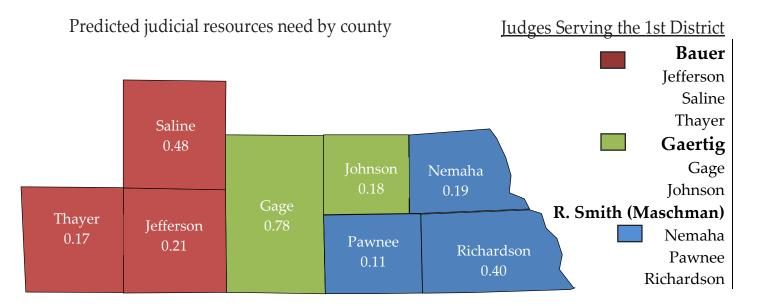
Calendar Year 2022 (Jan. 1 2022 - Dec. 31, 2022)

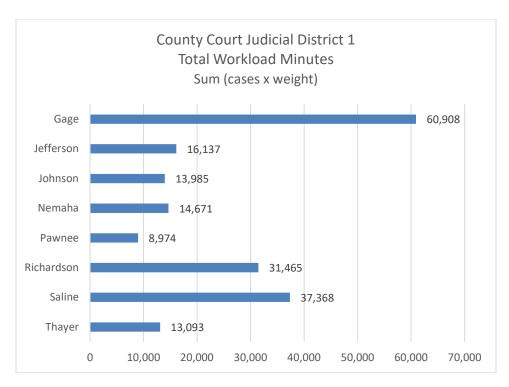


Note: Differences between the total District Court Need for Judges and the sum of individual counties is due to rounding to the nearest one-hundredth.

# Weighted Caseload Report 1st Judicial District – County Court

County court need for judges: 2.52 Current number of judges: 3 Workload per judge: 0.84

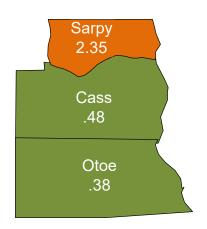





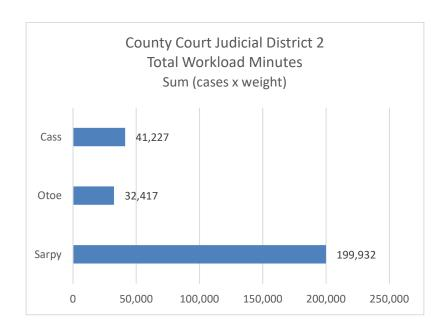
# Weighted Caseload Report 2nd Judicial District – County Court

County court need for judges: 3.21 Current number of judges: 4 Workload per judge: 0.80

Predicted judicial resources need by county



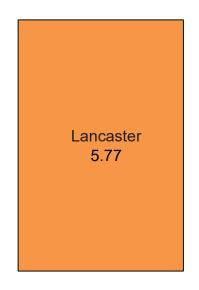




# Weighted Caseload Report 3rd Judicial District – County Court

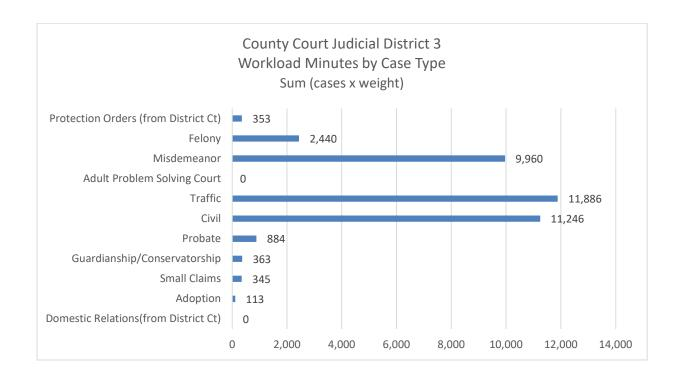
County court need for judges: 5.77 Current number of judges: 7 Workload per judge: 0.82

Predicted judicial resources need by county



#### Judges Serving the 3rd District

Acton
Dalton
Parsley
Phillips
Reuter
Yardley
Zimmerman



### 4th Judicial District - County Court

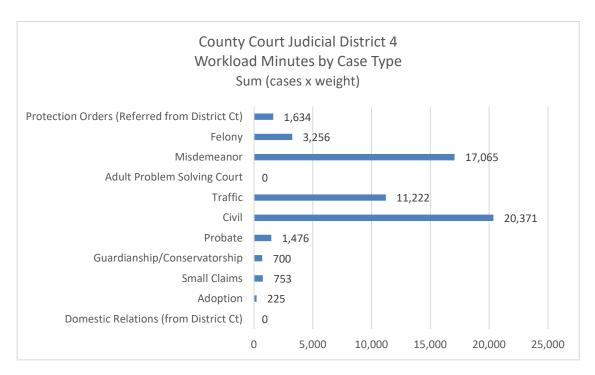
County court need for judges: 10.16 Current number of judges: 12 Workload per judge: 0.85

Predicted judicial resources need by county



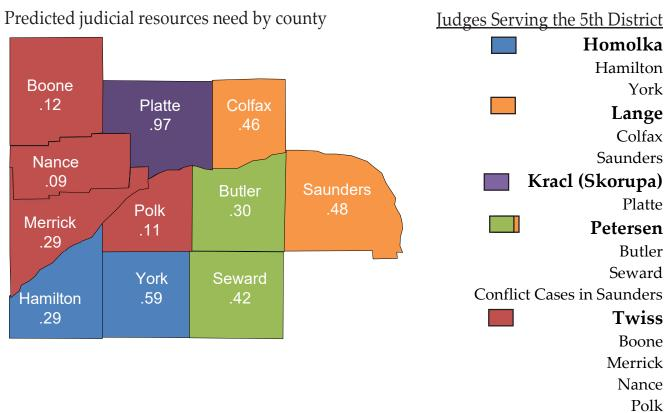
<u>Judges Serving the 4th District</u>

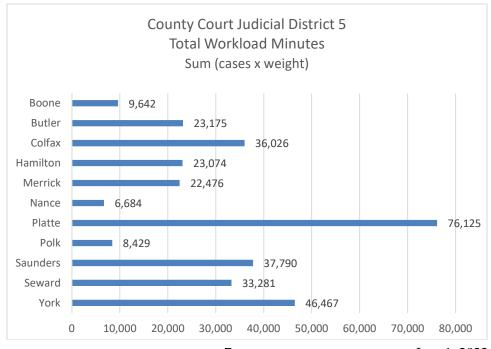
Forsberg
Hansen
Harmon
Hendrix
Huber
Keim
Lohaus
Lowe
Marcuzzo
McDermott
Shearer
Vaughn



## 5<sup>th</sup> Judicial District - County Court

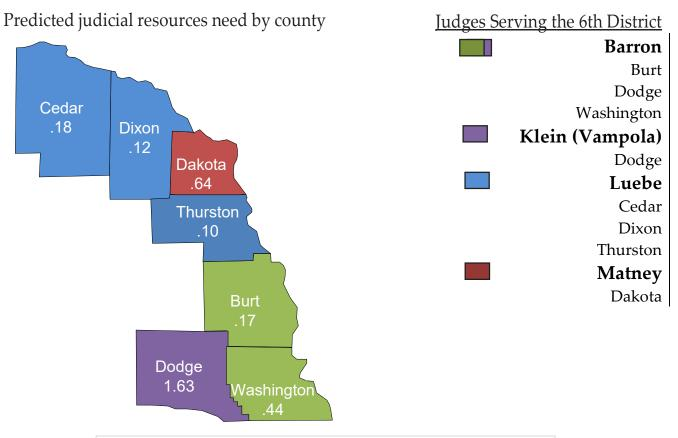
County court need for judges: 4.12 Current number of judges: 5 Workload per judge: 0.82

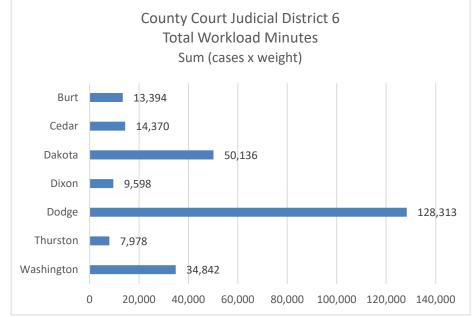




### 6th Judicial District - County Court

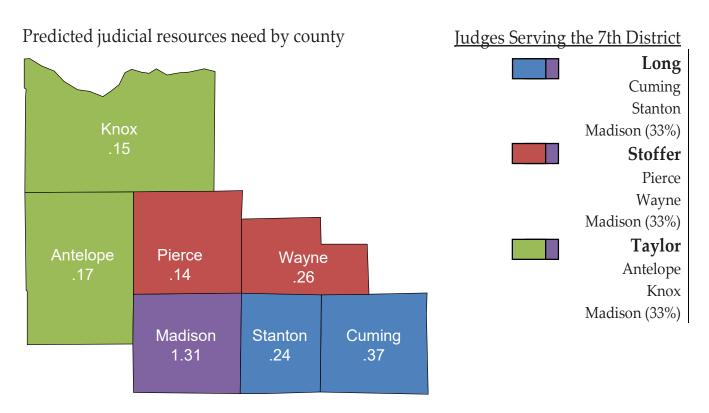
County court need for judges: 3.28 Current number of judges: 4 Workload per judge: 0.82

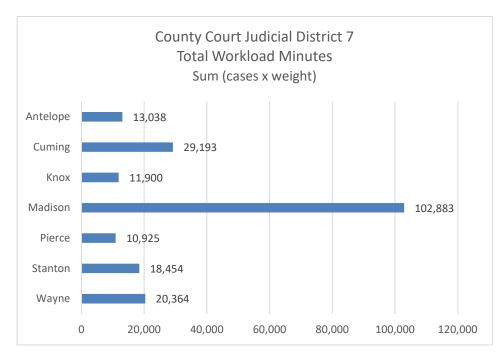




## Weighted Caseload Report 7<sup>th</sup> Judicial District – County Court

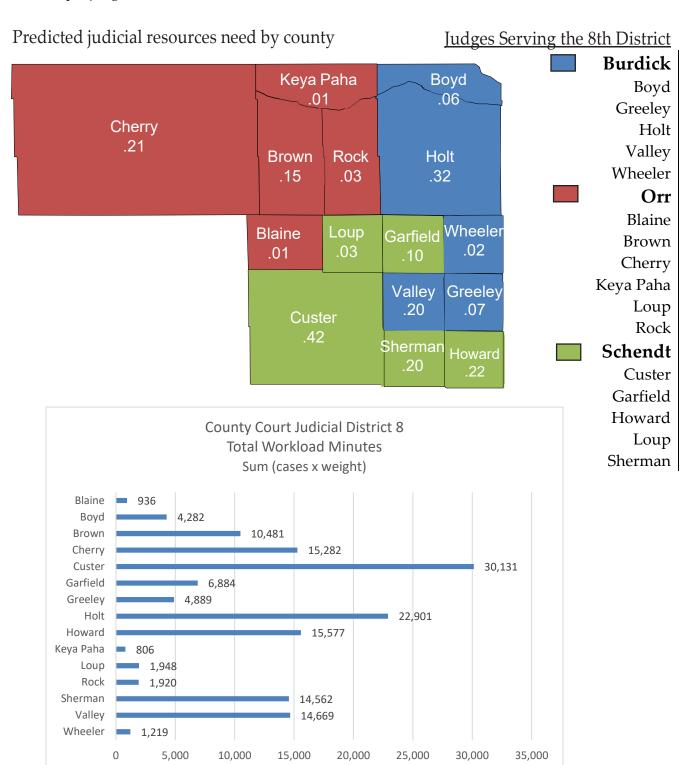
County court need for judges: 2.64 Current number of judges: 3 Workload per judge: 0.88





## Weighted Caseload Report 8th Judicial District – County Court

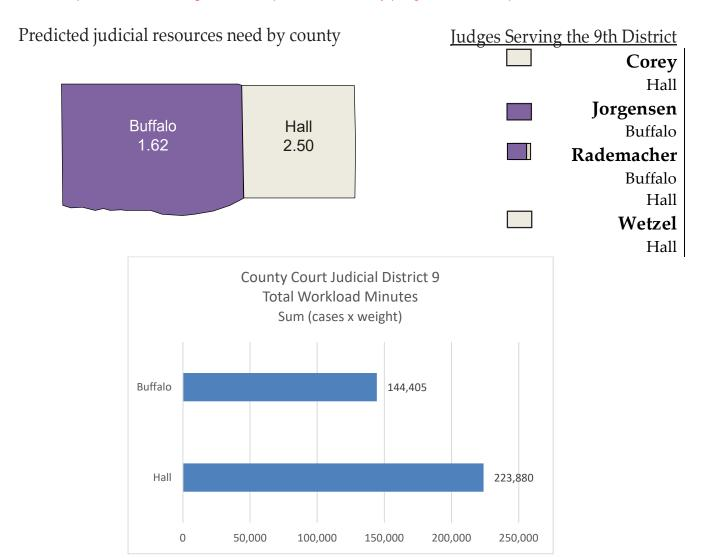
County court need for judges: 2.05 Current number of judges: 3 Workload per judge: 0.68



## Weighted Caseload Report 9th Judicial District – County Court

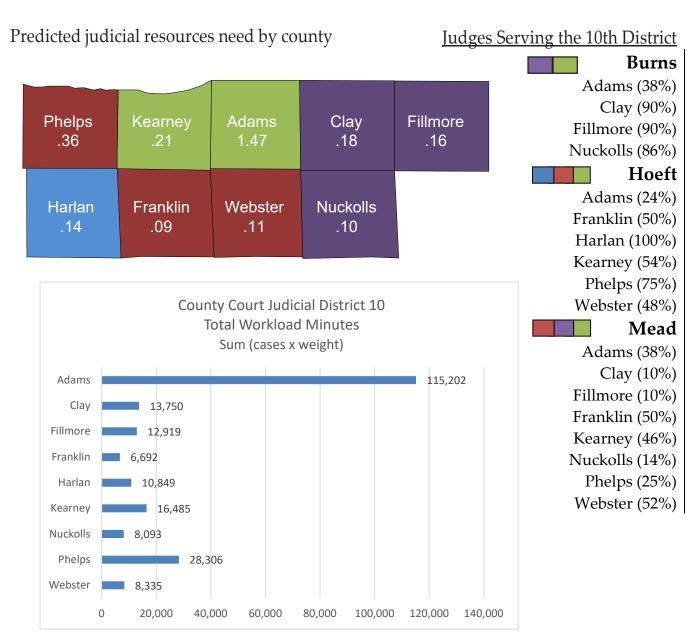
County court need for judges: 4.12 Current number of judges: 4 Workload per judge: 1.03

Additional judicial assistance provided to judicial district by judges from other judicial district(s): 0.10



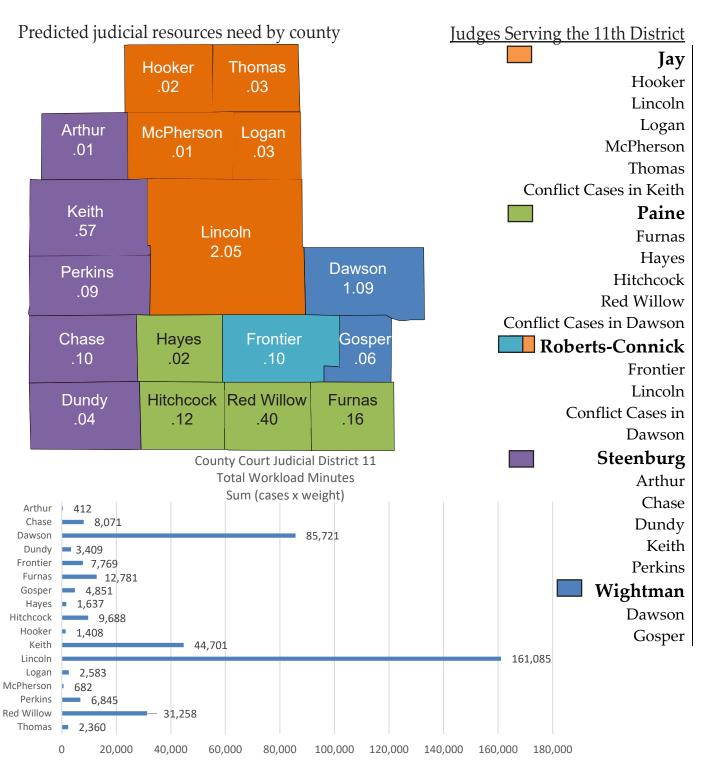
### Weighted Caseload Report 10<sup>th</sup> Judicial District – County Court

County court need for judges: 2.82 Current number of judges: 3 Workload per judge: 0.94



### Weighted Caseload Report 11<sup>th</sup> Judicial District – County Court

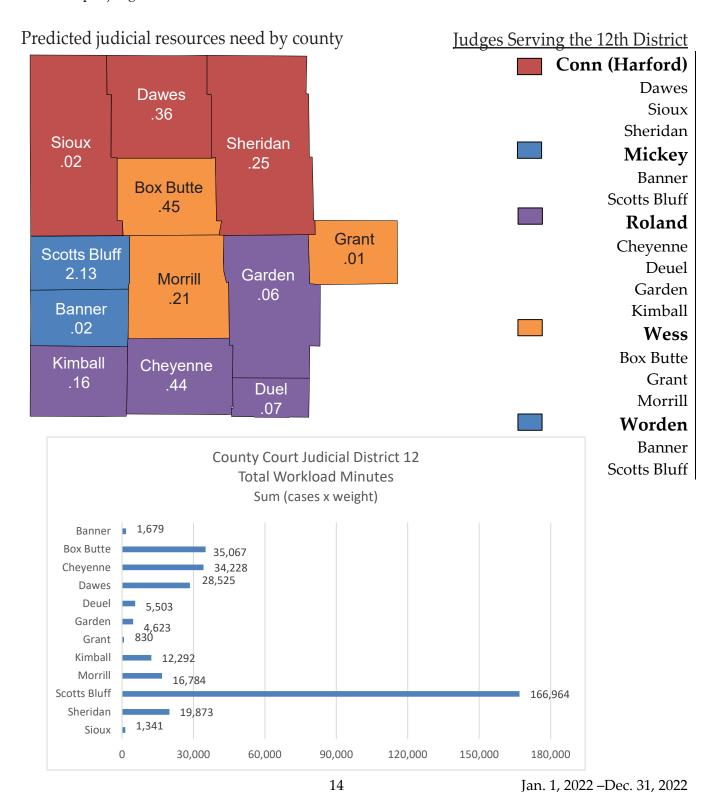
County court need for judges: 4.90 Current number of judges: 5 Workload per judge: 0.98



13

### Weighted Caseload Report 12<sup>th</sup> Judicial District – County Court

County court need for judges: 4.18
Current number of judges: 5
Workload per judge: 0.84



Court Case Type Categories and Weights – Appendix

District Court Case Types	2021 Case Weight (minutes)
Problem Solving Court Cases	683
Protection Orders	32
Civil	219
Class I Felony	367
Other Criminal	149
Domestic Relations	97
Appeals	343
Administrative Appeals	540
County Court Case Types	2021 Case Weight (minutes)
Protection Orders	32
Felony	26
Misdemeanor	23
District Court: Adult Problem-Solving Court	683
Traffic	1
Civil	8
Probate	61
Guardianship/Conservatorship	133
Small Claims	30
Adoption	92
Domestic Relations	97
Juvenile: 3A Children	487
Juvenile: Delinquency	100
Juvenile: Status Offender 3B	37
Juvenile: Mentally Ill and Dangerous 3C	265
Juvenile: Bridge to Independence (B21)	58
Juvenile: Interstate Compact Hearings/Filings	2
Juvenile: Problem-Solving Court Cases	654
Separate Juvenile Court Case Types	2021 Case Weight (minutes)
Adoption	49
Domestic Relations	26
Juvenile: 3A Children	487
Delinquency	136
Status Offender 3B	54
Mentally Ill and Dangerous 3C	265
Bridge to Independence B21	36
Interstate Compact Hearing/Filings	2
Problem Solving Court Cases	654