# INSTRUCTIONS FOR COMPLETING THE AFFIDAVIT AND MOTION FOR BENCH WARRANT AND COMMITMENT TO ISSUE (Property Settlement or Alimony)

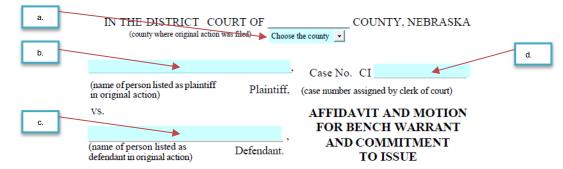
If you are printing the Application and handwriting the answers, you will check the first box. If you are typing in your answers, you will check the second box.

 Printing the form and handwriting the answers.
 Completing the form electronically.

# HEADING

The heading on this pleading should be the same as the heading in the original case. The case number will also be the same.

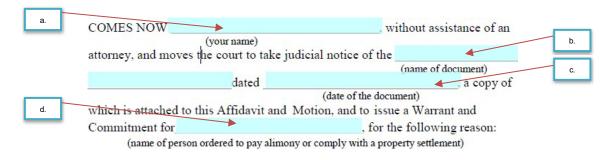
- a. Enter the name of the county where the original case was filed.
- b. Enter the name of the plaintiff exactly as listed in the original case.
- c. Enter the name of the defendant exactly as listed in the original case.
- d. The clerk of the district court assigned a number when the original case was filed. You must include that case number on any papers you file, including this Motion for Bench Warrant.



# **BODY OF AFFIDAVIT AND MOTION FOR BENCH WARRANT**

- a. Enter your name.
- b. Enter the name of the document you are asking the court to review.
- c. Enter the date the document.
- d. Enter the name of the person who was ordered to pay alimony or comply with the terms of the previously ordered property settlement.

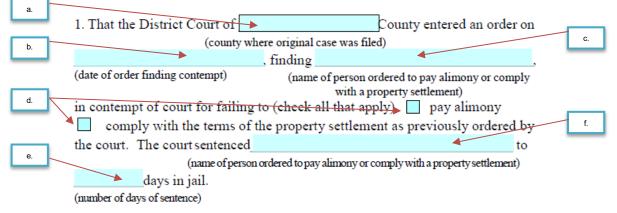
This paragraph does not have a number.



The numbers below give instructions for completing the paragraphs with the same numbers in the Affidavit and Application for Order to Show Cause:

Paragraph 1. a. Enter the name of the county where the original case was filed.b. Enter the date the judge signed the order finding the other party in contempt.

- c. Enter the name of the other party.
- d. Check the box for "pay alimony" or "comply with the terms of the property settlement to show what type of Order of Contempt was issued.
- e. Enter the name of the other party.
- f. Enter the number of days the person was sentenced in the contempt order.



- Paragraph 2. a. Enter the name of the person ordered to pay alimony or comply with the terms of the property settlement.
  - 2. That the district court allowed the the (name of person ordered to pay alimony or comply with a property settlement) opportunity to purge his/her contempt by:

b. check the box that corresponds to the purge plan in the Order of Contempt. This is the order that the judge filled out after the contempt hearing, ordering a sentence with purge plan.

- i. For alimony contempt,
  - a) Enter the amount of the payments.
  - b) Enter how many months the payments were to continue.
  - c) Enter the name of the person ordered to pay the alimony.

| a) |                                    |                             |                                   | b) |
|----|------------------------------------|-----------------------------|-----------------------------------|----|
|    | Paying the sum of                  | per month for               | <ul> <li>months, until</li> </ul> |    |
|    | which time the alimony is current. |                             | has failed to                     | c) |
|    | 6                                  | name of person ordered to p | av alimonv)                       |    |

ii. For property settlement contempt,

a) enter the terms of the purge plan the judge listed in the Order of Contempt on the lines provided.

| a) | Complying with the property settlement by: |
|----|--|
|    |  |
|    |  |

a.

Paragraph 3. a. Enter the name of the person ordered to comply with these terms

3. has failed to follow the terms of the (name of person ordered to pay alimony or comply with a property settlement) purge plan.

## CLOSING PARAGRAPH (Beginning with "WHEREFORE")

a. In the blank, enter the name of the other party.

### FINAL SIGNATURE

#### a. DO NOT SIGN THE AFFIDAVIT AND APPLICATION UNTIL YOU ARE BEFORE A NOTARY PUBLIC.

- **b.** Enter the date.
- **c.** Print your name.
- d. Enter your full street address.
- e. Enter your city, state, and ZIP code.
- f. Enter your telephone number, including the area code.
- **g.** Enter your email address, if any.

| a. |                          |       | b.   |
|----|--------------------------|-------|------|
|    | Signature:               | Date: |      |
| с. | Printed Name:            |       | d.   |
|    | Street Address/P.O. Box: |       | - e. |
|    | City/State/ZIP Code:     |       |      |
| f. | Telephone Number:        |       | g.   |
|    | Email address:           |       |      |

Notary Section will be completed by a Notary Public.