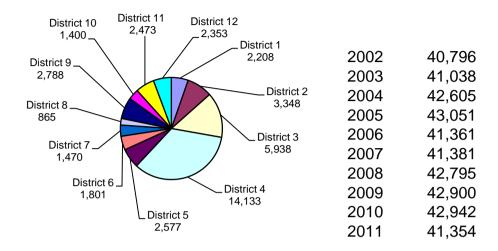
The Courts of Nebraska 2011



District Court Annual Caseload Report

Prepared by The Nebraska Supreme Court Administrative Office of Courts/Probation

District Court Statewide Totals

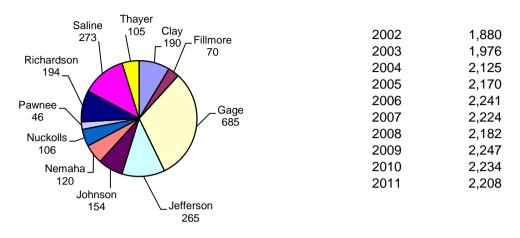


2011 Cases Filed By Category

Judicial	Criminal	Regular	Domestic	Appellate	Totals
District		Civil	Relations	Action	
1	377	427	1,345	59	2,208
2	679	478	2,126	65	3,348
3	1,445	912	3,429	152	5,938
4	3,550	2,331	7,951	301	14,133
5	530	360	1,640	47	2,577
6	421	310	1,020	50	1,801
7	378	178	892	22	1,470
8	143	200	506	16	865
9	799	318	1,570	101	2,788
10	230	335	777	58	1,400
11	639	388	1,415	31	2,473
12	426	608	1,269	50	2,353
			-		
Total	9,617	6,845	23,940	952	41,354

2011 Filings by County

Total Filings By Year

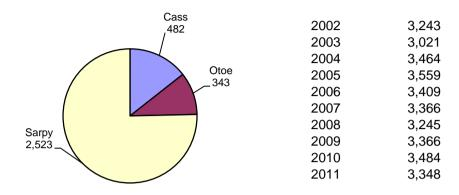


2011 Cases Filed By Category

County	Criminal	Regular Civil	Domestic Relations	Appellate Action	Totals
Clay	18	63	108	700011	190
				1	
Fillmore	10	13	45	2	70
Gage	145	85	441	14	685
Jefferson	59	53	151	2	265
Johnson	9	53	64	28	154
Nemaha	33	17	69	1	120
Nuckolls	9	23	73	1	106
Pawnee	5	13	27	1	46
Richardso	23	44	127	0	194
Saline	60	33	173	7	273
Thayer	6	30	67	2	105
Total	377	427	1,345	59	2,208

2011 Filings by County

Total Filings By Year



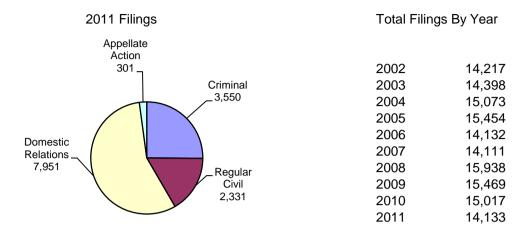
2011 Cases Filed By Category

County	Criminal	Regular Civil	Domestic Relations	Appellate Action	Totals
Cass	82	86	306	8	482
Otoe	87	32	222	2	343
Sarpy	510	360	1,598	55	2,523
Total	679	478	2,126	65	3,348

2011 Filings Total Filings By Year Appellate Action 2002 5,116 2003 5,631 152_ Criminal 2004 5,590 1,445 2005 5,745 2006 5,619 Domestic 2007 5,758 Relations. Regular Civil 3,429 2008 5,847 2009 5,703 912 2010 5,801 2011 5,938

2011 Cases Filed By Category

County	Criminal	Regular Civil	Domestic Relations	Appellate Action	Totals
Lancaster	1,445	912	3,429	152	5,938
Lancaster	1,440	312	0,420	102	3,330
Total	1,445	912	3,429	152	5,938



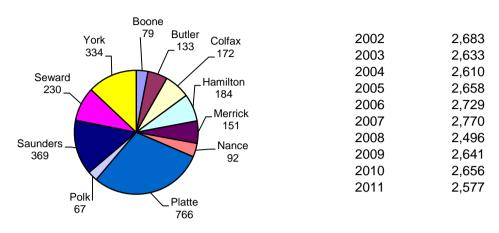
2011 Cases Filed By Category

County	Criminal	Regular	Domestic	Appellate	Totals
,		Civil	Relations	Action	
Douglas	3,550	2,331	7,951	301	14,133
Total	3,550	2,331	7,951	301	14,133

^{1,291} domestic relations cases were referred to county judges

2011 Filings by County

Total Filings By Year

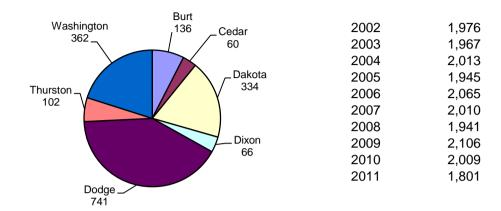


2011 Cases Filed By Category

County	Criminal	Regular	Domestic	Appellate	Totals
		Civil	Relations	Action	
Boone	13	10	56	0	79
Butler	30	20	82	1	133
Colfax	41	18	112	1	172
Hamilton	59	37	86	2	184
Merrick	40	18	91	2	151
Nance	25	13	54	0	92
Platte	106	91	551	18	766
Polk	8	13	44	2	67
Saunders	79	63	215	12	369
Seward	75	26	123	6	230
York	54	51	226	3	334
Total	530	360	1,640	47	2,577

2011 Filings by County

Total Filings By Year

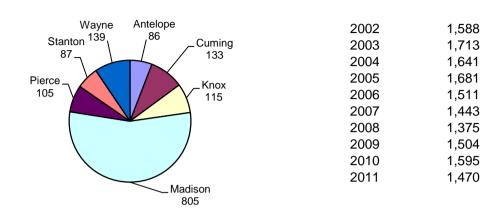


2011 Cases Filed By Category

County	Criminal	Regular Civil	Domestic Relations	Appellate Action	Totals
Burt	21	33	76	6	136
Cedar	7	16	36	1	60
Dakota	124	57	149	4	334
Dixon	17	7	39	3	66
Dodge	144	106	474	17	741
Thurston	24	11	62	5	102
Washingto	84	80	184	14	362
Total	421	310	1,020	50	1,801

2011 Filings by County

Total Filings By Year



2011 Cases Filed By Category

County	Criminal	Regular	Domestic	Appellate	Totals
-		Civil	Relations	Action	
Antelope	27	16	41	2	86
Cuming	16	19	97	1	133
Knox	10	26	79	0	115
Madison	261	78	451	15	805
Pierce	29	15	59	2	105
Stanton	10	13	63	1	87
Wayne	25	11	102	1	139
Total	378	178	892	22	1,470

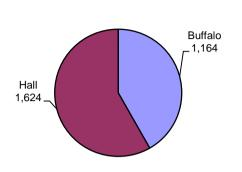
2011 Filings by County Total Filings By Year Wheeler Blaine Boyd 2002 923 Valley Sherman_73 18 1,005 2003 37 Brown 2004 957 Rock 2005 1,031 23 Loup Cherry 914 2006 96 Keya Paha ₋ 1,025 2007 2008 874 855 2009 Howard . 90 Custer 902 2010 197 2011 865 Holt/ Garfield 196 Greeley 26 21

2011 Cases Filed By Category

County	Criminal	Regular	Domestic	Appellate	Totals
		Civil	Relations	Action	
Blaine	1	0	2	0	3
Boyd	2	4	12	0	18
Brown	9	13	43	1	66
Cherry	7	22	65	2	96
Custer	21	38	135	3	197
Garfield	3	7	16	0	26
Greeley	4	9	8	0	21
Holt	51	36	105	4	196
Howard	17	23	46	4	90
Keya Paha	0	2	3	0	5
Loup	0	3	1	1	5
Rock	1	15	7	0	23
Sherman	5	10	22	0	37
Valley	22	15	36	0	73
Wheeler	0	3	5	1	9
Total	143	200	506	16	865

2011 Filings by County

Total Filings By Year



2002	2,817
2003	2,401
2004	2,450
2005	2,444
2006	2,575
2007	2,611
2008	2,674
2009	2,634
2010	2,716
2011	2,788

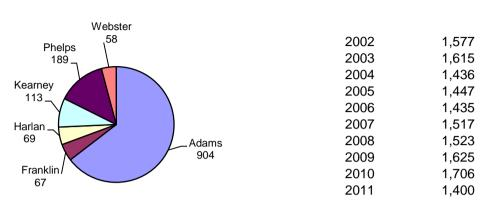
2011 Cases Filed By Category

County	Criminal	Regular Civil	Domestic Relations	Appellate Action	Totals
Buffalo	314	156	613	81	1,164
Hall	485	162	957	20	1,624
Total	799	318	1,570	101	2,788

¹⁴² domestic relations cases were referred to county judges

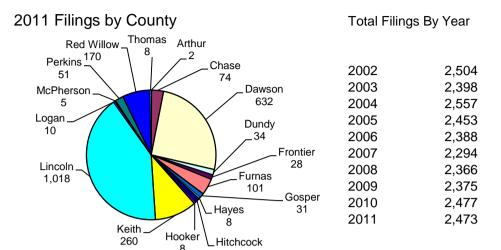
2011 Filings by County

Total Filings By Year



2011 Cases Filed By Category

County	Criminal	Regular	Domestic		Totals
		Civil	Relations	Action	
Adams	186	204	466	48	904
Franklin	1	22	43	1	67
Harlan	6	22	40	1	69
Kearney	5	33	72	3	113
Phelps	30	35	119	5	189
Webster	2	19	37	0	58
Total	230	335	777	58	1,400



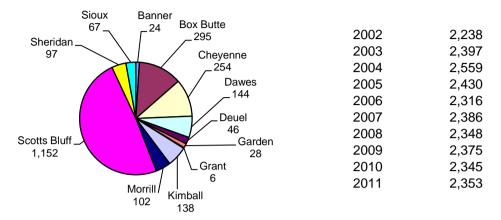
2011 Cases Filed By Category

County	Criminal	Regular	Domestic	Appellate	Totals
		Civil	Relations	Action	
Arthur	0	0	2	0	2
Chase	9	16	48	1	74
Dawson	241	73	307	11	632
Dundy	4	10	20	0	34
Frontier	3	11	14	0	28
Furnas	10	23	68	0	101
Gosper	5	3	22	1	31
Hayes	0	6	2	0	8
Hitchcock	2	8	23	0	33
Hooker	2	2	4	0	8
Keith	82	30	144	4	260
Lincoln	245	150	613	10	1,018
Logan	2	3	5	0	10
McPherso	0	2	2	1	5
Perkins	9	15	26	1	51
Red Willow	24	33	112	1	170
Thomas	1	3	3	1	8
Total	639	388	1,415	31	2,473

¹ domestic relations case was referred to county judges

2011 Filings by County

Total Filings By Year



2011 Cases Filed By Category

County	Criminal	Regular	Domestic	Appellate	Totals
		Civil	Relations	Action	
Banner	4	15	5	0	24
Box Butte	44	50	189	12	295
Cheyenne	48	37	166	3	254
Dawes	27	27	87	3	144
Deuel	12	8	26	0	46
Garden	3	13	12	0	28
Grant	0	1	5	0	6
Kimball	47	25	62	4	138
Morrill	20	33	43	6	102
Scotts Bluf	197	317	620	18	1,152
Sheridan	23	21	50	3	97
Sioux	1	61	4	1	67
Total	426	608	1,269	50	2,353