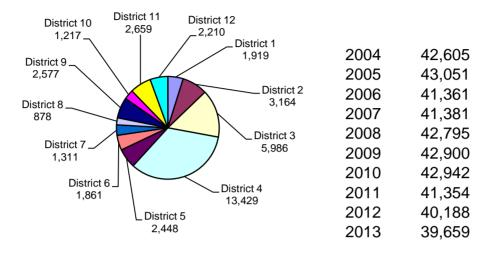
The Courts of Nebraska 2013



District Court Annual Caseload Report

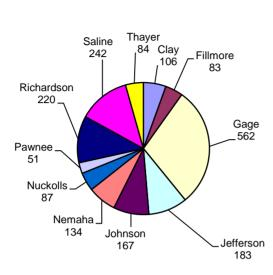
Prepared by The Nebraska Supreme Court

District Court Statewide Totals



2013 Cases Filed By Category

Judicial	Criminal	Regular	Domestic	Appellate	Totals
District		Civil	Relations	Action	
1	348	338	1,200	33	1,919
2	721	464	1,927	52	3,164
3	1,583	895	3,408	100	5,986
4	3,544	2,089	7,674	122	13,429
5	626	339	1,458	25	2,448
6	441	276	1,119	25	1,861
7	434	171	695	11	1,311
8	181	235	449	13	878
9	874	290	1,392	21	2,577
10	305	164	733	15	1,217
11	806	414	1,421	18	2,659
12	454	531	1,178	47	2,210
Total	10,317	6,206	22,654	482	39,659



2013 Filings by County

2004 2,125 2005 2,170 2,241 2006 2,224 2007 2008 2,182 2,247 2009 2010 2,234 2,208 2011 1,934 2012 2013 1,919

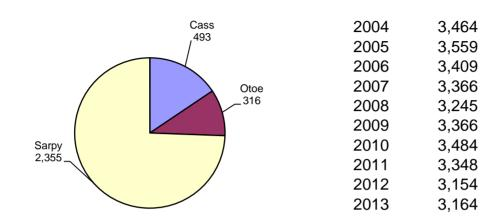
Total Filings By Year

2013 Cases Filed By Category

County	Criminal	Regular	Domestic	Appellate	Totals
		Civil	Relations	Action	
Clay	15	31	60	0	106
Fillmore	12	20	50	1	83
Gage	100	50	405	7	562
Jefferson	53	25	104	1	183
Johnson	18	63	69	17	167
Nemaha	28	26	80	0	134
Nuckolls	9	20	56	2	87
Pawnee	13	10	28	0	51
Richardson	28	50	142	0	220
Saline	48	28	163	3	242
Thayer	24	15	43	2	84
Total	348	338	1,200	33	1,919

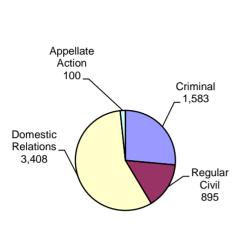
2013 Filings by County

Total Filings By Year



2013 Cases Filed By Category

County	Criminal	Regular	Domestic	Appellate	Totals
		Civil	Relations	Action	
Cass	65	102	321	5	493
Otoe	80	35	194	7	316
Sarpy	576	327	1,412	40	2,355
Total	721	464	1,927	52	3,164



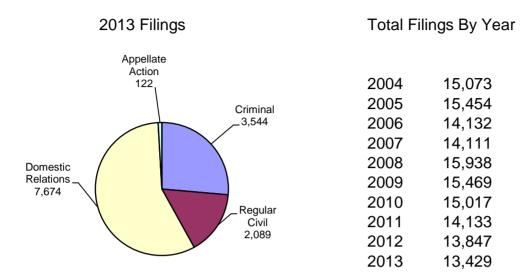
2013 Filings

2004	5,590
2005	5,745
2006	5,619
2007	5,758
2008	5,847
2009	5,703
2010	5,801
2011	5,938
2012	5,715
2013	5,986

Total Filings By Year

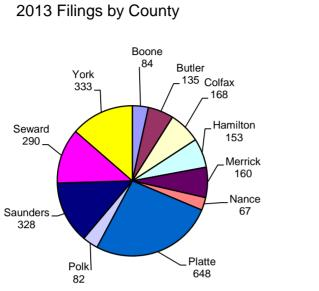
2013 Cases Filed By Category

County	Criminal	Regular	Domestic	Appellate	Totals
County	Chinina	Civil	Relations	Action	rotaio
Lancaster	1,583	895	3,408	100	5,986
Tatal	4 500	005	0.400	400	F 000
Total	1,583	895	3,408	100	5,986



2013 Cases Filed By Category

County	Criminal	Regular	Domestic	Appellate	Totals
		Civil	Relations	Action	
Douglas	3,544	2,089	7,674	122	13,429
Total	3,544	2,089	7,674	122	13,429

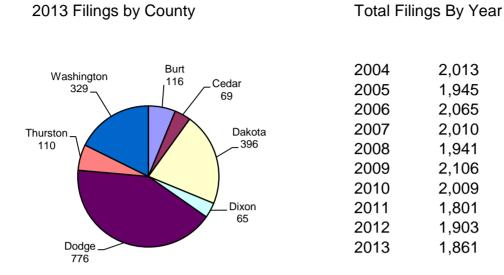


2004	2,610
2005	2,658
2006	2,729
2007	2,770
2008	2,496
2009	2,641
2010	2,656
2011	2,577
2012	2,539
2013	2,448

Total Filings By Year

2013 Cases Filed By Category

County	Criminal	Regular	Domestic	Appellate	Totals
		Civil	Relations	Action	
Boone	23	19	42	0	84
Butler	43	27	64	1	135
Colfax	50	25	92	1	168
Hamilton	38	27	87	1	153
Merrick	39	28	93	0	160
Nance	15	11	41	0	67
Platte	108	66	468	6	648
Polk	13	12	56	1	82
Saunders	103	38	184	3	328
Seward	99	42	149	0	290
York	95	44	182	12	333
Total	626	339	1,458	25	2,448

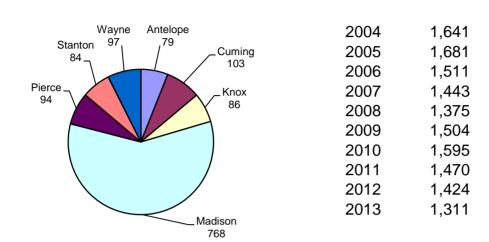


2013 Cases Filed By Category

County	Criminal	Regular	Domestic		Totals
		Civil	Relations	Action	
Burt	16	20	80	0	116
Cedar	7	18	42	2	69
Dakota	159	48	182	7	396
Dixon	19	10	32	4	65
Dodge	156	108	510	2	776
Thurston	18	18	74	0	110
Washington	66	54	199	10	329
Total	441	276	1,119	25	1,861

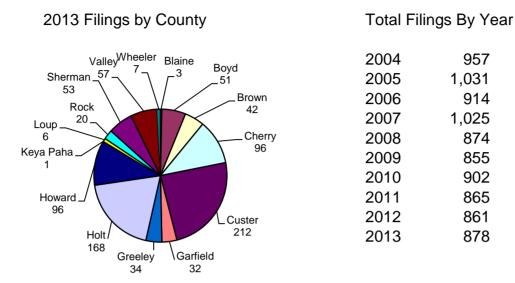
2013 Filings by County

Total Filings By Year



2013 Cases Filed By Category

County	Criminal	Regular Civil	Domestic Relations	Appellate Action	Totals
Antolono	01				70
Antelope	21	22	36	0	79
Cuming	18	16	65	4	103
Knox	28	17	39	2	86
Madison	288	78	398	4	768
Pierce	26	22	46	0	94
Stanton	26	7	50	1	84
Wayne	27	9	61	0	97
Total	434	171	695	11	1,311

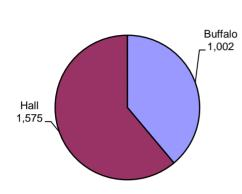


2013 Cases Filed By Category

County	Criminal	Regular	Domestic	Appellate	Totals
		Civil	Relations	Action	
Blaine	1	1	1	0	3
Boyd	5	36	10	0	51
Brown	8	9	25	0	42
Cherry	21	19	55	1	96
Custer	47	49	111	5	212
Garfield	6	4	22	0	32
Greeley	5	9	17	3	34
Holt	46	49	73	0	168
Howard	18	19	57	2	96
Keya Paha	0	0	0	1	1
Loup	1	3	2	0	6
Rock	0	14	6	0	20
Sherman	5	10	37	1	53
Valley	17	11	29	0	57
Wheeler	1	2	4	0	7
Total	181	235	449	13	878

2013 Filings by County

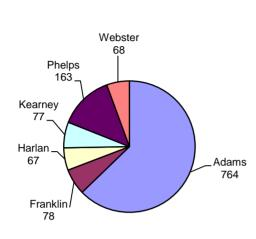
Total Filings By Year



2004	2,450
2005	2,444
2006	2,575
2007	2,611
2008	2,674
2009	2,634
2010	2,716
2011	2,788
2012	2,673
2013	2,577

2013 Cases Filed By Category

County	Criminal	Regular	Domestic		Totals
		Civil	Relations	Action	
Buffalo	300	139	552	11	1,002
Hall	574	151	840	10	1,575
Total	874	290	1,392	21	2,577



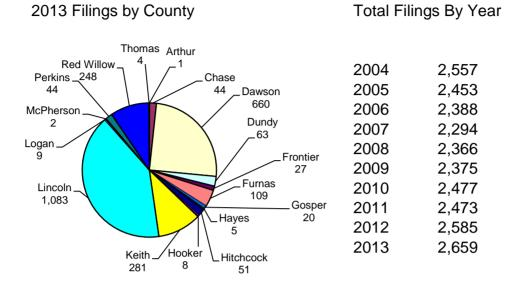
2013 Filings by County

2004	1,436
2005	1,447
2006	1,435
2007	1,517
2008	1,523
2009	1,625
2010	1,706
2011	1,400
2012	1,332
2013	1,217

Total Filings By Year

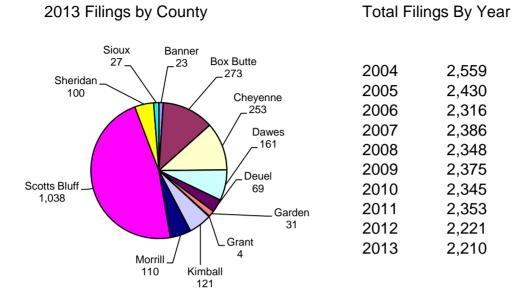
2013 Cases Filed By Category

County	Criminal	Regular	Domestic		Totals
		Civil	Relations	Action	
Adams	233	74	445	12	764
Franklin	6	12	60	0	78
Harlan	6	28	33	0	67
Kearney	10	14	52	1	77
Phelps	40	24	98	1	163
Webster	10	12	45	1	68
Total	305	164	733	15	1,217



2013 Cases Filed By Category

County	Criminal	Regular	Domestic		Totals
		Civil	Relations	Action	
Arthur	0	0	1	0	1
Chase	13	9	22	0	44
Dawson	250	68	338	4	660
Dundy	9	28	25	1	63
Frontier	1	10	16	0	27
Furnas	18	19	72	0	109
Gosper	2	8	10	0	20
Hayes	0	5	0	0	5
Hitchcock	12	17	21	1	51
Hooker	0	4	3	1	8
Keith	102	59	120	0	281
Lincoln	335	125	615	8	1,083
Logan	1	2	6	0	9
McPherson	0	2	0	0	2
Perkins	7	13	24	0	44
Red Willow	54	45	146	3	248
Thomas	2	0	2	0	4
Total	806	414	1,421	18	2,659



2013 Cases Filed By Category

County	Criminal	Regular Civil	Domestic Relations	Appellate Action	Totals
Banner	2	13	7	1	23
Box Butte	43	35	190	5	273
Cheyenne	54	65	131	3	253
Dawes	24	39	95	3	161
Deuel	23	18	28	0	69
Garden	6	13	12	0	31
Grant	2	0	2	0	4
Kimball	35	43	42	1	121
Morrill	11	54	44	1	110
Scotts Bluff	230	201	578	29	1,038
Sheridan	24	30	42	4	100
Sioux	0	20	7	0	27
Total	454	531	1,178	47	2,210