## ADMINISTRATIVE OFFICE OF THE COURTS AND PROBATION

January 1, 2015 to December 31, 2015

Nebraska Juvenile Justice System Statistical Annual Report 2015

> in Compliance with Nebraska Revised Statute 24-1007

This report fulfills the legislative requirement of NE Revised Statute § 24-1007 (2014) for an annual Judicial Branch statistical report regarding juveniles in Nebraska's justice system.

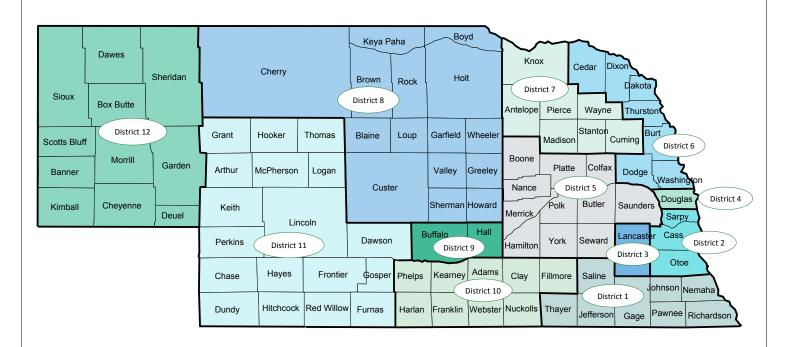
# Table of Contents

Introduction	7
	0
Statewide Results	
Part (a) Juvenile Petitions and Adjudications	
Part (b) Juveniles Prosecuted in Adult Criminal Court - <u>Case Type</u>	
Part (b) Juveniles Prosecuted In Adult Criminal Court - <u>Sentence</u>	
Part (c) Motions to Transfer Cases and Cases Transferred	
Part (d) Juvenile Probation Activity - <u>Cases</u>	
Part (d) Juvenile Probation Activity - <u>Youth</u>	
Part (e) Juveniles With Access to Counsel	
Part (f) Rates of Recidivism	
District 1	
Part (a) Adjudication of Juvenile Petitions	
Part (b) Juveniles Prosecuted in Adult Criminal Court - Case Type	
Part (b) Juveniles Prosecuted in Adult Criminal Court - Sentence	
Part (c) Motions to Transfer Courts and Transfers	
Part (d) Juvenile Probation Activity - Cases	
Part (d) Juvenile Probation Activity - Youth	
Part (e) Juveniles With Access to Counsel	
District 2	47
Part (a) Adjudication of Juvenile Petitions	47
Part (b) Juveniles Prosecuted in Adult Criminal Court - Case Type	50
Part (b) Juveniles Prosecuted in Adult Criminal Court - Sentence	
Part (c) Motions to Transfer Courts and Transfers	54
Part (d) Probation - Cases	56
Part (d) Probation - <u>Youth</u>	
Part (e) Juveniles With Access to Counsel	61
District 3	64
Part (a) Adjudication of Juvenile Petitions	64
Part (b) Juveniles Prosecuted in Adult Criminal Court Case Type	
Part (b) Juveniles Prosecuted in Adult Criminal Court - Sentence	
Part (c) Motions to Transfer Courts and Transfers	
Part (d) Probation - <u>Cases</u>	
Part (d) Probation - Youth	
Part (e) Juveniles With Access to Counsel	
District 4	73
Part (a) Adjudication of Juvenile Petitions	
Part (b) Juveniles Prosecuted in Adult Criminal Court - <u>Case Type</u>	
Part (b) Juveniles Prosecuted in Adult Criminal Court - <u>Sentence</u>	
Part (c) Motions to Transfer Courts and Transfers	
Part (d) Probation - <u>Cases</u>	
Part (d) Probation - <u>Youth</u>	
Part (e) Juveniles With Access to Counsel	

District 5	82
Part (a) Adjudication of Juvenile Petitions	82
Part (b) Juveniles Prosecuted in Adult Criminal Court - Case Type	. 86
Part (b) Juveniles Prosecuted in Adult Criminal Court - Sentence	. 88
Part (c) Motions to Transfer Courts and Transfers	90
Part (d) Probation - <u>Cases</u>	92
Part (d) Probation - <u>Youth</u>	96
Part (e) Juveniles With Access to Counsel	
District 6	107
Part (a) Adjudication of Juvenile Petitions	107
Part (b) Juveniles Prosecuted in Adult Criminal Court - Case Type	110
Part (b) Juveniles Prosecuted in Adult Criminal Court - Sentence	
Part (c) Motions to Transfer Courts and Transfers	
Part (d) Probation - <u>Cases</u>	
Part (d) Probation - <u>Youth</u>	
Part (e) Juveniles With Access to Counsel	
District 7	130
Part (a) Adjudication of Juvenile Petitions	130
Part (b) Juveniles Prosecuted in Adult Criminal Court - <u>Case Type</u>	
Part (b) Juveniles Prosecuted in Adult Criminal Court - Sentence	
Part (c) Motions to Transfer Courts and Transfers	
Part (d) Probation - <u>Cases</u>	
Part (d) Probation - Youth	
Part (e) Juveniles With Access to Counsel	
District 8	154
Part (a) Adjudication of Juvenile Petitions	. 154
Part (b) Juveniles Prosecuted in Adult Criminal Court - Case Type	. 158
Part (b) Juveniles Prosecuted in Adult Criminal Court - Sentence	. 160
Part (c) Motions to Transfer Courts and Transfers	. 162
Part (d) Probation - <u>Cases</u>	. 164
Part (d) Probation - <u>Youth</u>	. 168
Part (e) Juveniles With Access to Counsel	
District 9	178
Part (a) Adjudication of Juvenile Petitions	178
Part (b) Juveniles Prosecuted in Adult Criminal Court - Case Type	. 180
Part (b) Juveniles Prosecuted in Adult Criminal Court - Sentence	. 182
Part (c) Motions to Transfer Courts and Transfers	. 184
Part (d) Probation - Case Count	
Part (d) Probation - Juvenile Count	
Part (e) Juveniles With Access to Counsel	. 191

District 10	
Part (a) Adjudication of Juvenile Petitions	
Part (b) Juveniles Prosecuted in Adult Criminal Court - Case Type	
Part (b) Juveniles Prosecuted in Adult Criminal Court - Sentence	
Part (c) Motions to Transfer Courts and Transfers	
Part (d) Probation - <u>Cases</u>	
Part (d) Probation - <u>Youth</u>	
Part (e) Juveniles With Access to Counsel	
	015
District 11	
Part (a) Adjudication of Juvenile Petitions	
Part (b) Juveniles Prosecuted in Adult Criminal Court - <u>Case Type</u>	
Part (b) Juveniles Prosecuted in Adult Criminal Court - <u>Sentence</u>	
Part (c) Motions to Transfer Courts and Transfers	
Part (d) Probation - <u>Cases</u>	
Part (d) Probation - <u>Youth</u>	
Part (e) Juveniles With Access to Counsel	
District 12	
Part (a) Adjudication of Juvenile Petitions - District 12	
Part (b) Juveniles Prosecuted in Adult Criminal Court - <u>Case Type</u>	
Part (b) Juveniles Prosecuted in Adult Criminal Court - <u>Sentence</u>	
Part (c) Motions to Transfer Courts and Transfers	
Part (d) Probation - <u>Cases</u>	
Part (d) Probation - <u>Youth</u>	
Part (e) Juveniles With Access to Counsel	
A	2/5
Appendix	
Nebraska Revised Statute 24-1007	





## Introduction

The Nebraska Juvenile Justice System 2015 Statistical Annual Report meets the requirements of Nebraska Revised Statute § 24-1007 (2014). This report is compiled by the Administrative Office of the Courts (AOC) and Probation (AOP). The report contains statistics on Juvenile Justice (status offense and juvenile delinquency) cases and on juveniles prosecuted in the adult court system. A status offense is an act that is punishable because of the juvenile status of the person, but that is not punishable if committed by an adult<sup>1</sup>. Juvenile delinquency cases involve a violation of a law applicable regardless of age. This report is to assist in the evaluation of the juvenile justice system. The data presented show caseload statistics by case type, geography and demographics.

The data in this report was extracted from the Supreme Court's Judicial User System to Improve Court Efficiency (JUSTICE), a case-based data storage system comprised of clerk entries of information from relevant court documents. Each table reports statistics on cases for youth ages 17 and under at the time of the offense. The Part (d) Juvenile Probation Activity - <u>Youth</u> tables are provided from the Office of Probation's case management system, Nebraska Probation Application for Community Safety (NPACS), and report activity for juveniles receiving probation services in the year.

The report contains a statewide section and 12 judicial district sections. Each district section has district summary tables followed by county data for that judicial district. If there is no data for a county, that county is not included in the table. All geographic areas include demographic statistics by age, gender and race/ethnicity. If not expressly written on trial court forms, gender and/or race/ethnicity may be unknown to court personnel responsible for JUSTICE data entry and will be included as "Unknown" in this report.

In order to report the age demographic, cases were combined into age groups based on the age of the juvenile at the time the offense was committed. Age groups used in this report are: 10 & Under; 11-13; 14-15; 16; and 17 and are based on Nebraska Revised Statute 43-246.01 regarding critical ages:

- Ages 13 and below must be filed and stay in juvenile court.
- Cases for juveniles who were 14 or 15 at the time of the offense:
  - Class I III felonies can be filed in either adult or juvenile court
  - Class IIIA & IV felonies at the time of the offense must originate in juvenile court, but can be transferred to adult court
  - All misdemeanors must be filed in and heard in juvenile court
- Cases involving juveniles who were 16 or 17 at the time of the offense:
  - Class I- III felonies can be filed in either adult or juvenile court
  - Class IIIA & IV felonies must be filed in juvenile court, but can be transferred to adult court.
  - Misdemeanors 16 year olds must start in juvenile court, but can be transferred to adult court.
  - Misdemeanors 17 year olds can be filed either in juvenile or adult court until January 1, 2017.
  - Starting in 2017 all misdemeanors must be filed in juvenile court, but for youth 16 or 17 years of age the prosecutor can move to transfer cases to adult court.

The JUSTICE case management system contains case-based, not person-based data. It tracks case progress and activity; it does not have any built-in components to manage the identity of parties across cases. Therefore, rates of recidivism cannot be calculated using the JUSTICE programming. Providing rates of recidivism with any degree of accuracy requires detailed comparison and manual analysis of records, and is beyond the resources of the judicial branch at this time.

<sup>1</sup>Nebraska Crime Commission, Juvenile Court Reports, Minor or Status Offenses, <u>https://ncc.nebraska.gov/juvenile-court-reports</u> (January 25, 2016)

## Statewide Results

#### Part (a) Juvenile Petitions and Adjudications

Nebraska Revised Statute 24-1007 (a) Juveniles prosecuted in juvenile court under subdivision (1), (2), (3), or (4) of section 43-247, including the total number of filings and adjudications.

The Juvenile Petitions and Adjudications tables report the number of new juvenile cases and corresponding percent of adjudications by case type and demographic for cases filed in 2015. The data consists of both county court and separate juvenile court cases. Cases with multiple charges, pleas or findings are counted once per case. Supplemental petitions are not included in this data set. Cases filed in November or December of

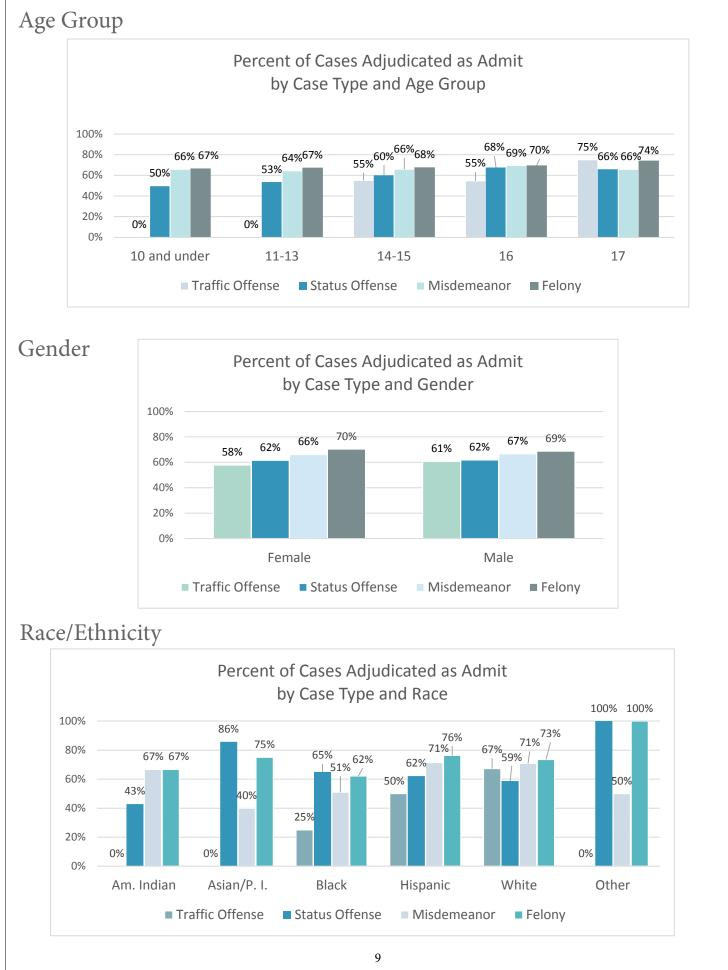
*Out of 5,337 Juvenile cases statewide, 3,524 (66%) were adjudicated as "Admit" in 2015.*  Juvenile Petitions and Adjudication All Cases Statewide

	7111 Ouse	is state with		
Demo- graphic	Cohort	# Cases	# Admit	% Admit
	10 & under	57	35	61%
	11-13	701	436	62%
Age Group	14-15	1,787	1,157	65%
Group	16	1 ,479	1,018	69%
	17	1 ,313	878	67%
	Female	706, 1	1,110	65%
Gender	Male	3,506	2,325	66%
	Unknown	125	89	71%
	Am. Indian	104	66	63%
	Asian/P. I.	26	15	58%
	Black	738	399	54%
Race/ Ethnicity	Hispanic	622	428	69%
	White	2 ,230	1,543	69%
	Other	29	17	59%
	Unknown	588, 1	1,056	66%
Total Case	s	5,337	3,524	66%

2015 may not have reached the adjudication stage of proceedings.

			Ju	venile Pe	titions a	nd Adju Statewio		by Case	Туре					
-		Traffic Offense			Sta	Status Offense			Misdemeanor			Felony		
Demo- graphic	Cohort	# Cases	# Admit	% Admit	# Cases	# Admit	% Admit	# Cases	# Admit	% Admit	# Cases	# Admit	% Admit	
	10 & under	0	0	0%	16	8	50%	35	23	66%	6	4	67%	
	11-13	1	0	0%	159	85	53%	452	291	64%	89	60	67%	
Age	14-15	49	27	55%	323	194	60%	1,189	783	66%	226	153	68%	
Group	16	33	18	55%	238	161	68%	1,047	727	69%	161	112	70%	
	17	36	27	75%	132	87	66%	1,013	666	66%	132	98	74%	
	Female	38	22	58%	433	267	62%	1,144	757	66%	91	64	70%	
Gender	Male	79	48	61%	402	249	62%	2,516	1,678	67%	509	350	69%	
	Unknown	2	2	100%	33	19	58%	76	55	72%	14	13	93%	
	Am. Indian	0	0	0%	14	6	43%	78	52	67%	12	8	67%	
	Asian/P. I.	0	0	0%	7	6	86%	15	6	40%	4	3	75%	
	Black	4	1	25%	77	50	65%	541	276	51%	116	72	62%	
Race/ Ethnicity	Hispanic	40	20	50%	111	69	62%	416	297	71%	55	42	76%	
Ennicity	White	67	45	67%	327	192	59%	1,606	1,137	71%	230	169	73%	
	Other	0	0	0%	3	3	100%	24	12	50%	2	2	100%	
	Unknown	8	6	75%	329	209	64%	1,056	710	67%	195	131	67%	
Total Case	es	119	72	61%	868	535	62%	3,736	2,490	67%	614	427	70%	

Felony cases had the highest percentage of cases adjudicated as admit, at 70% overall. Among demographic groups for this case type the highest percentages adjudicated as admit were 74% of 17 year olds, 70% of females, 100% of other and 76% of Hispanic.



Nebraska Juvenile Justice System Statistical Annual Report: 2015

## Part (b) Juveniles Prosecuted in Adult Criminal Court - Case Type

Nebraska Revised Statute 24-1007 (b) Juveniles prosecuted in adult criminal court for felonies, misdemeanors, and traffic offenses. The information shall include juveniles sentenced to terms in adult jails and prisons and juveniles placed on adult probation.

Juveniles Prosecuted in Adult Criminal Court tables consist of criminal and traffic cases in county court and criminal cases in district court that reached the point of sentencing in 2015. Cases with multiple charges are counted once per case and reported as the most severe offense. Cases for juveniles ages 13 and below must be filed and stay in juvenile court; however, judges have the authority to allow these cases in criminal court. Therefore, only juveniles ages 14 through 17 at the time of the offense appear in adult criminal court data, with rare exceptions.

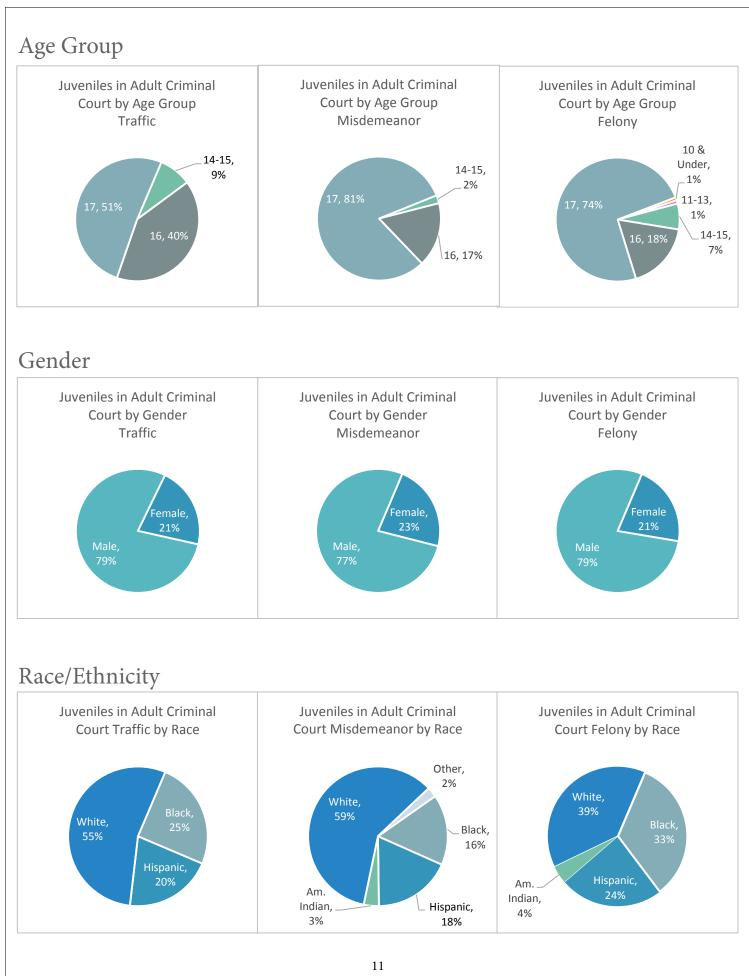
Overall, 13% of juveniles prosecuted in adult criminal court were prosecuted for traffic cases, 53% for misdemeanor cases, and 33% for felony cases.

		Juveni	iles Prosecuted		t Criminal Cou ewide	urt by C	ase Type			
D			All Cases		Traffic	Mi	sdemeanor	Felony		
Demographic	Cohort	#	% of Total*	#	% of Total*	#	% of Total*	#	% of Total*	
	10 & Under	1	0.3%	0	0%	0	0%	1	1%	
	11-13	1	0.3%	0	0%	0	0%	1	1%	
Age Group	14-15	16	4%	4	9%	4	2%	8	7%	
	16	72	20%	19	40%	32	17%	21	18%	
	17	266	75%	24	51%	154	81%	88	74%	
	Female	61	18%	10	21%	42	23%	9	8%	
Gender	Male	281	82%	37	79%	144	77%	100	92%	
	Unknown	14		0		4		10		
	Am. Indian	10	3%	0	0%	6	3%	4	4%	
	Asian/P. I.	2	0%	0	0%	2	0%	0	0%	
	Black	71	23%	11	25%	28	16%	32	33%	
Race/ Ethnicity	Hispanic	63	20%	9	20%	31	18%	23	24%	
Lumienty	White	163	52%	24	55%	102	59%	37	39%	
	Other	4	1%	0	0%	4	2%	0	0%	
	Unknown	43		3		17		23		
Total Cases		356	100%	47	13%	190	53%	119	33%	

\*The percent of total cases by demographic is calculated using the valid percent (does not include cases with unknown gender or unknown race/ethnicity).

Of the 356 juvenile cases prosecuted in adult criminal court in 2015, 13% were traffic cases, 53% were misdemeanor cases, and 33% were felony cases.

17 year olds (75%), males (82%) and whites (52%) were most likely to be prosecuted in adult courts. 17-year-old juveniles had 51% of traffic cases, 81% of misdemeanor cases and 75% of felony cases. Eight out of ten (79%) traffic cases were for males, as were 77% of misdemeanor cases and 92% of felony cases. White defendants comprised 55% of traffic cases, 59% of misdemeanor cases and 39% of felony cases.



Nebraska Juvenile Justice System Statistical Annual Report: 2015

#### Part (b) Juveniles Prosecuted In Adult Criminal Court - Sentence

Nebraska Revised Statute 24-1007 (b) Juveniles prosecuted in adult criminal court for felonies, misdemeanors, and traffic offenses. The information shall include juveniles sentenced to terms in adult jails and prisons and juveniles placed on adult probation.

Juveniles Prosecuted in Adult Criminal Court tables include criminal and traffic cases in county court and criminal cases in district court that reached the point of sentencing in 2015. If multiple sentencing types occur within a case (ex. probation/jail), all sentencing types are included.

Of the 383 cases prosecuted in adult criminal court, 57% were sentenced to probation, 31% to jail and 12% to prison.

	Juveniles Prosecuted in Adult Criminal Court by Sentencing Statewide											
		Total	Cases	Prob	ation	Ja	ail	Prison				
Demographic	Cohort	#	% of Total*	#	% of Cohort	#	% of Cohort	#	% of Cohort			
	10 & Under	1	0%	0	0%	1	100%	0	0%			
	11-13	1	0%	0	0%	0	0%	1	100%			
Age Group	14-15	16	4%	10	63%	2	13%	4	25%			
	16	73	19%	50	68%	9	12%	14	19%			
	17	292	76%	160	55%	106	36%	26	9%			
	Female	67	18%	45	67%	22	33%	0	0%			
Gender	Male	299	82%	167	56%	89	30%	43	14%			
	Unknown	17		8		7		2				
	Am. Indian	13	4%	5	38%	7	54%	1	8%			
	Asian/P. I.	2	1%	2	100%	0	0%	0	0%			
_	Black	73	22%	33	45%	23	32%	17	23%			
Race/ Ethnicity	Hispanic	67	20%	34	51%	24	36%	9	13%			
Etimenty	White	173	52%	115	66%	47	27%	11	6%			
	Other	5	2%	4	80%	1	20%	0	0%			
	Unknown	50		27		16		7				
Total Cases	·	383	100%	220	57%	118	31%	45	12%			

\*The percent of total cases by demographic is calculated using the valid percent (does not include cases with unknown gender or unknown race/ethnicity).

Overall, 57% of juvenile cases prosecuted in adult criminal court were sentenced to probation, 31% to jail and 12% to prison.

Among age groups, 17 year olds represent 76% of total cases. Of these, 55% of cases were sentenced to probation, 36% of cases were sentenced to jail and 9% were sentenced to prison. Males comprise 82% of total cases. Among males, over half (56%) of cases were sentenced to probation, 30% of cases had jail sentences and 14% of cases were sentenced to prison. Cases for whites make up 52% of total cases. Two-thirds or 66% of cases for whites were sentenced to probation, 27% of cases had a jail sentence and 6% of cases were sentenced to prison.



Nebraska Juvenile Justice System Statistical Annual Report: 2015

#### Part (c) Motions to Transfer Cases and Cases Transferred

Nebraska Revised Statute 24-1007 (c) The number of motions to transfer and the number of cases transferred to adult court from juvenile court and from adult criminal court to juvenile court.

The data for Motions to Transfer Cases and Cases Transferred consists of county court and district court adult criminal cases and county court and separate juvenile court juvenile cases within the same county. Motions to transfer cases and cases transferred that were entered in 2015 were included in the file. Cases may have been filed previously and transferred in 2015. There can be multiple motions to transfer a case and all are reported; transfers occur once per case.

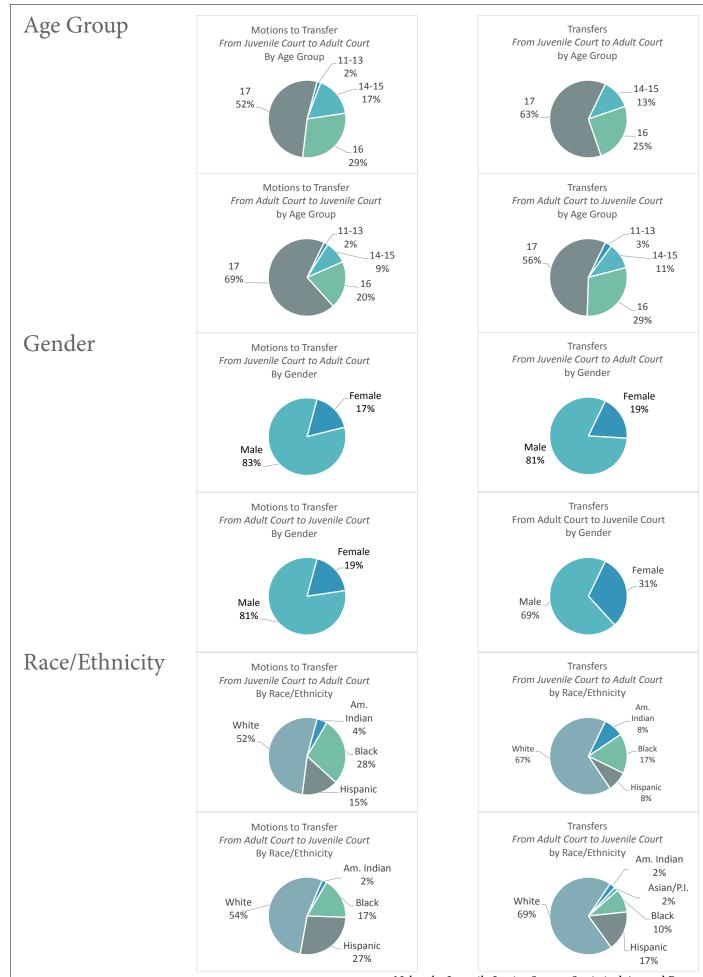
		Motions to Tr		ases and Case atewide	es Transf	erred			
		Juveni	ile Court	to Adult Court	Adul	t Court to	o Juvenile Cour	t	
Demographic	Cohort	Motion to Transfer	% of Total*	Cases Transferred	% of Total*	Motion to Transfer	% of Total*	Cases Transferred	% of Total*
	10 & Under	0	0%	0	0%	0	0%	2	1%
	11-13	1	2%	0	0%	2	2%	8	3%
Age Group	14-15	11	17%	2	13%	11	9%	31	11%
	16	19	29%	4	25%	23	20%	84	29%
	17	34	52%	10	63%	80	69%	161	56%
	Female	11	17%	3	19%	20	19%	83	31%
Gender	Male	54	83%	13	81%	88	81%	185	69%
	Unknown	0		0		8		18	
	Am. Indian	2	4%	1	8%	2	2%	6	2%
	Asian/P. I.	0	0%	0	0%	0	0%	4	2%
Race/	Black	13	28%	2	17%	17	17%	24	10%
Ethnicity	Hispanic	7	15%	1	8%	27	27%	41	17%
	White	24	52%	8	67%	53	54%	170	69%
	Unknown	19		4		17		41	
Total Cases	^	65	100%	16	100%	116	100%	286	100%

\*The percent of total cases by demographic is calculated using the valid percent within demographic (does not include cases with unknown gender or unknown race/ethnicity).

There were 65 motions to transfer from juvenile court to adult court filed in 2015, with 16 cases transferred. Among age groups, 52% of motions to transfer were for 17 year olds as well as 63% of cases transferred. Males comprised 83% of motions to transfer and 81% of transfers. Half or 52% of motions to transfer were for whites as were 67% of transfers.

There were 116 motions to transfer from adult court to juvenile court filed in 2015, with 286 cases transferred. Of the motions to transfer, 69% were for 17 year olds, 81% were for males, and 56% were for whites. Of cases transferred, 56% were for 17 year olds, 69% were for males, and 69% were for whites.

Juvenile court had 65 motions to transfer to adult court filed in 2015, and 16 cases transferred to adult court. Adult court had 116 motions to transfer to juvenile court filed, and 286 cases transferred to juvenile court in the year.



Nebraska Juvenile Justice System Statistical Annual Report: 2015

#### Part (d) Juvenile Probation Activity - Cases

Nebraska Revised Statute 24-1007 (d) Juveniles placed on juvenile probation, the number of juveniles

on probation in out-of-home care, the number of juveniles completing probation, the number of motions to revoke probation and probation revocations, and the average length of time on probation.

Juvenile Probation Activity - <u>Cases</u> tables consist of juvenile probation cases in county court and separate juvenile court that had the following activities during the year: placed on probation, out-of-home placement, motions to revoke, probation revoked, or satisfactory release. Probation cases may have multiple motions to revoke probation and multiple probation revocations. Cases may have been ordered to probation in previous years. All probation types are included.

	Juvenile Probation Cases by Type of Probation										
	Probation Types	# Cases	% of Total Cases								
	Probation to the Court	310	6%								
5	Probation	3,807	75%								
., 1	Intensive Supervised Probation	350	7%								
	Indefinite Probation	600	12%								
	Total Probation Cases	5,067	100%								

					Probation ewide Cas							
			ed on ation	Out-of-home Placement			Motions to Revoke		Probation Revoked		Satisfactory Release	
Demographic	Cohort	# of Cases	% of Total*	# of Cases	% of Total*	# of Cases	% of Total*	# of Cases	% of Total*	# of Cases	% of Total*	
	10 & under	36	1%	5	1%	12	0%	1	0%	18	1%	
	11-13	799	16%	196	21%	982	21%	651	22%	381	14%	
Age Group	14-15	1,915	38%	382	41%	2,148	46%	1,373	47%	1,066	39%	
	16	1,362	27%	235	25%	1,060	23%	657	22%	812	30%	
	17	955	19%	111	12%	447	10%	256	9%	471	17%	
	Female	1,536	31%	268	29%	1,080	24%	618	21%	887	34%	
Gender	Male	3,366	69%	641	71%	3,452	76%	2,277	79%	1,727	66%	
	Unknown	165		20		117		43		134		
	Am. Indian	93	3%	21	3%	57	2%	22	1%	37	2%	
	Asian/P. I.	27	1%	6	1%	15	0%	3	0%	14	1%	
	Black	753	21%	296	39%	1,147	31%	972	37%	420	21%	
Race/ Ethnicity	Hispanic	632	18%	113	15%	790	21%	570	22%	334	17%	
Etimenty	White	2,063	58%	330	43%	1,740	46%	1,064	40%	1,187	59%	
	Other	18	1%	2	0.3%	6	0.2%	0	0%	14	1%	
	Unknown	1481		161		894		307		742		
Total Cases		5,067	100%	929	100%	4,649	100%	2,938	100%	2,748	100%	

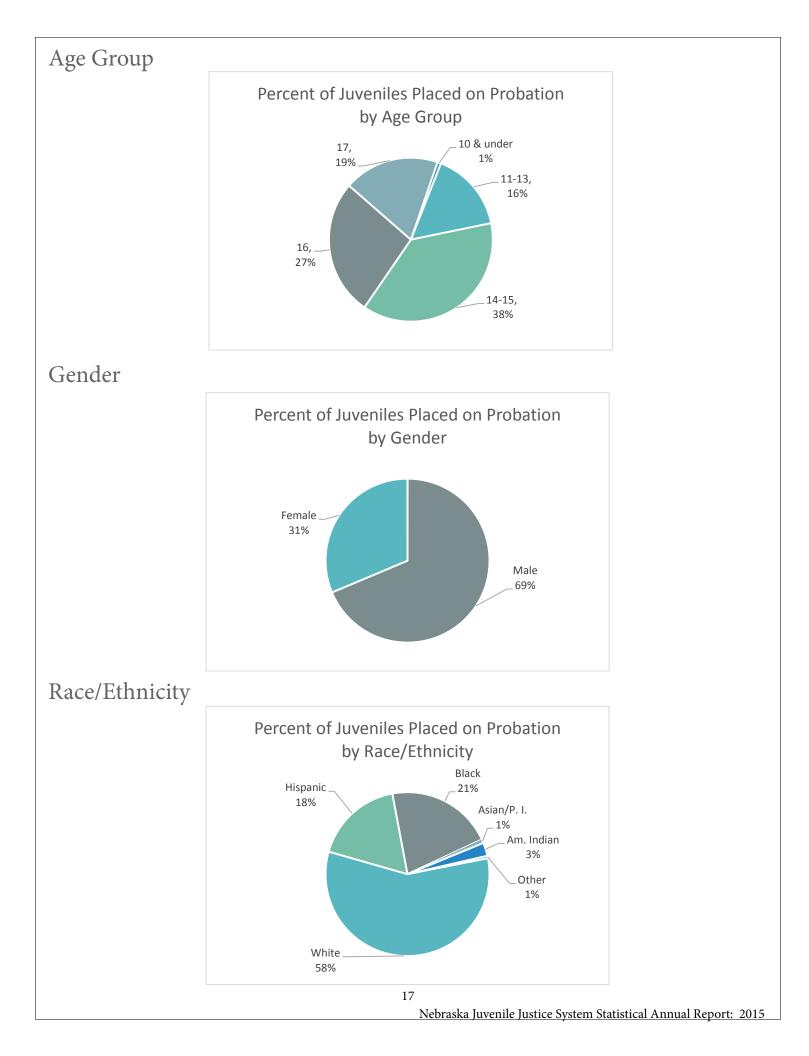
\*Percent of total cases is calculated using the valid percent within demographic (cases with unknown gender or unknown race/ ethnicity are not included).

In 2015, there were 5,067 cases with a juvenile placed on probation. Four out of ten (38%) cases were for juveniles age 14-15, 69% of cases were for males, and 58% of cases were for whites. Of the cases placed on

probation, 18% were in out-of-home placements. Of the out-of-home placements, 41% were for children ages 14-15, 71% of cases were for males, and 43% of cases were for whites. Of the 4,649 motions to revoke probation, 46% of cases were for 14-15 year olds, 76% of cases were for males, and 46% of cases were for white juveniles. Probation was revoked for 2,938 cases, of which 47% were ages 14-15, 79% of cases were for males, and 40% of cases were for white juveniles. There were 2,748 cases with a satisfactory release from probation. Of these, 39% were for juveniles ages 14 -15, 66% were for males and 59% of cases were for whites.

During the year, 2,748 cases had a satisfactory release, while 2,938 cases had probation revoked.

16



## Part (d) Juvenile Probation Activity - Youth

Nebraska Revised Statute 24-1007 (d) Juveniles placed on juvenile probation, the number of juveniles on probation in out-of-home care, the number of juveniles completing probation, the number of motions to revoke probation and probation revocations, and the average length of time on probation.

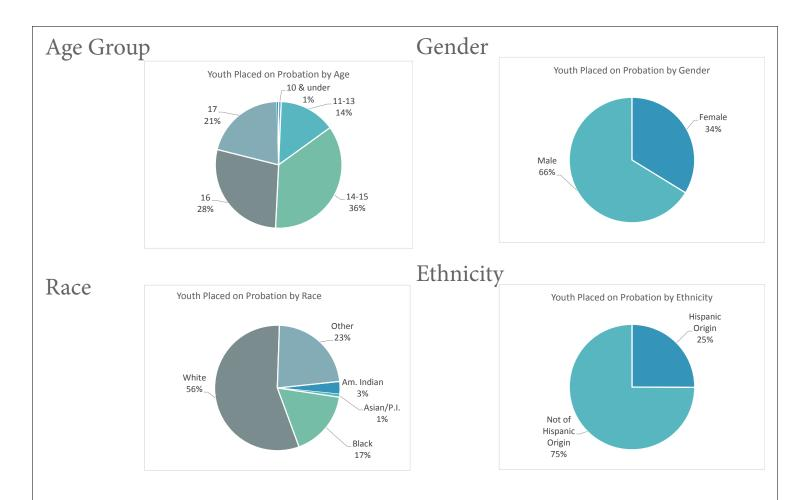
The Juvenile Probation Activity - <u>Youth</u> data is provided from the Office of Probation's case management system, Nebraska Probation Application for Community Safety (NPACS). The table reports the number and percent of youth with various activity during the year. Youth are counted once in each category, regardless of the number of out-of-home placements, motions to revoke, or cases they may have in the court system. Age groups report age at the time of arrest, with the exception of the average length of probation, which reports age at the time of exit from probation.

	Juvenile Probation Activity - Youth Statewide Juveniles													
Demo-		Placed on Probation		Out-of Place			Motions to Revoke		Probation Revoked		Satisfactory Release		Average Length of Probation*	
graphic	Cohort	# of Youth	% of Total	# of Youth	% of Total	# of Youth	% of Total	# of Youth	% of Total	# of Youth	% of Total	# of Youth*	Months	
	10 & under	21	1%	30	2%	7	1%	1	1%	9	0%	2	6	
	11-13	459	14%	587	33%	280	21%	21	17%	342	15%	91	8	
Age	14-15	1,143	36%	779	43%	593	44%	55	44%	875	38%	485	10	
Group	16	898	28%	286	16%	312	23%	29	23%	669	29%	551	11	
	17	661	21%	113	6%	153	11%	19	15%	384	17%	877	11	
	18	13	0%	1	0%	2	0%	1	1%	4	0%	1,072	13	
Gender	Female	1,078	34%	580	32%	428	32%	37	29%	828	36%	1,070	11	
Gender	Male	2,117	66%	1,216	68%	919	68%	89	71%	1,452	64%	2,008	11	
	Am. Indian	104	3%	87	5%	37	3%	2	2%	55	2%	95	14	
	Asian/P. I.	25	1%	10	1%	12	1%	1	1%	17	1%	27	10	
Race	Black	544	17%	491	27%	298	22%	37	29%	398	17%	564	12	
	White	1,794	56%	904	50%	675	50%	58	46%	1,315	58%	1,717	11	
	Other	728	23%	304	17%	325	24%	28	22%	498	22%	675	11	
Ethnia	Hispanic Origin	802	25%	344	19%	341	25%	28	22%	523	23%	705	11	
Ethnic- ity	Non-His- panic	2,393	75%	1,452	81%	1,006	75%	98	78%	1,760	77%	2,373	11	
Total Juv	veniles	3,195	100%	1,796	100%	1,347	100%	126	100%	2,283	100%	3,078	11	

\*Probation is terminated at 19 years of age. The age group for 18 year olds average length of probation includes 18 and 19 year olds.

2015 saw 3,195 youth placed on probation. Over a third (36%) of youth were ages 14 -15, two thirds (66%) were male and over half (56%) were white. Of the 1,796 youth who had an out-of-home placement within the year, 43% were 14-15 years, 68% were male, and 50% were white. 126 youth had their probation revoked in the year. Of these youth, 44% were ages 14-15, 71% were male, and 46% were white. A total of 2,283 youth had a satisfactory release from probation. Over a third (38%) were 14-15 years, 64% were male and 58% were white. Overall, the average length of probation in the year was 11 months.

The 3,078 youth that were discharged in 2015 averaged 11 months on probation.



Youth Level of Service/Case Management Inventory (YLS/CMI) is an assessment tool used to determine the level of risk and appropriate placement for youth on probation. The following table shows the classification results of youth upon entry and exit from probation.

Classification based on Youth Level of Service (YLS)/ Case Management Inventory (CMI) Level										
Risk Category	Initial Cla	ssification	Final Clas	ssification						
Risk Category	#	%	#	%						
Juvenile Community-Based Intervention (high risk)	1,158	36%	1,031	33%						
Juvenile Community-Based Resource (low risk)	1,919	60%	1,940	63%						
Other*	118	4%	107	3%						
Grand Total	3,195	100%	3,078	100%						

\*No YLS/CMI assessment completed prior to termination of probation due to a brief probation term or successful completion of pre-adjudicated services.

As a part of the Interstate Compact on the Placement of Children (ICPC), Nebraska monitors youth from out of state: 24 placed on probation, 6 out-of-home placement, 1 motion to revoke, 25 discharged, 20 successful release, 25 discharged with YLS/CMI with an average length of probation of 13 months.

#### Part (e) Juveniles With Access to Counsel

Nebraska Revised Statute 24-1007 (e) juveniles with and without access to counsel in juvenile and adult court, both appointed and retained.

The Juveniles with Access to Counsel table displays the percent of juveniles represented by an attorney in criminal cases from county court and district court and juvenile cases from county court and separate juvenile court. Data includes new cases filed and cases transfered from one county to another during calendar year 2015. Cases filed in 2015 may not have reached the sentencing/adjudication stage of proceedings.

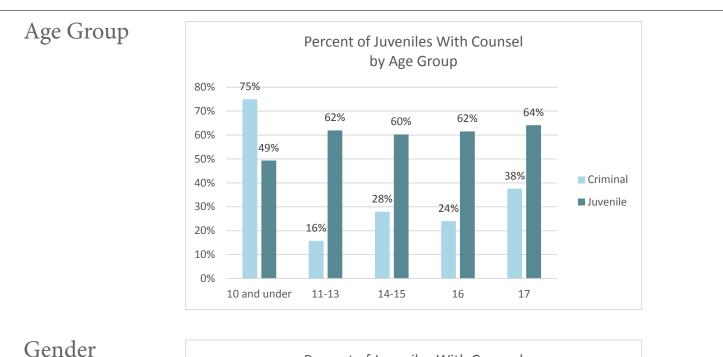
One third (33%) of juvenile cases in criminal court had access to counsel, while over six out of ten (62%) cases in juvenile court had access to counsel.

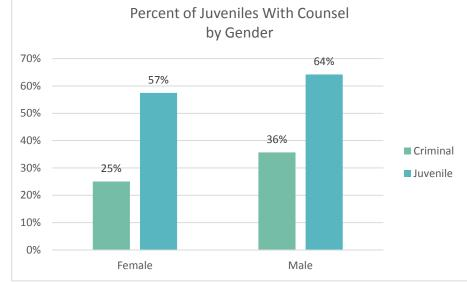
			Juvenile	s with Acce Statewie		sel					
			Criminal C	Court Cases		Juvenile Court Cases					
Demographic	Cohort	Total Criminal Court Cases	# Without Counsel	# With Counsel	% With Counsel	Total Juvenile Court Cases	# Without Counsel	# With Counsel	% With Counsel		
	10 & under	4	1	3	75%	75	38	37	49%		
	11-13	19	16	3	16%	878	334	544	62%		
Age Group	14-15	154	111	43	28%	2,204	876	1,328	60%		
	16	525	399	126	24%	1,846	710	1,136	62%		
	17	1,289	805	484	38%	1,718	616	1,102	64%		
	Female	535	401	134	25%	2,105	895	1,210	57%		
Gender	Male	1,389	893	496	36%	4,472	1,600	2,872	64%		
	Unknown	67	38	29	43%	144	79	65	45%		
	Am. Indian	30	13	17	57%	119	51	68	57%		
	Asian/P. I.	16	10	6	38%	34	8	26	76%		
	Black	231	106	125	54%	1,070	134	936	87%		
Race/ Ethnicity	Hispanic	332	206	126	38%	744	304	440	59%		
Lumeny	White	1,105	826	279	25%	2,743	1,116	1,627	59%		
	Other	12	7	5	42%	43	4	39	91%		
	Unknown	265	164	101	38%	1,968	957	1,011	51%		
Total Cases		1,961	1,319	642	33%	6,602	2,523	4,079	62%		

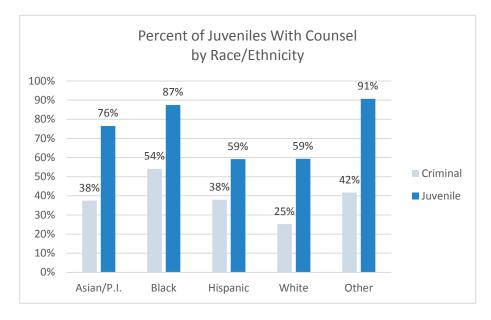
Cases for juveniles ages 13 and below must be filed and stay in juvenile court; however, judges do have the authority to allow these cases to be filed in criminal court. Cases for juveniles below age 13 heard in criminal court are typically transferred to juvenile court, dismissed, or the juvenile is fined.

Overall, of the 1,961 juvenile cases filed in criminal court, one third (33%) had access to counsel. Of the 6,602 juvenile court cases, over six out of ten (62%) cases had access to counsel.

Demographic groups most likely to have counsel in criminal court were age 10 & under (75%), followed by 17 year olds (38%), males (36%), and American Indians (57%). In juvenile court, the largest percent with access to counsel was 17 year olds (64%), males (64%), other race (91%) and blacks (87%).









Nebraska Juvenile Justice System Statistical Annual Report: 2015

#### Part (f) Rates of Recidivism

Nebraska Revised Statute 24-1007 (f) Rates of recidivism.

Rates of recidivism are not included in this report. The JUSTICE system was developed as a case management system. As such, it tracks case progress and activity; it does not have any built-in components to manage the identity of parties across cases. Statistics available from the JUSTICE case management system are all case-based, not person-based. Therefore, recidivism rates cannot be obtained in the JUSTICE system.

## Part (a) Adjudication of Juvenile Petitions

*Nebraska Revised Statute 24-1007 (a) Juveniles prosecuted in juvenile court under subdivision (1), (2), (3), or (4) of section 43-247, including the total number of filings and adjudications.* 

The Juvenile Petitions and Adjudications tables report the number of new juvenile cases and corresponding percent of adjudications by case type and demographic for cases filed in 2015. The data consists of both county court and separate juvenile court cases. Cases with multiple charges, pleas or findings are counted once per case. Supplemental petitions are not included in this data set. Cases filed in November or December of 2015 may not have reached the adjudication stage of proceedings.

			Numl	ber of Juv	venile Ca	ases and Distri	Adjudica ict	ation by	Case Typ	0e			
	Demo-	Tr	affic Offe	nse	Status Offense			М	isdemean	or		Felony	
District	graphic	# Cases	# Admit	% Admit	# Cases	# Admit	% Admit	# Cases	# Admit	% Admit	# Cases	# Admit	% Admit
	10 & under	0	0	0%	0	0	0%	4	1	25%	0	0	0%
	11-13	0	0	0%	4	3	75%	33	21	64%	4	4	100%
	14-15	1	0	0%	13	5	38%	64	40	63%	10	6	60%
	16	0	0	0%	6	5	83%	63	37	59%	11	9	82%
	17	2	2	100%	11	6	55%	65	33	51%	4	2	50%
	Female	0	0	0%	13	4	31%	67	33	49%	5	2	40%
D1	Male	2	1	50%	18	13	72%	155	94	61%	23	19	83%
	Unknown	1	1	100%	3	2	67%	7	5	71%	1	0	0%
	Am. Indian	0	0	0%	0	0	0%	1	1	100%	0	0	0%
	Black	0	0	0%	0	0	0%	7	6	86%	2	2	100%
	Hispanic	0	0	0%	1	1	100%	28	18	64%	0	0	0%
	White	1	0	0%	7	7	100%	44	35	80%	7	7	100%
	Unknown	2	2	100%	26	11	42%	149	72	48%	20	12	60%
Disti	rict Total	3	2	67%	34	19	56%	229	132	58%	29	21	72%

			Juven	ile Case	s and A	Ċ	ion by C ounty		e and A	ge Grou	p			
ict		Age	Tra	affic Offe	nse	Sta	atus Offer	nse	M	isdemear	nor		Felony	
District	County	Group	# Cases	# Admit	% Admit	# Cases	# Admit	% Admit	# Cases	# Admit	% Admit	# Cases	# Admit	% Admit
		11-13	0	0	0%	2	1	50%	15	6	40%	1	1	100%
	6	14-15	0	0	0%	10	2	20%	26	10	38%	7	4	57%
	Gage	16	0	0	0%	2	1	50%	21	11	52%	3	2	67%
		17	0	0	0%	10	5	50%	26	9	35%	3	1	33%
		10 & under	0	0	0%	0	0	0%	1	0	0%	0	0	0%
		11-13	0	0	0%	1	1	100%	11	10	91%	0	0	0%
	Jefferson	14-15	0	0	0%	1	1	100%	10	9	90%	0	0	0%
		16	0	0	0%	1	1	100%	9	3	33%	0	0	0%
		17	0	0	0%	0	0	0%	16	9	56%	0	0	0%
		11-13	0	0	0%	1	1	100%	0	0	0%	0	0	0%
	Johnson	14-15	0	0	0%	0	0	0%	3	3	100%	1	0	0%
	Johnson	16	0	0	0%	1	1	100%	1	0	0%	2	1	50%
		17	0	0	0%	0	0	0%	1	1	100%	0	0	0%
	Nemaha	14-15	0	0	0%	1	1	100%	1	0	0%	0	0	0%
		16	0	0	0%	0	0	0%	1	1	100%	2	2	100%
		17	0	0	0%	0	0	0%	2	2	100%	0	0	0%
D1	Devenee	11-13	0	0	0%	0	0	0%	1	1	100%	0	0	0%
21	Pawnee	16	0	0	0%	0	0	0%	2	2	100%	0	0	0%
		10 & under	0	0	0%	0	0	0%	1	0	0%	0	0	0%
	Richardson	14-15	1	0	0%	1	1	100%	3	3	100%	0	0	0%
		16	0	0	0%	2	2	100%	3	1	33%	0	0	0%
		17	0	0	0%	1	1	100%	4	2	50%	0	0	0%
		10 & under	0	0	0%	0	0	0%	1	0	0%	0	0	0%
	0.1	11-13	0	0	0%	0	0	0%	4	2	50%	1	1	100%
	Saline	14-15	0	0	0%	0	0	0%	17	13	76%	0	0	0%
		16	0	0	0%	0	0	0%	21	14	67%	4	4	100%
		17	0	0	0%	0	0	0%	14	8	57%	1	1	100%
		10 & under	0	0	0%	0	0	0%	1	1	100%	0	0	0%
		11-13	0	0	0%	0	0	0%	2	2	100%	2	2	100%
	Thayer	14-15	0	0	0%	0	0	0%	4	2	50%	2	2	100%
		16	0	0	0%	0	0	0%	5	5	100%	0	0	0%
		17	2	2	100%	0	0	0%	2	2	100%	0	0	0%

			Juv	enile Ca	ises and	Adjudic	cation by	v Case T	ype and	Gender	•			
						C	ounty							
ict			Tra	affic Offe	nse	Sta	tus Offei	nse	M	isdemear	nor		Felony	
District	County	Gender	# Cases	# Admit	% Admit									
	Gage	Female	0	0	0%	12	3	25%	32	10	31%	4	1	25%
		Male	0	0	0%	11	6	55%	56	26	46%	10	7	70%
		Unknown	0	0	0%	1	0	0%	0	0	0%	0	0	0%
	Jefferson	Female	0	0	0%	1	1	100%	10	6	60%	0	0	0%
		Male	0	0	0%	0	0	0%	34	24	71%	0	0	0%
		Unknown	0	0	0%	2	2	100%	3	1	33%	0	0	0%
	Johnson	Male	0	0	0%	2	2	100%	4	3	75%	2	1	50%
		Unknown	0	0	0%	0	0	0%	1	1	100%	1	0	0%
	Nemaha	Female	0	0	0%	0	0	0%	2	1	50%	0	0	0%
		Male	0	0	0%	1	1	100%	2	2	100%	2	2	100%
D1	Pawnee	Female	0	0	0%	0	0	0%	1	1	100%	0	0	0%
		Male	0	0	0%	0	0	0%	2	2	100%	0	0	0%
	Richard- son	Female	0	0	0%	0	0	0%	2	1	50%	0	0	0%
		Male	1	0	0%	4	4	100%	9	5	56%	0	0	0%
	Saline	Female	0	0	0%	0	0	0%	15	9	60%	1	1	100%
		Male	0	0	0%	0	0	0%	41	27	66%	5	5	100%
		Unknown	0	0	0%	0	0	0%	1	1	100%	0	0	0%
	Thayer	Female	0	0	0%	0	0	0%	5	5	100%	0	0	0%
		Male	1	1	100%	0	0	0%	7	5	71%	4	4	100%
		Unknown	1	1	100%	0	0	0%	2	2	100%	0	0	0%

			Juvenile	e Cases a	ınd Adjı		n by Cas ounty	se Type a	and Rac	e/Ethnic	city			
ict			Tra	affic Offe	nse	Sta	tus Offei	nse	M	isdemear	nor		Felony	
District	County	Race	# Cases	# Admit	% Admit	# Cases	# Admit	% Admit	# Cases	# Admit	% Admit	# Cases	# Admit	% Admit
		Black	0	0	0%	0	0	0%	2	2	100%	1	1	100%
	Gage	Hispanic	0	0	0%	1	1	100%	1	1	100%	0	0	0%
	Gage	White	0	0	0%	1	1	100%	1	0	0%	1	1	100%
		Unknown	0	0	0%	22	7	32%	84	33	39%	12	6	50%
	Jefferson	White	0	0	0%	0	0	0%	13	12	92%	0	0	0%
	Jenerson	Unknown	0	0	0%	3	3	100%	34	19	56%	0	0	0%
		Hispanic	0	0	0%	0	0	0%	1	1	100%	0	0	0%
	Johnson	White	0	0	0%	2	2	100%	3	3	100%	1	1	100%
		Unknown	0	0	0%	0	0	0%	1	0	0%	2	0	0%
	Nemaha	White	0	0	0%	1	1	100%	3	2	67%	2	2	100%
D1		Unknown	0	0	0%	0	0	0%	1	1	100%	0	0	0%
	Pawnee	Unknown	0	0	0%	0	0	0%	3	3	100%	0	0	0%
	Richardson	White	1	0	0%	3	3	100%	6	5	83%	0	0	0%
	Kicharuson	Unknown	0	0	0%	1	1	100%	5	1	20%	0	0	0%
		Am. Indian	0	0	0%	0	0	0%	1	1	100%	0	0	0%
	0.1	Black	0	0	0%	0	0	0%	5	4	80%	1	1	100%
	Saline	Hispanic	0	0	0%	0	0	0%	26	16	62%	0	0	0%
		White	0	0	0%	0	0	0%	17	13	76%	2	2	100%
		Unknown	0	0	0%	0	0	0%	8	3	38%	3	3	100%
	Theyer	White	0	0	0%	0	0	0%	1	0	0%	1	1	100%
	Thayer	Unknown	2	2	100%	0	0	0%	13	12	92%	3	3	100%

## Part (b) Juveniles Prosecuted in Adult Criminal Court - Case Type

Nebraska Revised Statute 24-1007 (b) Juveniles prosecuted in adult criminal court for felonies, misdemeanors, and traffic offenses. The information shall include juveniles sentenced to terms in adult jails and prisons and juveniles placed on adult probation.

Juveniles Prosecuted in Adult Criminal Court tables consist of criminal and traffic cases in county court and criminal cases in district court that reached the point of sentencing in 2015. Cases with multiple charges are counted once per case and reported as the most severe offense. Cases for juveniles ages 13 and below must be filed and stay in juvenile court; however, judges have the authority to allow these cases in criminal court. Therefore, only juveniles ages 14 through 17 at the time of the offense appear in adult criminal court data, with rare exceptions.

	Juveniles Prosecuted in Adult Criminal Court by Case Type District											
			A	all Cases	Ti	raffic	Misde	emeanor	Fe	elony		
District	Demographic	Cohort	#	% of Total*	#	% of Cohort	#	% of Cohort	#	% of Cohort		
	A C	16	2	25%	0	0%	0	0%	2	67%		
	Age Group	17	6	75%	0	0%	5	100%	1	33%		
		Female	1	17%	0	0%	1	20%	0	0%		
DI	Gender	Male	5	83%	0	0%	4	80%	1	100%		
D1		Unknown	2		0		0		2			
		Hispanic	2	50%	0	0%	2	50%	0	0%		
	Race/Ethnicity	White	2	50%	0	0%	2	50%	0	0%		
		Unknown	4		0		1		3			
Dis	District Total     8     100%     0     100%     5     100%     3     100%											

\*Percent of total cases is calculated using the valid percent within the demographic (cases with unknown gender or unknown race/ethnicity are not included).

	Juveniles Prosecuted in Adult Criminal Court by Case Type and Age Group											
	County											
rict	H     Country     All Cases     Traffic     Misdemeanor     Felony											
District	County	Cohort	# Cases	# Cases	# Cases	# Cases						
	Fillmore	17	1	0	0	1						
D1	Gage	16	2	0	0	2						
	Nemaha	17	1	0	1	0						
	Saline	17	4	0	4	0						

	Juveniles Prosecuted in Adult Criminal Court by Case Type and Gender County											
rict			All Cases	Traffic	Misdemeanor	Felony						
District	County	Cohort	# Cases	# Cases	# Cases	# Cases						
	Fillmore	Unknown	1	0	0	1						
	Com	Male	1	0	0	1						
D1	Gage	Unknown	1	0	0	1						
	Nemaha	Male	1	0	1	0						
	Saline	Female	1	0	1	0						
	Sanne	Male	3	0	3	0						

	Juveniles Prose	ecuted in Adult	Criminal Cour County	t by Case Type	and Race/Ethnic	city
rict			All Cases	Traffic	Misdemeanor	Felony
District	County	Cohort	# Cases	# Cases	# Cases	# Cases
	Fillmore	Unknown	1	0	0	1
	Gage	Unknown	2	0	0	2
D1	Nemaha	White	1	0	1	0
		Hispanic	2	0	2	0
	Saline	White	1	0	1	0
		Unknown	1	0	1	0

### Part (b) Juveniles Prosecuted in Adult Criminal Court - Sentence

Nebraska Revised Statute 24-1007 (b) Juveniles prosecuted in adult criminal court for felonies, misdemeanors, and traffic offenses. The information shall include juveniles sentenced to terms in adult jails and prisons and juveniles placed on adult probation.

Juveniles Prosecuted in Adult Criminal Court tables include criminal and traffic cases in county court and criminal cases in district court that reached the point of sentencing in 2015. If multiple sentencing types occur within a case (ex. probation/jail), all sentencing types are included.

	Juveniles Prosecuted in Adult Criminal Court by Sentence District											
			A	All Cases	Pro	bation	J	Jail	P	rison		
District	Demographic	Cohort	#	% of Total*	#	% of Cohort	#	% of Cohort	#	% of Cohort		
		16	2	22%	1	50%	1	50%	0	0%		
	Age Group	17	7	78%	6	86%	1	14%	0	0%		
		Female	2	29%	1	50%	1	50%	0	0%		
DI	Gender	Male	5	71%	5	100%	0	0%	0	0%		
D1		Unknown	2		1	50%	1	50%	0	0%		
		Hispanic	2	40%	2	100%	0	0%	0	0%		
	Race/Ethnicity	White	3	60%	2	67%	1	33%	0	0%		
		Unknown	4		3	75%	1	25%	0	0		
	District Total     9     100%     7     78%     2     22%     0     0%											

\*Percent of total cases is calculated using the valid percent within the demographic (cases with unknown gender or unknown race/ethnicity are not included).

	Juveniles Prosecuted in Adult Criminal Court by Sentence and Age Group County											
District	County	Cohort	All Cases	Probation	Jail	Prison						
District	County	Colloit	# Cases	# Cases	# Cases	# Cases						
	Fillmore	17	1	1	0	0						
DI	Gage	16	2	1	1	0						
D1	Nemaha	17	1	1	0	0						
	Saline     17     5     4     1     0											

	Juveniles Prosecuted in Adult Criminal Court by Sentence and Gender County												
District	Country	Cohort	All Cases	Probation	Jail	Prison							
District	County	Conort	# Cases	# Cases	# Cases	# Cases							
	Fillmore	Unknown	1	1	0	0							
	Cara	Male	1	1	0	0							
D1	Gage	Unknown	1	0	1	0							
	Nemaha	Male	1	1	0	0							
	Saline	Female	2	1	1	0							
	Sanne	Male	3	3	0	0							

Juveniles Prosecuted in Adult Criminal Court by Sentence and Race/Ethnicity County												
District	Country	Cohort	All Cases	Probation	Jail	Prison						
District	County	Colloit	# Cases	# Cases	# Cases	# Cases						
	Fillmore	Unknown	1	1	0	0						
	Gage	Unknown	2	1	1	0						
D1	Nemaha	White	1	1	0	0						
DI	Saline	Hispanic	2	2	0	0						
		White	2	1	1	0						
		Unknown	1	1	0	0						

#### Part (c) Motions to Transfer Courts and Transfers

Nebraska Revised Statute 24-1007 (c) The number of motions to transfer and the number of cases transferred to adult court from juvenile court and from adult criminal court to juvenile court.

The data for Motions to Transfer Cases and Cases Transferred consists of county court and district court adult criminal cases and county court and separate juvenile court juvenile cases within the same county. Motions to transfer cases and cases transferred that were entered in 2015 were included in the file. Cases may have been filed previously and transferred in 2015. There can be multiple motions to transfer a case and all are reported; transfers occur once per case.

			Motio	ns to Transfe D	er Courts an istrict	nd Transfers	i			
				Juvenile Adult					Court to e Court	
District	Demographic	Cohort	Motion t	o Transfer	Trans	sferred	Motion to	o Transfer	Trans	ferred
			#	%	#	%	#	%	#	%
		14-15	0	0%	0	0%	0	0%	2	13%
	Age Group	16	0	0%	0	0%	0	0%	3	20%
		17	0	0%	0	0%	5	100%	10	67%
		Female	0	0%	0	0%	0	0%	2	20%
D1	Gender	Male	0	0%	0	0%	2	100%	8	80%
DI		Unknown	0		0		3		5	
		Black	0	0%	0	0%	0	0%	1	9%
	Deco/Ethreisitur	Hispanic	0	0%	0	0%	1	50%	4	36%
	Race/Ethnicity	White	0	0%	0	0%	1	50%	6	55%
		Unknown	0		0		2		4	
	District Total		0	100%	0	100%	4	100%	15	100%

	Motions to Transfer Courts and Transfers by Age Group County												
	Juvenile Court to Adult Court to Juvenile Court												
District	County	Cohort	Motion to Transfer	Motion to Transfer	Transferred								
	Jefferson	17	0	0	2	4							
	Nemaha	17	0	0	0	1							
D1		17	0	0	2	5							
	Saline	14-15	0	0	0	2							
		16	0	0	0	3							

	Motions to Transfer Courts and Transfers by Gender County											
Juvenile Court to Adult Court to Juvenile												
District	County	Cohort	Motion to Transfer	Transferred	Motion to Transfer	Transferred						
	Jefferson	Unknown	0	0	2	4						
	Nemaha	Male	0	0	0	1						
D1		Male	0	0	2	7						
	Saline	Unknown	0	0	0	1						
		Female	0	0	0	2						

	Motions to Transfer Courts and Transfers by Race/Ethnicity County											
			Juvenile Court	to Adult Court	Adult Court to Juvenile Court							
District	County	Cohort	Motion to Transfer	Transferred	Motion to Transfer	Transferred						
	Jefferson	White	0	0	0	1						
		Unknown	0	0	2	3						
	Nemaha	White	0	0	0	1						
D1		Black	0	0	0	1						
	0.1:	Hispanic	0	0	1	4						
	Saline	White	0	0	1	4						
		Unknown	0	0	0	1						

## Part (d) Juvenile Probation Activity - Cases

Nebraska Revised Statute 24-1007 (d) Juveniles placed on juvenile probation, the number of juveniles on probation in out-of-home care, the number of juveniles completing probation, the number of motions to revoke probation and probation revocations, and the average length of time on probation.

Juvenile Probation Activity - <u>Cases</u> tables consist of juvenile probation cases in county court and separate juvenile court that had the following activities during the year: placed on probation, out-of-home placement, motions to revoke, probation revoked, or satisfactory release. Probation cases may have multiple motions to revoke probation and multiple probation revocations. Cases may have been ordered to probation in previous years. All probation types are included.

	Juvenile Probation Activity - Cases District												
Dis-	Demo-	Cohort		Placed on Probation		Out-of-home Placement		Motions to Revoke		ation oked	Satisfactory Release		
trict	graphic	Conort	# of Cases	% of Total*	# of Cases	% of Total*	# of Cases	% of Total*	# of Cases	% of Total*	# of Cases	% of Total*	
		10 & under	2	1%	0	0%	0	0%	0	0%	1	1%	
		11-13	32	19%	5	19%	13	23%	6	19%	22	16%	
	Age Group	14-15	59	35%	14	52%	22	39%	22	71%	57	41%	
	Group	16	46	27%	5	19%	16	28%	3	10%	32	23%	
		17	32	19%	3	11%	6	11%	0	0%	28	20%	
		Female	43	27%	9	33%	7	12%	4	13%	41	31%	
D1	Gender	Male	118	73%	18	67%	50	88%	27	87%	90	69%	
DI		Unknown	10		0		0		0		9		
		Am. Indian	0	0%	0	0%	0	0%	0	0%	1	2%	
		Black	6	8%	0	0%	0	0%	4	13%	1	2%	
	Race/	Hispanic	21	27%	2	22%	16	41%	6	19%	20	30%	
	Ethicity	White	50	65%	7	78%	22	56%	21	68%	43	65%	
		Other	0	0%	0	0%	1	3%	0	0%	1	2%	
	-	Unknown	94		18		18		0		74		
	District	Total	171	100%	27	100%	57	100%	31	100%	140	100%	

\*Percent of total cases is calculated using the valid percent (cases with unknown gender or unknown race/ethnicity are not included).

	Juvenile Probation Activity - Cases by Age Group County											
District	County	Age Group	Placed on Probation	Out-of-home Placement	Motions to Revoke	Probation Revoked	Satisfactory Release					
		10 & under	0	0	0	0	1					
		11-13	10	2	0	0	5					
	Gage	14-15	17	7	6	0	14					
		16	13	4	7	0	11					
		17	10	2	5	0	10					
		10 & under	1	0	0	0	0					
		11-13	12	1	0	0	8					
	Jefferson	14-15	13	2	0	0	12					
		16	5	1	0	0	3					
		17	7	0	0	0	3					
	Johnson	11-13	1	0	0	0	1					
		14-15	1	0	0	0	1					
		16	2	0	0	0	1					
	Nemaha	11-13	0	0	0	0	1					
		14-15	1	0	13	18	4					
D1		16	2	0	2	2	0					
DI		17	1	0	0	0	5					
	Pawnee	11-13	0	0	0	0	1					
		16	2	0	0	0	3					
		11-13	0	0	0	0	1					
	D:1 1	14-15	4	0	0	0	8					
	Richardson	16	5	0	3	0	3					
		17	4	1	1	0	5					
		11-13	6	2	13	6	5					
		14-15	18	5	3	4	14					
	Saline	16	15	0	4	1	10					
		17	7	0	0	0	4					
		10 & under	1	0	0	0	0					
		11-13	3	0	0	0	0					
	Thayer	14-15	5	0	0	0	4					
		16	2	0	0	0	1					
		17	3	0	0	0	1					

		Juve	enile Probation by Ge Cou		8		
District	County	Gender	Placed on Probation	Out-of-home Placement	Motions to Revoke	Probation Revoked	Satisfactory Release
		Female	13	4	5	0	17
	Gage	Male	36	11	13	0	23
		Unknown	1	0	0	0	1
		Female	10	3	0	0	5
	Jefferson	Male	25	1	0	0	20
		Unknown	3	0	0	0	1
	Johnson	Male	4	0	0	0	3
	Nemaha	Female	0	0	0	0	5
		Male	4	0	15	20	5
D1	Pawnee	Female	1	0	0	0	2
	Pawnee	Male	1	0	0	0	2
		Female	3	1	1	0	2
	Richardson	Male	7	0	3	0	9
		Unknown	3	0	0	0	6
	Saline	Female	10	1	1	4	7
	Same	Male	36	6	19	7	26
		Female	6	0	0	0	3
	Thayer	Male	5	0	0	0	2
	-	Unknown	3	0	0	0	1

	Juvenile Probation Activity - Cases by Race/Ethnicity County											
District	County	Gender	Placed on Probation	Out-of-home Placement	Motions to Revoke	Probation Revoked	Satisfactory Release					
		Black	1	0	0	0	0					
		Hispanic	0	0	0	0	2					
	Gage	White	2	1	1	0	2					
		Other	0	0	0	0	1					
		Unknown	47	14	17	0	36					
	тщ	White	14	1	0	0	6					
	Jefferson	Unknown	24	3	0	0	20					
	<b>T</b> 1	Black	0	0	0	0	1					
	Johnson	White	4	0	0	0	2					
	Nemaha	White	4	0	14	20	7					
		Unknown	0	0	1	0	3					
D1	Pawnee	White	1	0	0	0	3					
		Unknown	1	0	0	0	1					
	D:1 1	White	9	0	4	0	10					
	Richardson	Unknown	4	1	0	0	7					
		Am. Indian	0	0	0	0	1					
		Black	5	0	0	4	0					
		Hispanic	21	2	16	6	18					
	Saline	White	15	5	3	1	13					
		Other	0	0	1	0	0					
		Unknown	5	0	0	0	1					
		White	1	0	0	0	0					
	Thayer	Unknown	13	0	0	0	6					

### Part (d) Juvenile Probation Activity - Youth

Nebraska Revised Statute 24-1007 (d) Juveniles placed on juvenile probation, the number of juveniles on probation in out-of-home care, the number of juveniles completing probation, the number of motions to revoke probation and probation revocations, and the average length of time on probation.

The Juvenile Probation Activity - <u>Youth</u> data is provided from the Office of Probation's case management system, Nebraska Probation Application for Community Safety (NPACS). The table reports the number and percent of youth with various activity during the year. Youth are counted once in each category, regardless of the number of out-of-home placements, motions to revoke, or cases they may have in the court system. Age groups report age at the time of arrest, with the exception of the average length of probation, which reports age at the time of exit from probation.

	Juvenile Probation Activity - Youth District Placed on Out-of-home Motions to Probation Satisfactory Average Length													
District	Demo-	Cohort	Place Prob		Out-of Place		Motio Rev		Prob Revo			actory ease		e Length bation*
Dist	graphic	Conort	# of Youth	% of Total	# of Youth	% of Total	# of Youth	% of Total	# of Youth	% of Total	# of Youth	% of Total	# of Youth	Months
		10 & under	1	1%	0	0%	0	0%	0	0%	2	2%	0	0
		11-13	22	22%	14	34%	3	13%	0	0%	23	24%	7	8
	Age	14-15	31	31%	19	46%	8	35%	3	100%	35	37%	32	11
	Group	16	28	28%	6	15%	8	35%	0	0%	17	18%	22	9
		17	18	18%	2	5%	4	17%	0	0%	16	17%	28	12
		18	0	0%	0	0%	0	0%	0	0%	1	1%	39	12
	Gender	Female	28	28%	15	37%	8	35%	1	33%	31	33%	41	11
	Gender	Male	72	72%	26	63%	15	65%	2	67%	63	67%	87	11
DI		Am. Indian	0	0%	0	0%	0	0%	0	0%	2	2%	2	9
		Asian/P. I.	1	1%	0	0%	1	4%	0	0%	0	0%	0	0
	Race	Black	4	4%	1	2%	1	4%	1	33%	2	2%	3	13
		White	79	79%	35	85%	15	65%	2	67%	78	83%	108	11
		Other	16	16%	5	12%	6	26%	0	0%	12	13%	15	10
	Etheri aitar	Hispanic Origin	15	15%	6	15%	5	22%	0	0%	14	15%	17	11
	Ethnicity	Non-His- panic	85	85%	35	85%	18	78%	3	100%	80	85%	111	11
	Distric	t Totals	100	100%	41	100%	23	100%	3	100%	94	100%	128	11

\*Probation is terminated at 19 years of age. The age group for 18 year olds average length of probation includes 18 and 19 year olds.

Youth Level of Service/Case Management Inventory (YLS/CMI) is an assessment tool used to determine the level of risk and appropriate placement for youth on probation. The following table shows the classification results of youth upon entry and exit from probation.

	Classification based on Youth L Case Management Invent		rice/		
District	Dish Catagory	Initial Cla	ssification	Final Clas	ssification
District	Risk Category	#	%	#	%
	Juvenile Community-Based Intervention (high risk)	40	40%	44	34%
D1	Juvenile Community-Based Resource (low risk)	57	57%	81	63%
	Other*	3	3%	3	2%
Total Youth		100	100%	128	100%

\*No YLS/CMI assessment completed prior to termination of probation due to a brief probation term or successful completion of pre-adjudicated services.

As a part of the Interstate Compact on the Placement of Children (ICPC), Nebraska monitors youth from out of state. These are notated in county tables as "out of state."

		Juv	enile Proba	tion Activity Coun		Age Group			
District	County	Cohort	Placed on Probation	Out-of- home Placement	Motions to Revoke	Probation Revoked	Satisfacto- ry Release	Average l Proba	
н			# of Youth	# of Youth	# of Youth	# of Youth	# of Youth	# of Youth	Months
		11-13	2	1	0	0	0	0	0
	Clay	14-15	2	1	1	0	2	1	12
	Citay	16	1	0	0	0	1	1	12
		18	0	0	0	0	0	1	34
		11-13	1	0	0	0	3	1	17
		14-15	1	1	1	0	2	2	26
	Fillmore	16	1	0	0	0	0	0	0
		17	0	0	0	0	1	2	37
		18	0	0	0	0	0	3	18
		10 & under	0	0	0	0	1	0	0
D1		11-13	8	3	0	0	4	2	6
	Gage	14-15	10	6	2	0	11	5	13
	Gage	16	11	3	4	0	9	10	8
		17	8	1	3	0	7	12	10
		18	0	0	0	0	1	15	8
		10 & Under	1	0	0	0	1	0	0
		11-13	6	3	1	0	7	1	8
	T G	14-15	3	1	1	0	3	9	11
	Jefferson	16	2	1	0	0	0	1	10
		17	1	0	0	0	0	1	6
		18	0	0	0	0	0	1	11

Nebraska Juvenile Justice System Statistical Annual Report: 2015

		Juv	enile Proba	tion Activity Coun		Age Group			
District	County	Cohort	Placed on Probation	Out-of- home Placement	Motions to Revoke	Probation Revoked	Satisfacto- ry Release	Average I Proba	
			# of Youth	# of Youth	# of Youth	# of Youth	# of Youth	# of Youth	Months
		11-13	1	0	0	0	1	1	5
		14-15	1	1	0	0	1	0	0
	Johnson	16	2	0	0	0	1	1	13
		17	0	0	0	0	0	1	11
		18	0	0	0	0	0	2	16
		11-13	0	0	0	0	1	1	7
		14-15	3	1	0	2	1	1	13
	Nemaha	16	1	0	0	0	0	2	11
		17	0	0	0	0	2	3	8
		18	0	0	0	0	0	5	14
		11-13	1	1	0	0	1	0	0
	Nuckolls	14-15	0	1	0	0	2	3	6
		17	0	0	0	0	0	2	14
		11-13	0	0	0	0	0	1	5
	Out of State	14-15	0	0	0	0	1	0	0
led		18	0	0	0	0	0	1	36
D1 Continued		14-15	0	1	0	0	0	0	0
Cor	Pawnee	16	1	0	0	0	1	0	0
DI		18	0	0	0	0	0	1	0
		11-13	0	0	0	0	1	0	0
		14-15	1	1	1	0	4	3	9
	Richardson	16	3	0	1	0	1	1	7
		17	5	1	1	0	4	0	0
		18	0	0	0	0	0	6	11
		11-13	2	6	2	0	5	0	0
		14-15	8	4	2	1	7	8	10
	Saline	16	6	2	3	0	4	5	10
		17	3	0	0	0	1	6	11
		18	0	0	0	0	0	3	13
		11-13	1	0	0	0	0	0	0
		14-15	2	1	0	0	1	0	0
	Thayer	16	0	0	0	0	0	1	8
		17	1	0	0	0	1	1	10
		18	0	0	0	0	0	1	6
				39					

			Juvenile Pr		ivity - Youth	by Gender			
				Cou	inty				
District	County	Cohort	Placed on Probation	Out-of- home Placement	Motions to Revoke	Probation Revoked	Satisfacto- ry Release	Average I Proba	
			# of Youth	# of Youth	# of Youth	# of Youth	# of Youth	# of Youth	Months
	Clay	Female	2	1	0	0	0	0	0
		Male	3	1	1	0	3	3	19
	Fillmore	Female	1	0	0	0	3	3	14
		Male	2	1	1	0	3	5	31
	Gage	Female	9	5	3	0	13	17	9
	Gage	Male	28	8	6	0	20	27	9
	Jefferson	Female	6	3	2	0	2	2	21
	Jenerson	Male	7	2	0	0	9	11	8
	Johnson	Male	4	1	0	0	3	5	12
	Nemaha	Female	0	0	0	0	2	4	12
DI	Incilialia	Male	4	1	0	2	2	8	11
	Nuckolls	Female	1	1	0	0	3	4	9
		Male	0	1	0	0	0	1	9
	Out of State	Female	0	0	0	0	0	1	5
		Male	0	0	0	0	1	1	36
	Pawnee	Female	1	1	0	0	1	1	0
	Dishandaran	Female	2	1	2	0	1	1	19
	Richardson	Male	7	1	1	0	9	9	9
	0.1	Female	5	3	1	1	5	7	12
	Saline	Male	14	9	6	0	12	15	10
	71	Female	1	0	0	0	1	1	6
	Thayer	Male	3	1	0	0	1	2	9

		J	uvenile Proł	oation Activ County	•	by Race			
District	County	Cohort	Placed on Probation	Out-of- home Placement	Motions to Revoke	Probation Revoked	Satisfacto- ry Release	Average l Proba	
			# of Youth	# of Youth	# of Youth	# of Youth	# of Youth	# of Youth	Months
	Clay	White	4	1	0	0	2	2	23
	Ciay	Other	1	1	1	0	1	1	12
	Fillmore	White	2	1	1	0	6	8	25
	Finnore	Fillmore	Other	1	0	0	0	0	0
		Am. Indian	0	0	0	0	1	1	9
		Asian/P. I.	1	0	1	0	0	0	0
	Gage	Black	1	0	0	0	1	1	19
		White	35	13	8	0	29	40	9
		Other	0	0	0	0	2	2	8
		White	9	5	1	0	11	12	10
		Other	4	0	1	0	0	1	7
_	Jefferson	Black	0	0	0	0	1	1	11
D1		White	4	1	0	0	2	4	13
	Nemaha	White	4	1	0	2	4	12	12
	Nuckolls	White	1	2	0	0	3	5	9
	Out of State	White	0	0	0	0	1	2	21
	Pawnee	White	1	1	0	0	1	1	0
	Richardson	White	9	2	3	0	10	10	10
		Am. Indian	0	0	0	0	1	1	9
		Black	3	1	1	1	0	1	9
	Saline	White	7	7	2	0	7	9	11
		Other	9	4	4	0	9	11	11
		White	3	1	0	0	2	3	8
	Thayer	Other	1	0	0	0	0	0	0

		Juven	ile Probatio	n Activity - County	Youth by E	thnicity			
District	County	Cohort	Placed on Probation	Out-of- home Placement	Motions to Revoke	Probation Revoked	Satisfactory Release	Average L Probat	U
Ι			# of Youth	# of Youth	# of Youth	# of Youth	# of Youth	# of Youth	Months
	Clay	Hispanic Origin	1	1	1	0	1	1	12
	Clay	Non-Hispanic	4	1	0	0	2	2	23
	Fillmore	Hispanic Origin	1	0	0	0	0	0	0
	Fillmore	Non-Hispanic	2	1	1	0	6	8	25
	Gage	Hispanic Origin	1	1	0	0	2	2	8
	Gage	Non-Hispanic	36	12	9	0	31	42	9
	Jefferson	Hispanic Origin	2	0	0	0	0	1	7
	Jefferson	Non-Hispanic	11	5	2	0	11	12	10
D1	Johnson	Non-Hispanic	4	1	0	0	3	5	12
	Nemaha	Non-Hispanic	4	1	0	2	4	12	12
	Nuckolls	Non-Hispanic	1	2	0	0	3	5	9
	Out of State	Non-Hispanic	0	0	0	0	1	2	21
	Pawnee	Non-Hispanic	1	1	0	0	1	1	0
	Richardson	Non-Hispanic	9	2	3	0	10	10	10
	Saline	Hispanic Origin	10	4	4	0	11	13	11
	Saline	Non-Hispanic	9	8	3	1	6	9	9
	Thayer	Non-Hispanic	4	1	0	0	2	3	8

## Part (e) Juveniles With Access to Counsel

*Nebraska Revised Statute 24-1007 (e) juveniles with and without access to counsel in juvenile and adult court, both appointed and retained.* 

The Juveniles with Access to Counsel table displays the percent of juveniles represented by an attorney in criminal cases from county court and district court and juvenile cases from county court and separate juvenile court. Data includes new cases filed and cases transfered from one county to another during calendar year 2015. Cases filed in 2015 may not have reached the sentencing/adjudication stage of proceedings.

				Juveniles W	/ith Access District	to Counsel				
				Criminal C	Court Cases			Juvenile C	ourt Cases	
District	Demo- graphic	Cohort	Total Criminal Court Cases	# Without Counsel	# With Counsel	% With Counsel	Total Juvenile Court Cases	# Without Counsel	# With Counsel	% With Counsel
		10 & under	0	0	0	0%	4	3	1	25%
		11-13	0	0	0	0%	42	26	16	38%
	Age Group	14-15	1	1	0	0%	97	68	29	30%
		16	12	9	3	25%	91	59	32	35%
		17	37	27	10	27%	91	54	37	41%
		Female	10	10	0	0%	97	72	25	26%
D1	Gender	Male	31	23	8	26%	210	125	85	40%
		Unknown	9	4	5	56%	18	13	5	28%
		Am. Indian	0	0	0	0%	1	1	0	0%
	D (D.1	Black	0	0	0	0%	9	6	3	33%
	Race/Eth- nicity	Hispanic	7	4	3	43%	34	22	12	35%
	menty	White	24	22	2	8%	64	40	24	38%
		Unknown	19	11	8	42%	217	141	76	35%
	District Tot	al	50	37	13	26%	315	203	112	36%

					County Court Cases			Juvenile Co	urt Cases	
District	County	Cohort	Total Cases	# Without Counsel	# With Counsel	% With Counsel	Total Cases	# Without Counsel	# With Counsel	% With Counsel
	Fillmore	17	1	0	1	100%	0	0	0	0%
		11-13	0	0	0	0%	19	11	8	42%
	Gage	14-15	0	0	0	0%	44	30	14	32%
	Gage	16	4	1	3	75%	28	17	11	39%
		17	5	4	1	20%	44	26	18	41%
		10 & under	0	0	0	0%	1	0	1	100%
		11-13	0	0	0	0%	13	9	4	31%
	Jefferson	14-15	0	0	0	0%	14	12	2	14%
		16	1	1	0	0%	12	8	4	33%
		17	9	6	3	33%	18	9	9	50%
		11-13	0	0	0	0%	1	0	1	100%
	<b>T</b> 1	14-15	0	0	0	0%	4	3	1	25%
	Johnson	16	0	0	0	0%	4	3	1	25%
		17	1	1	0	0%	1	1	0	0%
		14-15	0	0	0	0%	2	2	0	0%
	Nemaha	16	2	2	0	0%	3	0	3	100%
DI		17	4	4	0	0%	2	2	0	0%
D1		11-13	0	0	0	0%	1	1	0	0%
	Pawnee	16	1	1	0	0%	3	3	0	0%
		10 & under	0	0	0	0%	1	1	0	0%
	Richard-	14-15	1	1	0	0%	5	5	0	0%
	son	16	0	0	0	0%	6	6	0	0%
		17	2	2	0	0%	5	2	3	60%
		10 & under	0	0	0	0%	1	1	0	0%
		11-13	0	0	0	0%	5	2	3	60%
	Saline	14-15	0	0	0	0%	20	10	10	50%
		16	4	4	0	0%	29	16	13	45%
		17	14	9	5	36%	16	11	5	31%
		10 & under	0	0	0	0%	1	1	0	0%
		11-13	0	0	0	0%	3	3	0	0%
	Thayer	14-15	0	0	0	0%	8	6	2	25%
		16	0	0	0	0%	6	6	0	0%
		17	1	1	0	0%	5	3	2	40%

			Juvenil	es With Acc	ess to Cour County	nsel by Geno	ler			
					Court Cases			Juvenile Co	urt Cases	
District	County	Cohort	Total Cases	# Without Counsel	# With Counsel	% With Counsel	Total Cases	# Without Counsel	# With Counsel	% With Counsel
	Fillmore	Unknown	1	0	1	100%	0	0	0	0%
-		Female	0	0	0	0%	53	38	15	28%
	Gage	Male	4	3	1	25%	82	46	36	44%
		Unknown	5	2	3	60%	0	0	0	0%
-		Female	1	1	0	0%	14	10	4	29%
	Jefferson	Male	6	4	2	33%	38	24	14	37%
		Unknown	3	2	1	33%	6	4	2	33%
	Talan an	Male	1	1	0	0%	8	6	2	25%
	Johnson	Unknown	0	0	0	0%	2	1	1	50%
-	NT 1	Female	1	1	0	0%	2	2	0	0%
D1	Nemaha	Male	5	5	0	0%	5	2	3	60%
	D	Female	1	1	0	0%	1	1	0	0%
	Pawnee	Male	0	0	0	0%	3	3	0	0%
-	D: 1 1	Female	2	2	0	0%	2	0	2	100%
	Richardson	Male	1	1	0	0%	15	14	1	7%
-		Female	5	5	0	0%	19	15	4	21%
	Saline	Male	13	8	5	38%	51	24	27	53%
		Unknown	0	0	0	0%	1	1	0	0%
-		Female	0	0	0	0%	6	6	0	0%
	Thayer	Male	1	1	0	0%	8	6	2	25%
		Unknown	0	0	0	0%	9	7	2	22%

			Juveniles V		to Counsel County	by Race/Eth	nnicity			
				Criminal C	Court Cases			Juvenile Co	urt Cases	
District	County	Cohort	Total Cases	# Without Counsel	# With Counsel	% With Counsel	Total Cases	# Without Counsel	# With Counsel	% With Counsel
	Fillmore	Unknown	1	0	1	100%	0	0	0	0%
		Black	0	0	0	0%	3	0	3	100%
	Cara	Hispanic	0	0	0	0%	2	1	1	50%
	Gage	White	4	3	1	25%	3	1	2	67%
		Unknown	5	2	3	60%	127	82	45	35%
	Jefferson	White	2	1	1	50%	15	11	4	27%
	Jenerson	Unknown	8	6	2	25%	43	27	16	37%
		Hispanic	0	0	0	0%	1	1	0	0%
	Johnson	White	1	1	0	0%	6	5	1	17%
		Unknown	0	0	0	0%	3	1	2	67%
	NT 1	White	5	5	0	0%	6	3	3	50%
D1	Nemaha	Unknown	1	1	0	0%	1	1	0	0%
DI	D	White	1	1	0	0%	1	1	0	0%
	Pawnee	Unknown	0	0	0	0%	3	3	0	0%
	D. 1 1	White	3	3	0	0%	10	9	1	10%
	Richardson	Unknown	0	0	0	0%	7	5	2	29%
		Am. Indian	0	0	0	0%	1	1	0	0%
		Black	0	0	0	0%	6	6	0	0%
	Saline	Hispanic	7	4	3	43%	31	20	11	35%
		White	7	7	0	0%	21	8	13	62%
		Unknown	4	2	2	50%	12	5	7	58%
	71	White	1	1	0	0%	2	2	0	0%
	Thayer	Unknown	0	0	0	0%	21	17	4	19%

### Part (a) Adjudication of Juvenile Petitions

*Nebraska Revised Statute 24-1007 (a) Juveniles prosecuted in juvenile court under subdivision (1), (2), (3), or (4) of section 43-247, including the total number of filings and adjudications.* 

The Juvenile Petitions and Adjudications tables report the number of new juvenile cases and corresponding percent of adjudications by case type and demographic for cases filed in 2015. The data consists of both county court and separate juvenile court cases. Cases with multiple charges, pleas or findings are counted once per case. Supplemental petitions are not included in this data set. Cases filed in November or December of 2015 may not have reached the adjudication stage of proceedings.

			Num	ber of Ju	venile Ca	ases and Distri	Adjudica ct	ation by	Case Typ	e			
	Demo-	Tr	affic Offe	nse	St	atus Offer	ıse	М	isdemean	or		Felony	
District	graphic	# Cases	# Admit	% Admit	# Cases	# Admit	% Admit	# Cases	# Admit	% Admit	# Cases	# Admit	% Admit
	10 & under	0	0	0%	0	0	0%	1	0	0%	0	0	0%
	11-13	0	0	0%	5	0	0%	21	10	48%	4	0	0%
	14-15	1	1	100%	15	7	47%	98	54	55%	20	11	55%
	16	2	0	0%	24	15	63%	124	91	73%	26	19	73%
	17	0	0	0%	15	7	47%	123	74	60%	13	11	85%
	Female	1	0	0%	27	10	37%	117	76	65%	11	6	55%
	Male	2	1	50%	30	18	60%	242	149	62%	51	34	67%
D2	Unknown	0	0	0%	2	1	50%	8	4	50%	1	1	100%
	Am. Indian	0	0	0%	2	1	50%	3	2	67%	0	0	0%
	Asian/P. I.	0	0	0%	0	0	0%	1	1	100%	0	0	0%
	Black	0	0	0%	3	3	100%	33	17	52%	6	4	67%
	Hispanic	0	0	0%	1	0	0%	3	3	100%	0	0	0%
	White	3	1	33%	19	8	42%	216	148	69%	36	21	58%
	Other	0	0	0%	0	0	0%	19	10	53%	1	1	100%
	Unknown	0	0	0%	34	17	50%	92	48	52%	20	15	75%
Disti	rict Total	3	1	33%	59	29	49%	367	229	62%	63	41	65%

			Juven	ile Case	s and A		•	Case Typ	e and A	ge Grou	p			
	1					C	ounty							
ict		1 00	Tra	affic Offe	nse	Status Offense			M	isdemear	nor	Felony		
District	County	Age Group	# Cases	# Admit	% Admit	# Cases	# Admit	% Admit	# Cases	# Admit	% Admit	# Cases	# Admit	% Admit
		10 & under	0	0	0%	0	0	0%	1	0	0%	0	0	0%
		11-13	0	0	0%	4	0	0%	7	5	71%	1	0	0%
	Cass	14-15	0	0	0%	2	1	50%	14	6	43%	4	2	50%
		16	0	0	0%	6	5	83%	13	12	92%	4	3	75%
		17	0	0	0%	3	2	67%	21	12	57%	3	3	100%
Da		11-13	0	0	0%	1	0	0%	3	0	0%	0	0	0%
D2	Oter	14-15	0	0	0%	4	1	25%	11	1	9%	3	3	100%
	Otoe	16	0	0	0%	4	1	25%	15	9	60%	3	2	67%
		17	0	0	0%	5	1	20%	14	6	43%	3	2	67%
		11-13	0	0	0%	0	0	0%	11	5	45%	3	0	0%
	Sarrow	14-15	1	1	100%	9	5	56%	73	47	64%	13	6	46%
	Sarpy	16	2	0	0%	14	9	64%	96	70	73%	19	14	74%
		17	0	0	0%	7	4	57%	88	56	64%	7	6	86%

	Juvenile Cases and Adjudication by Case Type and Gender County													
ct			Tra	affic Offer	nse		itus Offei	ıse	Mi	isdemear	or		Felony	
District	County	Gender	# Cases	# Admit	% Admit	# Cases	# Admit	% Admit	# Cases	# Admit	% Admit	# Cases	# Admit	% Admit
		Female	0	0	0%	7	3	43%	20	14	70%	1	1	100%
	Cass	Male	0	0	0%	8	5	63%	35	21	60%	10	6	60%
		Unknown	0	0	0%	0	0	0%	1	0	0%	1	1	100%
		Female	0	0	0%	6	1	17%	16	8	50%	1	1	100%
D2	Otoe	Male	0	0	0%	6	1	17%	22	6	27%	8	6	75%
		Unknown	0	0	0%	2	1	50%	5	2	40%	0	0	0%
		Female	1	0	0%	14	6	43%	81	54	67%	9	4	44%
	Sarpy	Male	2	1	50%	16	12	75%	185	122	66%	33	22	67%
		Unknown	0	0	0%	0	0	0%	2	2	100%	0	0	0%

	Juvenile Cases and Adjudication by Case Type and Race/Ethnicity County													
ict			Tra	affic Offe	nse	Sta	tus Offer	nse	M	isdemear	nor	Felony		
District	County	Race	# Cases	# Admit	% Admit									
		Black	0	0	0%	0	0	0%	1	1	100%	0	0	0%
	Cass	Hispanic	0	0	0%	1	0	0%	2	2	100%	0	0	0%
	Cass	White	0	0	0%	6	4	67%	26	18	69%	7	5	71%
		Unknown	0	0	0%	8	4	50%	27	14	52%	5	3	60%
	Otoe	White	0	0	0%	0	0	0%	7	5	71%	0	0	0%
	Otoe	Unknown	0	0	0%	14	3	21%	36	11	31%	9	7	78%
D2		Am. Indian	0	0	0%	2	1	50%	3	2	67%	0	0	0%
		Asian/P. I.	0	0	0%	0	0	0%	1	1	100%	0	0	0%
	0	Black	0	0	0%	3	3	100%	32	16	50%	6	4	67%
	Sarpy	Hispanic	0	0	0%	0	0	0%	1	1	100%	0	0	0%
		White	3	1	33%	13	4	31%	183	125	68%	29	16	55%
		Other	0	0	0%	0	0	0%	19	10	53%	1	1	100%
		Unknown	0	0	0%	12	10	83%	29	23	79%	6	5	83%

# Part (b) Juveniles Prosecuted in Adult Criminal Court - Case Type

Nebraska Revised Statute 24-1007 (b) Juveniles prosecuted in adult criminal court for felonies, misdemeanors, and traffic offenses. The information shall include juveniles sentenced to terms in adult jails and prisons and juveniles placed on adult probation.

Juveniles Prosecuted in Adult Criminal Court tables consist of criminal and traffic cases in county court and criminal cases in district court that reached the point of sentencing in 2015. Cases with multiple charges are counted once per case and reported as the most severe offense. Cases for juveniles ages 13 and below must be filed and stay in juvenile court; however, judges have the authority to allow these cases in criminal court. Therefore, only juveniles ages 14 through 17 at the time of the offense appear in adult criminal court data, with rare exceptions.

		Juve	niles Pros	secuted in Adult by Case Type District		al Court							
			A	All Cases	Ti	raffic	Misde	emeanor	Fe	elony			
District	Demographic	Cohort	#	% of Total*	#	% of Cohort	#	% of Cohort	#	% of Cohort			
	Age Group     16     2     12%     0     0%     0     0%     2     20%												
Age Group     17     15     88%     0     0%     7     100%     8     80%													
		Female	1	6%	0	0%	1	14%	0	0%			
	Gender	Male	15	94%	0	0%	6	86%	9	100%			
D2		Unknown	1		0		0		1				
		Black	2	13%	0	0%	1	14%	1	11%			
	D / Eth : .: t	White	12	75%	0	0%	4	57%	8	89%			
	Race/Ethnicity	Other	2	13%	0	0%	2	29%	0	0%			
		Unknown	1		0		0		1				
Dis	strict Total		17	100%	0	100%	7	100%	10	100%			

\*Percent of total cases is calculated using the valid percent within the demographic (cases with unknown gender or unknown race/ethnicity are not included).

	Juveniles Prose	cuted in Adu	lt Criminal Co County	ourt by Case T	ype and Age Gi	coup								
rict	All Cases Traffic Misdemeanor Felony   Image: County Cohort # Cases # Cases # Cases													
Dist	County Cohort # Cases # Cases # Cases													
	Casa	16	1	0	0	1								
	Cass	17	1	0	1	0								
D2	Otoe	17	1	0	0	1								
	Commer	16	1	0	0	1								
	Sarpy	17	13	0	6	7								

	Juveniles P	rosecuted in A	dult Criminal C County	Court by Case T	ype and Gender							
Kine County All Cases Traffic Misdemeanor Felony   # Cases # Cases # Cases # Cases # Cases												
Dist	County Cohort # Cases # Cases # Cases											
	Cass	Male	2	0	1	1						
D2	Otoe	Unknown	1	0	0	1						
02	D2 Female 1 0 1 0											
	Sarpy	Male	13	0	5	8						

	Juveniles Prose	ecuted in Adult	Criminal Cour County	t by Case Type	and Race/Ethnic	city
rict			All Cases	Traffic	Misdemeanor	Felony
District	County	Cohort	# Cases	# Cases	# Cases	# Cases
	Cass	White	2	0	1	1
	Otoe	Unknown	1	0	0	1
D2		Black	2	0	1	1
	Sarpy	White	10	0	3	7
		Other	2	0	2	0

### Part (b) Juveniles Prosecuted in Adult Criminal Court - Sentence

Nebraska Revised Statute 24-1007 (b) Juveniles prosecuted in adult criminal court for felonies, misdemeanors, and traffic offenses. The information shall include juveniles sentenced to terms in adult jails and prisons and juveniles placed on adult probation.

Juveniles Prosecuted in Adult Criminal Court tables include criminal and traffic cases in county court and criminal cases in district court that reached the point of sentencing in 2015. If multiple sentencing types occur within a case (ex. probation/jail), all sentencing types are included.

	Juveniles Prosecuted in Adult Criminal Court by Sentence District													
			Α	All Cases	Pro	bation		Jail	Р	rison				
District	Demographic	Cohort	#	% of Total*	#	% of Cohort	#	% of Cohort	#	% of Cohort				
	Age Group     16     2     11%     0     0%     0     0%     2     100%													
Age Group     17     16     89%     8     50%     4     25%														
		Female	1	6%	1	100%	0	0%	0	0%				
	Gender	Male	16	94%	7	44%	4	25%	5	31%				
D2		Unknown	1		0	0%	0	0%	1	100%				
		Black	2	12%	1	50%	0	0%	1	50%				
	D (D(1 · · ·	White	13	76%	5	38%	4	31%	4	31%				
	Race/Ethnicity	Other	2	12%	2	100%	0	0%	0	0%				
		Unknown	1		0	0%	0	0%	1	100%				
	District Total		18	100%	0	0%	0	0%	0	0%				

\*Percent of total cases is calculated using the valid percent within demographic(cases with unknown gender or unknown race/ethnicity are not included).

	Juveniles Prosecuted in Adult Criminal Court by Sentence and Age Group County												
District	District County Cohort All Cases Probation Jail Prison												
District	County	Collort	# Cases	# Cases	# Cases	# Cases							
	Cass	16	1	0	0	1							
	Cass	17	1	1	0	0							
D2	Otoe	17	1	0	0	1							
	Commu	16	1	0	0	1							
	Sarpy	17	14	7	4	3							

	Juveniles Prosecuted in Adult Criminal Court by Sentence and Gender County												
District County Cohort All Cases Probation Jail Prison													
District	District County Cohort # Cases # Cases # Cases # Cases												
	Cass	Male	2	1	0	1							
Da	Otoe	Unknown	1	0	0	1							
DZ	D2 Female 1 1 0 0												
	Sarpy	Male	14	6	4	4							

	Juveniles Prosecuted in Adult Criminal Court by Sentence and Race/Ethnicity County												
District County Cohort All Cases Probation Jail Prison													
District	rict County Cohort # Cases # Cases # Cases # Cases												
	Cass White 2 1 0 1												
	Otoe	Unknown	1	0	0	1							
D2		Black	2	1	0	1							
	Sarpy     White     11     4     4     3												
		Other	2	2	0	0							

### Part (c) Motions to Transfer Courts and Transfers

Nebraska Revised Statute 24-1007 (c) The number of motions to transfer and the number of cases transferred to adult court from juvenile court and from adult criminal court to juvenile court.

The data for Motions to Transfer Cases and Cases Transferred consists of county court and district court adult criminal cases and county court and separate juvenile court juvenile cases within the same county. Motions to transfer cases and cases transferred that were entered in 2015 were included in the file. Cases may have been filed previously and transferred in 2015. There can be multiple motions to transfer a case and all are reported; transfers occur once per case.

			Motion	ns to Transfe D	er Courts an Pistrict	nd Transfers						
					Court to Court			Adult Court to Juvenile Court				
District	Demographic	Cohort	Motion to	o Transfer	Trans	sferred	Motion to	o Transfer	Trans	ferred		
			#	%	#	%	#	%	#	%		
		14-15	0	0%	0	0%	1	17%	1	11%		
	Age Group	16	0	0%	0	0%	2	33%	1	11%		
		17	3	100%	0	0%	3	50%	7	78%		
		Female	0	0%	0	0%	0	0%	2	22%		
D2	Gender	Male	3	100%	0	0%	5	100%	7	78%		
		Unknown	0		0		1		0			
		Black	2	100%	0	0%	0	0%	0	0%		
	Race/Ethnicity	White	0	0%	0	0%	5	100%	9	100%		
		Unknown	1		0		1		0			
	District Total     3     100%     0     100%     6     100%     9     100%											

	Motions to Transfer Courts and Transfers by Age Group County										
Juvenile Court to Adult Court to Juvenile Co											
District	County	Cohort	Motion to Transfer	Transferred	Motion to Transfer	Transferred					
	Otoe	17	1	0	1	1					
Da		16	0	0	2	1					
D2	Sarpy	14-15	0	0	1	1					
		17	2	0	2	6					

	Motions to Transfer Courts and Transfers by Gender County											
			Juvenile Court	to Adult Court	Adult Court to	Juvenile Court						
District	County	Cohort	Motion to Transfer	Transferred	Motion to Transfer	Transferred						
		Unknown	0	0	1	0						
	Otoe	Female	0	0	0	1						
D2		Male	1	0	0	0						
	Sarpy	Male	2	0	5	7						
	Sarpy Female		0	0	0	1						

	Motions to Transfer Courts and Transfers by Race/Ethnicity County											
			Juvenile Court	to Adult Court	Adult Court to	Juvenile Court						
District	County	Cohort	Motion to Transfer	Transferred	Motion to Transfer	Transferred						
	Otoe	White	0	0	0	1						
Da		Unknown	1 0		1	0						
D2 —	C	Black	2	0	0	0						
	Sarpy	White	0	0	5	8						

#### Part (d) Probation - Cases

Nebraska Revised Statute 24-1007 (d) Juveniles placed on juvenile probation, the number of juveniles on probation in out-of-home care, the number of juveniles completing probation, the number of motions to revoke probation and probation revocations, and the average length of time on probation.

Juvenile Probation Activity - <u>Cases</u> tables consist of juvenile probation cases in county court and separate juvenile court that had the following activities during the year: placed on probation, out-of-home placement, motions to revoke, probation revoked, or satisfactory release. Probation cases may have multiple motions to revoke probation and multiple probation revocations. Cases may have been ordered to probation in previous years. All probation types are included.

				Ju	venile Prol	oation Acti District	ivity - Case	es				
Dis-	Demo-	Cohort	Place Prob	ed on ation		f-home ment		ons to 70ke		ation oked		actory ease
trict	graphic	Conort	# of Cases	% of Total*	# of Cases	% of Total*	# of Cases	% of Total*	# of Cases	% of Total*	# of Cases	% of Total*
		11-13	14	5%	3	9%	14	11%	0	0%	13	7%
	Age	14-15	80	29%	15	43%	49	40%	0	0%	67	36%
	Group	16	101	37%	9	26%	30	25%	0	0%	62	33%
		17	79	29%	8	23%	29	24%	6	100%	44	24%
	Gender	Female	82	31%	11	34%	31	27%	0	0%	56	32%
		Male	182	69%	21	66%	82	73%	6	0%	117	68%
Da		Unknown	10		3		9		0		13	
D2		Am. Indian	2	1%	0	0%	0	0%	0	0%	1	1%
		Asian/P. I.	1	0%	0	0%	0	0%	0	0%	1	1%
		Black	19	9%	1	4%	8	9%	0	0%	14	10%
	Race/ Ethicity	Hispanic	5	2%	1	4%	4	4%	4	67%	1	1%
	Euncity	White	173	84%	22	88%	76	85%	2	33%	126	86%
		Other	6	3%	1	4%	1	1%	0	0%	4	3%
		Unknown	68		10		33		0		39	
	District	Total	274	100%	35	100%	122	100%	6	100%	186	100%

\*Percent of total cases is calculated using the valid percent (cases with unknown gender or unknown race/ethnicity are not included).

	Juvenile Probation Activity - Cases by Age Group County											
District	DistrictCountyAge GroupPlaced on ProbationOut-of-home PlacementMotions to RevokeProbationSatisfactory Release											
		11-13	7	3	2	0	4					
	Casa	14-15	10	3	0	0	7					
	Cass	16	21	3	3	0	7					
		17	14	2	1	0	6					
		11-13	1	0	4	0	0					
Da		14-15	5	1	5	0	6					
D2	Otoe	16	11	1	5	0	10					
		17	9	1	1	0	5					
		11-13	6	0	8	0	9					
	C	14-15	65	11	44	0	54					
	Sarpy	16	69	5	22	0	45					
	-	17	56	5	27	6	33					

	Juvenile Probation Activity - Cases by Gender County											
District	DistrictCountyGenderPlaced on ProbationOut-of-home PlacementMotions to RevokeProbationSatisfactory Release											
		Female	16	3	2	0	5					
	Cass	Male	32	6	4	0	19					
		Unknown	4	2	0	0	0					
		Female	10	1	1	0	3					
D2	Otoe	Male	12	1	5	0	6					
		Unknown	4	1	9	0	12					
		Female	56	7	28	0	48					
	Sarpy	Male	138	14	73	6	92					
		Unknown	2	0	0	0	1					

	Juvenile Probation Activity - Cases by Race/Ethnicity County											
District	County	Gender	Placed on Probation	Out-of-home Placement	Motions to Revoke	Probation Revoked	Satisfactory Release					
	Cass	Hispanic	3	0	0	0	1					
		White	42	8	6	0	22					
		Unknown	7	3	0	0	1					
		Hispanic	1	0	0	0	0					
	Otoe	White	5	0	3	0	5					
		Unknown	20	3	12	0	16					
D2		Am. Indian	2	0	0	0	1					
		Asian/P. I.	1	0	0	0	1					
		Black	19	1	8	0	14					
	Sarpy	Hispanic	1	1	4	4	0					
		White	126	14	67	2	99					
	-	Other	6	1	1	0	4					
		Unknown	41	4	21	0	22					

### Part (d) Probation - Youth

Nebraska Revised Statute 24-1007 (d) Juveniles placed on juvenile probation, the number of juveniles on probation in out-of-home care, the number of juveniles completing probation, the number of motions to revoke probation and probation revocations, and the average length of time on probation.

The Juvenile Probation Activity - <u>Youth</u> data is provided from the Office of Probation's case management system, Nebraska Probation Application for Community Safety (NPACS). The table reports the number and percent of youth with various activity during the year. Youth are counted once in each category, regardless of the number of out-of-home placements, motions to revoke, or cases they may have in the court system. Age groups report age at the time of arrest, with the exception of the average length of probation, which reports age at the time of exit from probation.

					Juvenile	e Probati Di	on Activ strict	vity - You	ıth					
District	Demo-	Cohort	Place Prob		Out-of Place	-home ment		ons to roke	Prob Revo			actory ease	0	e Length bation*
Dist	graphic	Conort	# of Youth	% of Total	# of Youth	% of Total	# of Youth	% of Total	# of Youth	% of Total	# of Youth	% of Total	# of Youth	Months
		11-13	11	4%	34	26%	9	13%	1	50%	17	8%	2	8
		14-15	73	29%	54	42%	28	40%	0	0%	77	38%	30	9
	Age Group	16	99	39%	29	22%	23	33%	1	50%	65	32%	46	8
		17	72	28%	12	9%	10	14%	0	0%	44	22%	86	8
		18	0	0%	0	0%	0	0%	0	0%	0	0%	84	10
	Gender	Female	89	35%	41	32%	25	36%	0	0%	64	32%	75	7
5	Gender	Male	166	65%	88	68%	45	64%	2	100%	139	68%	173	10
D2		Am. Indian	2	1%	3	2%	0	0%	0	0%	1	0%	4	13
	D	Black	12	5%	16	12%	8	11%	1	50%	14	7%	19	13
	Race	White	194	76%	97	75%	50	71%	1	50%	158	78%	187	9
		Other	47	18%	13	10%	12	17%	0	0%	30	15%	38	8
	Ethnisit	Hispanic Origin	44	17%	15	12%	9	13%	0	0%	26	13%	32	10
	Ethnicity	Non-His- panic	211	83%	114	88%	61	87%	2	100%	177	87%	216	9
Dis	trict Totals		255	100%	129	100%	70	100%	2	100%	203	100%	248	9

\*Probation is terminated at 19 years of age. The age group for 18 year olds average length of probation includes 18 and 19 year olds.

Youth Level of Service/Case Management Inventory (YLS/CMI) is an assessment tool used to determine the level of risk and appropriate placement for youth on probation. The following table shows the classification results of youth upon entry and exit from probation.

Classification based on Youth Level of Service/ Case Management Inventory Level									
District	Dish Catagory	Initial Cla	ssification	Final Clas	ssification				
District	Risk Category	#	%	#	%				
	Juvenile Community-Based Intervention (high risk)	86	34%	84	34%				
D2	Juvenile Community-Based Resource (low risk)	161	63%	158	64%				
	Other*	8	3%	6	2%				
Total Youth	· ·	255	100%	248	100%				

\*No YLS/CMI assessment completed prior to termination of probation due to a brief probation term or successful completion of pre-adjudicated services.

As a part of the Interstate Compact on the Placement of Children (ICPC), Nebraska monitors youth from out of state. These are notated in county tables as "out of state."

		Juv	renile Proba	tion Activity Coun		Age Group			
District	County	Cohort	Placed on Probation	Out-of- home Placement	Motions to Revoke	Probation Revoked	Satisfacto- ry Release	Average I Proba	
Ι			# of Youth	# of Youth	# of Youth	# of Youth	# of Youth	# of Youth	Months
	-	11-13	6	9	1	0	6	2	8
		14-15	12	6	0	0	8	4	8
	Cass	16	16	11	2	1	9	6	9
		17	14	4	1	0	7	9	6
		18	0	0	0	0	0	13	12
	Otoe	11-13	1	4	2	0	0	0	0
		14-15	5	5	2	0	9	3	7
		16	8	4	2	0	4	1	6
		17	5	0	0	0	3	8	15
D2		18	0	0	0	0	0	8	11
		11-13	1	1	0	0	0	0	0
		16	1	0	0	0	1	0	0
	Out of State	17	0	0	0	0	1	1	6
		18	0	0	0	0	0	1	17
		11-13	3	20	6	1	11	0	0
		14-15	56	43	26	0	60	23	9
	Sarpy	16	74	14	19	0	51	39	8
		17	53	8	9	0	33	68	8
		18	0	0	0	0	0	62	10
59 Nebraska Juvenile Justice System Statistical Annual Report: 2015									

# Juvenile Probation Activity - Youth by Gender County

County												
District	County	Cohort	Placed on Probation	Out-of- home Placement	Motions to Revoke	Probation Revoked	Satisfacto- ry Release	Average I Proba	U			
I			# of Youth	# of Youth	# of Youth	# of Youth	# of Youth	# of Youth	Months			
	Cass	Female	17	8	1	0	9	10	8			
		Male	31	22	3	1	21	24	9			
	Otoe	Female	9	2	1	0	2	4	8			
5		Male	10	11	5	0	14	16	12			
D2		Female	1	1	0	0	0	0	0			
	Out of State	Male	1	0	0	0	2	2	12			
	C a mare	Female	62	30	23	0	53	61	7			
	Sarpy	Male	124	55	37	1	102	131	9			

	Juvenile Probation Activity - Youth by Race											
				County	7							
District	County	Cohort	Placed on Probation	Out-of- home Placement	Motions to Revoke	Probation Revoked	Satisfacto- ry Release	Average I Proba	U			
			# of Youth	# of Youth	# of Youth	# of Youth	# of Youth	# of Youth	Months			
	Cass	White	47	28	4	1	29	33	9			
		Other	1	2	0	0	1	1	5			
	Otoe	White	17	12	6	0	16	20	12			
		Other	2	1	0	0	0	0	0			
D2	Out of State	White	2	1	0	0	2	2	12			
		Am. Indian	2	3	0	0	1	4	13			
	Commer	Black	12	16	8	1	14	19	13			
	Sarpy	White	128	56	40	0	111	132	8			
		Other	44	10	12	0	29	37	8			

		Juven	ile Probatio	n Activity - County	Youth by E	thnicity			
District	County	Cohort	Placed on Probation	Out-of- home Placement	Motions to Revoke	Probation Revoked	Satisfactory Release	Average L Probat	e
П			# of Youth	# of Youth	# of Youth	# of Youth	# of Youth	# of Youth	Months
	Cass	Hispanic Origin	2	2	0	0	1	1	5
	Cass	Non-Hispanic	46	28	4	1	29	33	9
	Otoe	Hispanic Origin	2	2	1	0	0	0	0
D2	Otoe	Non-Hispanic	17	11	5	0	16	20	12
	Out of State	Hispanic Origin	1	0	0	0	1	1	6
	Out of State	Non-Hispanic	1	1	0	0	1	1	17
	24	30	10						
	Sarpy	Non-Hispanic	147	74	52	1	131	162	8
				60					

Nebraska Juvenile Justice System Statistical Annual Report: 2015

### Part (e) Juveniles With Access to Counsel

*Nebraska Revised Statute 24-1007 (e) juveniles with and without access to counsel in juvenile and adult court, both appointed and retained.* 

The Juveniles with Access to Counsel table displays the percent of juveniles represented by an attorney in criminal cases from county court and district court and juvenile cases from county court and separate juvenile court. Data includes new cases filed and cases transfered from one county to another during calendar year 2015. Cases filed in 2015 may not have reached the sentencing/adjudication stage of proceedings.

				Juveniles W	Vith Access District	to Counsel				
				Criminal C	Court Cases			Juvenile C	Court Cases	
District	Demo- graphic	Cohort	Total Criminal Court Cases	# Without Counsel	# With Counsel	% With Counsel	Total Juvenile Court Cases	# Without Counsel	# With Counsel	% With Counsel
		10 & under	0	0	0	0%	2	1	1	50%
		11-13	0	0	0	0%	43	12	31	72%
	Age Group	14-15	11	7	4	36%	187	16	171	91%
		16	36	25	11	31%	214	25	189	88%
		17	114	73	41	36%	205	22	183	89%
		Female	37	29	8	22%	212	28	184	87%
	Gender	Male	119	73	46	39%	428	46	382	89%
D2		Unknown	5	3	2	40%	11	2	9	82%
		Am. Indian	0	0	0	0%	5	0	5	100%
		Asian/P. I.	1	1	0	0%	2	0	2	100%
	D (D.1	Black	14	10	4	29%	59	3	56	95%
	Race/Eth-Hispanic		6	5	1	17%	4	3	1	25%
	nicity	White	129	83	46	36%	367	21	346	94%
		Other	5	3	2	40%	28	0	28	100%
		Unknown	6	3	3	50%	186	49	137	74%
	District Tot	al	161	105	56	35%	651	76	575	88%

			Juveniles		ss to Counse County	el by Age G	roup			
					Court Cases			Juvenile Co	urt Cases	
District	County	Cohort	Total Cases	# Without Counsel	# With Counsel	% With Counsel	Total Cases	# Without Counsel	# With Counsel	% With Counsel
		10 & under	0	0	0	0%	2	1	1	50%
		11-13	0	0	0	0%	14	9	5	36%
	Cass	14-15	0	0	0	0%	21	10	11	52%
		16	0	0	0	0%	27	10	17	63%
		17	4	3	1	25%	41	12	29	71%
		11-13	0	0	0	0%	4	3	1	25%
D2	Otoe	14-15	0	0	0	0%	20	5	15	75%
	Otoe	16	3	2	1	33%	22	10	12	55%
		17	15	12	3	20%	22	8	14	64%
		11-13	0	0	0	0%	25	0	25	100%
	Compy	14-15	11	7	4	36%	146	1	145	99%
	Sarpy	16	33	23	10	30%	165	5	160	97%
		17	95	58	37	39%	142	2	140	99%

			Juvenil		cess to Coun County	isel by Geno	der			
				Criminal (	Court Cases			Juvenile Co	urt Cases	
District	County	Cohort	Total Cases	# Without Counsel	# With Counsel	% With Counsel	Total Cases	# Without Counsel	# With Counsel	% With Counsel
		Female	1	1	0	0%	33	16	17	52%
	Cass	Male	3	2	1	33%	70	25	45	64%
		Unknown	0	0	0	0%	2	1	1	50%
-		Female	6	4	2	33%	24	10	14	58%
D2	Otoe	Male	7	7	0	0%	38	15	23	61%
		Unknown	5	3	2	40%	6	1	5	83%
-		Female	30	24	6	20%	155	2	153	99%
	Sarpy		109	64	45	41%	320	6	314	98%
		Unknown	0	0	0	0%	3	0	3	100%

			Juveniles V		to Counsel County	by Race/Etl	nnicity			
				Criminal (	Court Cases			Juvenile Co	urt Cases	
District	County	Cohort	Total Cases	# Without Counsel	# With Counsel	% With Counsel	Total Cases	# Without Counsel	# With Counsel	% With Counsel
		Black	0	0	0	0%	1	1	0	0%
	0	Hispanic	0	0	0	0%	3	3	0	0%
	Cass	White	4	3	1	25%	45	12	33	73%
		Unknown	0	0	0	0%	56	26	30	54%
-		Hispanic	1	1	0	0%	0	0	0	0%
	Otoe	White	11	10	1	9%	7	5	2	29%
Da		Unknown	6	3	3	50%	61	21	40	66%
D2		Am. Indian	0	0	0	0%	5	0	5	100%
		Asian/P. I.	1	1	0	0%	2	0	2	100%
		Black	14	10	4	29%	58	2	56	97%
	Sarpy	Hispanic	5	4	1	20%	1	0	1	100%
		White	114	70	44	39%	315	4	311	99%
		Other	5	3	2	40%	28	0	28	100%
		Unknown	0	0	0	0%	69	2	67	97%

# Part (a) Adjudication of Juvenile Petitions

Nebraska Revised Statute 24-1007 (a) Juveniles prosecuted in juvenile court under subdivision (1), (2), (3), or (4) of section 43-247, including the total number of filings and adjudications.

The Juvenile Petitions and Adjudications tables report the number of new juvenile cases and corresponding percent of adjudications by case type and demographic for cases filed in 2015. The data consists of both county court and separate juvenile court cases. Cases with multiple charges, pleas or findings are counted once per case. Supplemental petitions are not included in this data set. Cases filed in November or December of 2015 may not have reached the adjudication stage of proceedings.

			Numl	per of Ju	venile Ca	ases and Distri	Adjudica ct	ation by	Case Typ	)e			
$\begin{tabular}{ c c c c c c c c c c c c c c c c c c c$													
District		# Cases	# Admit	% Admit	# Cases	# Admit	% Admit	# Cases	# Admit	% Admit	# Cases	# Admit	% Admit
	10 & under	0	0	0%	3	0	0%	0	0	0%	1	0	0%
	11-13     0     0     0%     62     25     40%     81     43     53%     22       14-15     0     0     0%     113     47     42%     134     68     51%     28											16	73%
14-15 0 0 0% 113 47 42% 134 68 51% 28 15												54%	
	16     0     0%     56     33     59%     96     53     55%     11										11	4	36%
nty	17	0	0	0%	5	3	60%	95	55	58%	14	6	43%
D3, Lancaster County	Female	0	0	0%	131	63	48%	143	77	54%	8	5	63%
ter (	Male	0	0	0%	108	45	42%	262	141	54%	68	36	53%
ncas	Unknown	0	0	0%	0	0	0%	1	1	100%	0	0	0%
, Lai	Am. Indian	0	0	0%	7	2	29%	11	5	45%	1	0	0%
D3	Asian/P. I.	0	0	0%	6	5	83%	6	1	17%	0	0	0%
	Black	0	0	0%	33	19	58%	108	38	35%	13	3	23%
	Hispanic	0	0	0%	50	22	44%	62	36	58%	7	2	29%
	White	0	0	0%	129	55	43%	194	119	61%	42	27	64%
	Unknown	0	0	0%	14	5	36%	25	20	80%	13	9	69%
Dist	rict Total	0	0	0%	239	108	45%	406	219	54%	76	41	54%

### Part (b) Juveniles Prosecuted in Adult Criminal Court Case Type

Nebraska Revised Statute 24-1007 (b) Juveniles prosecuted in adult criminal court for felonies, misdemeanors, and traffic offenses. The information shall include juveniles sentenced to terms in adult jails and prisons and juveniles placed on adult probation.

Juveniles Prosecuted in Adult Criminal Court tables consist of criminal and traffic cases in county court and criminal cases in district court that reached the point of sentencing in 2015. Cases with multiple charges are counted once per case and reported as the most severe offense. Cases for juveniles ages 13 and below must be filed and stay in juvenile court; however, judges have the authority to allow these cases in criminal court. Therefore, only juveniles ages 14 through 17 at the time of the offense appear in adult criminal court data, with rare exceptions.

		Juve	niles Pros	secuted in Adult by Case Type District		al Court						
			A	All Cases	T	raffic	Misde	emeanor	Fe	elony		
District	Demographic	Cohort	#	% of Total*	#	% of Cohort	#	% of Cohort	#	% of Cohort		
	10 & Under     1     6%     0     0%     0     0%     1     7%											
nty												
Cou	Age Group	16	3	17%	0	0%	0	0%	3	21%		
ter (		17	12	67%	0	0%	4	100%	8	57%		
D3, Lancaster County	Gender	Male	18	100%	0	0%	4	100%	14	100%		
Lar		Black	12	71%	0	0%	3	75%	9	69%		
D3,	Race/Ethnicity	White	0%	1	25%	4	31%					
		Unknown	1		0		0		1			
	District Total     18     100%     0     100%     4     100%     14     100%											

\*Percent of total cases is calculated using the valid percent within the demographic (cases with unknown gender or unknown race/ethnicity are not included).

# Part (b) Juveniles Prosecuted in Adult Criminal Court - Sentence

Nebraska Revised Statute 24-1007 (b) Juveniles prosecuted in adult criminal court for felonies, misdemeanors, and traffic offenses. The information shall include juveniles sentenced to terms in adult jails and prisons and juveniles placed on adult probation.

Juveniles Prosecuted in Adult Criminal Court tables include criminal and traffic cases in county court and criminal cases in district court that reached the point of sentencing in 2015. If multiple sentencing types occur within a case (ex. probation/jail), all sentencing types are included.

		Juve	niles Pros	secuted in Adult by Sentence District	Crimin	al Court							
			A	All Cases	Pro	bation	-	Jail	Р	rison			
District	Demographic	Cohort	#	% of Total*	#	% of Cohort	#	% of Cohort	#	% of Cohort			
	10 & Under     1     6%     0     0%     1     100%     0     0%												
₹ <u>14-15 2 11% 1 50% 0 0% 1 50%</u>													
Cou	Age Group	16	3	17%	1	33%	0	0%	2	67%			
ter (		17	12	67%	2	17%	7	58%	3	25%			
ncas	Gender	Male	18	100%	4	22%	8	44%	6	33%			
Laı		Black	12	71%	2	17%	6	50%	4	33%			
D3,	Race/Ethnicity	White	5	29%	2	40%	2	40%	1	20%			
		Unknown	1		0	0%	0	0%	1	100%			
	District Total     18     100%     4     22%     8     44%     6     33%												

\*Percent of total cases is calculated using the valid percent (cases with unknown gender or unknown race/ethnicity are not included).

### Part (c) Motions to Transfer Courts and Transfers

Nebraska Revised Statute 24-1007 (c) The number of motions to transfer and the number of cases transferred to adult court from juvenile court and from adult criminal court to juvenile court.

The data for Motions to Transfer Cases and Cases Transferred consists of county court and district court adult criminal cases and county court and separate juvenile court juvenile cases within the same county. Motions to transfer cases and cases transferred that were entered in 2015 were included in the file. Cases may have been filed previously and transferred in 2015. There can be multiple motions to transfer a case and all are reported; transfers occur once per case.

	Motions to Transfer Courts and Transfers District													
				Juvenile Adult	Court to Court			Adult C Juvenile	Court to e Court					
District	Demographic	Cohort	Motion to Transfer Transferred Motion to Transfer Trans						ferred					
			#	%	#	%	#	%	#	%				
	14-15     5     26%     2     33%     0     0%     1     6%													
	Age Group     16     7     37%     2     33%     3     100%     5     29%													
nty		17	7	37%	2	33%	0	0%	11	65%				
Cou	Condon	Female	0	0%	0	0%	0	0%	5	29%				
ter (	Gender	Male	19	100%	6	100%	3	100%	12	71%				
D3, Lancaster County		Asian/P. I.	0	0%	0	0%	0	0%	1	6%				
Lar		Black	7	54%	1	20%	1	33%	3	18%				
D3,	Race/Ethnicity	Hispanic	2	15%	0	0%	0	0%	2	12%				
		White	4	31%	4	80%	2	67%	11	65%				
		Unknown	6		1		0		0					
	District Total     19     100%     6     100%     3     100%     17     100%													

### Part (d) Probation - Cases

Nebraska Revised Statute 24-1007 (d) Juveniles placed on juvenile probation, the number of juveniles on probation in out-of-home care, the number of juveniles completing probation, the number of motions to revoke probation and probation revocations, and the average length of time on probation.

Juvenile Probation Activity - <u>Cases</u> tables consist of juvenile probation cases in county court and separate juvenile court that had the following activities during the year: placed on probation, out-of-home placement, motions to revoke, probation revoked, or satisfactory release. Probation cases may have multiple motions to revoke probation and multiple probation revocations. Cases may have been ordered to probation in previous years. All probation types are included.

				Ju	venile Prol	bation Act District	ivity - Case	es				
Dis-	Demo-	Cohort	Place Prob			f-home ment	Motio Rev	ons to roke		ation oked		actory ease
trict	graphic	Conort	# of Cases	% of Total*	# of Cases	% of Total*	# of Cases	% of Total*	# of Cases	% of Total*	# of Cases	% of Total*
		10 & under	4	1%	2	1%	5	1%	1	0%	0	0%
	Age 11-13 201 26% 55 29% 495 64% 365 96% 42 18%											
Age Group     14-15     312     40%     92     48%     189     25%     9     2%     88     379											37%	
	Group	16	172	22%	28	15%	64	8%	6	2%	64	27%
nty		17	87	11%	13	7%	17	2%	1	0%	42	18%
County		Female	312	40%	72	38%	171	22%	17	4%	94	40%
ter (	Gender	Male	459	60%	116	62%	597	78%	365	96%	140	60%
Lancaster		Unknown	5		2		2		0		2	
Lar		Am. Indian	20	3%	7	4%	11	2%	0	0%	8	4%
D3,		Asian/P. I.	11	2%	1	1%	4	1%	0	0%	2	1%
	Race/	Black	174	25%	58	35%	101	15%	1	0%	39	18%
	Ethicity	Hispanic	100	14%	25	15%	56	8%	2	1%	22	10%
		White	385	56%	77	46%	515	75%	341	99%	140	66%
		Unknown	86		22		83		38		25	
	District Total     776     100%     190     100%     770     100%     382     100%     236     100%											

\*Percent of total cases is calculated using the valid percent (cases with unknown gender or unknown race/ethnicity are not included).

### Part (d) Probation - Youth

Nebraska Revised Statute 24-1007 (d) Juveniles placed on juvenile probation, the number of juveniles on probation in out-of-home care, the number of juveniles completing probation, the number of motions to revoke probation and probation revocations, and the average length of time on probation.

The Juvenile Probation Activity - <u>Juveniles</u> data is provided from the Office of Probation's case management system, Nebraska Probation Application for Community Safety (NPACS). The table reports the number and percent of youth with various activity during the year. Youth are counted once in each category, regardless of the number of out-of-home placements, motions to revoke, or cases they may have in the court system. Age groups report age at the time of arrest, with the exception of the average length of probation, which reports age at the time of exit from probation.

					Juvenil		ion Activ istrict	rity - You	ıth					
District	Demo-	Cohort		ed on ation		-home ment	Motio Rev	ons to oke	Prob Revo			actory ease		e Length bation*
Dist	graphic	Conort	# of Youth	% of Total	# of Youth	% of Total	# of Youth	% of Total	# of Youth	% of Total	# of Youth	% of Total	# of Youth	Months
		10 & under	3	1%	7	2%	1	0%	1	6%	0	0%	0	0
		11-13	114	19%	150	36%	84	31%	4	24%	55	17%	13	8
	Age	14-15	226	38%	181	43%	124	46%	8	47%	121	38%	74	10
	Group	16	154	26%	59	14%	47	17%	4	24%	85	27%	75	10
		17	93	16%	21	5%	13	5%	0	0%	58	18%	119	11
ty		18	1	0%	0	0%	0	0%	0	0%	0	0%	262	12
D3, Lancaster County	Gender	Female	228	39%	163	39%	103	38%	8	47%	140	44%	229	11
ter C	Gender	Male	363	61%	255	61%	166	62%	9	53%	179	56%	314	11
lcast		Am. Indian	25	4%	15	4%	8	3%	0	0%	7	2%	16	10
, Laı		Asian/P. I.	11	2%	3	1%	5	2%	0	0%	4	1%	10	11
D3	Race	Black	132	22%	124	30%	70	26%	10	59%	53	17%	125	12
		White	310	52%	210	50%	139	52%	5	29%	201	63%	297	12
		Other	113	19%	66	16%	47	17%	2	12%	54	17%	95	11
	Ethnicity	Hispanic Origin	99	17%	59	14%	38	14%	1	6%	44	14%	79	11
	Lumenty	Non-His- panic	492	83%	359	86%	231	86%	16	94%	275	86%	464	11
Dis	trict Totals		591	100%	418	100%	269	100%	17	100%	319	100%	543	11

\*Probation is terminated at 19 years of age. The age group for 18 year olds average length of probation includes 18 and 19 year olds.

Youth Level of Service/Case Management Inventory (YLS/CMI) is an assessment tool used to determine the level of risk and appropriate placement for youth on probation. The following table shows the classification results of youth upon entry and exit from probation.

	Classification based on Youth L Case Management Invent		ice/									
District	District Risk Category Initial Classification Final Classification											
District	Risk Category	#	%	#	%							
D3,	Juvenile Community-Based Intervention (high risk)	202	34%	172	32%							
Lancaster	Juvenile Community-Based Resource (low risk)	386	65%	367	68%							
County	Other*	3	1%	4	1%							
	Total Youth	591	100%	543	100%							

\*No YLS/CMI assessment completed prior to termination of probation due to a brief probation term or successful completion of pre-adjudicated services.

As a part of the Interstate Compact on the Placement of Children (ICPC), Nebraska monitors youth from out of state. These are notated in county tables as "out of state."

Juvenile Probation Activity - Youth by Age Group County											
District	County	Cohort	Placed on Probation	Out-of- home Placement	Motions to Revoke	Probation Revoked	Satisfacto- ry Release	Average Length of Probation*			
П			# of Youth	# of Youth	# of Youth	# of Youth	# of Youth	# of Youth	Months		
ter y	Out of State	11-13	1	0	0	0	0	0	0		
D3, Lancaster County		14-15	2	1	0	0	1	0	0		
		16	0	0	0	0	0	2	12		

Juvenile Probation Activity - Youth by Gender County										
District	County	Cohort	Placed on Probation	Out-of- home Placement	Motions to Revoke	Probation Revoked	Satisfacto- ry Release	Average Length of Probation*		
			# of Youth	# of Youth	# of Youth	# of Youth	# of Youth	# of Youth	Months	
D3, ancaster County	Out of State	Female	1	0	0	0	0	0	0	
D3, Lancas Count		Male	2	1	0	0	1	2	12	

Juvenile Probation Activity - Youth by Race County											
District	County	Cohort	Placed on Probation	Out-of- home Placement	Motions to Revoke	Probation Revoked	Satisfacto- ry Release	Average Length of Probation*			
			# of Youth	# of Youth	# of Youth	# of Youth	# of Youth	# of Youth	Months		
ter		Asian/P. I.	1	1	0	0	1	1	4		
D3, Lancaster County	Out of State	Black	1	0	0	0	0	0	0		
		Other	1	0	0	0	0	1	19		

Juvenile Probation Activity - Youth by Ethnicity County											
District	County	Placed Cohort Probati		Out-of- home Placement	Motions to Revoke	Probation Revoked	Satisfactory Release	Average L Probat	•		
			# of Youth	# of Youth	# of Youth	# of Youth	# of Youth	# of Youth	Months		
er y	Out of State	Hispanic Origin	1	0	0	0	0	1	19		
D3, Lancaster County		Not of Hispanic Origin	2	1	0	0	1	1	4		

# Part (e) Juveniles With Access to Counsel

*Nebraska Revised Statute 24-1007 (e) juveniles with and without access to counsel in juvenile and adult court, both appointed and retained.* 

The Juveniles with Access to Counsel table displays the percent of juveniles represented by an attorney in criminal cases from county court and district court and juvenile cases from county court and separate juvenile court. Data includes new cases filed and cases transfered from one county to another during calendar year 2015. Cases filed in 2015 may not have reached the sentencing/adjudication stage of proceedings.

Juveniles With Access to Counsel District											
				Criminal C	Court Cases		Juvenile Court Cases				
District	Demo- graphic	Cohort	Total Criminal Court Cases	# Without Counsel	# With Counsel	% With Counsel	Total Juvenile Court Cases	# Without Counsel	# With Counsel	% With Counsel	
		10 & under	0	0	0	0%	4	1	3	75%	
	Age Group	11-13	0	0	0	0%	180	58	122	68%	
		14-15	16	9	7	44%	298	110	188	63%	
		16	91	76	15	16%	170	68	102	60%	
nty		17	196	158	38	19%	130	51	79	61%	
D3, Lancaster County	Gender	Female	88	78	10	11%	309	123	186	60%	
ter		Male	214	165	49	23%	473	165	308	65%	
ncas		Unknown	1	0	1	100%	0	0	0	0%	
, Lai		Am. Indian	2	2	0	0%	20	5	15	75%	
D3		Asian/P. I.	7	4	3	43%	14	3	11	79%	
	Race/Eth-	Black	62	44	18	29%	169	54	115	68%	
	nicity	Hispanic	26	21	5	19%	128	51	77	60%	
		White	194	164	30	15%	393	161	232	59%	
		Unknown	12	8	4	33%	58	14	44	76%	
	District Total			243	60	20%	782	288	494	63%	

## Part (a) Adjudication of Juvenile Petitions

Nebraska Revised Statute 24-1007 (a) Juveniles prosecuted in juvenile court under subdivision (1), (2), (3), or (4) of section 43-247, including the total number of filings and adjudications.

The Juvenile Petitions and Adjudications tables report the number of new juvenile cases and corresponding percent of adjudications by case type and demographic for cases filed in 2015. The data consists of both county court and separate juvenile court cases. Cases with multiple charges, pleas or findings are counted once per case. Supplemental petitions are not included in this data set. Cases filed in November or December of 2015 may not have reached the adjudication stage of proceedings.

			Num	ber of Ju	venile Ca	ases and Distri		ation by	Case Typ	be and the second se			
	Demo-	Tr	affic Offe	nse	St	atus Offer	ise	М	isdemean	or		Felony	
District	graphic	# Cases	# Admit	% Admit	# Cases	# Admit	% Admit	# Cases	# Admit	% Admit	# Cases	# Admit	% Admit
	10 & under	0	0	0%	0	0	0%	1	1	100%	0	0	0%
	11-13	1	0	0%	14	9	64%	67	39	58%	16	13	81%
	14-15	9	1	11%	69	47	68%	194	101	52%	54	35	65%
	16	1	1	100%	69	54	78%	188	112	60%	37	24	65%
~	17	0	0	0%	41	27	66%	199	105	53%	39	30	77%
D4, Douglas County	Female	2	1	50%	105	77	73%	205	121	59%	23	18	78%
Ĉ	Male	9	1	11%	86	58	67%	444	237	53%	123	84	68%
iglas	Unknown	0	0	0%	2	2	100%	0	0	0%	0	0	0%
Dou	Am. Indian	0	0	0%	1	0	0%	5	3	60%	2	0	0%
D4,	Asian/P. I.	0	0	0%	1	1	100%	5	2	40%	3	3	100%
	Black	4	1	25%	32	23	72%	360	189	53%	93	62	67%
	Hispanic	5	0	0%	20	14	70%	76	50	66%	17	13	76%
	White	2	1	50%	37	25	68%	200	113	57%	31	24	77%
	Other	0	0	0%	0	0	0%	2	1	50%	0	0	0%
	Unknown	0	0	0%	102	74	73%	1	0	0%	0	0	0%
Disti	rict Total	11	2	18%	193	137	71%	649	358	55%	146	102	70%

## Part (b) Juveniles Prosecuted in Adult Criminal Court - Case Type

Nebraska Revised Statute 24-1007 (b) Juveniles prosecuted in adult criminal court for felonies, misdemeanors, and traffic offenses. The information shall include juveniles sentenced to terms in adult jails and prisons and juveniles placed on adult probation.

Juveniles Prosecuted in Adult Criminal Court tables consist of criminal and traffic cases in county court and criminal cases in district court that reached the point of sentencing in 2015. Cases with multiple charges are counted once per case and reported as the most severe offense. Cases for juveniles ages 13 and below must be filed and stay in juvenile court; however, judges have the authority to allow these cases in criminal court. Therefore, only juveniles ages 14 through 17 at the time of the offense appear in adult criminal court data, with rare exceptions.

		Juve	niles Pros	secuted in Adult by Case Type District		al Court				
			A	ll Cases	Ti	raffic	Misde	emeanor	Fe	elony
District	Demographic	Cohort	#	% of Total*	#	% of Cohort	#	% of Cohort	#	% of Cohort
		14-15	2	1%	0	0%	0	0%	2	6%
	Age Group	16	48	32%	18	46%	24	30%	6	19%
		17	102	67%	21	54%	57	70%	24	75%
aty	Gender	Female	34	22%	9	23%	21	26%	4	13%
Cour	Gender	Male	118	78%	30	77%	60	74%	28	88%
D4, Douglas County		Am. Indian	1	1%	0	0%	0	0%	1	3%
lguc		Asian/P. I.	2	1%	0	0%	2	2%	0	0%
, D		Black	52	35%	11	31%	21	26%	20	63%
D4	Race/Ethnicity	Hispanic	21	14%	5	14%	11	14%	5	16%
		White	71	48%	20	56%	45	56%	6	19%
		Other	2	1%	0	0%	2	2%	0	0%
		Unknown	3		3		0		0	
District 7	Total		152	100%	39	100%	81	100%	32	100%

\*Percent of total cases is calculated using the valid percent (cases with unknown gender or unknown race/ethnicity are not included).

### Part (b) Juveniles Prosecuted in Adult Criminal Court - Sentence

Nebraska Revised Statute 24-1007 (b) Juveniles prosecuted in adult criminal court for felonies, misdemeanors, and traffic offenses. The information shall include juveniles sentenced to terms in adult jails and prisons and juveniles placed on adult probation.

Juveniles Prosecuted in Adult Criminal Court tables include criminal and traffic cases in county court and criminal cases in district court that reached the point of sentencing in 2015. If multiple sentencing types occur within a case (ex. probation/jail), all sentencing types are included.

		Juve	niles Pros	secuted in Adul by Sentence District		al Court				
			A	all Cases	Pro	bation	•	Jail	Р	rison
District	Demographic	Cohort	#	% of Total*	#	% of Cohort	#	% of Cohort	#	% of Cohort
		14-15	2	1%	0	0%	1	50%	1	50%
	Age Group	16	48	31%	40	83%	4	8%	4	8%
		17	104	68%	65	63%	27	26%	12	12%
lty	Condon	Female	35	23%	24	69%	11	31%	0	0%
luo	Gender	Male	119	77%	81	68%	21	18%	17	14%
D4, Douglas County		Am. Indian	1	1%	0	0%	1	100%	0	0%
lguc		Asian/P. I.	2	1%	2	100%	0	0%	0	0%
Ď		Black	52	34%	26	50%	14	27%	12	23%
D4	Race/Ethnicity	Hispanic	21	14%	13	62%	6	29%	2	10%
		White	72	48%	59	82%	10	14%	3	4%
		Other	3	2%	2	67%	1	33%	0	0%
		Unknown	3		3	100%	0	0%	0	0%
District 7	Fotal		154	100%	105	68%	32	21%	17	11%

\*Percent of total cases is calculated using the valid percent (cases with unknown gender or unknown race/ethnicity are not included).

## Part (c) Motions to Transfer Courts and Transfers

Nebraska Revised Statute 24-1007 (c) The number of motions to transfer and the number of cases transferred to adult court from juvenile court and from adult criminal court to juvenile court.

The data for Motions to Transfer Cases and Cases Transferred consists of county court and district court adult criminal cases and county court and separate juvenile court juvenile cases within the same county. Motions to transfer cases and cases transferred that were entered in 2015 were included in the file. Cases may have been filed previously and transferred in 2015. There can be multiple motions to transfer a case and all are reported; transfers occur once per case.

			Motior	ns to Transfe D	er Courts ar Pistrict	nd Transfers				
District					Court to Court				Court to e Court	
District	Demographic	Cohort	Motion to	o Transfer	Trans	ferred	Motion to	o Transfer	Trans	ferred
			#	%	#	%	#	%	#	%
		11-13	0	0%	0	0%	1	3%	1	2%
		14-15	2	29%	0	0%	1	3%	2	4%
Ity	Age Group	16	0	0%	0	0%	7	21%	22	48%
Cour		17	5	71%	3	100%	24	73%	21	46%
D4, Douglas County	Carla	Female	1	14%	1	33%	9	27%	11	24%
lguc	Gender	Male	6	86%	2	67%	24	73%	35	76%
, De		Asian/P. I.	0	0%	0	0%	0	0%	1	2%
D4	De es /Ethaiisites	Black	4	57%	1	33%	16	48%	19	41%
	Race/Ethnicity	Hispanic	1	14%	1	33%	6	18%	8	17%
		White	2	29%	1	33%	11	33%	18	39%
	District Total		7	100%	3	100%	33	100%	46	100%

### Part (d) Probation - Cases

Nebraska Revised Statute 24-1007 (d) Juveniles placed on juvenile probation, the number of juveniles on probation in out-of-home care, the number of juveniles completing probation, the number of motions to revoke probation and probation revocations, and the average length of time on probation.

Juvenile Probation Activity - <u>Cases</u> tables consist of juvenile probation cases in county court and separate juvenile court that had the following activities during the year: placed on probation, out-of-home placement, motions to revoke, probation revoked, or satisfactory release. Probation cases may have multiple motions to revoke probation and multiple probation revocations. Cases may have been ordered to probation in previous years. All probation types are included.

				Ju	venile Prol	bation Acti District	ivity - Case	es				
Dis-	Demo-	Cohort	Place Prob			f-home ement	Motio Rev	ons to voke		ation oked		actory ease
trict	graphic	Conort	# of Cases	% of Total*	# of Cases	% of Total*	# of Cases	% of Total*	# of Cases	% of Total*	# of Cases	% of Total*
		10 & under	1	0%	1	0%	0	0%	0	0%	0	0%
		11-13	134	12%	71	18%	244	11%	239	11%	106	13%
	Age Group	14-15	426	38%	156	39%	1271	56%	1202	57%	329	39%
	Group	16	332	30%	116	29%	581	26%	545	26%	256	30%
		17	220	20%	51	13%	158	7%	121	6%	150	18%
County		Female	355	32%	108	28%	527	24%	514	25%	285	36%
C	Gender	Male	738	68%	281	72%	1684	76%	1557	75%	513	64%
Douglas		Unknown	20		6		43		36		43	
Dou		Am. Indian	7	1%	4	1%	26	1%	22	1%	6	1%
D4, ]		Asian/P. I.	10	1%	5	1%	11	1%	3	0%	7	1%
		Black	495	52%	220	61%	997	48%	942	48%	346	50%
	Race/ Ethicity	Hispanic	157	17%	50	14%	517	25%	521	27%	120	17%
		White	275	29%	81	23%	510	25%	457	23%	216	31%
		5	1%	0	0%	1	0%	0	0%	3	0%	
		Unknown	164		35		192		162		143	
	District Total     1,113     100%     395     100%     2254     100%     2,107     100%     841     100%											

\*Percent of total cases is calculated using the valid percent (cases with unknown gender or unknown race/ethnicity are not included).

### Part (d) Probation - Youth

Nebraska Revised Statute 24-1007 (d) Juveniles placed on juvenile probation, the number of juveniles on probation in out-of-home care, the number of juveniles completing probation, the number of motions to revoke probation and probation revocations, and the average length of time on probation.

The Juvenile Probation Activity - <u>Youth</u> data is provided from the Office of Probation's case management system, Nebraska Probation Application for Community Safety (NPACS). The table reports the number and percent of youth with various activity during the year. Youth are counted once in each category, regardless of the number of out-of-home placements, motions to revoke, or cases they may have in the court system. Age groups report age at the time of arrest, with the exception of the average length of probation, which reports age at the time of exit from probation.

					Juvenil	e Probati Di	on Activ strict	vity - You	ıth					
District	Demo-	Cohort	Place Prob	ed on ation		f-home ment		ons to oke		ation oked		actory ease	0	e Length bation*
Dist	graphic	Collort	# of Youth	% of Total	# of Youth	% of Total	# of Youth	% of Total	# of Youth	% of Total	# of Youth	% of Total	# of Youth	Months
		10 & under	1	0%	4	1%		0%		0%		0%	0	0
		11-13	90	12%	173	30%	66	18%	5	15%	92	14%	14	5
	Age	14-15	252	34%	276	47%	169	45%	16	47%	256	38%	111	10
	Group	16	218	30%	93	16%	96	26%	9	26%	201	30%	141	12
		17	171	23%	37	6%	44	12%	3	9%	119	18%	268	12
A		18	4	1%	1	0%	1	0%	1	3%		0%	283	14
D4, Douglas County	0 1	Female	256	35%	170	29%	116	31%	12	35%	245	37%	285	12
as Co	Gender	Male	480	65%	414	71%	260	69%	22	65%	423	63%	532	13
ngla		Am. Indian	18	2%	23	4%	9	2%	0	0%	15	2%	19	15
, D0		Asian/P. I.	9	1%	4	1%	5	1%	1	3%	6	1%	9	9
D4	Race	Black	334	45%	322	55%	192	51%	19	56%	289	43%	357	13
		White	240	33%	154	26%	97	26%	6	18%	213	32%	258	12
		Other	135	18%	81	14%	73	19%	8	24%	145	22%	174	13
	Ethnicity	Hispanic Origin	177	24%	104	18%	82	22%	8	24%	160	24%	189	12
	Ethnicity Non-His- panic		559	76%	480	82%	294	78%	26	76%	508	76%	628	12
Dis	trict Totals		736	100%	584	100%	376	100%	34	100%	668	100%	817	12

\*Probation is terminated at 19 years of age. The age group for 18 year olds average length of probation includes 18 and 19 year olds.

Youth Level of Service/Case Management Inventory (YLS/CMI) is an assessment tool used to determine the level of risk and appropriate placement for youth on probation. The following table shows the classification results of youth upon entry and exit from probation.

	Classification based on Youth L Case Management Invent		ice/									
District	District Risk Category Initial Classification Final Classification											
District	Risk Category	#	%	#	%							
D4,	Juvenile Community-Based Intervention (high risk)	296	40%	280	34%							
Douglas	Juvenile Community-Based Resource (low risk)	427	58%	534	65%							
County	Other*	13	2%	3	0%							
Total Youth	-	736	100%	817	100%							

\*No YLS/CMI assessment completed prior to termination of probation due to a brief probation term or successful completion of pre-adjudicated services.

As a part of the Interstate Compact on the Placement of Children (ICPC), Nebraska monitors youth from out of state. These are notated in county tables as "out of state."

	Juvenile Probation Activity - Youth by Age Group County														
District	County	Cohort	Placed on Probation	Out-of- home Placement	Motions to Revoke	Probation Revoked	Satisfacto- ry Release	Average l Proba	Length of ation*						
П			# of Youth	# of Youth	# of Youth	# of Youth	# of Youth	# of Youth	Months						
		11-13	2	1	0	0	0	0	0						
glas y		14-15	3	0	0	0	2	1	4						
Dou	Out of State	16	2	0	0	0	1	4	9						
D4, Douglas County		17	2	0	0	0	0	0	0						
		18	0	0	0	0	0	1	2						

	Juvenile Probation Activity - Youth by Gender County													
District	County Cohort Probation Probation Out-of- home Probation Probation Probation Revoke Probation Satisfacto- Probation*													
П			# of Youth	Months										
Male Male 9 1 0 0 3 6 7														

	Juvenile Probation Activity - Youth by Race County													
District	U CountyCohortPlaced on ProbationOut-of- home 													
П			# of Youth	Months										
as ty		Black	5	1	0	0	0	2	12					
D4, Douglas County	Out of State	White	4	0	0	0	2	3	4					
ÕĎ	Other     0     0     0     1     1     6													

Juvenile Probation Activity - Youth by Ethnicity County												
County Cohort Placed on Probation Out-of- home Probation Probation Networked Probation Satisfactory Release Average Length of Probation*												
			# of Youth	Months								
Set of stateOut of StateNon-Hispanic9100367												

## Part (e) Juveniles With Access to Counsel

*Nebraska Revised Statute 24-1007 (e) juveniles with and without access to counsel in juvenile and adult court, both appointed and retained.* 

The Juveniles with Access to Counsel table displays the percent of juveniles represented by an attorney in criminal cases from county court and district court and juvenile cases from county court and separate juvenile court. Data includes new cases filed and cases transfered from one county to another during calendar year 2015. Cases filed in 2015 may not have reached the sentencing/adjudication stage of proceedings.

				Juveniles W	Vith Access District	to Counsel				
				Criminal C	Court Cases			Juvenile C	ourt Cases	
District	Demo- graphic	Cohort	Total Criminal Court Cases	# Without Counsel	# With Counsel	% With Counsel	Total Juvenile Court Cases	# Without Counsel	# With Counsel	% With Counsel
		10 & under	0	0	0	0%	3	0	3	100%
		11-13	1	1	0	0%	159	5	154	97%
	Age Group	14-15	14	3	11	79%	510	30	480	94%
		16	101	48	53	52%	475	37	438	92%
		17	223	93	130	58%	471	26	445	94%
D4, Douglas County		Female	102	49	53	52%	513	39	474	92%
Co	Gender	Male	237	96	141	59%	1100	58	1042	95%
iglas		Unknown	0	0	0	0%	5	1	4	80%
Dou		Am. Indian	4	2	2	50%	10	1	9	90%
04,		Asian/P. I.	4	4	0	0%	12	2	10	83%
	D (7.1	Black	134	38	96	72%	777	41	736	95%
	Race/Eth- nicity	Hispanic	61	21	40	66%	193	8	185	96%
	menty	White	131	77	54	41%	423	24	399	94%
		Other	5	3	2	40%	8	0	8	100%
		Unknown	0	0	0	0%	195	22	173	89%
	District Tot	al	339	145	194	57%	1,618	98	1,520	94%

## Part (a) Adjudication of Juvenile Petitions

Nebraska Revised Statute 24-1007 (a) Juveniles prosecuted in juvenile court under subdivision (1), (2), (3), or (4) of section 43-247, including the total number of filings and adjudications.

The Juvenile Petitions and Adjudications tables report the number of new juvenile cases and corresponding percent of adjudications by case type and demographic for cases filed in 2015. The data consists of both county court and separate juvenile court cases. Cases with multiple charges, pleas or findings are counted once per case. Supplemental petitions are not included in this data set. Cases filed in November or December of 2015 may not have reached the adjudication stage of proceedings.

			Numl	ber of Ju	venile Ca	ases and Distri		ation by	Case Typ	)e			
	Demo-	Tr	affic Offer	nse	St	atus Offer	ıse	М	isdemean	or		Felony	
District	graphic	# Cases	# Admit	% Admit	# Cases	# Admit	% Admit	# Cases	# Admit	% Admit	# Cases	# Admit	% Admit
	10 & under	0	0	0%	1	0	0%	1	0	0%	0	0	0%
11-13     0     0     0%     9     6     67%     35     17     49%     10											7	70%	
	14-15	19	8	42%	13	8	62%	98	58	59%	15	13	87%
	16	19	7	37%	14	8	57%	92	60	65%	8	5	63%
	17	13	8	62%	5	5	100%	111	73	66%	10	7	70%
	Female	18	6	33%	19	12	63%	104	55	53%	5	3	60%
D5	Male	33	17	52%	16	10	63%	217	142	65%	33	24	73%
	Unknown	0	0	0%	7	5	71%	16	11	69%	5	5	100%
	Am. Indian	0	0	0%	0	0	0%	3	2	67%	0	0	0%
	Black	0	0	0%	2	1	50%	5	4	80%	1	0	0%
	Hispanic	26	13	50%	4	3	75%	63	33	52%	11	10	91%
	White	25	10	40%	24	15	63%	233	151	65%	18	15	83%
	Unknown	0	0	0%	12	8	67%	33	18	55%	13	7	54%
Distr	rict Total	51	23	45%	42	27	64%	337	208	62%	43	32	74%

			Juven	ile Case	s and A		ion by C ounty	Case Typ	e and A	ge Grou	р			
ict		Ago	Tra	affic Offe	nse	Sta	atus Offer	nse	Mi	sdemear	nor		Felony	
District	County	Age Group	# Cases	# Admit	% Admit	# Cases	# Admit	% Admit	# Cases	# Admit	% Admit	# Cases	# Admit	% Admit
		11-13	0	0	0%	2	0	0%	0	0	0%	1	0	0%
	Boone	14-15	0	0	0%	0	0	0%	4	0	0%	0	0	0%
	Doolle	16	1	0	0%	0	0	0%	2	2	100%	2	2	100%
		17	1	1	100%	0	0	0%	2	2	100%	0	0	0%
		14-15	2	2	100%	2	1	50%	5	5	100%	0	0	0%
	Butler	16	0	0	0%	0	0	0%	7	5	71%	0	0	0%
		17	0	0	0%	0	0	0%	3	3	100%	2	2	100%
		11-13	0	0	0%	0	0	0%	7	4	57%	2	2	100%
	Calferr	14-15	3	2	67%	0	0	0%	13	10	77%	3	2	67%
	Colfax	16	3	3	100%	0	0	0%	10	9	90%	2	1	50%
		17	2	2	100%	1	1	100%	10	9	90%	3	1	33%
		11-13	0	0	0%	0	0	0%	3	3	100%	1	1	100%
	· · · 1	14-15	0	0	0%	0	0	0%	4	2	50%	4	4	100%
	Hamilton	16	0	0	0%	1	0	0%	12	12	100%	0	0	0%
-		17	0	0	0%	0	0	0%	6	4	67%	0	0	0%
		11-13	0	0	0%	1	1	100%	3	1	33%	0	0	0%
	Merrick	14-15	0	0	0%	0	0	0%	3	2	67%	3	3	100%
		16	0	0	0%	3	3	100%	3	2	67%	1	1	100%
		17	0	0	0%	1	1	100%	6	5	83%	2	1	50%
		11-13	0	0	0%	1	1	100%	0	0	0%	0	0	0%
D5		14-15	0	0	0%	0	0	0%	3	3	100%	1	1	100%
	Nance	16	0	0	0%	0	0	0%	1	1	100%	0	0	0%
		17	0	0	0%	0	0	0%	2	2	100%	0	0	0%
		11-13	0	0	0%	1	1	100%	16	5	31%	6	4	67%
		14-15	13	3	23%	8	4	50%	41	17	41%	2	1	50%
	Platte	16	13	2	15%	8	4	50%	36	12	33%	1	0	0%
		17	9	4	44%	1	1	100%	51	21	41%	0	0	0%
		14-15	0	0	0%	0	0	0%	4	2	50%	0	0	0%
	Polk	16	0	0	0%	0	0	0%	1	1	100%	0	0	0%
		10 & under	0	0	0%	0	0	0%	1	0	0%	0	0	0%
		11-13	0	0	0%	3	3	100%	1	1	100%	0	0	0%
	Saunders	14-15	0	0	0%	2	2	100%	4	4	100%	1	1	100%
		16	0	0	0%	1	1	100%	5	3	60%	1	0	0%
		17	0	0	0%	0	0	0%	4	3	75%	0	0	0%
		10 & under	0	0	0%	1	0	0%	0	0	0%	0	0	0%
		11-13	0	0	0%	0	0	0%	2	1	50%	0	0	0%
	Seward	14-15	1	1	100%	0	0	0%	8	6	75%	1	1	100%
		16	1	1	100%	1	0	0%	7	6	86%	0	0	0%
		17	0	0	0%	1	1	100%	13	13	100%	1	1	100%

	Juvenile Cases and Adjudication by Case Type and Age Group													
	County													
Traffic Offense Status Offense Misdemeanor Fel										Felony				
District	County	Age Group	# Cases	# Admit	% Admit									
		11-13	0	0	0%	1	0	0%	3	2	67%	0	0	0%
D5 Cont.	York	14-15	0	0	0%	1	1	100%	9	7	78%	0	0	0%
С °	IOIK	16	1	1	100%	0	0	0%	8	7	88%	1	1	100%
		17	1	1	100%	1	1	100%	14	11	79%	2	2	100%

			Juv	enile Ca	ises and		cation by county	7 Case T	ype and	Gender				
ct			Tra	uffic Offer	nse		itus Offer	nse	M	isdemear	nor		Felony	
District	County	Gender	# Cases	# Admit	% Admit	# Cases	# Admit	% Admit	# Cases	# Admit	% Admit	# Cases	# Admit	% Admit
	D	Female	1	0	0%	1	0	0%	2	2	100%	0	0	0%
	Boone	Male	1	1	100%	1	0	0%	6	2	33%	3	2	67%
	Butler	Female	0	0	0%	0	0	0%	1	1	100%	1	1	100%
	butter	Male	2	2	100%	2	1	50%	14	12	86%	1	1	100%
	Colfax	Female	2	2	100%	0	0	0%	8	3	38%	3	1	33%
	Collax	Male	6	5	83%	1	1	100%	32	29	91%	7	5	71%
	Hamilton	Female	0	0	0%	1	0	0%	11	9	82%	0	0	0%
	папшоп	Male	0	0	0%	0	0	0%	14	12	86%	5	5	100%
		Female	0	0	0%	2	2	100%	3	2	67%	0	0	0%
	Merrick	Male	0	0	0%	0	0	0%	2	2	100%	1	0	0%
		Unknown	0	0	0%	3	3	100%	10	6	60%	5	5	100%
	Nance	Female	0	0	0%	1	1	100%	5	5	100%	0	0	0%
D5	Nance	Male	0	0	0%	0	0	0%	1	1	100%	1	1	100%
		Female	12	1	8%	7	4	57%	47	12	26%	0	0	0%
	Platte	Male	23	8	35%	7	4	57%	94	40	43%	9	5	56%
		Unknown	0	0	0%	4	2	50%	3	3	100%	0	0	0%
		Female	0	0	0%	0	0	0%	1	0	0%	0	0	0%
	Polk	Male	0	0	0%	0	0	0%	1	1	100%	0	0	0%
		Unknown	0	0	0%	0	0	0%	3	2	67%	0	0	0%
	Saunders	Female	0	0	0%	2	2	100%	4	3	75%	0	0	0%
	Saunders	Male	0	0	0%	4	4	100%	11	8	73%	2	1	50%
	Seward	Female	2	2	100%	2	1	50%	10	10	100%	1	1	100%
	Seward	Male	0	0	0%	1	0	0%	20	16	80%	1	1	100%
	York	Female	1	1	100%	3	2	67%	12	8	67%	0	0	0%
	IOIK	Male	1	1	100%	0	0	0%	22	19	86%	3	3	100%

Nebraska Juvenile Justice System Statistical Annual Report: 2015

			Juvenile	e Cases a	ınd Adjı		n by Cas ounty	se Type a	and Rac	e/Ethnio	city			
ict			Tra	affic Offe	nse	Sta	tus Offei	nse	M	isdemear	nor		Felony	
District	County	Race	# Cases	# Admit	% Admit	# Cases	# Admit	% Admit	# Cases	# Admit	% Admit	# Cases	# Admit	% Admit
		Hispanic	0	0	0%	0	0	0%	0	0	0%	1	1	100%
	Boone	White	2	1	50%	2	0	0%	6	4	67%	1	1	100%
		Unknown	0	0	0%	0	0	0%	2	0	0%	1	0	0%
	D (1	Hispanic	0	0	0%	0	0	0%	1	1	100%	0	0	0%
	Butler	White	2	2	100%	2	1	50%	14	12	86%	2	2	100%
		Am. Indian	0	0	0%	0	0	0%	1	1	100%	0	0	0%
	Colfax	Hispanic	8	7	88%	1	1	100%	29	21	72%	6	5	83%
		White	0	0	0%	0	0	0%	9	9	100%	1	0	0%
		Unknown	0	0	0%	0	0	0%	1	1	100%	3	1	33%
	Hamilton	White	0	0	0%	1	0	0%	22	19	86%	4	4	100%
	Hamilton	Unknown	0	0	0%	0	0	0%	3	2	67%	1	1	100%
		Hispanic	0	0	0%	0	0	0%	0	0	0%	1	1	100%
	Merrick	White	0	0	0%	4	4	100%	10	8	80%	3	3	100%
		Unknown	0	0	0%	1	1	100%	5	2	40%	2	1	50%
	Nance	White	0	0	0%	1	1	100%	6	6	100%	1	1	100%
D5		Am. Indian	0	0	0%	0	0	0%	2	1	50%	0	0	0%
	<b>D1</b>	Black	0	0	0%	0	0	0%	2	1	50%	1	0	0%
	Platte	Hispanic	17	5	29%	2	1	50%	30	10	33%	2	2	100%
		White	18	4	22%	9	5	56%	99	34	34%	2	1	50%
		Unknown	0	0	0%	7	4	57%	11	9	82%	4	2	50%
		Hispanic	0	0	0%	0	0	0%	1	0	0%	0	0	0%
	Polk	White	0	0	0%	0	0	0%	3	3	100%	0	0	0%
		Unknown	0	0	0%	0	0	0%	1	0	0%	0	0	0%
	Saunders	White	0	0	0%	3	3	100%	10	9	90%	2	1	50%
	Saunders	Unknown	0	0	0%	3	3	100%	5	2	40%	0	0	0%
		Black	0	0	0%	1	0	0%	2	2	100%	0	0	0%
	Seward	Hispanic	1	1	100%	0	0	0%	0	0	0%	0	0	0%
		White	1	1	100%	2	1	50%	28	24	86%	2	2	100%
		Black	0	0	0%	1	1	100%	1	1	100%	0	0	0%
	York	Hispanic	0	0	0%	1	1	100%	2	1	50%	1	1	100%
	IOIK	White	2	2	100%	0	0	0%	26	23	88%	0	0	0%
		Unknown	0	0	0%	1	0	0%	5	2	40%	2	2	100%

## Part (b) Juveniles Prosecuted in Adult Criminal Court - Case Type

Nebraska Revised Statute 24-1007 (b) Juveniles prosecuted in adult criminal court for felonies, misdemeanors, and traffic offenses. The information shall include juveniles sentenced to terms in adult jails and prisons and juveniles placed on adult probation.

Juveniles Prosecuted in Adult Criminal Court tables consist of criminal and traffic cases in county court and criminal cases in district court that reached the point of sentencing in 2015. Cases with multiple charges are counted once per case and reported as the most severe offense. Cases for juveniles ages 13 and below must be filed and stay in juvenile court; however, judges have the authority to allow these cases in criminal court. Therefore, only juveniles ages 14 through 17 at the time of the offense appear in adult criminal court data, with rare exceptions.

	Juveniles Prosecuted in Adult Criminal Court by Case Type District													
			A	All Cases	Ti	raffic	Misde	emeanor	Fe	elony				
District	Demographic	Cohort	#	% of Total*	#	% of Cohort	#	% of Cohort	#	% of Cohort				
	Age Group	17	14	100%	0	0%	5	100%	9	100%				
		Female	1	9%	0	0%	0	0%	1	17%				
	Gender	Male	10	91%	0	0%	5	100%	5	83%				
D5		Unknown	3		0		0		3					
		Hispanic	3	33%	0	0%	1	25%	2	40%				
	Race/Ethnicity	White	6	67%	0	0%	3	75%	3	60%				
		Unknown	5		0		1		4					
	District Total     14     100%     0     100%     5     100%     9     100%													

\*Percent of total cases is calculated using the valid percent within the demographic (cases with unknown gender or unknown race/ethnicity are not included).

	Juveniles Prosecuted in Adult Criminal Court by Case Type and Age Group County												
rict			All Cases	Traffic	Misdemeanor	Felony							
District	County	Cohort	# Cases	# Cases	# Cases	# Cases							
	Boone	17	1	0	1	0							
	Hamilton	17	3	0	0	3							
D5	Platte	17	6	0	3	3							
	Saunders	17	2	0	1	1							
	York	17	2	0	0	2							

	Juveniles Prosecuted in Adult Criminal Court by Case Type and Gender County												
rict	0		All Cases	Traffic	Misdemeanor	Felony							
District	County	Cohort	# Cases	# Cases	# Cases	# Cases							
	Boone	Male	1	0	1	0							
	Hamilton	Unknown	3	0	0	3							
Dr	Platte	Male	6	0	3	3							
D5	Saunders	Female	1	0	0	1							
	Saunders	Male	1	0	1	0							
	York	Male	2	0	0	2							

	Juveniles Prosecuted in Adult Criminal Court by Case Type and Race/Ethnicity County												
rict			All Cases	Traffic	Misdemeanor	Felony							
District	County	Cohort	# Cases	# Cases	# Cases	# Cases							
	Boone	White	1	0	1	0							
	Hamilton	Unknown	3	0	0	3							
	D1-44-	Hispanic	3	0	1	2							
Dr	Platte	White	3	0	2	1							
D5	C 1	White	1	0	0	1							
	Saunders	Unknown	1	0	1	0							
		White	1	0	0	1							
	York	Unknown	1	0	0	1							

Nebraska Juvenile Justice System Statistical Annual Report: 2015

## Part (b) Juveniles Prosecuted in Adult Criminal Court - Sentence

Nebraska Revised Statute 24-1007 (b) Juveniles prosecuted in adult criminal court for felonies, misdemeanors, and traffic offenses. The information shall include juveniles sentenced to terms in adult jails and prisons and juveniles placed on adult probation.

Juveniles Prosecuted in Adult Criminal Court tables include criminal and traffic cases in county court and criminal cases in district court that reached the point of sentencing in 2015. If multiple sentencing types occur within a case (ex. probation/jail), all sentencing types are included.

	Juveniles Prosecuted in Adult Criminal Court by Sentence District													
			A	Il Cases	Pro	bation		Jail	P	rison				
District	Demographic	Cohort	#	% of Total*	#	% of Cohort	#	% of Cohort	#	% of Cohort				
	Age Group	17	18	100%	9	50%	9	50%	0	0%				
		Female	1	8%	1	100%	0	0%	0	0%				
	Gender	Male	12	92%	5	42%	7	58%	0	0%				
D5		Unknown	5		3	60%	2	40%	0	0%				
		Hispanic	4	36%	1	25%	3	75%	0	0%				
	Race/Ethnicity	White	7	64%	4	57%	3	43%	0	0%				
		Unknown	7		4	57%	3	43%	0	0%				
District 7	District Total     18     100%     9     50%     9     50%     0     0%													

\*Percent of total cases is calculated using the valid percent within demographic (cases with unknown gender or unknown race/ethnicity are not included).

	Juveniles Prosecuted in Adult Criminal Court by Sentence and Age Group County												
District	District County Cohort All Cases Probation Jail Prison												
District	District County Cohort # Cases # Cases # Cases # Cases												
	Boone	17	2	1	1	0							
	Hamilton	17	5	3	2	0							
D5	Platte	17	7	2	5	0							
	Saunders     17     2     2     0     0												
	York 17 2 1 1 0												

	Juveniles Pro	secuted in Ad	lult Criminal ( County	Court by Sente	nce and Gende	r							
District	District County Cohort All Cases Probation Jail Prison												
District	District County Conort # Cases # Cases # Cases # Cases												
	Boone	Male	2	1	1	0							
	Hamilton	Unknown	5	3	2	0							
Dr	Platte	Male	7	2	5	0							
D5	Saunders	Female	1	1	0	0							
	Male 1 1 0 0												
	YorkMale2110												

	Juveniles Prosecuted in Adult Criminal Court by Sentence and Race/Ethnicity County										
District	Country	Cohort	All Cases	Probation	Jail	Prison					
District	County	Conort	# Cases	# Cases	# Cases	# Cases					
	Boone	White	2	1	1	0					
	Hamilton	Unknown	5	3	2	0					
		Hispanic	4	1	3	0					
Dr	Platte	White	3	1	2	0					
D5	C 1	White	1	1	0	0					
	Saunders	Unknown	1	1	0	0					
	¥1-	White	1	1	0	0					
	York	Unknown	1	0	1	0					

89

## Part (c) Motions to Transfer Courts and Transfers

*Nebraska Revised Statute 24-1007 (c) The number of motions to transfer and the number of cases transferred to adult court from juvenile court and from adult criminal court to juvenile court.* 

The data for Motions to Transfer Cases and Cases Transferred consists of county court and district court adult criminal cases and county court and separate juvenile court juvenile cases within the same county. Motions to transfer cases and cases transferred that were entered in 2015 were included in the file. Cases may have been filed previously and transferred in 2015. There can be multiple motions to transfer a case and all are reported; transfers occur once per case.

			Motio	ns to Transfe D	er Courts ar Pistrict	nd Transfers					
District					Court to Court		Adult Court to Juvenile Court				
District	Demographic	Cohort	Motion to	o Transfer	Trans	ferred	Motion t	o Transfer	Trans	ferred	
			#	%	#	%	#	%	#	%	
	A ma C marin	16	4	36%	0	0%	0	0%	1	33%	
	Age Group	17	7	64%	2	100%	1	100%	2	67%	
		Female	4	36%	0	0%	0	0%	1	50%	
	Gender	Male	7	64%	2	100%	1	100%	1	50%	
D5		Unknown	0		0		0		1		
		Hispanic	4	40%	0	0%	0	0%	0	0%	
	Race/Ethnicity	White	6	60%	2	100%	0	0%	2	100%	
		Unknown	1		0		1		1		
District T	'otal		11	100%	2	100%	1	100%	3	100%	

	Motions to Transfer Courts and Transfers by Age Group										
	County										
			Juvenile Court	to Adult Court	Adult Court to	Juvenile Court					
District	County	Cohort	Motion to Transfer	Transferred	Motion to Transfer	Transferred					
	Colfax	17	3	0	Adult Court to Juvenile C Motion to Transfer	0					
	Collax	16	4	0	0	0					
	Hamilton	16	0	0	0	1					
D5	Nance	17	0	0	1	1					
	Platte	17	1	1	0	0					
	Seward	17	2	0	0	0					
	York	17	1	1	0	1					

	Motions to Transfer Courts and Transfers by Gender County										
			Juvenile Court	to Adult Court	Adult Court to	Juvenile Court					
District	County	Cohort	Motion to Transfer	Transferred	Motion to Transfer	Transferred					
	Colfax	Female	2	0	0	0					
	Collax	Male	5	0	0	0					
-	Hamilton	Unknown	0	0	0	1					
Dr	Nance	Male	0	0	1	1					
D5	Platte	Male	1	1	0	0					
	Seward	Female	2	0	0	0					
	Vouls	Female	0	0	0	1					
	York	Male	1	1	0	0					

	Motions to Transfer Courts and Transfers by Race/Ethnicity County									
				to Adult Court	Adult Court to	Juvenile Court				
District	County	Cohort	Initial TransferTransferredInitial TransferTransferspanic400			Transferred				
		Hispanic	ispanic 4 0		0	0				
	Colfax	White	2	0	0	0				
		Unknown			0	0				
Dr	Hamilton	White	0	0	0	1				
D5	Nance	Unknown	0	0	1	1				
	Platte	White	1	1	0	0				
	Seward	White	2	0	0	0				
	York	White	1	1	0	1				

91

### Part (d) Probation - Cases

Nebraska Revised Statute 24-1007 (d) Juveniles placed on juvenile probation, the number of juveniles on probation in out-of-home care, the number of juveniles completing probation, the number of motions to revoke probation and probation revocations, and the average length of time on probation.

Juvenile Probation Activity - <u>Cases</u> tables consist of juvenile probation cases in county court and separate juvenile court that had the following activities during the year: placed on probation, out-of-home placement, motions to revoke, probation revoked, or satisfactory release. Probation cases may have multiple motions to revoke probation and multiple probation revocations. Cases may have been ordered to probation in previous years. All probation types are included.

				Ju	venile Prol	bation Act District	ivity - Case	es				
Dis-	Demo-	Cohort	Place Prob	ed on ation		f-home ment		ons to roke		ation oked		actory ease
trict	graphic	Collort	# of Cases	% of Total*	# of Cases	% of Total*	# of Cases	% of Total*	# of Cases	% of Total*	# of Cases	% of Total*
		10 & under	1	0%	0	0%	0	0%	0	0%	2	1%
		11-13	38	12%	10	32%	18	15%	0	0%	24	11%
	Age Group	14-15	110	35%	10	32%	52	43%	0	0%	68	31%
		16	91	29%	9	29%	34	28%	0	0%	80	37%
		17	76	24%	2	6%	18	15%	0	0%	45	21%
		Female	79	28%	3	10%	18	17%	0	0%	61	30%
D5	Gender	Male	208	72%	27	90%	90	83%	0	0%	143	70%
		Unknown	29		1		14		0		15	
		Am. Indian	1	0%	0	0%	0	0%	0	0%	3	2%
		Black	8	3%	1	3%	2	2%	0	0%	5	3%
	Race/ Ethicity	Hispanic	66	24%	13	43%	34	33%	0	0%	49	25%
		White	201	73%	16	53%	68	65%	0	0%	143	72%
		Unknown	40		1		18		0	0%	19	
	District	Total	316	114%	31	103%	122	117%	0	0%	219	110%

\*Percent of total cases is calculated using the valid percent (cases with unknown gender or unknown race/ethnicity are not included).

		Juve	enile Probation by Age Cour		S		
District	County	Age Group	Placed on Probation	Out-of-home Placement	Motions to Revoke	Probation Revoked	Satisfactory Release
		10 & under	0	0	0	0	1
		11-13	2	0		1	
	Boone	14-15	2	0	1	0	1
		16	4	0	3	1 0 3 0	1
D5		17	3	0	0	0	1
		11-13	0	0	0	0	1
	Butler	14-15	9	0	1	1 0 3 0 0 0	5
	Butler	16	5	0	3	0	2
		17	5	0	1	0	3

		Juve	enile Probatior by Age Cou		S		
District	County	Age Group	Placed on Probation	Out-of-home Placement	Motions to Revoke	Probation Revoked	Satisfactory Release
		11-13	7	5	5	0	6
	0.16	14-15	15	0	13	0	12
	Colfax	16	14	0	8	0	15
		17	8	0	2	0	4
		11-13	4	1	0	0	1
	TT 11.	14-15	8	3	1	0	6
	Hamilton	16	12	0	3	0	10
		17	2	0	0	0	2
_		11-13	4	0	3	0	4
		14-15	4	0	5	0	3
	Merrick	16	8	2	6	0	6
		17	9	0	7	0	2
		10 & under	1	0	0	0	0
		11-13	2	1	3	0	0
	Nance	14-15	4	0	2	0	2
		16	2	0	0	0	Release     6     12     15     4     1     6     10     2     4     3     6     2     4     0     0     0     0     0
		17	3	0	0	0	
	Dlatta	11-13	11	3	7	0	2
D5		14-15	33	6	19	0	10
Cont.	Platte	16	24	6	8	0	
		17	15	1	6	0	
		14-15	4	0	0	0	
	Polk	16	1	0	0	0	2
		17	0	0	0	0	
		11-13	3	0	0	0	6
		14-15	10	0	3	0	
	Saunders	16	5	0	3	0	
		17	1	0	0	0	5
		11-13	2	0	0	0	2
		14-15	13	0	7	0	
	Seward	16	7	0	0	0	
		17	18	0	1	0	
		10 & under	0	0	0	0	
		11-13	3	0	0	0	
	York	14-15	8	1	0	0	
		16	9	1	0	0	
		17	12	1	1	0	

	Juvenile Probation Activity - Cases by Gender County Pleased on Out of home Mations to Production Setisfactory											
District	County	Gender	by Gender County Gender Placed on Out-of-home Motions to Probation Sat		Satisfactory Release							
	Boone	Female	5	0	0	0	4					
	Boone	Male	6	0	4	0	1					
	Butler	Female	2	0	0	0	6					
	Dutter	Male	17	0	5	0	5					
		Female	4	0	5	0	6					
	Colfax	Male	39	5	22	0	31					
		Unknown	1	0	1	0	0					
	Hamilton	Female	9	0	0	0	4					
	Hamilton	Male	17	4	4	0	15					
		Female	3	1	3	0	3					
	Merrick	Male	6	0	7	0	5					
		Unknown	16	1	11	Revoked     Release       0     4       0     1       0     6       0     5       0     6       0     5       0     6       0     31       0     0       0     4       0     31       0     0       0     4       0     15       0     3       0     7       0     7       0     2       0     19       0     19       0     1       0     1       0     4       0     4       0     4       0     4       0     13						
	Nance	Female	7	1	5	0	0					
D5		Male	5	0	0	0	2					
		Female	21	0	3	0	19					
	Platte	Male	57	16	35	0	20					
		Unknown	5	0	2	0	1					
	Polk	Male	1	0	0	0	1					
	POIK	Unknown	4	0	0	0	5					
		Female	4	0	1	0	4					
	Saunders	Male	Female2103Male571635Unknown502Male100Unknown400Female401Male1405Unknown100Female1201	0	13							
		Unknown	1	0	0	0	0					
		Female	12	0	1	0	10					
	Seward	Male	26	0	7	0	36					
		Unknown	2	0	0	0	2					
	York	Female	12	1	0	0	5					
	IOTK	Male	20	2	1	0	14					

	Juvenile Probation Activity - Cases by Race/Ethnicity County Placed on Out-of-home Motions to Probation Satisfactory											
District	County	Gender	Placed on Probation	Out-of-home Placement	Motions to Revoke	Probation Revoked	Satisfactory Release					
		Hispanic	1	0	0	0	0					
	Boone	White	10	0	3	0	5					
		Unknown	0	0	1	0	0					
	D (1	Hispanic	1	0	0	0	5					
	Butler	White	18	0	5	0	6					
		Black	0	0	0	0	1					
	0.16	Hispanic	34	5	25	0	31					
	Colfax	White	8	0	2	0	5					
		Unknown	2	0	1	0	0					
		Black	0	0	0	0	1					
	Hamilton	White	26	4	4	0	5     0     5     6     1     31     5     0     1     31     5     0     1     16     2     8     7     0     2     3     0     12     22     3     1     5     1     5     1     5     17					
		Unknown	0	0	0	0	2					
	Merrick	White	9	1	10	0	8 7					
	Merrick	Unknown	16	1	11	0	7					
	N	Hispanic	1	1	3	0	2 8 7 0 0 2					
D5	Nance	White	11	0	2	0	Release     0     5     0     5     6     1     31     5     0     1     31     5     0     1     16     2     8     7     0     2     3     0     12     22     3     1     1     5					
20		Am. Indian	1	0	0	0	3					
		Black	1	0	1	0	0					
	Platte	Hispanic	25	6	5	0	12					
		White	43	10	30	0	22					
		Unknown	13	0	4	0	3					
	D - 11-	White	1	0	0	0	1					
	Polk	Unknown	4	0	0	0	5					
	C	White	16	0	5	0	17					
	Saunders	Unknown	3	0	1	0	0					
		Black	1	0	1	0	0					
	C azu	Hispanic	1	0	1	0     17       0     0       0     0	0					
	Seward	White	36	0	6	0	46					
		Unknown	2	0	0	0	2					
		Black	6	1	0	0	3					
	York	Hispanic	3	1	0	0	1					
		White	23	1	1	0	15					

### Part (d) Probation - Youth

Nebraska Revised Statute 24-1007 (d) Juveniles placed on juvenile probation, the number of juveniles on probation in out-of-home care, the number of juveniles completing probation, the number of motions to revoke probation and probation revocations, and the average length of time on probation.

The Juvenile Probation Activity - <u>Youth</u> data is provided from the Office of Probation's case management system, Nebraska Probation Application for Community Safety (NPACS). The table reports the number and percent of youth with various activity during the year. Youth are counted once in each category, regardless of the number of out-of-home placements, motions to revoke, or cases they may have in the court system. Age groups report age at the time of arrest, with the exception of the average length of probation, which reports age at the time of exit from probation.

					Juvenile	e Probati Di	on Activ strict	vity - You	ıth					
District	Demo-	Cohort	Place Prob		Out-of Place	f-home ment		ons to oke	Prob Revo			actory ease		e Length bation*
Dist	graphic	Conort	# of Youth	% of Total	# of Youth	% of Total	# of Youth	% of Total	# of Youth	% of Total	# of Youth	% of Total	# of Youth	Months
		10 & under	1	0%	2	2%	1	1%	0	0%	2	1%	0	0
		11-13	27	12%	28	34%	12	17%	0	0%	23	14%	8	8
	Age	14-15	78	35%	33	40%	27	39%	0	0%	55	34%	33	9
	Group	16	65	29%	15	18%	21	30%	0	0%	51	31%	35	9
		17	52	23%	5	6%	8	12%	0	0%	33	20%	60	9
		18	1	0%	0	0%	0	0%	0	0%	0	0%	66	13
	Gender	Female	66	29%	21	25%	12	17%	0	0%	53	32%	64	10
D5	Gender	Male	158	71%	62	75%	57	83%	0	0%	111	68%	138	11
		Am. Indian	3	1%	1	1%	0	0%	0	0%	4	2%	5	14
	Race	Black	7	3%	5	6%	7	10%	0	0%	5	3%	9	8
	Race	White	169	75%	58	70%	45	65%	0	0%	115	70%	135	10
		Other	45	20%	19	23%	17	25%	0	0%	40	24%	53	11
	Eth a i aiter	Hispanic Origin	53	24%	20	24%	18	26%	0	0%	42	26%	56	11
	Ethnicity –	Non-His- panic	171	76%	63	76%	51	74%	0	0%	122	74%	146	10
Dis	trict Totals		224	100%	83	100%	69	100%	0	0%	164	100%	202	10

\*Probation is terminated at 19 years of age. The age group for 18 year olds average length of probation includes 18 and 19 year olds.

Youth Level of Service/Case Management Inventory (YLS/CMI) is an assessment tool used to determine the level of risk and appropriate placement for youth on probation. The following table shows the classification results of youth upon entry and exit from probation.

	Classification based on Youth L Case Management Invent		rice/			
District	Diale Catagory	Initial Cla	ssification	Final Classification		
District	Risk Category	#	%	#	%	
	Juvenile Community-Based Intervention (high risk)	88	39%	73	36%	
D5	Juvenile Community-Based Resource (low risk)	115	51%	106	52%	
	Other*	21	9%	23	11%	
Total Youth		224	100%	202	100%	

\*No YLS/CMI assessment completed prior to termination of probation due to a brief probation term or successful completion of pre-adjudicated services.

As a part of the Interstate Compact on the Placement of Children (ICPC), Nebraska monitors youth from out of state. These are notated in county tables as "out of state."

		Juv	enile Proba	Coun	•	Age Gloup			
District	County	Cohort	Placed on Probation	Out-of- home Placement	Motions to Revoke	Probation Revoked	Satisfacto- ry Release	Average I Proba	
Ι			# of Youth	# of Youth	# of Youth	# of Youth	# of Youth	# of Youth	Mont
		10 & under	0	0	0	0	1	0	0
		11-13	2	1	0	0	1	1	17
	Deene	14-15	2	0	0	0	0	1	17
	Boone	16	3	1	0	0	2	0	0
		17	2	0	0	0	1	2	8
		18	0	0	0	0	0	1	6
		10 & under	0	0	1	0	0	0	0
		11-13	0	0	1	0	2	1	6
5	D (1	14-15	4	0	1	0	3	1	16
D5	Butler	16	4	1	2	0	2	2	7
		17	4	0	1	0	3	2	11
		18	0	0	0	0	0	7	11
		10 & under	0	1	0	0	0	0	0
		11-13	4	5	3	0	7	2	4
	0.16	14-15	13	4	7	0	12	8	9
	Colfax	16	10	2	4	0	9	11	11
		17	6	0	1	0	4	10	7
		18	0	0	0	0	0	8	11

		Juv	enile Proba	Coun		Age Group			
District	County	Cohort	Placed on Probation	Out-of- home Placement	Motions to Revoke	Probation Revoked	Satisfacto- ry Release	Average I Proba	
н			# of Youth	# of Youth	# of Youth	# of Youth	# of Youth	# of Youth	Months
		11-13	4	2	0	0	1	0	0
		14-15	6	2	4	0	5	3	7
	Hamilton	16	11	3	2	0	8	4	6
		17	2	1	0	0	3	6	6
		18	0	0	0	0	0	5	14
		11-13	3	3	4	0	3	0	0
		14-15	5	2	1	0	1	3	8
	Merrick	16	7	2	3	0	3	2	14
		17	5	0	2	0	1	3	16
		18	0	0	0	0	0	6	15
		10 & Under	1	0	0	0	0	0	0
		11-13	2	1	0	0	0	0	0
	N	14-15	2	1	1	0	2	0	0
	Nance	16	2	0	0	0	0	2	9
		17	3	1	0	0	0	0	0
_		18	0	0	0	0	0	1	22
ned		11-13	5	8	3	0	2	0	0
D5 continued		14-15	21	10	6	0	9	6	13
)5 cc	Platte	16	13	1	2	0	11	4	10
		17	5	0	1	0	3	17	11
		18	0	0	0	0	0	11	13
		14-15	4	0	0	0	1	1	6
	- 11	16	1	0	0	0	0	0	0
	Polk	17	0	0	0	0	1	0	0
		18	0	0	0	0	0	1	15
		11-13	1	2	0	0	3	1	9
		14-15	9	4	4	0	4	1	12
	Saunders	16	3	4	1	0	1	2	4
		17	1	1	0	0	4	4	10
		18	0	0	0	0	0	4	11
		11-13	2	1	0	0	2	1	3
		14-15	6	6	2	0	13	8	7
	Seward	16	4	0	1	0	7	5	9
		17	15	2	1	0	9	4	8
		18	0	0	0	0	0	16	12
		10	U	U	U	U	U	10	14

		Juv	enile Probat	tion Activity Coun	•	Age Group			
District	County	Cohort	Placed on Probation	Out-of- home Placement	Motions to Revoke	Probation Revoked	Satisfacto- ry Release	Average I Proba	
П			# of Youth	# of Youth	# of Youth	# of Youth	# of Youth	# of Youth	Months
		10 & under	0	1	0	0	1	0	0
led		11-13	4	5	1	0	2	2	12
Itinu	37 1	14-15	6	4	1	0	5	1	2
D5 Continued	York	16	7	1	6	0	8	3	11
D5		17	9	0	2	0	4	12	7
		18	1	0	0	0	0	6	19

			Juvenile Pro	obation Act Cou	ivity - Youth inty	by Gender			
District	County	Cohort	Placed on Probation	Out-of- home Placement	Motions to Revoke	Probation Revoked	Satisfacto- ry Release	Average I Proba	
-			# of Youth	# of Youth	# of Youth	# of Youth	# of Youth	# of Youth	Months
	Boone	Female	5	0	0	0	4	4	10
		Male	4	2	0	0	1	1	17
	Butler	Female	3	0	1	0	4	4	9
	Dutter	Male	9	1	5	0	6	9	10
	Colfax	Female	4	4	3	0	8	8	9
	Collax	Male	29	8	12	0	24	31	9
	Hamilton	Female	8	2	0	0	4	4	7
	папппоп	Male	15	6	6	0	13	14	9
	Manui da	Female	5	1	1	0	2	5	15
	Merrick	Male	15	6	9	0	6	9	13
2	NT	Female	5	1	1	0	0	0	0
D5	Nance	Male	5	2	0	0	2	3	13
	DI	Female	11	5	1	0	12	17	11
	Platte	Male	33	14	11	0	13	21	12
	D 11	Female	1	0	0	0	1	1	6
	Polk	Male	4	0	0	0	1	1	15
	0 1	Female	3	2	2	0	3	3	11
	Saunders	Male	11	9	3	0	9	9	9
		Female	10	3	1	0	8	10	7
	Seward	Male	17	6	3	0	23	24	10
		Female	11	3	2	0	7	8	8
	York	Male	16	8	8	0	13	16	12

Nebraska Juvenile Justice System Statistical Annual Report: 2015

		J	uvenile Prot	oation Activ Count	•	by Race			
District	County	Cohort	Placed on Probation	Out-of- home Placement	Motions to Revoke	Probation Revoked	Satisfacto- ry Release	Average I Proba	
н			# of Youth	# of Youth	# of Youth	# of Youth	# of Youth	# of Youth	Months
	Boone	White	9	1	0	0	5	5	11
	Doone	Other	0	1	0	0	0	0	0
		Black	1	0	2	0	0	1	12
	Butler	White	10	1	4	0	8	10	10
		Other	1	0	0	0	2	2	11
		Am. Indian	2	0	0	0	1	2	15
	Colfax	Black	0	0	0	0	1	1	2
	Collax	White	5	2	3	0	4	4	7
		Other	26	10	12	0	26	32	9
	Hamilton	Am. Indian	0	0	0	0	1	1	14
	Hamilton	White	23	8	6	0	16	17	8
		Black	1	0	0	0	0	0	0
	Merrick	White	18	6	10	0	8	14	14
		Other	1	1	0	0	0	0	0
D5	N	White	9	2	1	0	2	2	9
	Nance	Other	1	1	0	0	0	1	22
		Am. Indian	1	1	0	0	2	2	14
	יי ות	Black	0	0	1	0	0	1	9
	Platte	White	29	13	7	0	13	19	11
		Other	14	5	4	0	10	16	12
	Polk	White	5	0	0	0	2	2	11
	0 1	Black	1	0	0	0	0	0	0
	Saunders	White	13	11	5	0	12	12	9
		Black	1	0	1	0	0	0	0
	Seward	White	24	9	2	0	30	33	10
		Other	2	0	1	0	1	1	6
		Black	3	5	3	0	4	6	8
	York	White	24	5	7	0	15	17	10
		Other	0	1	0	0	1	1	29

		Juven	ile Probatio	on Activity -	Youth by E	thnicity			
				County					
District	County	Cohort	Placed on Probation	Out-of- home Placement	Motions to Revoke	Probation Revoked	Satisfactory Release	Average L Probat	
П			# of Youth	# of Youth	# of Youth	# of Youth	# of Youth	# of Youth	Months
	Boone	Hispanic Origin	0	1	0	0	0	0	0
	boone	Non-Hispanic	9	1	0	0	5	5	11
	Butler	Hispanic Origin	1	0	0	0	3	3	11
	Butter	Non-Hispanic	11	1	6	0	7	10	10
	Colfax	Hispanic Origin	27	10	13	0	26	32	9
	Collax	Non-Hispanic	6	2	2	0	6	7	9
	Hamilton	Non-Hispanic	23	8	6	0	17	18	8
	Merrick	Hispanic Origin	3	0	0	0	0	1	16
	WIEITICK	Non-Hispanic	17	7	10	0	8	13	13
D5	Nance	Hispanic Origin	1	1	0	0	0	1	22
Д	Nance	Non-Hispanic	9	2	1	0	2	2	9
	Platte	Hispanic Origin	14	5	4	0	11	17	12
	Platte	Non-Hispanic	30	14	8	0	14	21	11
	Polk	Non-Hispanic	5	0	0	0	2	2	11
	Saunders	Hispanic Origin	2	1	0	0	0	0	0
	Saunders	Non-Hispanic	12	10	5	0	12	12	9
	Seward	Hispanic Origin	2	0	1	0	1	1	6
	Seward	Non-Hispanic	25	9	3	0	30	33	10
	York	Hispanic Origin	3	2	0	0	1	1	29
	IOIK	Non-Hispanic	24	9	10	0	19	23	10

### Part (e) Juveniles With Access to Counsel

*Nebraska Revised Statute 24-1007 (e) juveniles with and without access to counsel in juvenile and adult court, both appointed and retained.* 

The Juveniles with Access to Counsel table displays the percent of juveniles represented by an attorney in criminal cases from county court and district court and juvenile cases from county court and separate juvenile court. Data includes new cases filed and cases transfered from one county to another during calendar year 2015. Cases filed in 2015 may not have reached the sentencing/adjudication stage of proceedings.

				Juveniles W	/ith Access District	to Counsel				
				Criminal C	Court Cases			Juvenile C	Court Cases	
District	Demo- graphic	Cohort	Total Criminal Court Cases	# Without Counsel	# With Counsel	% With Counsel	Total Juvenile Court Cases	# Without Counsel	# With Counsel	% With Counsel
		10 & under	0	0	0	0%	3	1	2	67%
		11-13	0	0	0	0%	67	26	41	61%
	Age Group	14-15	0	0	0	0%	167	95	72	43%
		16	12	10	2	17%	152	95	57	38%
		17	37	23	14	38%	148	89	59	40%
		Female	10	10	0	0%	156	104	52	33%
D5	Gender	Male	30	19	11	37%	348	188	160	46%
		Unknown	9	4	5	56%	33	14	19	58%
		Am. Indian	0	0	0	0%	3	1	2	67%
		Black	0	0	0	0%	9	6	3	33%
	Race/ Ethnicity	Hispanic	14	9	5	36%	111	60	51	46%
		White	17	14	3	18%	339	212	127	37%
		Unknown	18	10	8	44%	75	27	48	64%
	District Tot	al	49	33	16	33%	537	306	231	43%

			Juvenile	s With Acces	ss to Counse County	el by Age Gi	oup			
				Criminal C	Court Cases			Juvenile Co	urt Cases	
District	County	Cohort	Total Cases	# Without Counsel	# With Counsel	% With Counsel	Total Cases	# Without Counsel	# With Counsel	% With Counse
		10 & under	0	0	0	0%	1	0	1	100%
		11-13	0	0	0	0%	4	1	3	75%
	Boone	14-15	0	0	0	0%	5	3	2	40%
		16	0	0	0	0%	6	4	2	33%
		17	0	0	0	0%	4	3	1	25%
-		11-13	0	0	0	0%	1	0	1	100%
	-	14-15	0	0	0	0%	9	6	3	33%
	Butler	16	2	2	0	0%	8	1	7	88%
		17	2	2	0	0%	5	2	3	60%
_		11-13	0	0	0	0%	11	1	10	91%
		14-15	0	0	0	0%	19	9	10	53%
	Colfax	16	4	4	0	0%	20	8	12	60%
		17	7	5	2	29%	18	10	8	44%
-		11-13	0	0	0	0%	5	2	3	60%
	<b>TT</b> 1	14-15	0	0	0	0%	10	5	5	50%
	Hamilton	16	1	1	0	0%	14	9	5	36%
D5		17	7	3	4	57%	6	4	2	33%
-		11-13	0	0	0	0%	5	3	2	40%
		14-15	0	0	0	0%	8	1	7	88%
	Merrick	16	0	0	0	0%	9	4	5	56%
		17	1	1	0	0%	10	2	8	80%
-		10 & under	0	0	0	0%	1	1	0	0%
		11-13	0	0	0	0%	1	0	1	100%
	Nance	14-15	0	0	0	0%	5	3	2	40%
		16	2	2	0	0%	2	1	1	50%
		17	2	1	1	50%	3	1	2	67%
-		11-13	0	0	0	0%	29	14	15	52%
		14-15	0	0	0	0%	70	49	21	30%
	Platte	16	1	1	0	0%	61	50	11	18%
		17	10	4	6	60%	62	47	15	24%
-		14-15	0	0	0	0%	6	6	0	0%
	Polk	16	0	0	0	0%	1	1	0	0%
		17	2	2	0	0%	0	0	0	0%

			Juveniles		ss to Counse County	el by Age G	roup			
					Court Cases			Juvenile Co	urt Cases	
District	County	Cohort	Total Cases	# Without Counsel	# With Counsel	% With Counsel	Total Cases	# Without Counsel	# With Counsel	% With Counsel
		10 & under	0	0	0	0%	1	0	1	100%
		11-13	0	0	0	0%	4	1	3	75%
	Saunders	14-15	0	0	0	0%	11	1	10	91%
		16	0	0	0	0%	9	3	6	67%
		17	2	1	1	50%	4	0	4	100%
		11-13	0	0	0	0%	2	1	1	50%
D5	<b>a</b> 1	14-15	0	0	0	0%	13	6	7	54%
Cont.	Seward	16	0	0	0	0%	12	7	5	42%
		17	0	0	0	0%	18	9	9	50%
		11-13	0	0	0	0%	5	3	2	40%
	<b>TT</b> 1	14-15	0	0	0	0%	11	6	5	45%
	York	16	2	0	2	100%	10	7	3	30%
		17	4	4	0	0%	18	11	7	39%

			Juvenil		cess to Cour County	isel by Geno	ler			
				Criminal C	Court Cases			Juvenile Co	urt Cases	
District	County	Cohort	Total Cases	# Without Counsel	# With Counsel	% With Counsel	Total Cases	# Without Counsel	# With Counsel	% With Counsel
	D	Female	0	0	0	0%	6	3	3	50%
	Boone	Male	0	0	0	0%	14	8	6	43%
-		Female	2	2	0	0%	2	0	2	100%
	Butler	Male	0	0	0	0%	21	9	12	57%
		Unknown	2	2	0	0%	0	0	0	0%
-		Female	0	0	0	0%	13	4	9	69%
	Colfax	Male	10	8	2	20%	55	24	31	56%
D5		Unknown	1	1	0	0%	0	0	0	0%
-		Female	2	2	0	0%	12	9	3	25%
	Hamilton	Male	3	2	1	33%	23	11	12	52%
		Unknown	3	0	3	100%	0	0	0	0%
		Female	0	0	0	0%	6	4	2	33%
	Merrick	Male	1	1	0	0%	5	1	4	80%
		Unknown	0	0	0	0%	21	5	16	76%

			Juvenil		cess to Coun County	isel by Geno	ler			
					Court Cases			Juvenile Co	urt Cases	
District	County	Cohort	Total Cases	# Without Counsel	# With Counsel	% With Counsel	Total Cases	# Without Counsel	# With Counsel	% With Counsel
	ŊŢ	Female	1	1	0	0%	6	4	2	33%
	Nance	Male	3	2	1	33%	6	2	4	67%
-		Female	2	2	0	0%	70	56	14	20%
	Platte	Male	9	3	6	67%	145	100	45	31%
		Unknown	0	0	0	0%	7	4	3	43%
-		Female	1	1	0	0%	1	1	0	0%
	Polk	Male	0	0	0	0%	1	1	0	0%
D5 Cont.		Unknown	1	1	0	0%	5	5	0	0%
Cont.	0 1	Female	0	0	0	0%	6	1	5	83%
	Saunders	Male	2	1	1	50%	23	4	19	83%
-	0 1	Female	0	0	0	0%	16	10	6	38%
	Seward	Male	0	0	0	0%	29	13	16	55%
-		Female	2	2	0	0%	18	12	6	33%
	York	Male	2	2	0	0%	26	15	11	42%
		Unknown	2	0	2	100%	0	0	0	0%

#### Juveniles With Access to Counsel by Race/Ethnicity County

				Criminal C	Court Cases		Juvenile Court Cases				
District	County	Cohort	Total Cases	# Without Counsel	# With Counsel	% With Counsel	Total Cases	# Without Counsel	# With Counsel	% With Counse	
		Hispanic	0	0	0	0%	1	0	1	100%	
	Boone	White	0	0	0	0%	16	9	7	44%	
		Unknown	0	0	0	0%	3	2	1	33%	
		Hispanic	0	0	0	0%	1	1	0	0%	
	Butler	White	1	1	0	0%	22	8	14	64%	
		Unknown	3	3	0	0%	0	0	0	0%	
		Am. Indian	0	0	0	0%	1	0	1	100%	
	0.16	Hispanic	9	7	2	22%	49	18	31	63%	
	Colfax	White	1	1	0	0%	14	9	5	36%	
		Unknown	1	1	0	0%	4	1	3	75%	
		White	2	2	0	0%	29	19	10	34%	
	Hamilton	Unknown	6	2	4	67%	6	1	5	83%	
		Hispanic	0	0	0	0%	2	0	2	100%	
	Merrick	White	1	1	0	0%	20	5	15	75%	
		Unknown	0	0	0	0%	10	5	5	50%	
		White	2	2	0	0%	12	6	6	50%	
	Nance	Unknown	2	1	1	50%	0	0	0	0%	
		Am. Indian	0	0	0	0%	2	1	1	50%	
D5		Black	0	0	0	0%	3	3	0	0%	
	Platte	Hispanic	4	1	3	75%	52	37	15	29%	
		White	6	3	3	50%	139	106	33	24%	
		Unknown	1	1	0	0%	26	13	13	50%	
		Hispanic	0	0	0	0%	1	1	0	0%	
	Polk	White	0	0	0	0%	5	5	0	0%	
		Unknown	2	2	0	0%	1	1	0	0%	
		Hispanic	1	1	0	0%	0	0	0	0%	
	Saunders	White	0	0	0	0%	16	3	13	81%	
		Unknown	1	0	1	100%	13	2	11	85%	
		Black	0	0	0	0%	4	1	3	75%	
		Hispanic	0	0	0	0%	1	1	0	0%	
	Seward	White	0	0	0	0%	38	21	17	45%	
		Unknown	0	0	0	0%	2	0	2	100%	
		Black	0	0	0	0%	2	2	0	0%	
		Hispanic	0	0	0	0%	4	2	2	50%	
	York	White	4	4	0	0%	28	21	7	25%	
		Unknown	2	0	2	100%	10	2	8	80%	

Nebraska Juvenile Justice System Statistical Annual Report: 2015

## Part (a) Adjudication of Juvenile Petitions

Nebraska Revised Statute 24-1007 (a) Juveniles prosecuted in juvenile court under subdivision (1), (2), (3), or (4) of section 43-247, including the total number of filings and adjudications.

The Juvenile Petitions and Adjudications tables report the number of new juvenile cases and corresponding percent of adjudications by case type and demographic for cases filed in 2015. The data consists of both county court and separate juvenile court cases. Cases with multiple charges, pleas or findings are counted once per case. Supplemental petitions are not included in this data set. Cases filed in November or December of 2015 may not have reached the adjudication stage of proceedings.

Number of Juvenile Cases and Adjudication by Case Type District													
District	Demo- graphic	Traffic Offense			Status Offense			М	isdemean	or	Felony		
		# Cases	# Admit	% Admit	# Cases	# Admit	% Admit	# Cases	# Admit	% Admit	# Cases	# Admit	% Admit
	10 & under	0	0	0%	1	1	100%	1	1	100%	1	1	100%
	11-13	0	0	0%	7	5	71%	22	14	64%	3	2	67%
	14-15	1	1	100%	23	19	83%	67	50	75%	14	9	64%
	16	0	0	0%	13	9	69%	62	52	84%	7	4	57%
	17	1	1	100%	11	5	45%	70	51	73%	15	10	67%
	Female	0	0	0%	34	23	68%	65	47	72%	6	5	83%
D6	Male	2	2	100%	20	15	75%	152	116	76%	34	21	62%
	Unknown	0	0	0%	1	1	100%	5	5	100%	0	0	0%
	Am. Indian	0	0	0%	0	0	0%	18	14	78%	3	3	100%
	Asian/P. I.	0	0	0%	0	0	0%	1	1	100%	1	0	0%
	Black	0	0	0%	1	0	0%	6	5	83%	0	0	0%
	Hispanic	1	1	100%	9	7	78%	31	31	100%	2	1	50%
	White	1	1	100%	22	18	82%	99	79	80%	17	16	94%
	Unknown	0	0	0%	23	14	61%	67	38	57%	17	6	35%
District Total		2	2	100%	55	39	71%	222	168	76%	40	26	65%

						Di	strict	6						
			Juver	nile Case	es and A	djudicat			pe and A	.ge Grou	ıp			
			Traffic Offense			Status Offense			М	Misdemeanor			Felony	
District	County	Age Group	# Cases	# Admit	% Admit	# Cases	# Admit	% Admit	#	# Admit	% Admit	# Cases	# Admit	% Admit
D6	Burt	16	0	0	0%	0	0	0%	0	0	0%	2	1	50%
	Cedar	14-15	0	0	0%	0	0	0%	1	1	100%	1	1	100%
		16	0	0	0%	0	0	0%	3	3	100%	0	0	0%
		17	1	1	100%	0	0	0%	5	4	80%	1	1	100%
	Dakota	11-13	0	0	0%	0	0	0%	7	4	57%	0	0	0%
		14-15	0	0	0%	3	3	100%	26	20	77%	2	2	100%
		16	0	0	0%	3	3	100%	16	14	88%	0	0	0%
		17	0	0	0%	0	0	0%	4	4	100%	0	0	0%
		14-15	1	1	100%	0	0	0%	4	4	100%	0	0	0%
	Dixon	16	0	0	0%	1	1	100%	7	7	100%	0	0	0%
		17	0	0	0%	0	0	0%	5	5	100%	0	0	0%
	Dodge	10 & under	0	0	0%	1	1	100%	0	0	0%	1	1	100%
		11-13	0	0	0%	4	3	75%	12	8	67%	2	1	50%
		14-15	0	0	0%	19	15	79%	29	20	69%	5	1	20%
		16	0	0	0%	7	4	57%	24	20	83%	4	2	50%
		17	0	0	0%	11	5	45%	40	29	73%	10	7	70%
	Thurston	10 & under	0	0	0%	0	0	0%	1	1	100%	0	0	0%
		14-15	0	0	0%	0	0	0%	1	0	0%	3	3	100%
		16	0	0	0%	0	0	0%	1	0	0%	0	0	0%
		17	0	0	0%	0	0	0%	0	0	0%	1	0	0%
	Washing- ton	11-13	0	0	0%	3	2	67%	3	2	67%	1	1	100%
			0	0	0%	1	1	100%	6	5	83%	3	2	67%
		16	0	0	0%	2	1	50%	11	8	73%	1	1	100%
		17	0	0	0%	0	0	0%	16	9	56%	3	2	67%
	1					Adjudic	ation by		ype and		1			1
			m	m or			ounty			1			F 1	
District	County	Gender	#	affic Offer	%	#	tus Offer	%	#	sdemean #	%	#	Felony #	%
Ц	D		Cases	Admit	Admit	Cases	Admit	Admit	Cases	Admit	Admit	Cases	Admit	Admit
D6	Burt Cedar	Male	0	0	0%	0	0	0%	0	0	0%	2	1	50%
		Female	0	0	0%	0	0	0%	4	3	75%	2	2	100%
		Male	1	1	100%	0	0	0%	5	5	100%	0	0	0%
	Dakota	Female	0	0	0%	4	4	100%	18	13	72%	1	1	100%
		Male	0	0	0%	1	1	100%	33	27	82%	1	1	100%
		Unknown	0	0	0%	1	1	100%	2	2	100%	0	0	0%
	Dixon	Female	0	0	0%	1	1	100%	2	2	100%	0	0	0%
		Male	1	1	100%	0	0	0%	13	13	100%	0	0	0%
		Unknown	0	0	0%	0	0	0%	1	1	100%	0	0	0%

Nebraska Juvenile Justice System Statistical Annual Report: 2015

			Juve	enile Ca	ses and		strict cation by		ype and	Gender				
						•	ounty							
ict		-	Tra	ffic Offer	nse	Sta	tus Offer	ıse	Mi	isdemean	or		Felony	
District	County	Gender	# Cases	# Admit	% Admit	# Cases	# Admit	% Admit	# Cases	# Admit	% Admit	# Cases	# Admit	% Admit
	Dodge	Female	0	0	0%	25	16	64%	30	25	83%	2	1	50%
	Douge	Male	0	0	0%	17	12	71%	75	52	69%	20	11	55%
nt.	Thurston	Female	0	0	0%	0	0	0%	1	0	0%	0	0	0%
D6 Cont.	muiston	Male	0	0	0%	0	0	0%	2	1	50%	4	3	75%
Ă	Washing	Female	0	0	0%	4	2	50%	10	4	40%	1	1	100%
	Washing- ton	Male	0	0	0%	2	2	100%	24	18	75%	7	5	71%
		Unknown	0	0	0%	0	0	0%	2	2	100%	0	0	0%
			Juvenil	e Cases	and Adj		on by Ca County	ise Type	and Ra	ce/Ethni	city			
t			Tr	affic Off	ense	1	, tatus Offe	ense	N	ſisdemea	nor		Felony	
District	County	Race	# Cases	# Admit	% Admit	# Cases	# Admit	% Admit	# Cases	# Admit	% Admit	# Cases	# Admit	% Adm
	D.	White	0	0	0%	0	0	0%	0	0	0%	1	1	1009
	Burt	Unknown	0	0	0%	0	0	0%	0	0	0%	1	0	0%
		Black	0	0	0%	0	0	0%	1	0	0%	0	0	0%
	C 1	Hispanic	0	0	0%	0	0	0%	1	1	100%	0	0	0%
	Cedar	White	1	1	100%	0	0	0%	6	6	100%	2	2	100%
		Unknown	0	0	0%	0	0	0%	1	1	100%	0	0	0%
	Dakota	Am. Indian	0	0	0%	0	0	0%	17	13	76%	0	0	0%
		Asian/P. I.	. 0	0	0%	0	0	0%	1	1	100%	0	0	0%
		Black	0	0	0%	0	0	0%	3	3	100%	0	0	0%
		Hispanic	0	0	0%	3	3	100%	17	17	100%	0	0	0%
		White	0	0	0%	3	3	100%	13	8	62%	2	2	100%
		Unknown	0	0	0%	0	0	0%	2	0	0%	0	0	0%
	Dixon	Hispanic	1	1	100%	0	0	0%	7	7	100%	0	0	0%
D6		White	0	0	0%	1	1	100%	9	9	100%	0	0	0%
		Black	0	0	0%	1	0	0%	2	2	100%	0	0	0%
	Dodge	Hispanic	0	0	0%	6	4	67%	5	5	100%	1	0	0%
	Douge	White	0	0	0%	14	11	79%	51	40	78%	10	9	90%
		Unknown	0	0	0%	21	13	62%	47	30	64%	11	3	27%
		Am. Indian	0	0	0%	0	0	0%	1	1	100%	2	2	100%
	Thurston	Asian/P. I.	. 0	0	0%	0	0	0%	0	0	0%	1	0	0%
		Hispanic	-	0	0%	0	0	0%	0	0	0%	1	1	100%
		White	0	0	0%	0	0	0%	2	0	0%	0	0	0%
	X47 1 -	Am. Indian	0	0	0%	0	0	0%	0	0	0%	1	1	1009
	Washing- ton	Hispanic	0	0	0%	0	0	0%	1	1	100%	0	0	0%
	ton	White	0	0	0%	4	3	75%	18	16	89%	2	2	1009
		Unknown	0	0	0%	2	1 109	50%	17	7	41%	5	3	60%

# Part (b) Juveniles Prosecuted in Adult Criminal Court - Case Type

Nebraska Revised Statute 24-1007 (b) Juveniles prosecuted in adult criminal court for felonies, misdemeanors, and traffic offenses. The information shall include juveniles sentenced to terms in adult jails and prisons and juveniles placed on adult probation.

Juveniles Prosecuted in Adult Criminal Court tables consist of criminal and traffic cases in county court and criminal cases in district court that reached the point of sentencing in 2015. Cases with multiple charges are counted once per case and reported as the most severe offense. Cases for juveniles ages 13 and below must be filed and stay in juvenile court; however, judges have the authority to allow these cases in criminal court. Therefore, only juveniles ages 14 through 17 at the time of the offense appear in adult criminal court data, with rare exceptions.

		Juve	niles Pros	secuted in Adult by Case Type District		nal Court				
			All Cases		T	raffic	Misde	emeanor	Felony	
District	Demographic	Cohort	#	% of Total*	#	% of Cohort	#	% of Cohort	#	% of Cohort
		14-15	1	7%	0	0%	1	10%	0	0%
	Age Group	16	1	7%	0	0%	1	10%	0	0%
		17	12	86%	1	100%	8	80%	3	100%
	Gender	Female	4	33%	0	0%	4	44%	0	0%
D6		Male	8	67%	1	0%	5	56%	2	100%
D6		Unknown	2		0		1		1	
		Am. Indian	3	25%	0	0%	3	33%	0	0%
		Hispanic	3	25%	1	100%	2	22%	0	0%
	Race/Ethnicity	White	6	50%	0	0%	4	44%	2	100%
		Unknown	2		0		1		1	
	District Total		14	100%	1	100%	10	100%	3	100%

\*Percent of total cases is calculated using the valid percent (cases with unknown gender or unknown race/ethnicity are not included).

	Juveniles Prosecuted in Adult Criminal Court by Case Type and Age Group County										
rict	County		All Cases	Traffic	Misdemeanor	Felony					
District		Cohort	# Cases	# Cases	# Cases	# Cases					
	Dakota	14-15	1	0	1	0					
D6		16	1	0	1	0					
100		17	11	1	7	3					
	Washington	17	1	0	1	0					

	Juveniles Prosecuted in Adult Criminal Court by Case Type and Gender County										
rict			All Cases	Traffic	Misdemeanor	Felony					
District	County	Cohort	# Cases	# Cases	# Cases	# Cases					
	Dakota	Female	3	0	3	0					
D6		Male	8	1	5	2					
Do		Unknown	2	0	1	1					
	Washington	Female	1	0	1	0					

	Juveniles Prose	ecuted in Adult	Criminal Cour County	t by Case Type	and Race/Ethnic	city
rict	County		All Cases Traffic		Misdemeanor	Felony
District		Cohort	# Cases	# Cases	# Cases	# Cases
		Indian	3	0	3	0
		Hispanic	3	1	2	0
D6	Dakota	White	5	0	3	2
		Unknown	2	0	1	1
	Washington	White	1	0	1	0

#### Part (b) Juveniles Prosecuted in Adult Criminal Court - Sentence

Nebraska Revised Statute 24-1007 (b) Juveniles prosecuted in adult criminal court for felonies, misdemeanors, and traffic offenses. The information shall include juveniles sentenced to terms in adult jails and prisons and juveniles placed on adult probation.

Juveniles Prosecuted in Adult Criminal Court tables include criminal and traffic cases in county court and criminal cases in district court that reached the point of sentencing in 2015. If multiple sentencing types occur within a case (ex. probation/jail), all sentencing types are included.

		Juve	niles Pros	secuted in Adult by Sentence District	Crimin	al Court				
			All Cases		Pro	bation	•	Jail	Prison	
District	Demographic	Cohort	#	% of Total*	#	% of Cohort	#	% of Cohort	#	% of Cohort
	Age Group	14-15	1	6%	1	100%	0	0%	0	0%
		16	1	6%	1	100%	0	0%	0	0%
		17	16	89%	8	50%	7	44%	1	6%
	Gender	Female	6	38%	4	67%	2	33%	0	0%
D6		Male	10	63%	6	60%	4	40%	0	0%
100		Unknown	2		0	0%	1	50%	1	50%
		Am. Indian	5	33%	3	60%	2	40%	0	0%
	Deco/Ethreisiter	Hispanic	3	20%	2	67%	1	33%	0	0%
	Race/Ethnicity	White	7	47%	4	57%	3	43%	0	0%
	-	Unknown	3		1	33%	1	33%	1	33%
District 7	Total		18	100%	10	56%	7	39%	1	6%

\*Percent of total cases is calculated using the valid percent within demographic (cases with unknown gender or unknown race/ethnicity are not included).

	Juveniles Prosecuted in Adult Criminal Court by Sentence and Age Group County										
District	County	Cohort	All Cases	Probation	Jail	Prison					
District	County	Conort	# Cases	# Cases	# Cases	# Cases					
	Dakota	14-15	1	1	0	0					
DC		16	1	1	0	0					
D6		17	15	7	7	1					
	Washington	17	1	1	0	0					

	Juveniles Prosecuted in Adult Criminal Court by Sentence and Gender County										
District County Cohort All Cases Probation Jail Prison											
District	County	Conort	# Cases	# Cases	# Cases	# Cases					
		Female	5	3	2	0					
DC	Dakota	Male	10	6	4	0					
D6		Unknown	2	0	1	1					
	Washington	Female	1	1	0	0					

	Juveniles Prosecuted in Adult Criminal Court by Sentence and Race/Ethnicity County										
District	Country	Cohort	All Cases	Probation	Jail	Prison					
District	County	Conort	# Cases	# Cases	# Cases	# Cases					
		Am. Indian	5	3	2	0					
		Hispanic	3	2	1	0					
D6	Dakota	White	6	3	3	0					
		Unknown	3	1	1	1					
	Washington	White	1	1	0	0					

#### Part (c) Motions to Transfer Courts and Transfers

Nebraska Revised Statute 24-1007 (c) The number of motions to transfer and the number of cases transferred to adult court from juvenile court and from adult criminal court to juvenile court.

The data for Motions to Transfer Cases and Cases Transferred consists of county court and district court adult criminal cases and county court and separate juvenile court juvenile cases within the same county. Motions to transfer cases and cases transferred that were entered in 2015 were included in the file. Cases may have been filed previously and transferred in 2015. There can be multiple motions to transfer a case and all are reported; transfers occur once per case.

			Motio	ns to Transfe D	r Courts ai istrict	nd Transfers				
D: / · /				Juvenile Adult			Adult Court to Juvenile Court			
District	Demographic	Cohort	Motion to	o Transfer	Trans	ferred	Motion to	o Transfer	Trans	ferred
			#	%	#	%	#	%	#	%
		11-13	0	0%	0	0%	0	0%	1	7%
	A ma C marin	14-15	0	0%	0	0%	3	43%	0	0%
	Age Group	16	0	0%	0	0%	0	0%	1	7%
		17	1	100%	0	0%	4	57%	12	86%
		Female	1	100%	0	0%	0	0%	8	62%
D6	Gender	Male	0	0%	0	0%	5	100%	5	38%
		Unknown	0		0		2		1	
		Am. Indian	0	0%	0	0%	1	25%	2	20%
	Deco/Ethreisitry	Hispanic	0	0%	0	0%	2	50%	1	10%
	Race/Ethnicity	White	1	100%	0	0%	1	25%	7	70%
		Unknown	0		0		3		4	
District T	'otal		1	100%	0	100%	7	100%	14	100%

	Motions to Transfer Courts and Transfers by Age Group County										
			Juvenile Court	to Adult Court	Adult Court to Juvenile Court						
District	County	Cohort	Motion to Transfer	Transferred	Motion to Transfer	Transferred					
	Cedar	17	0	0	0	2					
	Dakota	16	0	0	0	1					
		17	0	0	2	3					
D6		11-13	0	0	0	1					
	Dodge	17	1	0	0	2					
-	Washington -	14-15	0	0	3	0					
		17	0	0	2	5					

	Motions to Transfer Courts and Transfers by Gender County										
			Juvenile Court	to Adult Court	Adult Court to	Juvenile Court					
District	County	Cohort	Motion to Transfer	Transferred	Motion to Transfer	Transferred					
	Cedar	Female	0	0	0	2					
	Dakota	Female	0	0	0	2					
		Unknown	0	0	1	1					
Dr		Male	0	0	1	1					
D6	Dodge	Female	1	0	0	3					
		Unknown	0	0	1	0					
	Washington	Male	0	0	4	4					
		Female	0	0	0	1					

Motions to Transfer Courts and Transfers by Race/Ethnicity County												
			Juvenile Court	to Adult Court	Adult Court to	Juvenile Court						
District	County	Cohort	Motion to Transfer	Transferred	Motion to Transfer	Transferred						
	Cedar	White	0	0	0	1						
		Unknown	0	0	0	1						
		Am. Indian	0	0	0	1						
		Hispanic	0	0	1	1						
	Dakota	White	0	0	0	1						
D6		Unknown	0	0	1	1						
	Dodge	White	1	0	0	3						
		Am. Indian	0	0	1	1						
	<b>X</b> 47 1 1	Hispanic	0	0	1	0						
	Washington	White	0	0	1	2						
		Unknown	0	0	2	2						

115

Nebraska Juvenile Justice System Statistical Annual Report: 2015

#### Part (d) Probation - Cases

Nebraska Revised Statute 24-1007 (d) Juveniles placed on juvenile probation, the number of juveniles on probation in out-of-home care, the number of juveniles completing probation, the number of motions to revoke probation and probation revocations, and the average length of time on probation.

Juvenile Probation Activity - <u>Cases</u> tables consist of juvenile probation cases in county court and separate juvenile court that had the following activities during the year: placed on probation, out-of-home placement, motions to revoke, probation revoked, or satisfactory release. Probation cases may have multiple motions to revoke probation and multiple probation revocations. Cases may have been ordered to probation in previous years. All probation types are included.

				Ju	venile Prol	bation Act District	vity - Case	es				
Dis-	Demo-	Cohort		Placed onOut-of-hProbationPlacem			Motions to Revoke		Probation Revoked		Satisfactory Release	
trict	graphic	Collort	# of Cases	% of Total*	# of Cases	% of Total*	# of Cases	% of Total*	# of Cases	% of Total*	# of Cases	% of Total*
		10 & under	5	1%	1	1%	1	0%	0	0%	1	1%
		11-13	40	12%	14	18%	19	8%	2	6%	10	6%
	Age Group	14-15	128	37%	27	34%	97	42%	15	45%	80	50%
Group	Group	16	100	29%	28	35%	77	33%	3	9%	45	28%
		17	74	21%	10	13%	37	16%	13	39%	25	16%
	Gender	Female	92	27%	19	24%	51	22%	3	9%	52	33%
		Male	243	73%	60	76%	176	78%	30	91%	106	67%
D6		Unknown	12		1		4		0		3	
		Am. Indian	19	8%	4	8%	3	2%	0	0%	5	5%
		Asian/P. I.	4	2%	0	0%	0	0%	0	0%	3	3%
		Black	6	2%	0	0%	1	1%	0	0%	3	3%
	Race/ Ethicity	Hispanic	51	20%	9	19%	41	33%	9	53%	27	25%
		White	168	67%	35	73%	81	64%	8	47%	69	64%
		Other	1	0%	0	0%	0	0%	0	0%	1	1%
		Unknown	98		32		105		16		53	
	District Total 347 100%					100%	231	100%	33	100%	161	100%

\*Percent of total cases is calculated using the valid percent (cases with unknown gender or unknown race/ethnicity are not included).

		Juve	enile Probatior by Age Cou		\$		
District	County	Age Group	Placed on Probation	Out-of-home Placement	Motions to Revoke	Probation Revoked	Satisfactory Release
		11-13	2	0	0	0	0
	Burt	14-15	1	0	0	0	0
		16	2	0	2	0	0
		11-13	3	0	0	0	4
	Cedar	14-15	1	0	0	0	3
	Cedar	16	3	2	0	0	3
		17	5	2	2	0	3
		11-13	6	0	5	0	2
	Dakota	14-15	46	7	30	0	28
	Dakota	16	19	3	4	0	8
_		17	5	1	2	0	1
		16 19 3 4	0	0			
	Dixon	14-15	2	0	0	0	0
D6	Dixon	16	3	1	1	0	2
		17	3	0	1	0	1
		10 & under	3	1	1	0	1
		11-13	25	12	13	2	4
	Dodge	14-15	66	19	67	15	44
		16	61	20	66	3	29
		17	51	6	30	13	12
		10 & under	1	0	0	0	0
	Thurston	14-15	2	1	0	0	2
		17	0	0	0	0	1
		11-13	4	2	1	0	0
	Washington	14-15	10	0	0	0	3
	washington	16	12	2	4	0	3
		17	10	1	2	0	7

	Juvenile Probation Activity - Cases by Gender County												
District	County	Gender	Placed on Probation	Out-of-home Placement	Motions to Revoke	Probation Revoked	Satisfactory Release						
	Burt	Female	1	0	1	0	0						
	Burt	Male	4	0	1	0	0						
	Cedar	Female	8	4	0	0	3						
		Male	4	0	2	0	10						
	Dakota	Female	23	6	12	0	15						
		Male	49	4	26	0	22						
		Unknown	4	1	3	0	2						
D6	Dixon	Female	1	1	1	0	0						
Do	Dixoli	Male	8	0	1	0	3						
		Female	52	7	36	3	29						
	Dodge	Male	151	51	141	30	60						
		Unknown	3	0	0	0	1						
	Thurston	Male	3	1	0	0	3						
	Washington	Female	7	1	1	0	5						
		Male	24	4	5	0	8						
		Unknown	5	0	1	0	0						

	Juvenile Probation Activity - Cases by Race/Ethnicity County District Control Placed on Out-of-home Motions to Probation Satisfactory												
District	County	Gender	Placed on Probation	Out-of-home Placement	Motions to Revoke	Probation Revoked	Satisfactory Release						
		Am. Indian	1	0	0	0	0						
	Burt	Black	1	0	0	0	0						
		White	3	0	2	0	0						
	Cedar	White	11	4	2	0	13						
	Cedar	Unknown	1	0	0	0	0						
		Am. Indian	15	3	3	0	5						
		Asian/P. I.	4	0	0	0	3						
		Black	3	0	1	0	1						
	Dakota	Hispanic	32	5	23	0	21						
		White	18	2	9	0	7						
		Unknown	4	1	5	0	2						
Dć	Dixon	Hispanic	1	0	0	0	0						
D6	Dixon	White	8	1	2	0	3						
		Black	2	0	0	0	1						
	Dela	Hispanic	17	4	18	9	5						
	Dodge	White	103	24	61	8	33						
		Unknown	84	30	98	16	51						
		Am. Indian	3	1	0	0	0						
	Thurston	Black	0	0	0	0	1						
		White	0	0	0	0	2						
		Hispanic	1	0	0	0	1						
	Machinaton	White	25	4	5	0	11						
	Washington	Other	1	0	0	0	1						
		Unknown	9	1	2	0	0						

#### Part (d) Probation - Youth

Nebraska Revised Statute 24-1007 (d) Juveniles placed on juvenile probation, the number of juveniles on probation in out-of-home care, the number of juveniles completing probation, the number of motions to revoke probation and probation revocations, and the average length of time on probation.

The Juvenile Probation Activity - <u>Youth</u> data is provided from the Office of Probation's case management system, Nebraska Probation Application for Community Safety (NPACS). The table reports the number and percent of youth with various activity during the year. Youth are counted once in each category, regardless of the number of out-of-home placements, motions to revoke, or cases they may have in the court system. Age groups report age at the time of arrest, with the exception of the average length of probation, which reports age at the time of exit from probation.

	Juvenile Probation Activity - Youth District														
District	Demo-	Demo-		Placed on Probation		Out-of-home Placement		Motions to Revoke		Probation Revoked		Satisfactory Release		Average Length of Probation*	
Dist	graphic	Collort	# of Youth	% of Total	# of Youth	% of Total	# of Youth	% of Total	# of Youth	% of Total	# of Youth	% of Total	# of Youth	Months	
		10 & Under	3	1%	2	2%	1	1%	0	0%	0	0%	0	0	
		11-13	25	12%	28	30%	15	14%	1	3%	9	7%	3	11	
	Age	14-15	75	36%	39	42%	41	37%	8	28%	63	48%	35	7	
	Group	16	56	27%	19	20%	31	28%	9	31%	35	27%	31	10	
		17	50	24%	5	5%	23	21%	11	38%	23	18%	52	10	
		18	0	0%	0	0%	0	0%	0	0%	0	0%	57	14	
	Gender	Female	65	31%	32	34%	32	29%	6	21%	48	37%	61	9	
D6	Gender	Male	144	69%	61	66%	79	71%	23	79%	82	63%	117	12	
		Am. Indian	17	8%	10	11%	5	5%	2	7%	5	4%	12	18	
		Asian/P. I.	1	0%	2	2%	0	0%	0	0%	2	2%	2	5	
	Race	Black	8	4%	2	2%	2	2%	2	7%	5	4%	8	9	
		White	130	62%	57	61%	70	63%	18	62%	90	69%	115	10	
		Other	53	25%	22	24%	34	31%	7	24%	28	22%	41	12	
	Ethnicity	Hispanic Origin	56	27%	25	27%	33	30%	7	24%	32	25%	45	12	
	Etimicity	Non-His- panic	153	73%	68	73%	78	70%	22	76%	98	75%	133	11	
	Distric	t Totals	209	100%	93	100%	111	100%	29	100%	130	100%	178	11	

\*Probation is terminated at 19 years of age. The age group for 18 year olds average length of probation includes 18 and 19 year olds.

Youth Level of Service/Case Management Inventory (YLS/CMI) is an assessment tool used to determine the level of risk and appropriate placement for youth on probation. The following table shows the classification results of youth upon entry and exit from probation.

	Classification based on Youth L Case Management Invent		ice/				
District	Dish Catagoria	Initial Classification Final Classificatio					
District	Risk Category	#	%	#	%		
	Juvenile Community-Based Intervention (high risk)	57	27%	44	25%		
D6	Juvenile Community-Based Resource (low risk)	140	67%	118	66%		
	Other*	12	6%	16	9%		
Total Youth		209	100%	178	100%		

\*No YLS/CMI assessment completed prior to termination of probation due to a brief probation term or successful completion of pre-adjudicated services.

As a part of the Interstate Compact on the Placement of Children (ICPC), Nebraska monitors youth from out of state. These are notated in county tables as "out of state."

Juvenile Probation Activity - Youth by Age Group County												
District	County	Cohort	Placed on Probation	Out-of- home Placement	Motions to Revoke	Probation Revoked	Satisfacto- ry Release	Average I Proba				
Ι			# of Youth	# of Youth	# of Youth	# of Youth	# of Youth	# of Youth	Months			
	Burt	11-13	1	0	0	0	0	0	0			
		14-15	2	0	1	0	1	0	0			
		16	1	2	2	0	0	1	7			
	Cedar	11-13	3	0	0	0	4	0	0			
		14-15	1	0	0	0	3	6	8			
		16	1	1	0	0	2	1	8			
D6		17	4	0	1	0	3	0	0			
		18	0	0	0	0	0	7	16			
	Dakota	11-13	5	8	3	0	2	0	0			
		14-15	29	17	16	3	27	15	7			
		16	15	3	2	1	5	15	12			
		17	4	1	1	1	1	13	14			
		18	0	0	0	0	0	11	21			

		Juv	enile Probat	tion Activity Coun		Age Group			
District	County	Cohort	Placed on Probation	Out-of- home Placement	Motions to Revoke	Probation Revoked	Satisfacto- ry Release	Average I Proba	
п			# of Youth	# of Youth	# of Youth	# of Youth	# of Youth	# of Youth	Months
	Dixon	10 & Under	1	0	0	0	0	0	0
		14-15	2	1	0	0	0	0	0
		16	3	2	1	0	1	0	0
		17	1	0	1	0	1	0	0
		18	0	0	0	0	0	2	15
	Dodge	10 & under	1	2	1	0	0	0	0
		11-13	12	18	11	1	2	3	11
		14-15	30	19	23	5	26	10	8
		16	28	7	20	7	20	11	10
		17	32	3	19	10	11	33	9
ied		18	0	0	0	0	0	28	11
D6 Continued	Out of State	14-15	1	0	0	0	1	0	0
Coi		16	1	0	0	0	3	2	7
D6		17	0	0	0	0	1	0	0
		18	0	0	0	0	0	2	26
	Thurston	10 & Under	1	0	0	0	0	0	0
		14-15	2	0	0	0	2	1	12
		16	0	1	0	0	0	0	0
		17	0	1	0	0	1	2	6
	Washington	11-13	4	2	1	0	1	0	0
		14-15	8	2	1	0	3	3	6
		16	7	3	6	1	4	1	6
		17	9	0	1	0	5	4	10
		18	0	0	0	0	0	7	10

Juvenile Probation Activity - Youth by Gender County												
District	County	Cohort	Placed on Probation	Out-of- home Placement	Motions to Revoke	Probation Revoked	Satisfacto- ry Release	Average I Proba				
			# of Youth	# of Youth	# of Youth	# of Youth	# of Youth	# of Youth	Months			
	D (	Female	0	1	1	0	0	0	0			
	Burt	Male	4	1	2	0	1	1	7			
	0.1	Female	5	1	0	0	3	4	11			
	Cedar	Male	4	0	1	0	9	10	12			
	Dakota	Female	17	10	8	0	16	22	10			
		Male	36	19	14	5	19	32	14			
	D.	Female	1	1	1	0	0	0	0			
D6	Dixon	Male	6	2	1	0	2	2	15			
	D 1	Female	35	15	21	6	24	30	8			
	Dodge	Male	68	34	53	17	35	55	10			
	Out of State	Male	2	0	0	0	5	4	16			
	- TI - 4	Female	0	1	0	0	0	0	0			
	Thurston	Male	3	1	0	0	3	3	8			
	X47 1	Female	7	3	1	0	5	5	8			
	Washington	Male	21	4	8	1	8	10	9			

	Juvenile Probation Activity - Youth by Race County												
District	County	Cohort	Placed on Probation	Out-of- home Placement	Motions to Revoke	Probation Revoked	Satisfacto- ry Release	Average I Proba					
			# of Youth	# of Youth	# of Youth	# of Youth	# of Youth	# of Youth	Months				
	Burt	Am. Indian	1	0	1	0	0	0	0				
	Durt	White	3	2	2	0	1	1	7				
	Cedar	Am. Indian	1	1	0	0	0	1	14				
		White	7	0	1	0	12	13	12				
		Other	1	0	0	0	0	0	0				
		Am. Indian	12	9	4	2	5	11	18				
	Dakota	Asian/P. I.	1	1	0	0	2	2	5				
		Black	2	0	0	0	1	2	15				
		White	15	9	5	1	6	12	12				
		Other	23	10	13	2	21	27	12				
D6	D.	White	5	2	2	0	2	2	15				
D	Dixon	Other	2	1	0	0	0	0	0				
		Black	4	2	2	2	1	3	6				
	Dodge	White	72	36	51	16	51	68	9				
		Other	27	11	21	5	7	14	13				
	Out of State	White	2	0	0	0	5	4	16				
		Am. Indian	3	0	0	0	0	0	0				
	TT (	Asian/P. I.	0	1	0	0	0	0	0				
	Thurston	Black	0	0	0	0	1	1	8				
		White	0	1	0	0	2	2	8				
	TAT 1	Black	2	0	0	0	2	2	7				
	Washington	White	26	7	9	1	11	13	9				

	Juvenile Probation Activity - Youth by Ethnicity												
	County Out of												
District	County	Cohort	Placed on Probation	Out-of- home Placement	Motions to Revoke	Probation Revoked	Satisfactory Release	Average L Probat					
Π			# of Youth	# of Youth	# of Youth	# of Youth	# of Youth	# of Youth	Months				
	Burt	Non-Hispanic	4	2	3	0	1	1	7				
	Cedar	Non-Hispanic	9	1	1	0	12	14	12				
	Dakota	Hispanic Origin	25	12	12	2	22	29	11				
		Non-Hispanic	28	17	10	3	13	25	14				
	D:	Hispanic Origin	1	1	0	0	0	0	0				
D6	Dixon	Non-Hispanic	6	2	2	0	2	2	15				
	Dedae	Hispanic Origin	28	12	20	5	9	15	12				
	Dodge	Non-Hispanic	75	37	54	18	50	70	9				
	Out of State	Non-Hispanic	2	0	0	0	5	4	16				
	Thurston	Non-Hispanic	3	2	0	0	3	3	8				
	Mashington	Hispanic Origin	2	0	1	0	1	1	6				
	Washington	Non-Hispanic	26	7	8	1	12	14	9				

#### Part (e) Juveniles With Access to Counsel

Nebraska Revised Statute 24-1007 (e) juveniles with and without access to counsel in juvenile and adult court, both appointed and retained.

The Juveniles with Access to Counsel table displays the percent of juveniles represented by an attorney in criminal cases from county court and district court and juvenile cases from county court and separate juvenile court. Data includes new cases filed and cases transfered from one county to another during calendar year 2015. Cases filed in 2015 may not have reached the sentencing/adjudication stage of proceedings.

				Juveniles W	Vith Access District	to Counsel	-			
				Criminal C	Court Cases			Juvenile C	ourt Cases	
District	Demo- graphic	Cohort	Total Criminal Court Cases	# Without Counsel	# With Counsel	% With Counsel	Total Juvenile Court Cases	# Without Counsel	# With Counsel	% With Counsel
$\frac{10 \& \text{ under } 1}{11 \cdot 13} \frac{10}{2} \frac{10}{11} \frac{10}{11} \frac{10}{10} \frac{10}{11} \frac{100\%}{11} \frac{3}{11} \frac{10}{11} 10$										67%
	Age Group	14-15	14	7	7	50%	114	73	41	36%
		16	40	37	3	8%	92	46	46	50%
		17	104	67	37	36%	106	45	61	58%
		Female	44	27	17	39%	115	62	53	46%
D6	Gender	Male	105	79	26	25%	235	116	119	51%
100		Unknown	12	6	6	50%	8	4	4	50%
		Am. Indian	13	4	9	69%	21	13	8	38%
		Asian/P. I.	0	0	0	0%	2	1	1	50%
	Race/	Black	4	3	1	25%	8	5	3	38%
	Ethnicity	Hispanic	32	24	8	25%	47	27	20	43%
		White	77	60	17	22%	160	89	71	44%
		Unknown	35	21	14	40%	120	47	73	61%
	District Tot	al	161	112	49	30%	358	182	176	49%

			Juveniles	s With Acces	ss to Counse County	el by Age Gr	oup			
				Criminal C	Court Cases			Juvenile Co	urt Cases	
District	County	Cohort	Total Cases	# Without Counsel	# With Counsel	% With Counsel	Total Cases	# Without Counsel	# With Counsel	% With Counsel
		11-13	0	0	0	0%	1	0	1	100%
	Burt	14-15	2	0	2	100%	0	0	0	0%
		16	1	1	0	0%	2	1	1	50%
-		14-15	0	0	0	0%	2	1	1	50%
	Cedar	16	1	1	0	0%	3	3	0	0%
		17	1	0	1	100%	8	6	2	25%
-		11-13	0	0	0	0%	9	6	3	33%
		14-15	4	3	1	25%	35	25	10	29%
	Dakota	16	12	11	1	8%	22	12	10	45%
		17	59	27	32	54%	5	2	3	60%
-		10 & under	1	0	1	100%	0	0	0	0%
	D.	14-15	0	0	0	0%	5	5	0	0%
	Dixon	16	2	2	0	0%	8	7	1	13%
D6		17	0	0	0	0%	6	6	0	0%
-		10 & under	0	0	0	0%	2	0	2	100%
		11-13	1	0	1	100%	22	6	16	73%
	Dodge	14-15	1	1	0	0%	56	34	22	39%
		16	11	11	0	0%	40	17	23	58%
		17	19	17	2	11%	66	26	40	61%
-		10 & under	0	0	0	0%	1	1	0	0%
	<b>H</b> .	14-15	0	0	0	0%	4	2	2	50%
	Thurston	16	0	0	0	0%	1	0	1	100%
		17	3	3	0	0%	1	0	1	100%
-		11-13	1	1	0	0%	11	5	6	55%
	Washing-	14-15	7	3	4	57%	12	6	6	50%
	ton	16	13	11	2	15%	16	6	10	63%
		17	22	20	2	9%	20	5	15	75%

			Juvenil		cess to Cour County	isel by Geno	der			
				Criminal (	Court Cases			Juvenile Co	urt Cases	
District	County	Cohort	Total Cases	# Without Counsel	# With Counsel	% With Counsel	Total Cases	# Without Counsel	# With Counsel	% With Counsel
	Burt	Male	3	1	2	67%	3	1	2	67%
-	0.1	Female	2	1	1	50%	7	4	3	43%
	Cedar	Male	0	0	0	0%	6	6	0	0%
-		Female	24	9	15	63%	26	15	11	42%
	Dakota	Male	44	29	15	34%	41	27	14	34%
		Unknown	7	3	4	57%	4	3	1	25%
-		Female	1	1	0	0%	3	3	0	0%
	Dixon	Male	2	1	1	50%	15	14	1	7%
D6		Unknown	0	0	0	0%	1	1	0	0%
-		Female	10	9	1	10%	61	33	28	46%
	Dodge	Male	20	18	2	10%	124	50	74	60%
		Unknown	2	2	0	0%	1	0	1	100%
-	ш.,	Female	0	0	0	0%	1	0	1	100%
	Thurston	Male	3	3	0	0%	6	3	3	50%
-		Female	7	7	0	0%	17	7	10	59%
	Washington	Male	33	27	6	18%	40	15	25	63%
		Unknown	3	1	2	67%	2	0	2	100%

			Juveniles V		to Counsel County	by Race/Et	hnicity			
				Criminal (	Court Cases			Juvenile Co	urt Cases	
District	County	Cohort	Total Cases	# Without Counsel	# With Counsel	% With Counsel	Total Cases	# Without Counsel	# With Counsel	% With Counsel
	Burt	White	3	1	2	67%	2	0	2	100%
	Burt	Unknown	0	0	0	0%	1	1	0	0%
		Black	0	0	0	0%	1	1	0	0%
	Cedar	Hispanic	0	0	0	0%	1	1	0	0%
	Cedar	White	0	0	0	0%	10	7	3	30%
		Unknown	2	1	1	50%	1	1	0	0%
		Am. Indian	13	4	9	69%	17	11	6	35%
		Asian/P. I.	0	0	0	0%	1	1	0	0%
		Black	2	1	1	50%	4	2	2	50%
	Dakota	Hispanic	27	20	7	26%	23	14	9	39%
		White	19	10	9	47%	24	15	9	38%
		Unknown	14	6	8	57%	2	2	0	0%
		Hispanic	1	1	0	0%	9	8	1	11%
	Dixon	White	1	1	0	0%	10	10	0	0%
D6		Unknown	1	0	1	100%	0	0	0	0%
		Black	0	0	0	0%	3	2	1	33%
		Hispanic	3	3	0	0%	12	4	8	67%
	Dodge	White	27	24	3	11%	85	43	42	49%
		Unknown	2	2	0	0%	86	34	52	60%
		Am. Indian	0	0	0	0%	3	2	1	33%
		Asian/P. I.	0	0	0	0%	1	0	1	100%
	Thurston	Hispanic	0	0	0	0%	1	0	1	100%
		White	1	1	0	0%	2	1	1	50%
		Unknown	2	2	0	0%	0	0	0	0%
		Am. Indian	0	0	0	0%	1	0	1	100%
		Black	2	2	0	0%	0	0	0	0%
	Washington	Hispanic	1	0	1	100%	1	0	1	100%
		White	26	23	3	12%	27	13	14	52%
		Unknown	14	10	4	29%	30	9	21	70%

#### Part (a) Adjudication of Juvenile Petitions

Nebraska Revised Statute 24-1007 (a) Juveniles prosecuted in juvenile court under subdivision (1), (2), (3), or (4) of section 43-247, including the total number of filings and adjudications.

The Juvenile Petitions and Adjudications tables report the number of new juvenile cases and corresponding percent of adjudications by case type and demographic for cases filed in 2015. The data consists of both county court and separate juvenile court cases. Cases with multiple charges, pleas or findings are counted once per case. Supplemental petitions are not included in this data set. Cases filed in November or December of 2015 may not have reached the adjudication stage of proceedings.

	Number of Juvenile Cases and Adjudication by Case Type     District     Traffic Offense     Statue Offense													
	Demo-	Tr	affic Offer	nse	St	atus Offer	ıse	М	isdemean	or		Felony		
District	graphic	# Cases	# Admit	% Admit	# Cases	# Admit	% Admit	# Cases	# Admit	% Admit	# Cases	# Admit	% Admit	
	10 & under	0	0	0%	1	1	100%	8	8	100%	2	1	50%	
	11-13	0	0	0%	2	0	0%	26	20	77%	6	5	83%	
	14-15	0	0	0%	6	4	67%	70	52	74%	7	6	86%	
	16	0	0	0%	10	9	90%	57	46	81%	5	5	100%	
	17	0	0	0%	4	2	50%	26	25	96%	1	0	0%	
	Female	0	0	0%	6	4	67%	53	43	81%	3	2	67%	
D7	Male	0	0	0%	14	10	71%	127	103	81%	18	15	83%	
D7	Unknown	0	0	0%	3	2	67%	7	5	71%	0	0	0%	
	Am. Indian	0	0	0%	1	0	0%	3	3	100%	2	2	100%	
	Black	0	0	0%	1	1	100%	7	6	86%	0	0	0%	
	Hispanic	0	0	0%	4	3	75%	24	24	100%	2	2	100%	
	White	0	0	0%	12	9	75%	110	98	89%	10	9	90%	
	Other	0	0	0%	0	0	0%	1	0	0%	0	0	0%	
	Unknown	0	0	0%	5	3	60%	42	20	48%	7	4	57%	
Disti	rict Total	0	0	0%	23	16	70%	187	151	81%	21	17	81%	

			Juven	ile Case	s and A		ion by C ounty	Case Typ	e and A	ge Grou	р			
ict		<b>A</b>	Tra	affic Offe	nse	Sta	atus Offer	nse	M	isdemear	nor		Felony	
District	County	Age Group	# Cases	# Admit	% Admit	# Cases	# Admit	% Admit	# Cases	# Admit	% Admit	# Cases	# Admit	% Admit
		10 & under	0	0	0%	0	0	0%	2	2	100%	2	1	50%
	1	11-13	0	0	0%	0	0	0%	2	2	100%	1	1	100%
	Antelope	14-15	0	0	0%	1	0	0%	6	5	83%	3	3	100%
		16	0	0	0%	2	2	100%	7	5	71%	1	1	100%
		17	0	0	0%	0	0	0%	1	1	100%	0	0	0%
		10 & under	0	0	0%	1	1	100%	2	2	100%	0	0	0%
	<u> </u>	11-13	0	0	0%	0	0	0%	1	1	100%	1	1	100%
	Cuming	14-15	0	0	0%	2	1	50%	0	0	0%	0	0	0%
		16	0	0	0%	2	2	100%	1	0	0%	1	1	100%
		17	0	0	0%	2	0	0%	5	5	100%	0	0	0%
	17	16	0	0	0%	0	0	0%	2	2	100%	0	0	0%
	Knox	17	0	0	0%	0	0	0%	1	1	100%	0	0	0%
		10 & under	0	0	0%	0	0	0%	1	1	100%	0	0	0%
		11-13	0	0	0%	1	0	0%	13	11	85%	1	1	100%
	Madison	14-15	0	0	0%	2	2	100%	42	30	71%	2	2	100%
D7		16	0	0	0%	6	5	83%	32	27	84%	1	1	100%
		17	0	0	0%	2	2	100%	12	11	92%	1	0	0%
		11-13	0	0	0%	0	0	0%	3	3	100%	0	0	0%
	D:	14-15	0	0	0%	0	0	0%	5	5	100%	0	0	0%
	Pierce	16	0	0	0%	0	0	0%	2	2	100%	0	0	0%
		17	0	0	0%	0	0	0%	2	2	100%	0	0	0%
		10 & under	0	0	0%	0	0	0%	1	1	100%	0	0	0%
		11-13	0	0	0%	0	0	0%	3	2	67%	2	1	50%
	Stanton	14-15	0	0	0%	0	0	0%	7	5	71%	2	1	50%
		16	0	0	0%	0	0	0%	11	8	73%	0	0	0%
		17	0	0	0%	0	0	0%	4	4	100%	0	0	0%
		10 & under	0	0	0%	0	0	0%	2	2	100%	0	0	0%
		11-13	0	0	0%	1	0	0%	4	1	25%	1	1	100%
	Wayne	14-15	0	0	0%	1	1	100%	10	7	70%	0	0	0%
		16	0	0	0%	0	0	0%	2	2	100%	2	2	100%
		17	0	0	0%	0	0	0%	1	1	100%	0	0	0%

	Juvenile Cases and Adjudication by Case Type and Gender County													
t			Tra	affic Offe	nse		itus Offei	nse	M	isdemear	nor		Felony	
District	County	Gender	# Cases	# Admit	% Admit									
		Female	0	0	0%	0	0	0%	1	1	100%	1	0	0%
	Antelope	Male	0	0	0%	3	2	67%	17	14	82%	6	6	100%
		Female	0	0	0%	2	1	50%	1	1	100%	0	0	0%
	Cuming	Male	0	0	0%	4	3	75%	8	7	88%	2	2	100%
		Unknown	0	0	0%	1	0	0%	0	0	0%	0	0	0%
	Knox	Male	0	0	0%	0	0	0%	3	3	100%	0	0	0%
		Female	0	0	0%	4	3	75%	39	32	82%	0	0	0%
D7	Madison	Male	0	0	0%	5	4	80%	56	44	79%	5	4	80%
D7		Unknown	0	0	0%	2	2	100%	5	4	80%	0	0	0%
	Pierce	Male	0	0	0%	0	0	0%	12	12	100%	0	0	0%
		Female	0	0	0%	0	0	0%	6	6	100%	0	0	0%
	Stanton	Male	0	0	0%	0	0	0%	19	14	74%	4	2	50%
		Unknown	0	0	0%	0	0	0%	1	0	0%	0	0	0%
		Female	0	0	0%	0	0	0%	6	3	50%	2	2	100%
	Wayne	Male	0	0	0%	2	1	50%	12	9	75%	1	1	100%
		Unknown	0	0	0%	0	0	0%	1	1	100%	0	0	0%

			Juvenile	e Cases a	ınd Adjı		n by Cas ounty	se Type a	and Rac	e/Ethnio	city			
ict			Tra	affic Offe	nse	Sta	tus Offei	nse	Mi	isdemear	ıor		Felony	
District	County	Race	# Cases	# Admit	% Admit	# Cases	# Admit	% Admit	# Cases	# Admit	% Admit	# Cases	# Admit	% Admit
	A	Am. Indian	0	0	0%	0	0	0%	0	0	0%	2	2	100%
	Antelope	White	0	0	0%	3	2	67%	17	15	88%	5	4	80%
		Unknown	0	0	0%	0	0	0%	1	0	0%	0	0	0%
		Hispanic	0	0	0%	2	1	50%	3	3	100%	0	0	0%
	Cuming	White	0	0	0%	3	2	67%	3	3	100%	2	2	100%
		Unknown	0	0	0%	2	1	50%	3	2	67%	0	0	0%
	Knox	White	0	0	0%	0	0	0%	3	3	100%	0	0	0%
		Am. Indian	0	0	0%	1	0	0%	3	3	100%	0	0	0%
	A 6 11	Black	0	0	0%	1	1	100%	7	6	86%	0	0	0%
D7	Madison	Hispanic	0	0	0%	2	2	100%	15	15	100%	1	1	100%
		White	0	0	0%	5	4	80%	43	41	95%	2	2	100%
		Unknown	0	0	0%	2	2	100%	32	15	47%	2	1	50%
	Pierce	White	0	0	0%	0	0	0%	12	12	100%	0	0	0%
		Hispanic	0	0	0%	0	0	0%	3	3	100%	0	0	0%
	Stanton	White	0	0	0%	0	0	0%	19	15	79%	0	0	0%
		Unknown	0	0	0%	0	0	0%	4	2	50%	4	2	50%
		Hispanic	0	0	0%	0	0	0%	3	3	100%	1	1	100%
	Wayne	White	0	0	0%	1	1	100%	13	9	69%	1	1	100%
	wayne	Other	0	0	0%	0	0	0%	1	0	0%	0	0	0%
		Unknown	0	0	0%	1	0	0%	2	1	50%	1	1	100%

## Part (b) Juveniles Prosecuted in Adult Criminal Court - Case Type

Nebraska Revised Statute 24-1007 (b) Juveniles prosecuted in adult criminal court for felonies, misdemeanors, and traffic offenses. The information shall include juveniles sentenced to terms in adult jails and prisons and juveniles placed on adult probation.

Juveniles Prosecuted in Adult Criminal Court tables consist of criminal and traffic cases in county court and criminal cases in district court that reached the point of sentencing in 2015. Cases with multiple charges are counted once per case and reported as the most severe offense. Cases for juveniles ages 13 and below must be filed and stay in juvenile court; however, judges have the authority to allow these cases in criminal court. Therefore, only juveniles ages 14 through 17 at the time of the offense appear in adult criminal court data, with rare exceptions.

		Juve	niles Pros	secuted in Adult by Case Type District		al Court				
			A	ll Cases	Т	raffic	Misde	emeanor	F	elony
District	Demographic	Cohort	#	% of Total*	#	% of Cohort	#	% of Cohort	#	% of Cohort
		14-15	2	9%	1	100%	0	0%	1	10%
	Age Group	16	5	22%	0	0%	2	17%	3	30%
		17	16	70%	0	0%	10	83%	6	60%
		Female	3	15%	0	0%	1	9%	2	25%
D7	Gender	Male	17	85%	1	100%	10	91%	6	75%
		Unknown	3		0		1		2	
		Hispanic	2	22%	0	0%	2	29%	0	0%
	Race/Ethnicity	White	7	78%	1	100%	5	71%	1	100%
		Unknown	14		0		5		9	
	District Total		23	100%	1	100%	12	100%	10	100%

\*Percent of total cases is calculated using the valid percent within the demographic (cases with unknown gender or unknown race/ethnicity are not included).

	Juveniles Prose	cuted in Adu	lt Criminal Co County	ourt by Case T	ype and Age G	roup
rict			All Cases	Traffic	Misdemeanor	Felony
District	County	Cohort	# Cases	# Cases	# Cases	# Cases
	Cumin a	16	1	0	1	0
	Cuming	17	1	0	0	1
		14-15	1	1	0	0
D7	Madison	16	4	0	1	3
		17	14	0	10	4
	Marrie	14-15	1	0	0	1
	Wayne	17	1	0	0	1

	Juveniles P	rosecuted in A	dult Criminal C. County	Court by Case T	ype and Gender	
rict			All Cases	Traffic	Misdemeanor	Felony
District	County	Cohort	# Cases	# Cases	# Cases	# Cases
	Carryin a	Female	1	0	1	0
	Cuming	Male	1	0	0	1
		Female	1	0	0	1
D7	Madison	Male	15	1	10	4
		Unknown	3	0	1	2
	Marrie	Female	1	0	0	1
	Wayne	Male	1	0	0	1

	Juveniles Prose	ecuted in Adult	Criminal Cour County	t by Case Type	and Race/Ethnic	city
rict			All Cases	Traffic	Misdemeanor	Felony
District	County	Cohort	# Cases	# Cases	# Cases	# Cases
	Cumina	Hispanic	1	0	1	0
	Cuming	Unknown	1	0	0	1
D7		Hispanic	1	0	1	0
D7	Madison	White	7	1	5	1
		Unknown	11	0	5	6
	Wayne	Unknown	2	0	0	2

## Part (b) Juveniles Prosecuted in Adult Criminal Court - Sentence

Nebraska Revised Statute 24-1007 (b) Juveniles prosecuted in adult criminal court for felonies, misdemeanors, and traffic offenses. The information shall include juveniles sentenced to terms in adult jails and prisons and juveniles placed on adult probation.

Juveniles Prosecuted in Adult Criminal Court tables include criminal and traffic cases in county court and criminal cases in district court that reached the point of sentencing in 2015. If multiple sentencing types occur within a case (ex. probation/jail), all sentencing types are included.

	Juveniles Prosecuted in Adult Criminal Court by Sentence District													
			A	All Cases	Pro	bation	Jail		Prison					
District	Demographic	Cohort	#	% of Total*	#	% of Cohort	#	% of Cohort	#	% of Cohort				
		14-15	2	8%	1	50%	0	0%	1	50%				
	Age Group	16	6	23%	2	33%	2	33%	2	33%				
		17	18	69%	5	28%	12	67%	1	6%				
		Female	5	22%	2	40%	3	60%	0	0%				
D7	Gender	Male	18	78%	5	28%	9	50%	4	22%				
		Unknown	3		1	33%	2	67%	0	0%				
		Hispanic	2	22%	0	0%	2	100%	0	0%				
	Race/Ethnicity		7	78%	2	29%	4	57%	1	14%				
		Unknown	17		6	35%	8	47%	3	18%				
District 7	Total		26	100%	8	31%	14	54%	4	15%				

\*Percent of total cases is calculated using the valid percent within demographic (cases with unknown gender or unknown race/ethnicity are not included).

	Juveniles Prosecuted in Adult Criminal Court by Sentence and Age Group County												
District	Country	Cohort	All Cases	Probation	Jail	Prison							
District	County     Cohort     # Cases     # Cases     # Cases     # Cases												
	Cuming	16	1	0	1	0							
	Cuilling	17	1	0	1	0							
		14-15	1	1	0	0							
7	Madison	16	5	2	1	2							
		17	15	4	10	1							
	Marrie	14-15	1	0	0	1							
	Wayne	17	2	1	1	0							

	Juveniles Prosecuted in Adult Criminal Court by Sentence and Gender County												
District	District County Cohort All Cases Probation Jail Prison												
District	trict County Cohort # Cases # Cases # Cases # Cases												
	Cuming	Female	1	0	1	0							
	Cuming	Male	1	0	1	0							
		Female	2	1	1	0							
D7	Madison	Male	16	5	8	3							
		Unknown	3	1	2	0							
	Marrie	Female	2	1	1	0							
	Wayne	Male	1	0	0	1							

Juveniles Prosecuted in Adult Criminal Court by Sentence and Race/Ethnicity County												
District County Cohort All Cases Probation Jail Prison												
District	istrict County Cohort # Cases # Cases # Cases # Cases											
	Cuming	Hispanic	1	0	1	0						
	Cunning	Unknown	1	0	1	0						
D7		Hispanic	1	0	1	0						
D7	Madison	White	7	2	4	1						
Unknown 13 5 6 2												
	Wayne	Unknown	3	1	1	1						

#### Part (c) Motions to Transfer Courts and Transfers

Nebraska Revised Statute 24-1007 (c) The number of motions to transfer and the number of cases transferred to adult court from juvenile court and from adult criminal court to juvenile court.

The data for Motions to Transfer Cases and Cases Transferred consists of county court and district court adult criminal cases and county court and separate juvenile court juvenile cases within the same county. Motions to transfer cases and cases transferred that were entered in 2015 were included in the file. Cases may have been filed previously and transferred in 2015. There can be multiple motions to transfer a case and all are reported; transfers occur once per case.

			Motion	ns to Transfe D	er Courts ar Pistrict	nd Transfers				
	<b>D</b>				Court to Court				Court to e Court	
District	Demographic	Cohort	Motion to	o Transfer	Trans	ferred	Motion to	o Transfer	Trans	ferred
			#	%	#	%	#	%	#	%
		11-13	1	50%	0	0%	0	0%	0	0%
	Age Group	14-15	1	50%	0	0%	0	0%	0	0%
		16	0	0%	0	0%	1	20%	1	17%
		17	0	0%	0	0%	4	80%	5	83%
D7	Gender	Female	1	50%	0	0%	2	40%	2	33%
	Gender	Male	1	50%	0	0%	3	60%	4	67%
	Hispanic		0	0%	0	0%	2	50%	2	40%
	Race/Ethnicity	White	1	100%	0	0%	2	50%	3	60%
	Unknown				0		1		1	
District T	otal		2	100%	0	100%	5	100%	6	100%

	Motions to Transfer Courts and Transfers by Age Group County											
			Juvenile Court	to Adult Court	Adult Court to	Juvenile Court						
District	County	Cohort	Motion to Transfer	Transferred	Motion to Transfer Transfer							
	Antelope	17	0 0		1	1						
	Cuming	17	0	0	2	3						
DE		16	0	0	1	1						
D7	Madison	17	0	0	1	1						
	147	11-13	1	0	0	0						
	Wayne	14-15	1	0	0	0						

	Motions to Transfer Courts and Transfers by Gender County											
	Juvenile Court to Adult Court duvenile Court											
District County Cohort Motion to Transfer Transfer Motion to Transfer Transfer												
	Antelope	Female	0	0	1	1						
	Cuming	Male	0	0	3	4						
D7	Madison	Female	0	0	1	1						
	<b>1</b> 47	Female	1	0	0	0						
	Wayne	Male	1	0	0	0						

	Motions to Transfer Courts and Transfers by Race/Ethnicity County											
			Juvenile Court	to Adult Court	Adult Court to	Juvenile Court						
District	County	Cohort Motion Transfe		Transferred	Motion to Transfer	Transferred						
	Antelope	White	0 0		1	1						
	Cuming	Hispanic	0	0	2	2						
D7		White	0	0	1	2						
D7	Madison	Unknown	Unknown 0		1	1						
	Marrie	White	1	0	0	0						
	Wayne	Unknown	1	0	0	0						

#### Part (d) Probation - Cases

Nebraska Revised Statute 24-1007 (d) Juveniles placed on juvenile probation, the number of juveniles on probation in out-of-home care, the number of juveniles completing probation, the number of motions to revoke probation and probation revocations, and the average length of time on probation.

Juvenile Probation Activity - <u>Cases</u> tables consist of juvenile probation cases in county court and separate juvenile court that had the following activities during the year: placed on probation, out-of-home placement, motions to revoke, probation revoked, or satisfactory release. Probation cases may have multiple motions to revoke probation and multiple probation revocations. Cases may have been ordered to probation in previous years. All probation types are included.

				Ju	venile Prol	oation Acti District	vity - Case	es				
Dis-	Demo-	Cohort	Placed on Probation		Out-of-home Placement		Motions to Revoke		Probation Revoked		Satisfactory Release	
trict	graphic	Conort	# of Cases	% of Total*	# of Cases	% of Total*	# of Cases	% of Total*	# of Cases	% of Total*	# of Cases	% of Total*
		10 & under	4	2%	0	0%	1	0%	0	0%	1	1%
		11-13	36	16%	9	22%	17	12%	5	9%	26	20%
	Age Group	14-15	83	36%	13	32%	80	54%	42	76%	58	46%
G	Group	16	75	33%	14	34%	42	29%	8	15%	26	20%
		17	31	14%	5	12%	7	5%	0	0%	16	13%
		Female	67	31%	12	33%	43	31%	17	31%	33	32%
D7	Gender	Male	148	69%	24	67%	94	69%	37	69%	70	68%
D7		Unknown	14		5		10		1		24	
		Am. Indian	5	3%	3	10%	8	6%	0	0%	0	0%
		Black	11	6%	4	13%	6	5%	0	0%	3	3%
	Race/	Hispanic	45	23%	8	26%	26	21%	5	10%	17	18%
	Ethicity	White	138	69%	15	48%	84	67%	43	90%	71	76%
		Other	1	1%	1	3%	1	1%	0	0%	3	3%
		Unknown	29		10		22		7		33	
	District	Total	229	100%	41	100%	147	100%	55	100%	127	100%

\*Percent of total cases is calculated using the valid percent (cases with unknown gender or unknown race/ethnicity are not included).

		Juve	enile Probatior by Age Cou		S		
District	County	Age Group	Placed on Probation	Out-of-home Placement	Motions to Revoke	Probation Revoked	Satisfactory Release
		10 & under	1	0	0	0	1
		11-13	3	0	0	0	1
	Antelope	14-15	4	0	1	0	4
		16	7	0	3	0	1
		17	1	0	0	0	2
		11-13	2	0	0	0	1
	Cuming	14-15	5	0	6	0	1
	Culling	16	3	0	4	0	4
		17	5	1	0	0	2
		14-15	0	0	2	0	0
	Knox	16	2	0	0	0	0
		17	1	0	0	0	0
		10 & under	2	0	1	0	0
		11-13	23	9	17	5	18
D7	Madison	14-15	50	11	64	42	36
		16	44	13	28	6	14
		17	17	4	6	0	9
		11-13	3	0	0	0	0
	Pierce	14-15	9	1	0	0	1
	Pierce	16	5	1	6	2	4
		17	2	0	1	0	0
		11-13	3	0	0	0	5
	Stanton	14-15	9	1	6	0	11
	Stanton	16	10	0	1	0	1
		17	5	0	0	0	3
		10 & under	1	0	0	0	0
	Marrie	11-13	2	0	0	0	1
	Wayne	14-15	6	0	1	0	5
		16	4	0	0	0	2

		Juve	nile Probation by Ge Cou		s		
District	County	Gender	Placed on Probation	Out-of-home Placement	Motions to Revoke	Probation Revoked	Satisfactory Release
	A	Female	2	0	1	0	2
	Antelope	Male	14	0	3	0	7
-		Female	0	0	0	0	3
	Cuming	Male	15	1	10	0	5
-	Knox	Male	3	0	2	0	0
-	Madison	Female	50	11	40	17	22
		Male	73	21	69	35	35
-	Madison	Unknown	13	5	7	1	20
D7		Female	0	0	1	0	0
	Pierce	Male	19	2	4	2	4
		Unknown	0	0	2	0	1
-		Female	10	1	1	0	6
	Stanton	Male	17	0	5	0	11
		Unknown	0	0	1	0	3
		Female	5	0	0	0	0
	Wayne	Male	7	0	1	0	8
		Unknown	1	0	0	0	0

		Juve	nile Probation by Race/I Cou		S		
District	County	Gender	Placed on Probation	Out-of-home Placement	Motions to Revoke	Probation Revoked	Satisfactory Release
	Antolono	Black	0	0	0	0	1
	Antelope	White	16	0	4	0	8
	Cuming	Hispanic	8	0	8	0	4
	Cuming	White	7	1	2	0	4
	Knox	White	3	0	2	0	0
		Am. Indian	5	3	8	0	0
		Black	9	4	5	0	2
	Madison	Hispanic	29	8	18	5	9
		White	66	12	66	41	39
		Unknown	27	10	19	7	27
D7	Di	White	19	2	5	2	4
D7	Pierce	Unknown	0	0	2	0	1
		Black	1	0	1	0	0
		Hispanic	4	0	0	0	4
	Stanton	White	20	0	4	0	9
		Other	1	1	1	0	2
		Unknown	1	0	1	0	5
		Black	1	0	0	0	0
		Hispanic	4	0	0	0	0
	Wayne	White	7	0	1	0	7
		Other	0	0	0	0	1
		Unknown	1	0	0	0	0

#### Part (d) Probation - Youth

Nebraska Revised Statute 24-1007 (d) Juveniles placed on juvenile probation, the number of juveniles on probation in out-of-home care, the number of juveniles completing probation, the number of motions to revoke probation and probation revocations, and the average length of time on probation.

The Juvenile Probation Activity - <u>Youth</u> data is provided from the Office of Probation's case management system, Nebraska Probation Application for Community Safety (NPACS). The table reports the number and percent of youth with various activity during the year. Youth are counted once in each category, regardless of the number of out-of-home placements, motions to revoke, or cases they may have in the court system. Age groups report age at the time of arrest, with the exception of the average length of probation, which reports age at the time of exit from probation.

Juvenile Probation Activity - Youth District														
District	Demo- graphic	Cohort	Placed on Probation		Out-of-home Placement		Motions to Revoke		Probation Revoked		Satisfactory Release		Average Length of Probation*	
			# of Youth	% of Total	# of Youth	% of Total	# of Youth	% of Total	# of Youth	% of Total	# of Youth	% of Total	# of Youth	Months
D7	Age Group	10 & Under	3	2%	3	5%	2	3%	0	0%	0	0%	0	0
		11-13	25	17%	24	38%	11	14%	2	22%	24	24%	7	11
		14-15	52	36%	19	30%	36	46%	3	33%	38	38%	29	8
		16	50	34%	13	21%	25	32%	3	33%	23	23%	28	9
		17	16	11%	4	6%	5	6%	1	11%	14	14%	38	9
		18	0	0%	0	0%	0	0%	0	0%	0	0%	31	11
	Gender	Female	51	35%	22	35%	29	37%	1	11%	37	37%	49	10
		Male	95	65%	41	65%	50	63%	8	89%	62	63%	84	9
	Race	Am. Indian	7	5%	4	6%	5	6%	0	0%	3	3%	6	10
		Black	10	7%	3	5%	4	5%	2	22%	3	3%	7	9
		White	95	65%	44	70%	50	63%	3	33%	69	70%	88	10
		Other	34	23%	12	19%	20	25%	4	44%	24	24%	32	9
	Ethnicity	Hispanic Origin	35	24%	13	21%	21	27%	4	44%	24	24%	32	9
		Non-His- panic	111	76%	50	79%	58	73%	5	56%	75	76%	101	10
District Totals			146	100%	63	100%	79	100%	9	100%	99	100%	133	10

\*Probation is terminated at 19 years of age. The age group for 18 year olds average length of probation includes 18 and 19 year olds.

Youth Level of Service/Case Management Inventory (YLS/CMI) is an assessment tool used to determine the level of risk and appropriate placement for youth on probation. The following table shows the classification results of youth upon entry and exit from probation.

	Classification based on Youth L Case Management Invent		ice/			
Distuist	Disk Catagory	Initial Classification Final Classificatio				
District	Risk Category	#	%	#	%	
	Juvenile Community-Based Intervention (high risk)	59	40%	46	40%	
D7	Juvenile Community-Based Resource (low risk)	85	58%	87	58%	
	Other*	2	1%		1%	
Total Youth	 _	146	100%	133	100%	

\*No YLS/CMI assessment completed prior to termination of probation due to a brief probation term or successful completion of pre-adjudicated services.

As a part of the Interstate Compact on the Placement of Children (ICPC), Nebraska monitors youth from out of state. These are notated in county tables as "out of state."

	Juvenile Probation Activity - Youth by Age Group County																
District	County	Cohort	Placed on Probation	Out-of- home Placement	Motions to Revoke	Probation Revoked	Satisfacto- ry Release	Average Proba	Length of ation*								
П			# of Youth	# of Youth	# of Youth	# of Youth	# of Youth	# of Youth	Months								
		11-13	2	0	0	0	1	0	0								
		14-15	4	0	2	0	1	0	0								
	Antelope	16	4	3	2	0	1	2	12								
		17	1	0	0	0	2	0	0								
		18	0	0	0	0	0	4	8								
D7		10 & Under	1	0	0	0	0	0	0								
			-							11-13	0	1	0	0	1	1	12
		14-15	3	2	4	0	1	0	0								
	Cuming	16	3	1	4	0	3	1	9								
		17	3	0	1	1	2	3	8								
		18	0	0	0	0	0	3	14								

Juvenile Probation Activity - Youth by Age Group County												
District	County	Cohort	Placed on Probation	Out-of- home Placement	Motions to Revoke	Probation Revoked	Satisfacto- ry Release	Average I Proba				
Ц			# of Youth	# of Youth	# of Youth	# of Youth	# of Youth	# of Youth	Months			
		14-15	0	1	1	0	0	0	0			
	Knox	16	1	1	0	0	0	0	0			
	KIIOX	17	0	0	0	0	1	0	0			
		18	0	0	0	0	0	1	15			
		10 & under	2	3	2	0	0	0	0			
		11-13	16	16	9	2	15	3	8			
	Madison	14-15	31	11	23	3	23	23	9			
	Madison	16	28	8	13	2	13	13	9			
		17	10	3	3	0	6	26	10			
		18	0	0	0	0	0	18	12			
	Out of State	14-15	0	0	0	0	1	0	0			
	Out of State	17	0	0	0	0	0	1	9			
		11-13	3	2	0	0	2	0	0			
		14-15	5	2	1	0	3	5	6			
	Pierce	16	3	0	4	1	5	2	10			
		17	2	1	1	0	2	6	8			
		18	0	0	0	0	0	2	5			
		11-13	2	4	2	0	3	3	13			
		14-15	7	3	4	0	8	0	0			
	Stanton	16	7	0	2	0	0	9	9			
		17	0	0	0	0	1	1	16			
		18	0	0	0	0	0	2	10			
		11-13	2	1	0	0	2	0	0			
		14-15	2	0	1	0	1	1	6			
	Wayne	16	4	0	0	0	1	1	6			
		17	0	0	0	0	0	1	6			
		18	0	0	0	0	0	1	8			

			Juvenile Pro	obation Act Cou	ivity - Youth inty	by Gender			
District	County	Cohort	Placed on Probation	Out-of- home Placement	Motions to Revoke	Probation Revoked	Satisfacto- ry Release	Average I Proba	
П			# of Youth	# of Youth	# of Youth	# of Youth	# of Youth	# of Youth	Months
	Antolon	Female	3	1	1	0	2	3	8
	Antelope	Male	8	2	3	0	3	3	10
		Female	2	1	2	0	3	3	16
	Cuming	Male	8	3	7	1	4	5	8
	Knox	Male	1	2	1	0	1	1	15
	Knox Madison	Female	38	17	22	1	27	36	10
	Madison	Male	49	24	28	6	30	47	10
D7	Out of State	Male	0	0	0	0	1	1	9
	D.	Female	0	0	1	0	1	2	6
	Pierce	Male	13	5	5	1	11	13	7
	<u>.</u>	Female	4	2	3	0	4	5	11
	Stanton	Male	12	5	5	0	8	10	10
	147	Female	4	1	0	0	0	0	0
	Wayne	Male	4	0	1	0	4	4	7

Juvenile Probation Activity - Youth by Race County												
District	County	Cohort	Placed on Probation	Out-of- home Placement	Motions to Revoke	Probation Revoked	Satisfacto- ry Release	Average l Proba	Length of ation*			
Ι			# of Youth	# of Youth	# of Youth	# of Youth	# of Youth	# of Youth	Months			
	Antelope	White	11	3	4	0	4	5	10			
	Antelope	Other	0	0	0	0	1	1	7			
	Cuming	White	5	3	3	0	4	4	13			
	Cuming	Other	5	1	6	1	3	4	8			
	Knox	White	1	2	1	0	1	1	15			
	Madison	Am. Indian	6	4	5	0	3	6	10			
	Madison	Black	9	2	3	2	3	6	9			
	Madison	White	46	26	29	2	34	47	10			
D7	Madison	Other	26	9	13	3	17	24	10			
	Out of State	White	0	0	0	0	1	1	9			
	Pierce	White	13	5	6	1	12	15	7			
	Stanton	Black	1	1	1	0	0	1	13			
	Stanton	White	13	4	6	0	9	11	11			
	Stanton	Other	2	2	1	0	3	3	6			
	Wayne	Am. Indian	1	0	0	0	0	0	0			
	Wayne	White	6	1	1	0	4	4	7			
	Wayne	Other	1	0	0	0	0	0	0			

Juvenile Probation Activity - Youth by Ethnicity County													
District	County	Cohort	Placed on Probation	Out-of- home Placement	Motions to Revoke	Probation Revoked	Satisfactory Release	Average L Probat					
П			# of Youth	# of Youth	# of Youth	# of Youth	# of Youth	# of Youth	Months				
	Antelope	Hispanic Origin	1	0	1	0	1	1	7				
	Antelope	Non-Hispanic	10	3	3	0	4	5	10				
	Cuming	Hispanic Origin	5	1	6	1	3	4	8				
	Cuming	Non-Hispanic	5	3	3	0	4	4	13				
	Knox	Non-Hispanic	1	2	1	0	1	1	15				
	Madison	Hispanic Origin	26	11	13	3	17	24	10				
D7	Madison	Non-Hispanic	61	30	37	4	40	59	10				
	Out of State	Non-Hispanic	0	0	0	0	1	1	9				
	Pierce	Non-Hispanic	13	5	6	1	12	15	7				
	Stanton	Hispanic Origin	2	1	1	0	3	3	6				
	Stanton	Non-Hispanic	14	6	7	0	9	12	11				
	Wayne	Hispanic Origin	1	0	0	0	0	0	0				
	Wayne	Non-Hispanic	7	1	1	0	4	4	7				

### Part (e) Juveniles With Access to Counsel

*Nebraska Revised Statute 24-1007 (e) juveniles with and without access to counsel in juvenile and adult court, both appointed and retained.* 

The Juveniles with Access to Counsel table displays the percent of juveniles represented by an attorney in criminal cases from county court and district court and juvenile cases from county court and separate juvenile court. Data includes new cases filed and cases transfered from one county to another during calendar year 2015. Cases filed in 2015 may not have reached the sentencing/adjudication stage of proceedings.

				Juveniles W	/ith Access District	to Counsel				
				Criminal C	Court Cases			Juvenile C	ourt Cases	
District	Demo- graphic	Cohort	Total Criminal Court Cases	# Without Counsel	# With Counsel	% With Counsel	Total Juvenile Court Cases	# Without Counsel	# With Counsel	% With Counsel
		10 & under	0	0	0	0%	12	6	6	50%
		11-13	1	1	0	0%	35	23	12	34%
	Age Group	14-15	4	4	0	0%	87	58	29	33%
		16	23	20	3	13%	75	53	22	29%
		17	87	61	26	30%	34	18	16	47%
		Female	28	23	5	18%	68	52	16	24%
D7	Gender	Male	85	62	23	27%	165	98	67	41%
		Unknown	2	1	1	50%	10	8	2	20%
		Am. Indian	0	0	0	0%	6	2	4	67%
		Black	4	4	0	0%	8	4	4	50%
	Race/	Hispanic	23	17	6	26%	32	20	12	38%
	Ethnicity	White	58	52	6	10%	137	92	45	33%
		Other	0	0	0	0%	1	1	0	0%
		Unknown	30	13	17	57%	59	39	20	34%
	District Tot	al	115	86	29	25%	243	158	85	35%

			Juveniles	With Acces	ss to Couns County	el by Age Gi	roup			
				Criminal C	Court Cases			Juvenile Co	urt Cases	
District	County	Cohort	Total Cases	# Without Counsel	# With Counsel	% With Counsel	Total Cases	# Without Counsel	# With Counsel	% With Counsel
		10 & under	0	0	0	0%	4	2	2	50%
		11-13	0	0	0	0%	3	3	0	0%
	Antelope	14-15	0	0	0	0%	10	7	3	30%
		16	4	3	1	25%	11	6	5	45%
		17	6	6	0	0%	1	1	0	0%
-		10 & under	0	0	0	0%	3	2	1	33%
		11-13	0	0	0	0%	2	0	2	100%
	Cuming	14-15	0	0	0	0%	2	0	2	100%
		16	2	2	0	0%	4	2	2	50%
		17	11	5	6	55%	7	2	5	71%
-		16	0	0	0	0%	2	0	2	100%
	Knox	17	1	1	0	0%	1	0	1	100%
-		10 & under	0	0	0	0%	1	0	1	100%
		11-13	0	0	0	0%	16	10	6	38%
	Madison	14-15	1	1	0	0%	48	33	15	31%
D7		16	11	9	2	18%	41	33	8	20%
		17	56	36	20	36%	17	11	6	35%
-		11-13	0	0	0	0%	3	3	0	0%
	_	14-15	1	1	0	0%	5	2	3	60%
	Pierce	16	1	1	0	0%	2	1	1	50%
		17	5	5	0	0%	3	2	1	33%
-		10 & under	0	0	0	0%	1	0	1	100%
		11-13	1	1	0	0%	5	3	2	40%
	Stanton	14-15	2	2	0	0%	10	6	4	40%
		16	4	4	0	0%	11	8	3	27%
		17	6	6	0	0%	4	2	2	50%
-		10 & under	0	0	0	0%	3	2	1	33%
		11-13	0	0	0	0%	6	4	2	33%
	Wayne	14-15	0	0	0	0%	12	10	2	17%
		16	1	1	0	0%	4	3	1	25%
		17	2	2	0	0%	1	0	1	100%

			Juvenil	es With Acc	cess to Cour County	isel by Geno	ler			
				Criminal (	Court Cases			Juvenile Co	urt Cases	
District	County	Cohort	Total Cases	# Without Counsel	# With Counsel	% With Counsel	Total Cases	# Without Counsel	# With Counsel	% With Counsel
	4 . 1	Female	4	3	1	25%	3	2	1	33%
	Antelope	Male	6	6	0	0%	26	17	9	35%
-	<b>a</b> i	Female	3	3	0	0%	4	3	1	25%
	Cuming	Male	10	4	6	60%	14	3	11	79%
-	Knox	Male	1	1	0	0%	3	0	3	100%
-		Female	16	12	4	25%	45	36	9	20%
	Madison	Male	50	33	17	34%	70	45	25	36%
D7		Unknown	2	1	1	50%	8	6	2	25%
-	Pierce	Male	7	7	0	0%	13	8	5	38%
-		Female	5	5	0	0%	7	5	2	29%
	Stanton	Male	8	8	0	0%	23	13	10	43%
		Unknown	0	0	0	0%	1	1	0	0%
-		Female	0	0	0	0%	9	6	3	33%
	Wayne	Male	3	3	0	0%	16	12	4	25%
		Unknown	0	0	0	0%	1	1	0	0%

			Juveniles V		to Counsel County	by Race/Et	hnicity						
				Criminal C	Court Cases			Juvenile Co	urt Cases				
District	County	Cohort	Total Cases	# Without Counsel	# With Counsel	% With Counsel	Total Cases	# Without Counsel	# With Counsel	% With Counsel			
		Am. Indian	0	0	0	0%	2	0	2	100%			
	A	Hispanic	1	1	0	0%	0	0	0	0%			
	Antelope	White	8	7	1	13%	26	18	8	31%			
		Unknown	1	1	0	0%	1	1	0	0%			
-		Hispanic	5	2	3	60%	5	1	4	80%			
	Cuming	White	4	3	1	25%	8	2	6	75%			
		Unknown	4	2	2	50%	5	3	2	40%			
-	Knox	White	1	1	0	0%	3	0	3	100%			
-		Am. Indian	0	0	0	0%	4	2	2	50%			
		Black	3	3	0	0%	8	4	4	50%			
	Madison	Hispanic	14	11	3	21%	20	13	7	35%			
D7		White	31	27	4	13%	52	39	13	25%			
		Unknown	20	5	15	75%	39	29	10	26%			
-	D.	White	4	4	0	0%	13	8	5	38%			
	Pierce	Unknown	3	3	0	0%	0	0	0	0%			
-		Black	1	1	0	0%	0	0	0	0%			
	Stanton	Stanton	Stantar	Stantar	Hispanic	3	3	0	0%	3	3	0	0%
	Stanton	White	7	7	0	0%	19	13	6	32%			
		Unknown	2	2	0	0%	9	3	6	67%			
-		Hispanic	0	0	0	0%	4	3	1	25%			
	147	White	3	3	0	0%	16	12	4	25%			
	Wayne	Other	0	0	0	0%	1	1	0	0%			
		Unknown	0	0	0	0%	5	3	2	40%			

## Part (a) Adjudication of Juvenile Petitions

Nebraska Revised Statute 24-1007 (a) Juveniles prosecuted in juvenile court under subdivision (1), (2), (3), or (4) of section 43-247, including the total number of filings and adjudications.

The Juvenile Petitions and Adjudications tables report the number of new juvenile cases and corresponding percent of adjudications by case type and demographic for cases filed in 2015. The data consists of both county court and separate juvenile court cases. Cases with multiple charges, pleas or findings are counted once per case. Supplemental petitions are not included in this data set. Cases filed in November or December of 2015 may not have reached the adjudication stage of proceedings.

	Number of Juvenile Cases and Adjudication by Case Type District													
	Demo-	Traffic Offense			Status Offense			Misdemeanor				Felony		
District	graphic	# Cases	# Admit	% Admit	# Cases	# Admit	% Admit	# Cases	# Admit	% Admit	# Cases	# Admit	% Admit	
	10 & under	0	0	0%	0	0	0%	4	2	50%	0	0	0%	
	11-13	0	0	0%	1	1	100%	5	2	40%	2	2	100%	
	14-15	0	0	0%	3	3	100%	29	20	69%	7	2	29%	
	16	0	0	0%	2	2	100%	17	13	76%	8	7	88%	
	17	0	0	0%	6	5	83%	19	15	79%	1	0	0%	
D0	Female	0	0	0%	5	5	100%	22	12	55%	2	1	50%	
D8	Male	0	0	0%	7	6	86%	52	40	77%	16	10	63%	
	Am. Indian	0	0	0%	0	0	0%	3	3	100%	1	1	100%	
	Hispanic	0	0	0%	0	0	0%	4	4	100%	0	0	0%	
	White	0	0	0%	7	6	86%	46	36	78%	11	8	73%	
	Other	0	0	0%	1	1	100%	1	1	100%	0	0	0%	
	Unknown	0	0	0%	4	4	100%	20	8	40%	6	2	33%	
Distr	rict Total	0	0	0%	12	11	92%	74	52	70%	18	11	61%	

			Juven	ile Case	s and A		ion by C ounty	Case Typ	e and A	ge Grou	р			
ct			Tra	affic Offe	nse	Sta	tus Offei	nse	M	isdemear	nor		Felony	
District	County	Age Group	# Cases	# Admit	% Admit	# Cases	# Admit	% Admit	# Cases	# Admit	% Admit	# Cases	# Admit	% Admit
	D 1	16	0	0	0%	0	0	0%	1	1	100%	0	0	0%
	Boyd	17	0	0	0%	1	1	100%	2	2	100%	0	0	0%
	Brown	14-15	0	0	0%	0	0	0%	2	2	100%	0	0	0%
		16	0	0	0%	0	0	0%	4	4	100%	1	1	100%
		17	0	0	0%	0	0	0%	3	3	100%	0	0	0%
	Cherry	10 & under	0	0	0%	0	0	0%	2	2	100%	0	0	0%
		11-13	0	0	0%	0	0	0%	1	1	100%	1	1	100%
		14-15	0	0	0%	0	0	0%	3	3	100%	0	0	0%
		17	0	0	0%	0	0	0%	3	2	67%	0	0	0%
	Custer	10 & under	0	0	0%	0	0	0%	1	0	0%	0	0	0%
		11-13	0	0	0%	1	1	100%	3	1	33%	0	0	0%
		14-15	0	0	0%	0	0	0%	7	2	29%	4	1	25%
		16	0	0	0%	0	0	0%	3	0	0%	4	3	75%
	Custer	17	0	0	0%	2	1	50%	4	2	50%	0	0	0%
Da	Garfield	14-15	0	0	0%	0	0	0%	1	1	100%	0	0	0%
D8		17	0	0	0%	1	1	100%	1	1	100%	0	0	0%
	Greeley	14-15	0	0	0%	0	0	0%	2	0	0%	0	0	0%
		16	0	0	0%	0	0	0%	2	1	50%	0	0	0%
		17	0	0	0%	0	0	0%	1	0	0%	0	0	0%
	Holt	10 & under	0	0	0%	0	0	0%	1	0	0%	0	0	0%
		11-13	0	0	0%	0	0	0%	1	0	0%	0	0	0%
		14-15	0	0	0%	2	2	100%	11	10	91%	0	0	0%
		16	0	0	0%	2	2	100%	5	5	100%	1	1	100%
		17	0	0	0%	2	2	100%	4	4	100%	1	0	0%
	Howard	14-15	0	0	0%	1	1	100%	1	0	0%	0	0	0%
	Keya Paha	16	0	0	0%	0	0	0%	0	0	0%	2	2	100%
	Rock	14-15	0	0	0%	0	0	0%	1	1	100%	0	0	0%
	Sherman	11-13	0	0	0%	0	0	0%	0	0	0%	1	1	100%
		14-15	0	0	0%	0	0	0%	1	1	100%	3	1	33%
		17	0	0	0%	0	0	0%	1	1	100%	0	0	0%
	Valley	16	0	0	0%	0	0	0%	2	2	100%	0	0	0%

	Juvenile Cases and Adjudication by Case Type and Gender													
						C	County							
ict			Tra	affic Offer	nse	Sta	atus Offer	nse	M	isdemear	nor		Felony	
District	County	Gender	# Cases	# Admit	% Admit	# Cases	# Admit	% Admit	# Cases	# Admit	% Admit	# Cases	# Admit	% Admit
	D 1	Female	0	0	0%	1	1	100%	1	1	100%	0	0	0%
	Boyd	Male	0	0	0%	0	0	0%	2	2	100%	0	0	0%
	D	Female	0	0	0%	0	0	0%	3	3	100%	0	0	0%
	Brown	Male	0	0	0%	0	0	0%	6	6	100%	1	1	100%
	Chamme	Female	0	0	0%	0	0	0%	3	2	67%	1	1	100%
	Cherry	Male	0	0	0%	0	0	0%	6	6	100%	0	0	0%
	Custer	Female	0	0	0%	0	0	0%	5	0	0%	1	0	0%
		Male	0	0	0%	3	2	67%	13	5	38%	7	4	57%
	Garfield	Female	0	0	0%	1	1	100%	1	1	100%	0	0	0%
D8		Male	0	0	0%	0	0	0%	1	1	100%	0	0	0%
100	Greeley	Female	0	0	0%	0	0	0%	1	0	0%	0	0	0%
	Greeley	Male	0	0	0%	0	0	0%	4	1	25%	0	0	0%
	Holt	Female	0	0	0%	3	3	100%	8	5	63%	0	0	0%
	Holt	Male	0	0	0%	3	3	100%	14	14	100%	2	1	50%
	Howard	Male	0	0	0%	1	1	100%	1	0	0%	0	0	0%
	Keya Paha	Male	0	0	0%	0	0	0%	0	0	0%	2	2	100%
	Rock	Male	0	0	0%	0	0	0%	1	1	100%	0	0	0%
	Sherman	Male	0	0	0%	0	0	0%	2	2	100%	4	2	50%
	Valley	Male	0	0	0%	0	0	0%	2	2	100%	0	0	0%

	Juvenile Cases and Adjudication by Case Type and Race/Ethnicity County													
ict			Tra	affic Offe	nse	Sta	tus Offei	nse	M	isdemear	nor		Felony	
District	County	Race	# Cases	# Admit	% Admit									
	Boyd	White	0	0	0%	0	0	0%	1	1	100%	0	0	0%
	boyu	Unknown	0	0	0%	1	1	100%	2	2	100%	0	0	0%
	Brown	White	0	0	0%	0	0	0%	9	9	100%	1	1	100%
		Am. Indian	0	0	0%	0	0	0%	3	3	100%	1	1	100%
	Cherry	White	0	0	0%	0	0	0%	5	4	80%	0	0	0%
		Unknown	0	0	0%	0	0	0%	1	1	100%	0	0	0%
	Custer	White	0	0	0%	2	1	50%	7	2	29%	4	2	50%
		Unknown	0	0	0%	1	1	100%	11	3	27%	4	2	50%
	Garfield	White	0	0	0%	0	0	0%	1	1	100%	0	0	0%
Da		Other	0	0	0%	1	1	100%	1	1	100%	0	0	0%
D8	Greeley	White	0	0	0%	0	0	0%	4	0	0%	0	0	0%
	Greeley	Unknown	0	0	0%	0	0	0%	1	1	100%	0	0	0%
		Hispanic	0	0	0%	0	0	0%	4	4	100%	0	0	0%
	Holt	White	0	0	0%	5	5	100%	15	15	100%	2	1	50%
		Unknown	0	0	0%	1	1	100%	3	0	0%	0	0	0%
	Howard	Unknown	0	0	0%	1	1	100%	1	0	0%	0	0	0%
	Keya Paha	White	0	0	0%	0	0	0%	0	0	0%	2	2	100%
	Rock	Unknown	0	0	0%	0	0	0%	1	1	100%	0	0	0%
	Sherman	White	0	0	0%	0	0	0%	2	2	100%	2	2	100%
	Sherman	Unknown	0	0	0%	0	0	0%	0	0	0%	2	0	0%
	Valley	White	0	0	0%	0	0	0%	2	2	100%	0	0	0%

157

## Part (b) Juveniles Prosecuted in Adult Criminal Court - Case Type

Nebraska Revised Statute 24-1007 (b) Juveniles prosecuted in adult criminal court for felonies, misdemeanors, and traffic offenses. The information shall include juveniles sentenced to terms in adult jails and prisons and juveniles placed on adult probation.

Juveniles Prosecuted in Adult Criminal Court tables consist of criminal and traffic cases in county court and criminal cases in district court that reached the point of sentencing in 2015. Cases with multiple charges are counted once per case and reported as the most severe offense. Cases for juveniles ages 13 and below must be filed and stay in juvenile court; however, judges have the authority to allow these cases in criminal court. Therefore, only juveniles ages 14 through 17 at the time of the offense appear in adult criminal court data, with rare exceptions.

	Juveniles Prosecuted in Adult Criminal Court by Case Type District												
			A	All Cases	Ti	raffic	Misde	emeanor	F	elony			
District	Demographic	Cohort	#	% of Total*	#	% of Cohort	#	% of Cohort	#	% of Cohort			
	A C	14-15	2	18%	0	0%	1	10%	1	100%			
	Age Group	17	9	82%	0	0%	9	90%	0	0%			
De	Gender	Female	3	27%	0	0%	3	30%	0	0%			
D8	Gender	Male	8	73%	0	0%	7	70%	1	100%			
	D /E(1 : :(	White	10	100%	0	0%	9	100%	1	100%			
Race/Ethnicity Unknown			1		0		1		0				
	District Total     11     100%     0     100%     10     100%     1     100%												

\*Percent of total cases is calculated using the valid percent within the demographic (cases with unknown gender or unknown race/ethnicity are not included).

	Juveniles Prosecuted in Adult Criminal Court by Case Type and Age Group County										
rict	2		All Cases	Traffic	Misdemeanor	Felony					
District	County	Cohort	# Cases	# Cases	# Cases	# Cases					
	Brown	14-15	1	0	0	1					
		17	3	0	3	0					
	Cherry	17	2	0	2	0					
D8	Custer	17	1	0	1	0					
	Holt	17	1	0	1	0					
	K Dl	14-15	1	0	1	0					
	Keya Paha	17	2	0	2	0					

	Juveniles Prosecuted in Adult Criminal Court by Case Type and Gender County										
rict			All Cases	Traffic	Misdemeanor	Felony					
District	County	Cohort	# Cases	# Cases	# Cases	# Cases					
	Brown	Female	1	0	1	0					
	Drown	Male	3	0	2	1					
	Cherry	Male	2	0	2	0					
D8	Custer	Male	1	0	1	0					
	Holt	Female	1	0	1	0					
	Keya Paha	Female	1	0	1	0					
		Male	2	0	2	0					

	Juveniles Prosecuted in Adult Criminal Court by Case Type and Race/Ethnicity County											
rict			All Cases	Traffic	Misdemeanor	Felony						
District	County	Cohort	# Cases # Cases		# Cases	# Cases						
	Brown	White	4	0	3	1						
	Cherry	White	1	0	1	0						
De		Unknown	1	0	1	0						
D8	Custer	White	1	0	1	0						
	Holt	White	1	0	1	0						
	Keya Paha	White	3	0	3	0						

## Part (b) Juveniles Prosecuted in Adult Criminal Court - Sentence

Nebraska Revised Statute 24-1007 (b) Juveniles prosecuted in adult criminal court for felonies, misdemeanors, and traffic offenses. The information shall include juveniles sentenced to terms in adult jails and prisons and juveniles placed on adult probation.

Juveniles Prosecuted in Adult Criminal Court tables include criminal and traffic cases in county court and criminal cases in district court that reached the point of sentencing in 2015. If multiple sentencing types occur within a case (ex. probation/jail), all sentencing types are included.

	Juveniles Prosecuted in Adult Criminal Court by Sentence District												
			A	All Cases	Pro	bation		Jail	Р	rison			
District Demographic		Cohort	#	% of Total*	#	% of Cohort	#	% of Cohort	#	% of Cohort			
	A == C ====	14-15	2	18%	2	100%	0	0%	0	0%			
	Age Group	17	9	82%	7	78%	2	22%	0	0%			
De	Carlan	Female	3	27%	2	67%	1	33%	0	0%			
D8	Gender	Male	8	73%	7	88%	1	13%	0	0%			
	De ee/Etherieitee	White	10	100%	8	80%	2	20%	0	0%			
	Race/Ethnicity Unknown				1	100%	0	0%	0	0%			
District 7	Total		11	100%	9	82%	2	18%	0	0%			

\*Percent of total cases is calculated using the valid percent within demographic (cases with unknown gender or unknown race/ethnicity are not included).

	Juveniles Prosecuted in Adult Criminal Court by Sentence and Age Group County											
District	Country	Cohort	All Cases	Probation	Jail	Prison						
District	County	Conort	# Cases	# Cases	# Cases	# Cases						
	D	14-15	1	1	0	0						
	Brown	17	3	3	0	0						
	Cherry	17	2	2	0	0						
D8	Custer	17	1	0	1	0						
	Holt	17	1	0	1	0						
		14-15	1	1	0	0						
	Keya Paha	17	2	2	0	0						

Juveniles Prosecuted in Adult Criminal Court by Sentence and Gender County											
District	Country	Cohort	All Cases	All Cases Probation		Prison					
District	County	Conort	# Cases	# Cases	# Cases	# Cases					
	Duranus	Female	1	1	0	0					
	Brown	Male	3	3	0	0					
	Cherry	Male	2	2	0	0					
D8	Custer	Male	1	0	1	0					
	Holt	Female	1	0	1	0					
-	W DI	Female	1	1	0	0					
	Keya Paha	Male	2	2	0	0					

Juveniles Prosecuted in Adult Criminal Court by Sentence and Race/Ethnicity County											
District County Cohort All Cases Probation Jail Pris											
District	County	Colloit	# Cases	# Cases	# Cases	# Cases					
	Brown	White	4	4	0	0					
		White	1	1	0	0					
D8	Cherry	Unknown	1	1	0	0					
108	Custer	White	1	0	1	0					
	Holt	White	1	0	1	0					
	Keya Paha	White	3	3	0	0					

#### Part (c) Motions to Transfer Courts and Transfers

*Nebraska Revised Statute 24-1007 (c) The number of motions to transfer and the number of cases transferred* to adult court from juvenile court and from adult criminal court to juvenile court.

The data for Motions to Transfer Cases and Cases Transferred consists of county court and district court adult criminal cases and county court and separate juvenile court juvenile cases within the same county. Motions to transfer cases and cases transferred that were entered in 2015 were included in the file. Cases may have been filed previously and transferred in 2015. There can be multiple motions to transfer a case and all are reported; transfers occur once per case.

	Motions to Transfer Courts and Transfers District											
District					Court to Court				Court to e Court			
District	Demographic	Cohort	Motion to	o Transfer	Trans	ferred	Motion to	o Transfer	Trans	ferred		
			#	%	#	%	#	%	#	%		
		10 & Under	0	0%	0	0%	0	0%	2	9%		
		11-13	0	0%	0	0%	0	0%	1	4%		
	Age Group	14-15	1	50%	0	0%	1	33%	4	17%		
		16	0	0%	0	0%	0	0%	4	17%		
D8		17	1	50%	0	0%	2	67%	12	52%		
108	Condon	Female	0	0%	0	0%	1	33%	9	39%		
	Gender	Male	2	100%	0	0%	2	67%	14	61%		
		Am. Indian	0	0%	0	0%	1	50%	1	6%		
	Race/Ethnicity	White	2	100%	0	0%	1	50%	15	94%		
		Unknown	0		0		1		7			
District T	`otal		2	100%	0	100%	3	100%	23	100%		

	Motions to Transfer Courts and Transfers by Age Group County											
	County       Juvenile Court to Adult Court     Adult Court to Juvenile Court											
			Juvenile Court	to Adult Court	Adult Court to Juvenile Court							
District	County	Cohort	Motion to Transfer	Transferred	Motion to Transfer	Transferred						
	Boyd	17	0	0	0	1						
	Brown	17	0	0	0	1						
	biowii	14-15	0	0	0	1						
		10 & Under	10 & Under 0		0	2						
	Chammy	17	0	0	1	3						
	Cherry	11-13	0	0		1						
		14-15	0	0	1	2						
D8		14-15	0	0	0	1						
	Custer	16	0	0	0	1						
		17	0	0	0	3						
	Holt	17	1	0	1	3						
	Keya Paha	16	0	0	0	2						
	C1	17	0	0	0	1						
	Sherman	14-15	1	0	0	0						
	Valley	16	0	0	0	1						
		·	160									

	Motions to Transfer Courts and Transfers by Gender County											
			Juvenile Court	to Adult Court	Adult Court to Juvenile Court							
District	County	Cohort	Motion to Transfer	Transferred		Transferred						
	Boyd	Male	0	0	0	1						
	Brown	Male	0	0	0	2						
	Cherry	Female	0	0	0	3						
		Male	0	0	2	5						
		Female	0	0	0	3						
D8	Custer	Male	0	0	0	2						
	TT 1.	Female	0	0	1	3						
	Holt	Male	1	0	0	0						
	Keya Paha	Male	0	0	0	2						
	Sherman	Male	1	0	0	1						
	Valley	Male	0	0	0	1						

	Mot	tions to Transfer (	Courts and Tra County	nsfers by Race/	'Ethnicity		
			Juvenile Court	to Adult Court	Adult Court to Juvenile Court		
District	County	Cohort	Motion to Transfer Transferred		Motion to Transfer	Transferred	
	Boyd	White	0	0	0	1	
	Brown	White	0	0	0	2	
	Cherry	Am. Indian	0	0	1	1	
		White	0	0	0	2	
		Unknown	0	0	1	5	
D8	0.1	White	0	0	0	3	
	Custer	Unknown	0	0	0	2	
	Holt	White	1	0	1	3	
	Keya Paha	White	0	0	0	2	
	Sherman	White	1	0	0	1	
	Valley	White	0	0	0	1	

#### Part (d) Probation - Cases

Nebraska Revised Statute 24-1007 (d) Juveniles placed on juvenile probation, the number of juveniles on probation in out-of-home care, the number of juveniles completing probation, the number of motions to revoke probation and probation revocations, and the average length of time on probation.

Juvenile Probation Activity - <u>Cases</u> tables consist of juvenile probation cases in county court and separate juvenile court that had the following activities during the year: placed on probation, out-of-home placement, motions to revoke, probation revoked, or satisfactory release. Probation cases may have multiple motions to revoke probation and multiple probation revocations. Cases may have been ordered to probation in previous years. All probation types are included.

				Ju	venile Prol	bation Act District	ivity - Case	es				
Dis-	Demo-	Cohort	Placed on Probation		Out-of-home Placement		Motions to Revoke		Probation Revoked		Satisfactory Release	
trict	graphic	Conort	# of Cases	% of Total*	# of Cases	% of Total*	# of Cases	% of Total*	# of Cases	% of Total*	# of Cases	% of Total*
		10 & under	2	2%	0	0%	0	0%	0	0%	1	4%
		11-13	9	11%	3	30%	1	3%	0	0%	2	8%
	Age Group	14-15	31	38%	3	30%	15	48%	0	0%	10	40%
		16	20	24%	2	20%	9	29%	4	80%	8	32%
		17	20	24%	2	20%	6	19%	1	20%	4	16%
Da		Female	16	20%	2	20%	9	30%	0	0%	9	36%
D8	Gender	Male	64	80%	8	80%	21	70%	5	100%	16	64%
		Unknown	2		0		1		0		0	
		Am. Indian	4	7%	0	0%	3	13%	0	0%	2	10%
	Race/	Hispanic	4	7%	0	0%	0	0%	0	0%	0	0%
	Ethicity	White	53	87%	7	100%	20	87%	5	100%	18	90%
		Unknown	21		3		8		0		5	
	District	Total	82	100%	10	100%	31	100%	5	100%	25	100%

\*Percent of total cases is calculated using the valid percent (cases with unknown gender or unknown race/ethnicity are not included).

		Juve	enile Probation by Age Cou		s		
District	County	Age Group	Placed on Probation	Out-of-home Placement	Motions to Revoke	Probation Revoked	Satisfactory Release
	Boyd	11-13	1	1	0	0	0
	Boyd	16	2	0	0	0	0
		14-15	1	0	0	0	1
	Brown	16	5	0	0	0	3
		17	3	0	0	0	1
		10 & under	2	0	0	0	1
		11-13	2	1	0	0	0
	Cherry	14-15	4	0	3	0	2
		16	1	1	2	0	0
		17	4	2	3	0	0
	Custer	11-13	3	1	1	0	1
		14-15	11	1	5	0	3
	Custer	16	5	0	4	0	4
D8		17	9	0	3	0	2
D8	Garfield	17	1	0	0	1	0
-		11-13	1	0	0	0	1
	Holt	14-15	11	2	5	0	1
	Holt	16	4	1	0	0	0
		17	2	0	0	0	0
	TT 1	11-13	1	0	0	0	0
	Howard	14-15	1	0	2	0	2
	Keya Paha	16	2	0	0	0	0
	Rock	14-15	1	0	0	0	0
		11-13	1	0	0	0	0
	Sherman	14-15	2	0	0	0	0
		17	1	0	0	0	1
	17 11	14-15	0	0	0	0	1
	Valley	16	1	0	3	4	1

		Juve	nile Probatior by Ge Cou		s		
District	County	Gender	Placed on Probation	Out-of-home Placement	Motions to Revoke	Probation Revoked	Satisfactory Release
	Dovrd	Female	1	1	0	0	0
	Boyd	Male	2	0	0	0	0
	Brown	Female	3	0	0	0	1
	BIOWII	Male	6	0	0	0	4
	Cherry	Female	3	1	2	0	2
	Cherry	Male	10	3	6	0	1
	-	Female	3	0	1	0	3
	Custer	Male	24	2	12	0	7
		Unknown	1	0	0	0	0
D8	Garfield	Male	1	0	0	1	0
		Female	6	0	4	0	2
	Holt	Male	11	3	0	0	0
		Unknown	1	0	1	0	0
	Howard	Male	2	0	2	0	2
	Keya Paha	Male	2	0	0	0	0
	Rock	Male	1	0	0	0	0
	Sherman	Male	4	0	0	0	1
	Vallay	Female	0	0	2	0	1
	Valley	Male	1	0	1	4	1

		Juve	nile Probation by Race/E Cour		8		
District	County	Gender	Placed on Probation	Out-of-home Placement	Motions to Revoke	Probation Revoked	Satisfactory Release
	Boyd	Unknown	3	1	0	0	0
	Brown	White	9	0	0	0	5
		Am. Indian	4	0	3	0	2
	Cherry	White	8	4	5	0	1
		Unknown	1	0	0	0	0
		Hispanic	2	0	0	0	0
	Custer	White	17	0	10	0	6
		Unknown	9	2	3	0	4
De	Garfield	White	1	0	0	1	0
D8		Hispanic	2	0	0	0	0
	Holt	White	11	3	0	0	2
		Unknown	5	0	5	0	0
	TT 1	White	0	0	2	0	1
	Howard	Unknown	2	0	0	0	1
	Keya Paha	White	2	0	0	0	0
	Rock	Unknown	1	0	0	0	0
	Sherman	White	4	0	0	0	1
	Valley	White	1	0	3	4	2

#### Part (d) Probation - Youth

Nebraska Revised Statute 24-1007 (d) Juveniles placed on juvenile probation, the number of juveniles on probation in out-of-home care, the number of juveniles completing probation, the number of motions to revoke probation and probation revocations, and the average length of time on probation.

The Juvenile Probation Activity - <u>Youth</u> data is provided from the Office of Probation's case management system, Nebraska Probation Application for Community Safety (NPACS). The table reports the number and percent of youth with various activity during the year. Youth are counted once in each category, regardless of the number of out-of-home placements, motions to revoke, or cases they may have in the court system. Age groups report age at the time of arrest, with the exception of the average length of probation, which reports age at the time of exit from probation.

					Juvenil		on Activ	rity - You	ıth					
District	Demo-	Cohort	Place Prob			f-home ment	Motio Rev	ons to oke		ation oked	Satisfa Rele	actory ease		e Length bation*
Dist	graphic	Conort	# of Youth	% of Total	# of Youth	% of Total	# of Youth	% of Total	# of Youth	% of Total	# of Youth	% of Total	# of Youth	Months
		11-13	10	19%	9	35%	2	15%	1	25%	2	9%	0	0
		14-15	18	35%	8	31%	5	38%	3	75%	10	43%	4	12
	Age Group	16	9	17%	6	23%	3	23%	0	0%	9	39%	8	11
	Group	17	14	27%	3	12%	3	23%	0	0%	2	9%	13	10
		18	1	2%	0	0%	0	0%	0	0%	0	0%	12	14
	Gender	Female	14	27%	10	38%	3	23%	2	50%	9	39%	14	12
<b>~</b>	Gender	Male	38	73%	16	62%	10	77%	2	50%	14	61%	23	11
D8		Am. Indian	3	6%	4	15%	2	15%	0	0%	3	13%	3	8
	Deer	Black	2	4%	2	8%	1	8%	1	25%	0	0%	1	13
	Race	White	44	85%	18	69%	9	69%	3	75%	20	87%	32	12
		Other	3	6%	2	8%	1	8%	0	0%	0	0%	1	8
	Ethnicity	Hispanic Origin	3	6%	2	8%	1	8%	0	0%	0	0%	1	8
	Ethnicity	Non-His- panic	49	94%	24	92%	12	92%	4	100%	23	100%	36	12
	Distric	t Totals	52	100%	26	100%	13	100%	4	100%	23	100%	37	12

\*Probation is terminated at 19 years of age. The age group for 18 year olds average length of probation includes 18 and 19 year olds.

Youth Level of Service/Case Management Inventory (YLS/CMI) is an assessment tool used to determine the level of risk and appropriate placement for youth on probation. The following table shows the classification results of youth upon entry and exit from probation.

	Classification based on Youth Level of Service/ Case Management Inventory Level									
District	Diale Catagory	Initial Cla	ssification	Final Cla	ssification					
District	Risk Category	#	%	#	%					
Da	Juvenile Community-Based Intervention (high risk)	18	35%	11	30%					
D8	Juvenile Community-Based Resource (low risk)	34	65%	26	70%					
Total Youth		52	100%	37	100%					

\*No YLS/CMI assessment completed prior to termination of probation due to a brief probation term or successful completion of pre-adjudicated services.

As a part of the Interstate Compact on the Placement of Children (ICPC), Nebraska monitors youth from out of state. These are notated in county tables as "out of state."

		Juv	enile Proba	tion Activity Coun	•	Age Group			
District	County	Cohort	Placed on Probation	Out-of- home Placement	Motions to Revoke	Probation Revoked	Satisfacto- ry Release	Average I Proba	Length of ation*
Π			# of Youth	# of Youth	# of Youth	# of Youth	# of Youth	# of Youth	Months
	Boyd	11-13	1	1	0	0	0	0	0
	воуа	16	1	1	0	0	0	0	0
		14-15	0	0	0	0	1	0	0
	Brown	16	1	0	0	0	2	1	6
		17	3	1	0	0	0	2	10
		11-13	2	2	0	0	0	0	0
		14-15	2	3	2	0	2	1	2
D8	Cherry	16	1	1	0	0	0	0	0
		17	2	0	1	0	0	1	12
		18	0	0	0	0	0	1	6
		11-13	3	3	1	1	1	0	0
		14-15	4	1	2	0	3	1	13
	Custer	16	3	0	2	0	4	3	13
		17	5	1	2	0	2	5	8
		18	0	0	0	0	0	6	13

	Juvenile Probation Activity - Youth by Age Group County											
District	County	Cohort	Placed on Probation	Out-of- home Placement	Motions to Revoke	Probation Revoked	Satisfacto- ry Release	Average l Proba				
			# of Youth	# of Youth	# of Youth	# of Youth	# of Youth	# of Youth	Months			
	Garfield	17	2	1	0	0	0	0	0			
	Garneid	18	0	0	0	0	0	1	6			
		11-13	1	0	0	0	1	0	0			
		14-15	6	3	1	2	1	1	21			
	Holt	16	3	3	1	0	1	4	11			
		17	2	0	0	0	0	1	9			
		18	1	0	0	0	0	1	13			
	-	11-13	2	3	1	0	0	0	0			
		14-15	1	0	0	1	1	1	11			
led	Howard	16	0	0	0	0	1	0	0			
D8 Continued		17	0	0	0	0	0	2	8			
Coi		18	0	0	0	0	0	1	22			
D8	Keya Paha	14-15	2	0	0	0	0	0	0			
		11-13	1	0	0	0	0	0	0			
	Out of State	14-15	0	0	0	0	1	0	0			
		17	0	0	0	0	0	1	29			
	Rock	14-15	2	0	0	0	0	0	0			
	Sherman	14-15	1	0	0	0	0	0	0			
		14-15	0	1	0	0	1	0	0			
	Valley	16	0	1	0	0	1	0	0			
	valley	17	0	0	0	0	0	1	7			
		18	0	0	0	0	0	2	23			

			Juvenile Pro	obation Acti Cou	ivity - Youth inty	by Gender			
District	County	Cohort	Placed on Probation	Out-of- home Placement	Motions to Revoke	Probation Revoked	Satisfacto- ry Release	Average I Proba	
			# of Youth	# of Youth	# of Youth	# of Youth	# of Youth	# of Youth	Months
	Boyd	Female	1	1	0	0	0	0	0
	boyd	Male	1	1	0	0	0	0	0
	Brown	Female	1	0	0	0	0	0	0
	DIOWII	Male	3	1	0	0	3	3	9
	Charmy	Female	3	3	1	0	2	1	12
	Cherry	Male	4	3	2	0	0	2	4
	Custer	Female	2	0	1	0	3	6	12
	Custer	Male	13	5	6	1	7	9	11
	Garfield	Female	1	1	0	0	0	0	0
		Male	1	0	0	0	0	1	6
D8	TT 1.	Female	3	2	1	2	3	5	15
Д	Holt	Male	10	4	1	0	0	2	7
	Howard	Female	1	2	0	0	0	1	11
	noward	Male	2	1	1	1	2	3	12
	Keya Paha	Male	2	0	0	0	0	0	0
	Out of State	Female	1	0	0	0	0	0	0
	Out of State	Male	0	0	0	0	1	1	29
	Dl-	Female	1	0	0	0	0	0	0
	Rock	Male	1	0	0	0	0	0	0
	Sherman	Male	1	0	0	0	0	0	0
	Vall	Female	0	1	0	0	1	1	7
	Valley	Male	0	1	0	0	1	2	23

#### Juvenile Probation Activity - Youth by Gender

	Juvenile Probation Activity - Youth by Race										
				County	V						
District	County	Cohort	Placed on Probation	Out-of- home Placement	Motions to Revoke	Probation Revoked	Satisfacto- ry Release	Average I Proba			
П			# of Youth	# of Youth	# of Youth	# of Youth	# of Youth	# of Youth	Months		
	Povd	Black	1	1	0	0	0	0	0		
	Boyd	White	1	1	0	0	0	0	0		
	Brown	White	4	1	0	0	3	3	9		
	Classing Classing	Am. Indian	2	4	2	0	1	1	2		
	Cherry	White	5	2	1	0	1	2	9		
	Custer	Am. Indian	1	0	0	0	2	2	11		
		Black	1	1	1	1	0	1	13		
		White	12	4	6	0	8	11	11		
		Other	1	0	0	0	0	1	8		
D8	Garfield	White	2	1	0	0	0	1	6		
	Holt	White	12	4	1	2	3	7	13		
	Holt	Other	1	2	1	0	0	0	0		
	Howard	White	3	3	1	1	2	4	12		
	Keya Paha	White	2	0	0	0	0	0	0		
	Out of State	White	0	0	0	0	1	1	29		
	Out of State	Other	1	0	0	0	0	0	0		
	Rock	White	2	0	0	0	0	0	0		
	Sherman	White	1	0	0	0	0	0	0		
	Valley	White	0	2	0	0	2	3	17		

		Juven	ile Probatio	n Activity - County	Youth by E	thnicity			
District	County	Cohort	Placed on Probation	Out-of- home Placement	Motions to Revoke	Probation Revoked	Satisfactory Release	Average L Probat	
			# of Youth	# of Youth	# of Youth	# of Youth	# of Youth	# of Youth	Months
	Boyd	Non-Hispanic	2	2	0	0	0	0	0
	Brown	Non-Hispanic	4	1	0	0	3	3	9
	Cherry	Non-Hispanic	7	6	3	0	2	3	7
	Custer	Hispanic Origin	1	0	0	0	0	1	8
	Custer	Non-Hispanic	14	5	7	1	10	14	11
	Garfield	Non-Hispanic	2	1	0	0	0	1	6
	Holt	Hispanic Origin	1	2	1	0	0	0	0
D8	поц	Non-Hispanic	12	4	1	2	3	7	13
	Howard	Non-Hispanic	3	3	1	1	2	4	12
	Keya Paha	Non-Hispanic	2	0	0	0	0	0	0
	Out of State	Hispanic Origin	1	0	0	0	0	0	0
	Out of State	Non-Hispanic	0	0	0	0	1	1	29
	Rock	Non-Hispanic	2	0	0	0	0	0	0
	Sherman	Non-Hispanic	1	0	0	0	0	0	0
	Valley	Non-Hispanic	0	2	0	0	2	3	17
	D.,	Hispanic Origin	15	5	2	1	8	8	13
	Buffalo	Non-Hispanic	60	32	28	3	41	53	13
D9	Hall	Hispanic Origin	117	31	53	5	58	77	10
D	Hall	Non-Hispanic	108	41	44	7	85	106	11
	Out of State	Hispanic Origin	1	0	0	0	1	1	4
	Out of State	Non-Hispanic	1	0	0	0	1	0	0

#### Part (e) Juveniles With Access to Counsel

*Nebraska Revised Statute 24-1007 (e) juveniles with and without access to counsel in juvenile and adult court, both appointed and retained.* 

The Juveniles with Access to Counsel table displays the percent of juveniles represented by an attorney in criminal cases from county court and district court and juvenile cases from county court and separate juvenile court. Data includes new cases filed and cases transfered from one county to another during calendar year 2015. Cases filed in 2015 may not have reached the sentencing/adjudication stage of proceedings.

				Juveniles W	Vith Access District	to Counsel				
				Criminal C	Court Cases			Juvenile C	ourt Cases	
District	Demo- graphic	Cohort	Total Criminal Court Cases	# Without Counsel	# With Counsel	% With Counsel	Total Juvenile Court Cases	# Without Counsel	# With Counsel	% With Counsel
		10 & under	2	0	2	100%	4	4	0	0%
		11-13	1	1	0	0%	10	4	6	60%
	Age Group	14-15	17	13	4	24%	42	25	17	40%
		16	26	24	2	8%	30	14	16	53%
		17	53	40	13	25%	29	17	12	41%
		Female	24	21	3	13%	34	20	14	41%
D8	Gender	Male	73	55	18	25%	81	44	37	46%
		Unknown	2	2	0	0%	0	0	0	0%
		Am. Indian	1	0	1	100%	4	2	2	50%
	D (D1	Hispanic	3	3	0	0%	5	2	3	60%
	Race/Eth- nicity	White	63	54	9	14%	69	47	22	32%
	meny	Other	0	0	0	0%	2	1	1	50%
		Unknown	32	21	11	34%	35	12	23	66%
	District Tot	al	99	78	21	21%	115	64	51	44%

					County Court Cases			Juvenile Co	urt Cases	
District	County	Cohort	Total Cases	# Without Counsel	# With Counsel	% With Counsel	Total Cases	# Without Counsel	# With Counsel	% With Counse
		11-13	0	0	0	0%	1	1	0	0%
	Boyd	16	0	0	0	0%	2	0	2	100%
		17	2	2	0	0%	3	1	2	67%
		14-15	1	0	1	100%	3	2	1	33%
	Brown	16	2	2	0	0%	5	4	1	20%
		17	8	4	4	50%	3	3	0	0%
		10 & under	2	0	2	100%	2	2	0	0%
		11-13	0	0	0	0%	2	0	2	100%
	Cherry	14-15	4	1	3	75%	3	0	3	100%
		16	3	2	1	33%	0	0	0	0%
		17	7	4	3	43%	3	0	3	100%
		10 & under	0	0	0	0%	1	1	0	0%
		11-13	0	0	0	0%	4	2	2	50%
	Custer	14-15	4	4	0	0%	13	7	6	46%
		16	5	4	1	20%	8	3	5	63%
		17	7	5	2	29%	8	5	3	38%
		14-15	1	1	0	0%	1	1	0	0%
D8	Garfield	16	1	1	0	0%	0	0	0	0%
		17	4	4	0	0%	2	1	1	50%
		14-15	0	0	0	0%	2	2	0	0%
	Greeley	16	0	0	0	0%	3	1	2	67%
		17	0	0	0	0%	1	1	0	0%
		10 & under	0	0	0	0%	1	1	0	0%
		11-13	0	0	0	0%	1	1	0	0%
	Holt	14-15	2	2	0	0%	13	11	2	15%
		16	5	5	0	0%	8	4	4	50%
		17	14	10	4	29%	8	5	3	38%
		11-13	1	1	0	0%	1	0	1	100%
		14-15	3	3	0	0%	2	1	1	50%
	Howard	16	7	7	0	0%	0	0	0	0%
		17	4	4	0	0%	0	0	0	0%
		14-15	2	2	0	0%	0	0	0	0%
	Keya Paha	16	0	0	0	0%	2	0	2	100%
		17	6	6	0	0%	0	0	0	0%
	Loup	16	1	1	0	0%	0	0	0	0%

Nebraska Juvenile Justice System Statistical Annual Report: 2015

			Juveniles		ss to Counse County	el by Age G	roup							
				Criminal C	Court Cases			Juvenile Co	urt Cases					
District	County	Cohort	Total	# Without	# With	% With	Total	# Without	# With	% With				
	Cases     Counsel     Counsel     Cases     Counsel     Co													
	Rock	14-15	0	0	0	0%	1	1	0	0%				
		11-13	0	0	0	0%	1	0	1	100%				
D8 Cont.	Sherman	14-15	0	0	0	0%	4	0	4	100%				
17     1     1     0     0%     1     1     0     0%														
	Valley     16     2     2     0     0%     2     2     0     0%													

			Juvenil	es With Acc	ess to Cour County	isel by Geno	ler			
				Criminal C	Court Cases			Juvenile Co	urt Cases	
District	County	Cohort	Total Cases	# Without Counsel	# With Counsel	% With Counsel	Total Cases	# Without Counsel	# With Counsel	% With Counsel
	<b>D</b> 1	Female	1	1	0	0%	3	1	2	67%
	Boyd	Male	1	1	0	0%	3	1	2	67%
-	D	Female	1	1	0	0%	3	3	0	0%
	Brown	Male	10	5	5	50%	8	6	2	25%
-		Female	3	2	1	33%	4	0	4	100%
	Cherry	Male	13	5	8	62%	6	2	4	67%
-	0	Female	4	4	0	0%	8	5	3	38%
	Custer	Male	12	9	3	25%	26	13	13	50%
-	Garfield	Female	1	1	0	0%	2	1	1	50%
		Male	5	5	0	0%	1	1	0	0%
-	0 1	Female	0	0	0	0%	1	1	0	0%
D8	Greeley	Male	0	0	0	0%	5	3	2	40%
-	TT 1.	Female	7	5	2	29%	12	9	3	25%
	Holt	Male	14	12	2	14%	19	13	6	32%
-		Female	5	5	0	0%	1	0	1	100%
	Howard	Male	8	8	0	0%	2	1	1	50%
		Unknown	2	2	0	0%	0	0	0	0%
-	TT D1	Female	1	1	0	0%	0	0	0	0%
	Keya Paha	Male	7	7	0	0%	2	0	2	100%
	Loup	Female	1	1	0	0%	0	0	0	0%
	Rock	Male	0	0	0	0%	1	1	0	0%
	Sherman	Male	1	1	0	0%	6	1	5	83%
Ī	Valley	Male	2	2	0	0%	2	2	0	0%

Nebraska Juvenile Justice System Statistical Annual Report: 2015

			Juveniles V	With Access	to Counsel County	by Race/Eth	nnicity			
				Criminal C	Court Cases			Juvenile Co	urt Cases	
District	County	Cohort	Total Cases	# Without Counsel	# With Counsel	% With Counsel	Total Cases	# Without Counsel	# With Counsel	% With Counsel
	D 1	White	1	1	0	0%	1	1	0	0%
	Boyd	Unknown	1	1	0	0%	5	1	4	80%
	Brown	White	9	6	3	33%	10	9	1	10%
		Unknown	2	0	2	100%	1	0	1	100%
	Cherry	Am. Indian	1	0	1	100%	4	2	2	50%
		White	3	2	1	33%	5	0	5	100%
		Unknown	12	5	7	58%	1	0	1	100%
	Custer	White	7	6	1	14%	18	12	6	33%
		Unknown	9	7	2	22%	16	6	10	63%
	Garfield	White	5	5	0	0%	1	1	0	0%
		Other	0	0	0	0%	2	1	1	50%
		Unknown	1	1	0	0%	0	0	0	0%
	Greeley	White	0	0	0	0%	4	4	0	0%
D8		Unknown	0	0	0	0%	2	0	2	100%
	Holt	Hispanic	2	2	0	0%	5	2	3	60%
		White	19	15	4	21%	22	17	5	23%
		Unknown	0	0	0	0%	4	3	1	25%
	Howard	Hispanic	1	1	0	0%	0	0	0	0%
		White	8	8	0	0%	0	0	0	0%
		Unknown	6	6	0	0%	3	1	2	67%
	Keya Paha	White	7	7	0	0%	2	0	2	100%
		Unknown	1	1	0	0%	0	0	0	0%
	Loup	White	1	1	0	0%	0	0	0	0%
	Rock	Unknown	0	0	0	0%	1	1	0	0%
	Sherman	White	1	1	0	0%	4	1	3	75%
		Unknown	0	0	0	0%	2	0	2	100%
	Valley	White	2	2	0	0%	2	2	0	0%

#### Part (a) Adjudication of Juvenile Petitions

Nebraska Revised Statute 24-1007 (a) Juveniles prosecuted in juvenile court under subdivision (1), (2), (3), or (4) of section 43-247, including the total number of filings and adjudications.

The Juvenile Petitions and Adjudications tables report the number of new juvenile cases and corresponding percent of adjudications by case type and demographic for cases filed in 2015. The data consists of both county court and separate juvenile court cases. Cases with multiple charges, pleas or findings are counted once per case. Supplemental petitions are not included in this data set. Cases filed in November or December of 2015 may not have reached the adjudication stage of proceedings.

			Numl	per of Ju	venile Ca	ases and Distri	Adjudica .ct	ation by	Case Typ	)e			
	Demo-	Tr	affic Offer	nse	St	atus Offer	ıse	М	isdemean	or		Felony	
District	graphic	# Cases	# Admit	% Admit	# Cases	# Admit	% Admit	# Cases	# Admit	% Admit	# Cases	# Admit	% Admit
	10 & under	0	0	0%	0	0	0%	6	5	83%	0	0	0%
	11-13	0	0	0%	8	6	75%	51	38	75%	9	7	78%
	14-15	0	0	0%	33	28	85%	152	115	76%	38	33	87%
	16	0	0	0%	7	5	71%	127	95	75%	30	23	77%
	17	0	0	0%	2	1	50%	90	71	79%	17	16	94%
	Female	0	0	0%	26	20	77%	108	82	76%	14	12	86%
D9	Male	0	0	0%	24	20	83%	317	241	76%	79	66	84%
	Unknown	0	0	0%	0	0	0%	1	1	100%	1	1	100%
	Am. Indian	0	0	0%	0	0	0%	2	2	100%	0	0	0%
	Black	0	0	0%	0	0	0%	6	4	67%	1	1	100%
	Hispanic	0	0	0%	3	2	67%	30	26	87%	4	4	100%
	White	0	0	0%	2	1	50%	46	39	85%	17	14	82%
	Unknown	0	0	0%	45	37	82%	342	253	74%	72	60	83%
Dist	rict Total	0	0	0%	50	40	80%	426	324	76%	94	79	84%

			Juven	ile Case	s and Ao		ion by C ounty	Case Typ	e and A	ge Grou	р			
ict			Tra	affic Offe	nse	Sta	tus Offer	nse	Mi	isdemear	or		Felony	
District	County	Age Group	# Cases	# Admit	% Admit	# Cases	# Admit	% Admit	# Cases	# Admit	% Admit	# Cases	# Admit	% Admit
		10 & under	0	0	0%	0	0	0%	1	1	100%	0	0	0%
	D (71	11-13	0	0	0%	2	1	50%	9	7	78%	0	0	0%
	Buffalo	14-15	0	0	0%	3	2	67%	51	37	73%	9	7	78%
		16	0	0	0%	0	0	0%	28	22	79%	16	12	75%
D9		17	0	0	0%	1	1	100%	18	14	78%	2	1	50%
D9		10 & under	0	0	0%	0	0	0%	5	4	80%	0	0	0%
	11	11-13	0	0	0%	6	5	83%	42	31	74%	9	7	78%
	Hall	14-15	0	0	0%	30	26	87%	101	78	77%	29	26	90%
		16	0	0	0%	7	5	71%	99	73	74%	14	11	79%
		17	0	0	0%	1	0	0%	72	57	79%	15	15	100%

			Juv	enile Ca	ises and		cation by County	y Case T	ype and	Gender					
lct	Traffic Offense Status Offense Misdemeanor Felony														
istri	$\begin{array}{c c c c c c c c c c c c c c c c c c c $														
D	Image: Cases Admit Cases Admit Admit Admit Cases Admit Admit Admit Admit Admit Admit														
	Buffalo	Female	0	0	0%	3	2	67%	22	17	77%	0	0	0%	
		Male	0	0	0%	3	2	67%	85	64	75%	27	20	74%	
D9	Hall	Female	0	0	0%	23	18	78%	86	65	76%	14	12	86%	
	Male     0     0%     21     18     86%     232     177     76%     52     46     88%												88%		
		Unknown	0	0	0%	0	0	0%	1	1	100%	1	1	100%	

	Juvenile Cases and Adjudication by Case Type and Race/Ethnicity County														
ct			Tra	affic Offe	nse	Sta	tus Offei	nse	M	isdemear	nor		Felony		
District	County	Race	# Cases	# Admit	% Admit										
		Am. Indian	0	0	0%	0	0	0%	2	2	100%	0	0	0%	
	D (71	Black	0	0	0%	0	0	0%	6	4	67%	1	1	100%	
	Buffalo	Hispanic	0	0	0%	3	2	67%	29	25	86%	3	3	100%	
D9		White	0	0	0%	2	1	50%	46	39	85%	16	13	81%	
		Unknown	0	0	0%	1	1	100%	24	11	46%	7	3	43%	
		Hispanic	0	0	0%	0	0	0%	1	1	100%	1	1	100%	
	Hall	White	0	0	0%	0	0	0%	0	0	0%	1	1	100%	
	Unknown 0 0 0% 44 36 82% 318 242 76% 65 57 88%														
	179														

Nebraska Juvenile Justice System Statistical Annual Report: 2015

## Part (b) Juveniles Prosecuted in Adult Criminal Court - Case Type

Nebraska Revised Statute 24-1007 (b) Juveniles prosecuted in adult criminal court for felonies, misdemeanors, and traffic offenses. The information shall include juveniles sentenced to terms in adult jails and prisons and juveniles placed on adult probation.

Juveniles Prosecuted in Adult Criminal Court tables consist of criminal and traffic cases in county court and criminal cases in district court that reached the point of sentencing in 2015. Cases with multiple charges are counted once per case and reported as the most severe offense. Cases for juveniles ages 13 and below must be filed and stay in juvenile court; however, judges have the authority to allow these cases in criminal court. Therefore, only juveniles ages 14 through 17 at the time of the offense appear in adult criminal court data, with rare exceptions.

		Juve	niles Pros	secuted in Adult by Case Type District		al Court						
			A	All Cases	Ti	raffic	Misde	emeanor	Fe	elony		
District	Demographic	Cohort	#	% of Total*	#	% of Cohort	#	% of Cohort	#	% of Cohort		
	Age Croup 16 3 8% 0 0% 1 4% 2 13%											
	Age Group	17	37	93%	1	100%	23	96%	13	87%		
		Female	6	15%	0	0%	5	21%	1	7%		
D9	Gender	Male	34	85%	1	100%	19	79%	14	93%		
D9		Black	3	8%	0	0%	3	13%	0	0%		
	Deces/Etherisites	Hispanic	18	47%	1	100%	5	22%	12	86%		
	Race/Ethnicity	White	17	45%	0	0%	15	65%	2	14%		
		Unknown	2		0		1		1			
District 7	District Total 40 100% 1 100% 24 100% 15 100%											

\*Percent of total cases is calculated using the valid percent within the demographic (cases with unknown gender or unknown race/ethnicity are not included).

	Juveniles Prosecuted in Adult Criminal Court by Case Type and Age Group County										
rict			All Cases	Traffic	Misdemeanor	Felony					
District	County	Cohort	# Cases # Cases		# Cases	# Cases					
	Buffalo	16	2	0	1	1					
D9	Bullalo	17	17	0	15	2					
109	Hall	16	1	0	0	1					
	паш	17	20	1	8	11					

	Juveniles Prosecuted in Adult Criminal Court by Case Type and Gender County										
rict			All Cases	Traffic	Misdemeanor	Felony					
District	County	Cohort	# Cases	# Cases	# Cases	# Cases					
	Buffalo	Female	2	0	2	0					
	Dullalo	Male	17	0	14	3					
D9		Female	4	0	3	1					
	Hall	Male	17	1	5	11					

	Juveniles Prosecuted in Adult Criminal Court by Case Type and Race/Ethnicity County										
rict			All Cases	Traffic	Misdemeanor	Felony					
District	County	Cohort	# Cases	# Cases	# Cases	# Cases					
	Buffalo	Black	2	0	2	0					
		Hispanic	1	0	1	0					
		White	14	0	12	2					
D9		Unknown	2	0	1	1					
		Black	1	0	1	0					
	Hall	Hispanic 17		1	4	12					
		White	3	0	3	0					

### Part (b) Juveniles Prosecuted in Adult Criminal Court - Sentence

Nebraska Revised Statute 24-1007 (b) Juveniles prosecuted in adult criminal court for felonies, misdemeanors, and traffic offenses. The information shall include juveniles sentenced to terms in adult jails and prisons and juveniles placed on adult probation.

Juveniles Prosecuted in Adult Criminal Court tables include criminal and traffic cases in county court and criminal cases in district court that reached the point of sentencing in 2015. If multiple sentencing types occur within a case (ex. probation/jail), all sentencing types are included.

	Juveniles Prosecuted in Adult Criminal Court by Sentence District												
			A	All Cases	Pro	bation		Jail	Р	rison			
District Demographic		Cohort	#	% of Total*	#	% of Cohort	#	% of Cohort	#	% of Cohort			
	Age Group	16	3	6%	1	33%	0	0%	2	67%			
		17	45	94%	29	64%	12	27%	4	9%			
	Gender	Female	6	13%	6	100%	0	0%	0	0%			
Da		Male	42	88%	24	57%	12	29%	6	14%			
D9		Black	5	11%	3	60%	2	40%	0	0%			
	D /D(1 · · ·	Hispanic	20	43%	11	55%	4	20%	5	25%			
	Race/Ethnicity	White	21	46%	15	71%	6	29%	0	0%			
	-	Unknown	2		1	50%	0	0%	1	50%			
District 7	Total		48	100%	30	63%	12	25%	6	13%			

\*Percent of total cases is calculated using the valid percent within demographic (cases with unknown gender or unknown race/ethnicity are not included).

Juveniles Prosecuted in Adult Criminal Court by Sentence and Age Group County										
District	District County Cohort All Cases Probation Jail									
District	County	Colloit	# Cases	# Cases	# Cases	# Cases				
		16	2	1	0	1				
D.	Buffalo	17	23	16	7	0				
D9	** 11	16	1	0	0	1				
	Hall	17	22	13	5	4				

Juveniles Prosecuted in Adult Criminal Court by Sentence and Gender County											
District	rict County Cohort All Cases Probation Jail Pris										
District	County	Collort	# Cases	# Cases	# Cases	# Cases					
	Buffalo	Female	2	2	0	0					
DO	Bullalo	Male	23	15	7	1					
D9	Hall	Female	4	4	0	0					
	Hall Male 19 9 5 5										

Juveniles Prosecuted in Adult Criminal Court by Sentence and Race/Ethnicity County										
District	Country	Cohort	All Cases	Probation	Jail	Prison				
District	County	Collort	# Cases	# Cases # Cases		# Cases				
	Buffalo	Black	4	2	2	0				
		Hispanic	1	1	0	0				
		White	18	13	5	0				
D9		Unknown	2	1	0	1				
		Black	1	1	0	0				
	Hall	Hispanic	19	10	4	5				
		White	3	2	1	0				

183

### Part (c) Motions to Transfer Courts and Transfers

Nebraska Revised Statute 24-1007 (c) The number of motions to transfer and the number of cases transferred to adult court from juvenile court and from adult criminal court to juvenile court.

The data for Motions to Transfer Cases and Cases Transferred consists of county court and district court adult criminal cases and county court and separate juvenile court juvenile cases within the same county. Motions to transfer cases and cases transferred that were entered in 2015 were included in the file. Cases may have been filed previously and transferred in 2015. There can be multiple motions to transfer a case and all are reported; transfers occur once per case.

	Motions to Transfer Courts and Transfers District											
<b>D</b>	_			Juvenile Adult					Court to e Court			
District	Demographic	Cohort	Motion to	o Transfer	Trans	ferred	Motion to	o Transfer	Trans	ferred		
			#	%	#	%	#	%	#	%		
		14-15	0	0%	0	0%	1	4%	1	5%		
	Age Group	16	7	64%	2	100%	2	9%	4	21%		
		17	4	36%	0	0%	20	87%	14	74%		
	0 1	Female	1	9%	1	50%	3	13%	2	11%		
D9	Gender	Male	10	91%	1	50%	20	87%	17	89%		
		Asian/P. I.	0	0%	0	0%	0	0%	1	6%		
	De es /Ethaiisites	Hispanic	0	0%	0	0%	12	60%	9	53%		
	Race/Ethnicity	White	4	100%	1	100%	8	40%	7	41%		
	-	Unknown	7		1		3		2			
District T	otal		11	100%	2	100%	23	100%	19	100%		

	Motions to Transfer Courts and Transfers by Age Group County										
			Juvenile Court	to Adult Court	Adult Court to	Juvenile Court					
District	County	Cohort	Motion to Transfer	Transferred	Motion to Transfer	Transferred					
	Buffalo	14-15	0	0	1	1					
		16	6	1	2	1					
D9		17	4	0	7	5					
	тт 11	17	0	0	13	9					
	Hall	16	1	1	0	3					

	Motions to Transfer Courts and Transfers by Gender County										
			Juvenile Court	to Adult Court	Adult Court to	Juvenile Court					
District	County	Cohort	Motion to Transfer	Transferred	Motion to Transfer	Transferred					
		Male	10	1	9	6					
Do	Buffalo	Female	0	0	1	1					
D9	TT-11	Male	0	0	11	11					
	Hall	Female	1	1	2	1					

	Motions to Transfer Courts and Transfers by Race/Ethnicity County										
			Juvenile Court	to Adult Court	Adult Court to	Juvenile Court					
District	County	Cohort	Transferred	Motion to Transfer	Transferred						
		Hispanic	0	0	2	2					
	Buffalo	White	4	4 1 5		3					
		Unknown	6	0	3	2					
D9		Asian/P. I.	0	0	0	1					
	TT 11	Hispanic	0	0	10	7					
	Hall	White	0	0	3	4					
	-	Unknown	1 1		0	0					

#### Part (d) Probation - Case Count

Nebraska Revised Statute 24-1007 (d) Juveniles placed on juvenile probation, the number of juveniles on probation in out-of-home care, the number of juveniles completing probation, the number of motions to revoke probation and probation revocations, and the average length of time on probation.

Juvenile Probation Activity - <u>Cases</u> tables consist of juvenile probation cases in county court and separate juvenile court that had the following activities during the year: placed on probation, out-of-home placement, motions to revoke, probation revoked, or satisfactory release. Probation cases may have multiple motions to revoke probation and multiple probation revocations. Cases may have been ordered to probation in previous years. All probation types are included.

				Ju	venile Prol	bation Act District	ivity - Case	es				
Dis-	Demo-	Cohort	Placed on Probation		Out-of-home Placement		Motions to Revoke			ation oked	Satisfactory Release	
trict	graphic	Conort	# of Cases	% of Total*	# of Cases	% of Total*	# of Cases	% of Total*	# of Cases	% of Total*	# of Cases	% of Total*
		10 & under	5	1%	0	0%	2	1%	0	0%	2	1%
		11-13	121	17%	8	17%	65	23%	6	6%	48	16%
	Age Group	14-15	284	41%	18	39%	131	46%	47	49%	117	40%
	Group	16	161	23%	16	35%	47	17%	22	23%	97	33%
		17	121	17%	4	9%	37	13%	21	22%	28	10%
		Female	169	25%	8	18%	56	20%	13	14%	84	29%
D9	Gender	Male	511	75%	37	82%	219	80%	82	86%	201	71%
		Unknown	12		1		7		1		7	
		Am. Indian	2	1%	0	0%	0	0%	0	0%	0	0%
		Black	10	7%	1	4%	2	4%	0	0%	1	1%
	Race/ Ethicity	Hispanic	37	24%	3	13%	7	15%	3	9%	15	22%
	Eincity	White	103	68%	20	83%	39	81%	29	91%	52	76%
		Unknown	540		22		234		64		224	
	District	Total	692	100%	46	100%	282	100%	96	100%	292	100%

\*Percent of total cases is calculated using the valid percent (cases with unknown gender or unknown race/ethnicity are not included).

	Juvenile Probation Activity - Cases by Age Group County												
District	County	Age Group	Placed on Probation	Out-of-home Placement	Motions to Revoke	Probation Revoked	Satisfactory Release						
		10 & under	1	0	0	0	0						
		11-13	16	3	11	0	10						
	Buffalo	14-15	74	7	24	11	32						
		16	44	12	6	19	18						
D9		17	18	2	3	0	2						
D9		10 & under	4	0	2	0	2						
		11-13	105	5	54	6	38						
	Hall	14-15	210	11	107	36	85						
		16	117	4	41	3	79						
	17 103 2 34 21 26												

186

Nebraska Juvenile Justice System Statistical Annual Report: 2015

	Juvenile Probation Activity - Cases by Gender County											
District	District County Gender Placed on Probation Placement Motions to Probation Satisfactory Probation Placement Revoke Revoked Release											
	Buffalo	Female	32	5	3	0	21					
	Dullalo	Male	121	19	41	30	41					
D9		Female	137	3	53	13	63					
	Hall	Male	390	18	178	52	160					
	Unknown     12     1     7     1     7											

		Juve	nile Probation by Race/H Cour	•	S		
District	County	Gender	Placed on Probation	Out-of-home Placement	Motions to Revoke	Probation Revoked	Satisfactory Release
		Am. Indian	2	0	0	0	0
		Black	10	1	2	0	0
	Buffalo	Hispanic	35	3	4	2	13
		White	99	20	38	28	47
D9		Unknown	7	0	0	0	2
		Black	0	0	0	0	1
	TT-11	Hispanic	2	0	3	1	2
	Hall	White	4	0	1	1	5
		Unknown	533	22	234	64	222

#### Part (d) Probation - Juvenile Count

Nebraska Revised Statute 24-1007 (d) Juveniles placed on juvenile probation, the number of juveniles on probation in out-of-home care, the number of juveniles completing probation, the number of motions to revoke probation and probation revocations, and the average length of time on probation.

The Juvenile Probation Activity - <u>Youth</u> data is provided from the Office of Probation's case management system, Nebraska Probation Application for Community Safety (NPACS). The table reports the number and percent of youth with various activity during the year. Youth are counted once in each category, regardless of the number of out-of-home placements, motions to revoke, or cases they may have in the court system. Age groups report age at the time of arrest, with the exception of the average length of probation, which reports age at the time of exit from probation.

					Juvenile		ion Activ istrict	rity - You	ıth					
District	Demo-	Cohort	Place Prob		Out-of Place	f-home ment	Motio Rev		Prob Revo		Satisfa Rele	actory ease		e Length bation*
Dist	graphic	Conort	# of Youth	% of Total	# of Youth	% of Total	# of Youth	% of Total	# of Youth	% of Total	# of Youth	% of Total	# of Youth	Months
		10 & Under	2	1%	2	2%	0	0%	0	0%	1	1%	0	0
		11-13	52	17%	41	38%	32	25%	6	38%	32	16%	9	7
	Age	14-15	125	41%	49	45%	63	50%	9	56%	80	41%	35	10
	Group	16	73	24%	10	9%	21	17%	1	6%	64	33%	49	13
		17	48	16%	7	6%	11	9%	0	0%	16	8%	73	11
		18	2	1%	0	0%	0	0%	0	0%	1	1%	79	12
	Gender	Female	91	30%	28	26%	35	28%	2	13%	66	34%	72	12
6	Gender	Male	211	70%	81	74%	92	72%	14	88%	128	66%	173	11
D9		Am. Indian	3	1%	3	3%	0	0%	0	0%	3	2%	4	19
		Asian/P. I.	2	1%	0	0%	0	0%	0	0%	3	2%	3	8
	Race	Black	16	5%	7	6%	3	2%	0	0%	11	6%	11	11
		White	158	52%	68	62%	74	58%	10	63%	110	57%	141	12
		Other	123	41%	31	28%	50	39%	6	38%	67	35%	86	10
	Ethnicity	Hispanic Origin	133	44%	36	33%	55	43%	6	38%	67	35%	86	10
	Etimetty	Non-His- panic	169	56%	73	67%	72	57%	10	63%	127	65%	159	12
	Distric	t Totals	302	100%	109	100%	127	100%	16	100%	194	100%	245	11

\*Probation is terminated at 19 years of age. The age group for 18 year olds average length of probation includes 18 and 19 year olds.

Youth Level of Service/Case Management Inventory (YLS/CMI) is an assessment tool used to determine the level of risk and appropriate placement for youth on probation. The following table shows the classification results of youth upon entry and exit from probation.

	Classification based on Youth Level of Service/ Case Management Inventory Level											
Distuist	Initial Classification Final Classification											
District	Risk Category	#	%	#	%							
DO	Juvenile Community-Based Intervention (high risk)	126	42%	86	35%							
D9	Juvenile Community-Based Resource (low risk)	176	58%	159	65%							
Total Youth	Fotal Youth     302     100%     245     100%											

\*No YLS/CMI assessment completed prior to termination of probation due to a brief probation term or successful completion of pre-adjudicated services.

As a part of the Interstate Compact on the Placement of Children (ICPC), Nebraska monitors youth from out of state. These are notated in county tables as "out of state."

		Juv	enile Proba	tion Activity Coun	•	Age Group			
District	County	Cohort	Placed on Probation	Out-of- home Placement	Motions to Revoke	Probation Revoked	Satisfacto- ry Release	Average l Proba	
П			# of Youth	# of Youth	# of Youth	# of Youth	# of Youth	# of Youth	Months
		10 & Under	1	0	0	0	0	0	0
		11-13	15	14	8	1	10	2	5
		14-15	33	19	16	3	24	7	10
	Buffalo	16	17	3	3	0	12	20	15
		17	9	1	3	0	3	16	13
		18	0	0	0	0	0	16	15
		10 & under	1	2	0	0	1	0	0
D9		11-13	37	27	24	5	22	7	7
	TT-11	14-15	91	30	47	6	55	28	10
	Hall	16	55	7	18	1	51	29	11
		17	39	6	8	0	13	57	11
		18	2	0	0	0	1	62	11
		14-15	1	0	0	0	1	0	0
	Out of State	16	1	0	0	0	1	0	0
		18	0	0	0	0	0	1	4

	Juvenile Probation Activity - Youth by Gender County													
District	County	Cohort	Placed on Probation	Out-of- home Placement	Motions to Revoke	Probation Revoked	Satisfacto- ry Release	Average l Proba	Length of ation*					
I			# of Youth	# of Youth	# of Youth	# of Youth	# of Youth	Months						
	Buffalo	Female	20	7	8	1	17	17	13					
	Buffalo	Male	55	30	22	3	32	44	13					
D9	Hall	Female	71	21	27	1	49	55	11					
	Hall	Male	154	51	70	11	94	128	11					
	Out of State     Male     2     0     0     0     2     1     4													

	Juvenile Probation Activity - Youth by Race County												
District	County	Cohort	Placed on Probation	Out-of- home Placement	Motions to Revoke	Probation Revoked	Satisfacto- ry Release	Average I Proba	Length of ation*				
П			# of Youth	# of Youth	# of Youth	# of Youth	# of Youth	# of Youth	Months				
		Am. Indian	2	2	0	0	1	2	22				
		Black	4	3	1	0	1	1	12				
	Buffalo	White	64	28	28	3	40	51	13				
		Other	5	4	1	1	7	7	14				
		Am. Indian	1	1	0	0	2	2	17				
D9		Asian/P. I.	2	0	0	0	3	3	8				
	Hall	Black	12	4	2	0	10	10	11				
		White	93	40	46	7	69	90	12				
		Other	117	27	49	5	59	78	10				
		White	1	0	0	0	1	0	0				
	Out of State	Other	1	0	0	0	1	1	4				

### Part (e) Juveniles With Access to Counsel

*Nebraska Revised Statute 24-1007 (e) juveniles with and without access to counsel in juvenile and adult court, both appointed and retained.* 

The Juveniles with Access to Counsel table displays the percent of juveniles represented by an attorney in criminal cases from county court and district court and juvenile cases from county court and separate juvenile court. Data includes new cases filed and cases transfered from one county to another during calendar year 2015. Cases filed in 2015 may not have reached the sentencing/adjudication stage of proceedings.

				Juveniles W	Vith Access District	to Counsel				
				Criminal C	Court Cases			Juvenile C	Court Cases	
District	Demo- graphic	Cohort	Total Criminal Court Cases	# Without Counsel	# With Counsel	% With Counsel	Total Juvenile Court Cases	# Without Counsel	# With Counsel	% With Counsel
		10 & under	0	0	0	0%	8	6	2	25%
		11-13	0	0	0	0%	92	39	53	58%
	Age Group	14-15	12	10	2	17%	257	141	116	45%
		16	57	51	6	11%	189	99	90	48%
		17	135	74	61	45%	138	71	67	49%
		Female	33	28	5	15%	170	110	60	35%
	Gender	Male	167	103	64	38%	512	245	267	52%
D9		Unknown	4	4	0	0%	2	1	1	50%
		Am. Indian	1	1	0	0%	2	0	2	100%
		Asian/P. I.	2	1	1	50%	1	1	0	0%
		Black	5	2	3	60%	8	3	5	63%
	Race/ Ethnicity	Hispanic	87	50	37	43%	39	18	21	54%
		White	97	71	26	27%	75	25	50	67%
		Other	1	1	0	0%	0	0	0	0%
	Unknown			9	2	18%	559	309	250	45%
	District Tot	al	204	135	69	34%	684	356	328	48%

	Juveniles With Access to Counsel by Age Group											
	County											
				Criminal (	Court Cases			Juvenile Co	urt Cases			
District	County	Cohort	Total	# Without	# With	% With	Total	# Without	# With	% With		
			Cases	Counsel	Counsel	Counsel	Cases	Counsel	Counsel	Counsel		
		10 & under	0	0	0	0%	1	1	0	0%		
		11-13	0	0	0	0%	14	2	12	86%		
	Buffalo	14-15	2	1	1	50%	72	30	42	58%		
		16	17	14	3	18%	50	15	35	70%		
D9		17	45	27	18	40%	24	14	10	42%		
D9		10 & under	0	0	0	0%	7	5	2	29%		
		11-13	0	0	0	0%	78	37	41	53%		
	Hall	14-15	10	9	1	10%	185	111	74	40%		
		16	40	37	3	8%	139	84	55	40%		
		17	90	47	43	48%	114	57	57	50%		

	Juveniles With Access to Counsel by Gender County												
	Criminal Court Cases Juvenile Court Cases												
District	County	Cohort	Total Cases	# Without Counsel	# With Counsel	% With Counsel	Total Cases	# Without Counsel	# With Counsel	% With Counsel			
		Female	7	5	2	29%	30	16	14	47%			
	Buffalo	Male	57	37	20	35%	131	46	85	65%			
D9		Female	26	23	3	12%	140	94	46	33%			
	Hall	Male	110	66	44	40%	381	199	182	48%			
		Unknown	4	4	0	0%	2	1	1	50%			

			Juveniles V	With Access	to Counsel County	by Race/Eth	nnicity				
				Criminal (	Court Cases		Juvenile Court Cases				
District	County	Cohort	Total Cases	# Without Counsel	# With Counsel	% With Counsel	Total Cases	# Without Counsel	# With Counsel	% With Counsel	
		Am. Indian	0	0	0	0%	2	0	2	100%	
		Black	2	0	2	100%	8	3	5	63%	
	D (1	Hispanic	13	6	7	54%	37	17	20	54%	
	Buffalo	White	43	32	11	26%	74	25	49	66%	
		Other	1	1	0	0%	0	0	0	0%	
Do		Unknown	5	3	2	40%	40	17	23	58%	
D9		Am. Indian	1	1	0	0%	0	0	0	0%	
		Asian/P. I.	2	1	1	50%	1	1	0	0%	
	тт 11	Black	3	2	1	33%	0	0	0	0%	
	Hall	Hispanic	74	44	30	41%	2	1	1	50%	
		White	54	39	15	28%	1	0	1	100%	
		Unknown	6	6	0	0%	519	292	227	44%	
				. <u> </u>	192			-			

Nebraska Juvenile Justice System Statistical Annual Report: 2015

### Part (a) Adjudication of Juvenile Petitions

Nebraska Revised Statute 24-1007 (a) Juveniles prosecuted in juvenile court under subdivision (1), (2), (3), or (4) of section 43-247, including the total number of filings and adjudications.

The Juvenile Petitions and Adjudications tables report the number of new juvenile cases and corresponding percent of adjudications by case type and demographic for cases filed in 2015. The data consists of both county court and separate juvenile court cases. Cases with multiple charges, pleas or findings are counted once per case. Supplemental petitions are not included in this data set. Cases filed in November or December of 2015 may not have reached the adjudication stage of proceedings.

			Numl	per of Ju	venile Ca	ases and Distri	Adjudica ct	ation by	Case Typ	oe			
	Demo-	Tr	affic Offer	nse	Status Offense			Misdemeanor			Felony		
District	graphic	# Cases	# Admit	% Admit	# Cases	# Admit	% Admit	# Cases	# Admit	% Admit	# Cases	# Admit	% Admit
	10 & under	0	0	0%	1	1	100%	4	3	75%	0	0	0%
	11-13	0	0	0%	6	3	50%	22	19	86%	3	0	0%
	14-15	7	7	100%	2	2	100%	49	43	88%	3	3	100%
	16	9	9	100%	5	4	80%	47	33	70%	5	5	100%
	17	18	15	83%	5	4	80%	53	34	64%	1	1	100%
	Female	15	14	93%	8	5	63%	53	45	85%	3	3	100%
D10	Male	18	16	89%	9	8	89%	113	80	71%	9	6	67%
D10	Unknown	1	1	100%	2	1	50%	9	7	78%	0	0	0%
	Asian/P. I.	0	0	0%	0	0	0%	2	1	50%	0	0	0%
	Black	0	0	0%	0	0	0%	2	2	100%	0	0	0%
	Hispanic	4	3	75%	3	3	100%	18	15	83%	1	1	100%
	White	27	25	93%	6	4	67%	111	85	77%	6	4	67%
	Other	0	0	0%	0	0	0%	1	0	0%	0	0	0%
	Unknown	3	3	100%	10	7	70%	41	29	71%	5	4	80%
Disti	District Total     34     31     91%     19     14     74%     175     132     75%     12     9     75%												

			Juven	ile Case	s and A		ion by C ounty	Case Typ	e and A	ge Grou	р			
ict		1 00	Tra	affic Offe	nse	Sta	atus Offer	nse	M	isdemear	nor		Felony	
District	County	Age Group	# Cases	# Admit	% Admit	# Cases	# Admit	% Admit	# Cases	# Admit	% Admit	# Cases	# Admit	% Admit
		10 & under	0	0	0%	1	1	100%	4	3	75%	0	0	0%
		11-13	0	0	0%	3	2	67%	14	13	93%	0	0	0%
	Adams	14-15	2	2	100%	2	2	100%	28	26	93%	3	3	100%
		16	7	7	100%	3	2	67%	34	24	71%	5	5	100%
		17	10	7	70%	4	3	75%	39	29	74%	0	0	0%
		11-13	0	0	0%	0	0	0%	1	1	100%	0	0	0%
	01	14-15	4	4	100%	0	0	0%	4	4	100%	0	0	0%
	Clay	16	0	0	0%	0	0	0%	2	2	100%	0	0	0%
		17	4	4	100%	0	0	0%	2	1	50%	0	0	0%
-		11-13	0	0	0%	2	1	50%	0	0	0%	0	0	0%
	Fillmore	16	2	2	100%	0	0	0%	2	1	50%	0	0	0%
		17	2	2	100%	0	0	0%	1	0	0%	0	0	0%
	Franklin	11-13	0	0	0%	0	0	0%	3	2	67%	0	0	0%
		14-15	0	0	0%	0	0	0%	2	1	50%	0	0	0%
		16	0	0	0%	0	0	0%	2	1	50%	0	0	0%
		17	1	1	100%	0	0	0%	0	0	0%	0	0	0%
D10		14-15	0	0	0%	0	0	0%	3	2	67%	0	0	0%
	Harlan	16	0	0	0%	0	0	0%	2	2	100%	0	0	0%
		17	0	0	0%	0	0	0%	4	2	50%	0	0	0%
		11-13	0	0	0%	0	0	0%	1	0	0%	0	0	0%
		14-15	0	0	0%	0	0	0%	5	4	80%	0	0	0%
	Kearney	16	0	0	0%	0	0	0%	2	2	100%	0	0	0%
		17	1	1	100%	0	0	0%	2	1	50%	0	0	0%
		14-15	1	1	100%	0	0	0%	0	0	0%	0	0	0%
	Nuckolls	16	0	0	0%	0	0	0%	3	1	33%	0	0	0%
		17	0	0	0%	0	0	0%	1	0	0%	0	0	0%
		11-13	0	0	0%	0	0	0%	2	2	100%	3	0	0%
		14-15	0	0	0%	0	0	0%	6	5	83%	0	0	0%
	Phelps	16	0	0	0%	2	2	100%	0	0	0%	0	0	0%
		17	0	0	0%	0	0	0%	2	1	50%	1	1	100%
		11-13	0	0	0%	1	0	0%	1	1	100%	0	0	0%
	Webster	14-15	0	0	0%	0	0	0%	1	1	100%	0	0	0%
		17	0	0	0%	1	1	100%	2	0	0%	0	0	0%

	Juvenile Cases and Adjudication by Case Type and Gender County													
ict			Tra	Traffic Offense		Status Offense			Mi	isdemear	or		Felony	
District	County	Gender	# Cases	# Admit	% Admit	# Cases	# Admit	% Admit	# Cases	# Admit	% Admit	# Cases	# Admit	% Admit
		Female	9	8	89%	6	3	50%	37	31	84%	3	3	100%
	Adams	Male	10	8	80%	6	6	100%	79	62	78%	5	5	100%
		Unknown	0	0	0%	1	1	100%	3	2	67%	0	0	0%
		Female	3	3	100%	0	0	0%	2	2	100%	0	0	0%
	Clay	Male	5	5	100%	0	0	0%	5	5	100%	0	0	0%
		Unknown	0	0	0%	0	0	0%	2	1	50%	0	0	0%
	Fillmore	Female	2	2	100%	1	1	100%	0	0	0%	0	0	0%
	Fillmore	Male	2	2	100%	1	0	0%	3	1	33%	0	0	0%
	Franklin	Female	1	1	100%	0	0	0%	3	3	100%	0	0	0%
		Male	0	0	0%	0	0	0%	4	1	25%	0	0	0%
	Harlan	Female	0	0	0%	0	0	0%	3	3	100%	0	0	0%
D10	папап	Male	0	0	0%	0	0	0%	6	3	50%	0	0	0%
		Female	0	0	0%	0	0	0%	1	1	100%	0	0	0%
	Kearney	Male	0	0	0%	0	0	0%	7	4	57%	0	0	0%
		Unknown	1	1	100%	0	0	0%	2	2	100%	0	0	0%
	Nuckolls	Female	0	0	0%	0	0	0%	2	1	50%	0	0	0%
	NUCKOIIS	Male	1	1	100%	0	0	0%	2	0	0%	0	0	0%
		Female	0	0	0%	0	0	0%	4	3	75%	0	0	0%
	Phelps	Male	0	0	0%	2	2	100%	4	3	75%	4	1	25%
		Unknown	0	0	0%	0	0	0%	2	2	100%	0	0	0%
		Female	0	0	0%	1	1	100%	1	1	100%	0	0	0%
	Webster	Male	0	0	0%	0	0	0%	3	1	33%	0	0	0%
		Unknown	0	0	0%	1	0	0%	0	0	0%	0	0	0%

	Juvenile Cases and Adjudication by Case Type and Race/Ethnicity County													
t			Tra	affic Offe	nse		itus Offer	ıse	М	isdemear	nor		Felony	
District	County	Race	#	#	%	#	#	%	#	#	%	#	#	%
Ē			Cases	Admit	Admit	Cases	Admit	Admit	Cases	Admit	Admit	Cases	Admit	Admit
		Asian/P. I.	0	0	0%	0	0	0%	1	1	100%	0	0	0%
		Black	0	0	0%	0	0	0%	1	1	100%	0	0	0%
	Adams	Hispanic	3	2	67%	3	3	100%	14	13	93%	1	1	100%
	Addills	White	14	12	86%	4	2	50%	73	59	81%	4	4	100%
		Other	0	0	0%	0	0	0%	1	0	0%	0	0	0%
		Unknown	2	2	100%	6	5	83%	29	21	72%	3	3	100%
		Hispanic	1	1	100%	0	0	0%	1	0	0%	0	0	0%
	Clay	White	7	7	100%	0	0	0%	6	6	100%	0	0	0%
		Unknown	0	0	0%	0	0	0%	2	2	100%	0	0	0%
	Fillmore	White	4	4	100%	0	0	0%	3	1	33%	0	0	0%
	Timilore	Unknown	0	0	0%	2	1	50%	0	0	0%	0	0	0%
	Franklin	White	0	0	0%	0	0	0%	4	3	75%	0	0	0%
		Unknown	1	1	100%	0	0	0%	3	1	33%	0	0	0%
D10		Black	0	0	0%	0	0	0%	1	1	100%	0	0	0%
	Harlan	White	0	0	0%	0	0	0%	5	2	40%	0	0	0%
		Unknown	0	0	0%	0	0	0%	3	3	100%	0	0	0%
		Hispanic	0	0	0%	0	0	0%	1	1	100%	0	0	0%
	Kearney	White	1	1	100%	0	0	0%	8	6	75%	0	0	0%
		Unknown	0	0	0%	0	0	0%	1	0	0%	0	0	0%
	Nuckolls	White	1	1	100%	0	0	0%	3	0	0%	0	0	0%
	INDEROIIS	Unknown	0	0	0%	0	0	0%	1	1	100%	0	0	0%
		Hispanic	0	0	0%	0	0	0%	2	1	50%	0	0	0%
	Phelps	White	0	0	0%	2	2	100%	6	6	100%	2	0	0%
		Unknown	0	0	0%	0	0	0%	2	1	50%	2	1	50%
		Asian/P. I.	0	0	0%	0	0	0%	1	0	0%	0	0	0%
	Webster	White	0	0	0%	0	0	0%	3	2	67%	0	0	0%
	Unknown	0	0	0%	2	1	50%	0	0	0%	0	0	0%	

# Part (b) Juveniles Prosecuted in Adult Criminal Court - <u>Case Type</u>

Nebraska Revised Statute 24-1007 (b) Juveniles prosecuted in adult criminal court for felonies, misdemeanors, and traffic offenses. The information shall include juveniles sentenced to terms in adult jails and prisons and juveniles placed on adult probation.

Juveniles Prosecuted in Adult Criminal Court tables consist of criminal and traffic cases in county court and criminal cases in district court that reached the point of sentencing in 2015. Cases with multiple charges are counted once per case and reported as the most severe offense. Cases for juveniles ages 13 and below must be filed and stay in juvenile court; however, judges have the authority to allow these cases in criminal court. Therefore, only juveniles ages 14 through 17 at the time of the offense appear in adult criminal court data, with rare exceptions.

	Juveniles Prosecuted in Adult Criminal Court by Case Type District												
			A	All Cases	T	raffic	Misde	emeanor	F	elony			
District	Demographic	Cohort	#	% of Total*	#	% of Cohort	#	% of Cohort	#	% of Cohort			
	A an Canada	11-13	1	10%	0	0%	0	0%	1	17%			
	Age Group	17	9	90%	0	0%	4	100%	5	83%			
		Female	1	11%	0	0%	1	33%	0	0%			
	Gender	Male	8	89%	0	0%	2	67%	6	100%			
D10		Unknown	1		0		1		0				
		Black	1	13%	0	0%	0	0%	1	20%			
	D /D(1 * *(	Hispanic	2	25%	0	0%	1	33%	1	20%			
	Race/Ethnicity	White	5	63%	0	0%	2	67%	3	60%			
		Unknown	2		0		1		1				
District 7	Total		10	100%	0	100%	4	100%	6	100%			

\*Percent of total cases is calculated using the valid percent within the demographic (cases with unknown gender or unknown race/ethnicity are not included).

	Juveniles Prosecuted in Adult Criminal Court by Case Type and Age Group County											
rict	0		All Cases	Traffic	Misdemeanor	Felony						
District	County	Cohort	# Cases	# Cases	# Cases	# Cases						
	Adams	11-13	1	0	0	1						
	Adams	17	6	0	3	3						
D10	Clay	17	1	0	1	0						
	Fillmore	17	1	0	0	1						
	Webster	17	1	0	0	1						

	Juveniles Prosecuted in Adult Criminal Court by Case Type and Gender County											
rict	0		All Cases	Traffic	Misdemeanor	Felony						
District	County	Cohort	# Cases	# Cases	# Cases	# Cases						
	Adams	Female	1	0	1	0						
	Adams	Male	6	0	2	4						
D10	Clay	Unknown	1	0	1	0						
	Fillmore	Male	1	0	0	1						
	Webster	Male	1	0	0	1						

	Juveniles Prosecuted in Adult Criminal Court by Case Type and Race/Ethnicity County											
rict			All Cases	Traffic	Misdemeanor	Felony						
District	County	Cohort	# Cases	# Cases	# Cases	# Cases						
		Black	1	0	0	1						
	Adams	Hispanic	2	0	1	1						
DIO		White	4	0	2	2						
D10	Clay	Unknown	1	0	1	0						
	Fillmore	White	1	0	0	1						
	Webster	Unknown	1	0	0	1						

### Part (b) Juveniles Prosecuted in Adult Criminal Court - Sentence

Nebraska Revised Statute 24-1007 (b) Juveniles prosecuted in adult criminal court for felonies, misdemeanors, and traffic offenses. The information shall include juveniles sentenced to terms in adult jails and prisons and juveniles placed on adult probation.

Juveniles Prosecuted in Adult Criminal Court tables include criminal and traffic cases in county court and criminal cases in district court that reached the point of sentencing in 2015. If multiple sentencing types occur within a case (ex. probation/jail), all sentencing types are included.

	Juveniles Prosecuted in Adult Criminal Court by Sentence District												
			A	ll Cases	Pro	bation	J	Jail	Р	rison			
District	Demographic	Cohort	#	% of Total*	#	% of Cohort	#	% of Cohort	#	% of Cohort			
		11-13	1	10%	0	0%	0	0%	1	100%			
	Age Group	17	9	90%	4	44%	4	44%	1	11%			
		Female	1	11%	0	0%	1	100%	0	0%			
	Gender	Male	8	89%	3	38%	3	38%	2	25%			
D10		Unknown	1		1	100%	0	0%	0	0%			
		Black	1	13%	1	100%	0	0%	0	0%			
	D / Eth : . : t	Hispanic	2	25%	0	0%	1	50%	1	50%			
	Race/Ethnicity	White	5	63%	2	40%	2	40%	1	20%			
		Unknown	2		1	50%	1	50%	0	0%			
District 7	District Total     10     100%     4     40%     4     40%     2     20%												

\*Percent of total cases is calculated using the valid percent (cases with unknown gender or unknown race/ethnicity are not included).

Juveniles Prosecuted in Adult Criminal Court by Sentence and Age Group County											
District	Country	Cohort	All Cases	Probation	Jail	Prison					
District	County	Conort	# Cases	# Cases	# Cases	# Cases					
	Adams	11-13	1	0	0	1					
		17	6	3	2	1					
D10	Clay	17	1	1	0	0					
	Fillmore	17	1	0	1	0					
Webster     17     1     0     1     0											

Juveniles Prosecuted in Adult Criminal Court by Sentence and Gender County											
District	County	Cohort	All Cases	Probation	Jail	Prison					
District	County	Conort	# Cases	# Cases	# Cases	# Cases					
	Adams	Female	1	0	1	0					
	Adams	Male	6	3	1	2					
D10	Clay	Unknown	1	1	0	0					
	Fillmore	Male	1	0	1	0					
WebsterMale1010											

Juveniles Prosecuted in Adult Criminal Court by Sentence and Race/Ethnicity County											
District	County	Cohort	All Cases	Probation	Jail	Prison					
District	County	Colloit	# Cases	# Cases	# Cases	# Cases					
	Adams	Black	1	1	0	0					
		Hispanic	2	0	1	1					
D10		White	4	2	1	1					
D10	Clay	Unknown	1	1	0	0					
	Fillmore	White	1	0	1	0					
WebsterUnknown101											

200

#### Part (c) Motions to Transfer Courts and Transfers

Nebraska Revised Statute 24-1007 (c) The number of motions to transfer and the number of cases transferred to adult court from juvenile court and from adult criminal court to juvenile court.

The data for Motions to Transfer Cases and Cases Transferred consists of county court and district court adult criminal cases and county court and separate juvenile court juvenile cases within the same county. Motions to transfer cases and cases transferred that were entered in 2015 were included in the file. Cases may have been filed previously and transferred in 2015. There can be multiple motions to transfer a case and all are reported; transfers occur once per case.

			Motio	ns to Transfe D	er Courts an istrict	nd Transfers					
DIAL				Juvenile Adult			Adult Court to Juvenile Court				
District	Demographic	Cohort	Motion to	o Transfer	Trans	sferred	Motion t	o Transfer	Trans	ferred	
			#	%	#	%	#	%	#	%	
		14-15	1	20%	0	0%	1	50%	7	13%	
	Age Group	16	1	20%	0	0%	1	50%	16	30%	
		17	3	60%	1	100%	0	0%	30	57%	
		Female	1	20%	0	0%	1	50%	20	38%	
DIO	Gender	Male	4	80%	1	100%	1	50%	32	62%	
D10		Unknown	0		0		0		1		
		Asian/P. I.	0	0%	0	0%	0	0%	1	2%	
	D /D(1 ) )	Hispanic	0	0%	0	0%	0	0%	2	4%	
	Race/Ethnicity	White	3	100%	0	0%	1	100%	44	94%	
	-	Unknown	2		1		2		6		
District T	otal		5	100%	1	100%	3	100%	53	100%	

Motions to Transfer Courts and Transfers by Age Group County										
			Juvenile Court	to Adult Court	Adult Court to Juvenile Court					
District	County	Cohort	Motion to Transfer	Transferred	Motion to Transfer	Transferred				
		17	3	1	0	19				
	Adams	16	1	0	0	11				
		14-15	1	0	0	4				
	Clay	14-15	5 0 0		1	1				
	Fillmore	16	0	0	0	2				
		17	0	0	1	2				
DIA		17	0	0	0	1				
DIO	Franklin	16	0	0	0	1				
		14-15	0	0	0	2				
	Kearney	17	0	0	0	6				
		16	0	0	0	1				
	NT 1 11	17	0	0	0	1				
	Nuckolls	16	0	0	1	1				
	Webster	17	0	0	0	1				

Nebraska Juvenile Justice System Statistical Annual Report: 2015

		Motions to Trans	fer Courts and County	Transfers by G	ender		
			Juvenile Court	to Adult Court	Adult Court to Juvenile Court		
District	County	Cohort	Motion to Transfer	Transferred	Motion to Transfer	Transferred	
		Female	1	0	0	13	
	Adams	Male	4	1	0	20	
		Unknown	0	0	0	1	
	Clay	Female	0	0	1	1	
		Unknown	0	0	1	0	
DIA	Fillmore	Female	0	0	0	20 1 1	
D10		Male	0	0	0	2	
	Franklin	Female	0	0	0	2	
	17	Male	0	0	0	7	
	Kearney	Female	0	0	0	2	
	Nuckolls	Male	0	0	1	2	
	Webster	Male	0	0	0	1	

	Motions to Transfer Courts and Transfers by Race/Ethnicity County											
			· · ·	to Adult Court	Adult Court to	Juvenile Court						
District	County	Cohort	Motion to Transfer	Transferred	Motion to Transfer	Transferred						
		Hispanic	0	0	0	1						
	Adams	White	3	0	0	31						
		Unknown	2	1	0	2						
	Clay	White	0	0	1	1						
	Fillmore	White	0	0	0	4						
		Unknown	0	0	1	0						
- Dia	<b>D</b> 11:	White	0	0	0	1						
D10	Franklin	Unknown	0	0	0	1						
		Hispanic	0	0	0	1						
	Kearney	White	0	0	0	6						
		Unknown	0	0	0	2						
	NT 1 11	White	0	0	0	1						
	Nuckolls	Unknown	0	0	1	1						
	Webster	Asian/P. I.	0	0	0	1						

#### Part (d) Probation - Cases

Nebraska Revised Statute 24-1007 (d) Juveniles placed on juvenile probation, the number of juveniles on probation in out-of-home care, the number of juveniles completing probation, the number of motions to revoke probation and probation revocations, and the average length of time on probation.

Juvenile Probation Activity - <u>Cases</u> tables consist of juvenile probation cases in county court and separate juvenile court that had the following activities during the year: placed on probation, out-of-home placement, motions to revoke, probation revoked, or satisfactory release. Probation cases may have multiple motions to revoke probation and multiple probation revocations. Cases may have been ordered to probation in previous years. All probation types are included.

				Ju	venile Pro	bation Acti District	ivity - Cas	es				
Dis-	Demo-	Cohort	Place Prob	ed on ation			Motions to Revoke		Probation Revoked		Satisfactory Release	
trict	graphic	Conort	# of Cases	% of Total*	# of Cases	% of Total*	# of Cases	% of Total*	# of Cases	% of Total*	# of Cases	% of Total*
		10 & under	1	1%	1	3%	0	0%	0	0%	0	0%
		11-13	26	16%	11	31%	38	15%	25	14%	7	12%
	Age Group	14-15	45	28%	13	36%	58	23%	26	14%	18	30%
		16	54	34%	4	11%	81	32%	59	33%	22	37%
		17	34	21%	7	19%	74	29%	70	39%	13	22%
		Female	55	38%	13	37%	57	24%	35	20%	17	30%
D10	Gender	Male	90	62%	22	63%	182	76%	140	80%	39	70%
		Unknown	15		1		12		5		4	
		Asian/P. I.	1	1%	0	0%	0	0%	0	0%	1	2%
		Black	16	12%	11	33%	28	12%	25	15%	1	2%
	Race/ Ethicity	Hispanic	14	10%	0	0%	24	10%	16	9%	4	7%
	Entitelty	White	105	77%	22	67%	179	77%	131	76%	49	89%
		Unknown	24		3		20		8		5	
	District	Total	160	100%	36	100%	251	100%	180	100%	60	100%

\*Percent of total cases is calculated using the valid percent (cases with unknown gender or unknown race/ethnicity are not included).

	Juvenile Probation Activity - Cases by Age Group County Placed on Out of home Motions to Probation Satisfactory												
District	County	Age Group	Placed on Probation	Out-of-home Placement	Motions to Revoke	Probation Revoked	Satisfactory Release						
		10 & under	1	1	0	0	0						
		11-13	18	11	35	25	0						
	Adams	14-15	35	12	54	23	6						
		16	38	4	77	58	12						
		17	22	7	63	64	8						
		11-13	2	0	0	0	0						
	Clay	14-15	1	0	0	0	2						
		16	2	0	0	0	1						
		11-13	1	0	0	0	3						
	<b>D</b> :11	14-15	0	0	1	0	1						
	Fillmore	16	1	0	1	1	1						
		17	0	0	0	0	1						
	<b>P</b> 11	14-15	3	1	1	0	0						
	Franklin	16	1	0	0	0	0						
		11-13	0	0	1	0	0 2 1 3 1 1 1 1 1 0						
D10	Harlan	16	4	0	0	0							
D10		17	2	0	0	0	1						
		11-13	0	0	0	0	1						
	17	14-15	2	0	0	0	3						
	Kearney	16	2	0	0	0	3						
		17	6	0	10	6	2						
		11-13	1	0	0	0	1						
	Nuckolls	14-15	0	0	0	0	2						
		16	1	0	0	0	0						
		11-13	3	0	2	0	2						
	ן ומ	14-15	2	0	0	3	3						
	Phelps	16	3	0	0	0	1						
		17	3	0	1	0	1						
-		11-13	1	0	0	0	0						
	X47-1 (	14-15	2	0	2	0	1						
	Webster	16	2	0	3	0	2						
		17	1	0	0	0	0						

	Juvenile Probation Activity - Cases by Gender County											
District	County	Gender	Placed on Probation	Out-of-home Placement	Motions to Revoke	Probation Revoked	Satisfactory Release					
		Female	41	13	56	32	5					
	Adams	Male	61	21	167	137	19					
		Unknown	12	1	6	1	2					
		Female	2	0	0	0	0					
	Clay	Male	2	0	0	0	3					
		Unknown	1	0	0	0	0					
		Female	1	0	0	0	3					
	Fillmore	Male	1	0	2	0	2 0 3 0 3 3 0 0 0 0 0 0 0 1 1 2 3 6					
		Unknown	0	0	0	1	0					
	Franklin	Female	3	0	1	0	0					
	Franklin	Male	1	1	0	0	0 0 0 1					
D10	Harlan	Female	5	0	0	0	1					
	Harian	Male	1	0	1	0	2					
		Female	0	0	0	0	3					
	Kearney	Male	10	0	6	3	6					
		Unknown	0	0	4	3	0					
	Nuckolls	Female	1	0	0	0	2					
	INUCKOIIS	Unknown	1	0	0	0	1					
	Dh alaa	Female	1	0	0	3	1					
	Phelps	Male	10	0	3	0	6					
		Female	1	0	0	0	2					
	Webster	Male	4	0	3	0	0					
		Unknown	1	0	2	0	1					

		Juve	nile Probation by Race/E Cour		S		
District	County	Gender	Placed on Probation	Out-of-home Placement	Motions to Revoke	Probation Revoked	Satisfactory Release
		Asian/P. I.	1	0	0	0	1
		Black	15	11	28	25	Revoked Release 0 1
	Adams	Hispanic	11	0	20	13	2
		White	72	21	169	131	21
		Unknown	15	3	12	1	2
		Hispanic	0	0	0	0	1
	Clay	White	3	0	0	0	2
		Unknown	2	0	0	0	0
	Fillmore	White	1	0	1	0	5
	Fillillore	Unknown	1	0	1	1	1
	Franklin	White	4	1	1	0	0
D10	Harlan	Black	1	0	0	0	1
	1 Idi Idii	White	5	0	1	0	2
		Hispanic	3	0	4	3	0
	Kearney	White	7	0	2	0	9
		Unknown	0	0	4	3	0
	Nuckolls	White	0	0	0	0	2
	Nuckons	Unknown	2	0	0	0	1
		Hispanic	0	0	0	0	1
	Phelps	White	8	0	2	0	6
		Unknown	3	0	1	3	0
	Webster	White	5	0	3	0	2
	WEDSIEI	Unknown	1	0	2	0	1

#### Part (d) Probation - Youth

Nebraska Revised Statute 24-1007 (d) Juveniles placed on juvenile probation, the number of juveniles on probation in out-of-home care, the number of juveniles completing probation, the number of motions to revoke probation and probation revocations, and the average length of time on probation.

The Juvenile Probation Activity - <u>Youth</u> data is provided from the Office of Probation's case management system, Nebraska Probation Application for Community Safety (NPACS). The table reports the number and percent of youth with various activity during the year. Youth are counted once in each category, regardless of the number of out-of-home placements, motions to revoke, or cases they may have in the court system. Age groups report age at the time of arrest, with the exception of the average length of probation, which reports age at the time of exit from probation.

					Juvenile		on Activ	rity - You	ıth					
District	Demo-	Cohort	Placed on Probation			-home ment	Motions to Revoke		Probation Revoked		Satisfactory Release		Average Length of Probation*	
Dist	graphic	Conort	# of Youth	% of Total	# of Youth	% of Total	# of Youth	% of Total	# of Youth	% of Total	# of Youth	% of Total	# of Youth	Months
		10 & under	1	1%	2	3%	0	0%	0	0%	0	0%	0	0
		11-13	7	9%	15	23%	10	22%	0	0%	3	6%	0	0
	Age	14-15	22	29%	24	37%	20	43%	1	20%	14	29%	6	13
	Group	16	26	34%	15	23%	11	24%	1	20%	23	47%	13	12
		17	19	25%	9	14%	5	11%	3	60%	9	18%	18	11
		18	1	1%	0	0%	0	0%	0	0%	0	0%	47	14
	0 1	Female	22	29%	20	31%	13	28%	1	20%	13	27%	19	14
0	Gender	Male	54	71%	45	69%	33	72%	4	80%	36	73%	65	13
D10		Am. Indian	2	3%	3	5%	0	0%	0	0%	0	0%	0	0
		Asian/P. I.	0	0%	0	0%	0	0%	0	0%	1	2%	1	18
	Race	Black	6	8%	5	8%	4	9%	0	0%	1	2%	4	14
		White	64	84%	50	77%	33	72%	5	100%	45	92%	73	13
		Other	4	5%	7	11%	9	20%	0	0%	2	4%	6	14
	Etherisite	Hispanic Origin	9	12%	11	17%	10	22%	1	20%	2	4%	9	13
	Ethnicity	Non-His- panic	67	88%	54	83%	36	78%	4	80%	47	96%	75	13
	Distric	t Totals	76	100%	65	100%	46	100%	5	100%	49	100%	84	13

\*Probation is terminated at 19 years of age. The age group for 18 year olds average length of probation includes 18 and 19 year olds.

Youth Level of Service/Case Management Inventory (YLS/CMI) is an assessment tool used to determine the level of risk and appropriate placement for youth on probation. The following table shows the classification results of youth upon entry and exit from probation.

	Classification based on Youth Level of Service/ Case Management Inventory Level									
District	Disk Catagory	Initial Cla	ssification	Final Clas	ssification					
District	Risk Category	#	%	#	%					
	Juvenile Community-Based Intervention (high risk)	41	54%	40	48%					
D10	Juvenile Community-Based Resource (low risk)	34	45%	44	52%					
	Other*	1	1%		0%					
Total Youth		76	100%	84	100%					

\*No YLS/CMI assessment completed prior to termination of probation due to a brief probation term or successful completion of pre-adjudicated services.

As a part of the Interstate Compact on the Placement of Children (ICPC), Nebraska monitors youth from out of state. These are notated in county tables as "out of state."

Juvenile Probation Activity - Youth by Age Group County											
District	County	Cohort	Placed on Probation	Out-of- home Placement	Motions to Revoke	Probation Revoked	Satisfacto- ry Release	Average l Proba			
Ι			# of Youth	# of Youth	# of Youth	# of Youth	# of Youth	# of Youth	Months		
		10 & under	1	1	0	0	0	0	0		
		11-13	4	13	7	0	0	0	0		
	Adams	14-15	16	16	16	1	6	3	11		
	Adams	16	18	11	10	1	17	6	14		
		17	15	8	4	3	4	7	3 11   6 14   7 12   39 14   0 0   0 0		
		18	0	0	0	0	0	39			
		10 & under	0	1	0	0	0	0	0		
01		14-15	1	2	1	0	0	0	0		
D10	Franklin	16	2	4	1	0	1	0	0		
		17	0	0	0	0	0	1	7		
		18	0	0	0	0	0	1	13		
		11-13	1	1	2	0	0	0	0		
		14-15	0	0	0	0	1	0	0		
	Harlan	16	1	0	0	0	1	2	12		
		17	1	1	0	0	1	1	10		
		18	0	0	0	0	0	1	12		

	Juvenile Probation Activity - Youth by Age Group County											
District	County	Cohort	Placed on Probation	Out-of- home Placement	Motions to Revoke	Probation Revoked	Satisfacto- ry Release	Average I Proba				
Ι			# of Youth	# of Youth	# of Youth	# of Youth	# of Youth	# of Youth	Months			
		11-13	0	0	0	0	1	0	0			
		14-15	2	1	1	0	3	1	23			
	Kearney	16	2	0	0	0	3	3	12			
		17	1	0	1	0	2	4	9			
		18	0	0	0	0	0	4	15			
ą	Out of State	17	0	0	0	0	0	1	10			
inue		11-13	2	1	1	0	2	0	0			
Cont		14-15	1	2	1	0	3	2	11			
D10 Continued	Phelps	16	2	0	0	0	0	2	9			
Д		17	1	0	0	0	2	3	10			
		18	1	0	0	0	0	0	0			
		14-15	2	3	1	0	1	0	0			
	Wahatan	16	1	0	0	0	1	0	0			
	Webster	17	1	0	0	0	0	1	19			
		18	0	0	0	0	0	2	8			

	Juvenile Probation Activity - Youth by Gender County													
District	County	Cohort	Placed on Probation	Out-of- home Placement	Motions to Revoke	Probation Revoked	Satisfacto- ry Release	Average I Proba						
н			# of Youth	# of Youth	# of Youth	# of Youth	# of Youth	# of Youth	Months					
	A 1	Female	19	14	9	1	8	13	13					
	Adams	Male	35	35	28	4	19	42	14					
	<b>D</b> 11:	Female	2	3	2	0	0	0	0					
	Franklin	Male	1	4	0	0	1	2	10					
	Harlan	Female	1	1	0	0	0	0	0					
		Male	2	1	2	0	3	4	11					
D10	17	Female	0	1	1	0	2	4	13					
	Kearney	Male	5	0	1	0	7	8	13					
	Out of State	Male	0	0	0	0	0	1	10					
	Dl l	Female	0	1	1	0	1	1	15					
	Phelps	Male	7	2	1	0	6	6	9					
	<b>147-1</b>	Female	0	0	0	0	2	1	19					
	Webster	Male	4	3	1	0	0	2	8					

Nebraska Juvenile Justice System Statistical Annual Report: 2015

	Juvenile Probation Activity - Youth by Race County												
District	County	Cohort	Placed on Probation	home		Satisfacto- ry Release	0 0						
н			# of Youth	# of Youth	# of Youth	# of Youth	# of Youth	# of Youth	Months				
		Am. Indian	2	3	0	0	0	0	0				
		Asian/P. I.	0	0	0	0	1	1	18				
	Adams	Black	6	5	4	0	1	4	14				
		White	42	35	25	5	24	45	13				
		Other	4	6	8	0	1	5	16				
D10	Franklin	White	3	7	2	0	1	2	10				
D	Harlan	White	3	2	2	0	3	4	11				
	Kearney	White	5	1	2	0	9	12	13				
	Out of State	White	0	0	0	0	0	1	10				
	D1 1	White	7	2	1	0	6	6	10				
	Phelps	Other	0	1	1	0	1	1	6				
	Webster	White	4	3	1	0	2	3	11				

#### Juvenile Probation Activity - Youth by Ethnicity

				County					
District	County	Cohort	Placed on Probation	Out-of- home Placement	Motions to Revoke	Probation Revoked	Satisfactory Release	Average L Probat	
Н				# of Youth	# of Youth	# of Youth	# of Youth	# of Youth	Months
	Adams	Hispanic Origin	9	10	9	1	1	7	14
	Adams	Non-Hispanic	45	39	28	4	26	48	14
	Franklin	Non-Hispanic	3	7	2	0	1	2	10
	Harlan	Non-Hispanic	3	2	2	0	3	4	11
D10	Kearney	Non-Hispanic	5	1	2	0	9	12	13
	Out of State	Hispanic Origin	0	0	0	0	0	1	10
	Phelps	Hispanic Origin	0	1	1	0	1	1	6
	rneips	Non-Hispanic	7	2	1	0	6	6	10
	Webster	Non-Hispanic	4	3	1	0	2	3	11

### Part (e) Juveniles With Access to Counsel

*Nebraska Revised Statute 24-1007 (e) juveniles with and without access to counsel in juvenile and adult court, both appointed and retained.* 

The Juveniles with Access to Counsel table displays the percent of juveniles represented by an attorney in criminal cases from county court and district court and juvenile cases from county court and separate juvenile court. Data includes new cases filed and cases transfered from one county to another during calendar year 2015. Cases filed in 2015 may not have reached the sentencing/adjudication stage of proceedings.

	Juveniles With Access to Counsel District													
				Criminal C	Court Cases		Juvenile Court Cases							
District	Demo- graphic	Cohort	Total Criminal Court Cases	# Without Counsel	# With Counsel	% With Counsel	Total Juvenile Court Cases	# Without Counsel	# With Counsel	% With Counsel				
		10 & under	0	0	0	0%	7	2	5	71%				
		11-13	2	0	2	100%	44	26	18	41%				
	Age Group	14-15	4	2	2	50%	91	59	32	35%				
		16	16	13	3	19%	100	63	37	37%				
		17	48	27	21	44%	119	86	33	28%				
		Female	18	14	4	22%	108	78	30	28%				
D10	Gender	Male	48	26	22	46%	238	148	90	38%				
D10		Unknown	4	2	2	50%	15	10	5	33%				
		Asian/P. I.	1	0	1	100%	2	1	1	50%				
		Black	1	0	1	100%	10	4	6	60%				
	Race/	Hispanic	6	2	4	67%	31	26	5	16%				
	Ethnicity	White	47	34	13	28%	242	162	80	33%				
		Other	0	0	0	0%	1	0	1	100%				
		Unknown	15	6	9	60%	75	43	32	43%				
	District Tot	al	70	42	28	40%	361	236	125	35%				

				Di	strict 1	0				
			Juveniles		ss to Counse County	el by Age Gi	roup			
					Court Cases			Juvenile Co	urt Cases	
District	County	Cohort	Total Cases	# Without Counsel	# With Counsel	% With Counsel	Total Cases	# Without Counsel	# With Counsel	% With Counse
		10 & under	0	0	0	0%	6	2	4	67%
		11-13	2	0	2	100%	24	13	11	46%
	Adams	14-15	2	2	0	0%	53	33	20	38%
		16	9	8	1	11%	66	38	28	42%
		17	25	17	8	32%	77	62	15	19%
-		11-13	0	0	0	0%	2	2	0	0%
		14-15	0	0	0	0%	12	10	2	17%
	Clay	16	0	0	0	0%	4	3	1	25%
		17	1	0	1	100%	6	6	0	0%
		11-13	0	0	0	0%	2	1	1	50%
	Fillmore	16	0	0	0	0%	5	5	0	0%
		17	2	1	1	50%	3	2	1	33%
-		11-13	0	0	0	0%	4	4	0	0%
		14-15	0	0	0	0%	5	3	2	40%
	Franklin	16	0	0	0	0%	3	2	1	33%
		17	0	0	0	0%	2	2	0	0%
-	Harlan	14-15	0	0	0	0%	4	2	2	50%
		16	0	0	0	0%	4	3	1	25%
D10		17	0	0	0	0%	4	2	2	50%
-		11-13	0	0	0	0%	1	0	1	100%
		14-15	2	0	2	100%	6	4	2	33%
	Kearney	16	2	2	0	0%	2	2	0	0%
		17	8	6	2	25%	9	6	3	33%
-		11-13	0	0	0	0%	1	1	0	0%
		14-15	0	0	0	0%	1	1	0	0%
	Nuckolls	16	1	0	1	100%	5	3	2	40%
		17	1	1	0	0%	3	3	0	0%
-		11-13	0	0	0	0%	8	3	5	63%
		14-15	0	0	0	0%	8	6	2	25%
	Phelps	16	4	3	1	25%	9	7	2	22%
		17	3	2	1	33%	10	2	8	80%
		10 & under	0	0	0	0%	1	0	1	100%
		11-13	0	0	0	0%	2	2	0	0%
	Webster	14-15	0	0	0	0%	2	0	2	100%
		16	0	0	0	0%	2	0	2	100%
		17	8	0	8	100%	5	1	4	80%

Nebraska Juvenile Justice System Statistical Annual Report: 2015

			Juvenil		cess to Cour County	isel by Geno	ler			
				Criminal (	Court Cases			Juvenile Co	urt Cases	
District	County	Cohort	Total Cases	# Without Counsel	# With Counsel	% With Counsel	Total Cases	# Without Counsel	# With Counsel	% With Counsel
		Female	11	10	1	9%	70	48	22	31%
	Adams	Male	26	16	10	38%	153	97	56	37%
		Unknown	1	1	0	0%	3	3	0	0%
		Female	0	0	0	0%	6	6	0	0%
	Clay	Male	0	0	0	0%	16	13	3	19%
		Unknown	1	0	1	100%	2	2	0	0%
	Fillmore	Female	0	0	0	0%	3	3	0	0%
	Fillmore	Male	2	1	1	50%	7	5	2	29%
	Franklin	Female	0	0	0	0%	7	5	2	29%
		Male	0	0	0	0%	7	6	1	14%
	Harlan	Female	0	0	0	0%	4	3	1	25%
D10		Male	0	0	0	0%	8	4	4	50%
		Female	4	2	2	50%	5	3	2	40%
	Kearney	Male	8	6	2	25%	9	7	2	22%
		Unknown	0	0	0	0%	4	2	2	50%
	NT 1 11	Female	0	0	0	0%	5	5	0	0%
	Nuckolls	Male	2	1	1	50%	5	3	2	40%
		Female	3	2	1	33%	5	3	2	40%
	Phelps	Male	3	2	1	33%	28	13	15	54%
		Unknown	1	1	0	0%	2	2	0	0%
		Female	0	0	0	0%	3	2	1	33%
	Webster	Male	7	0	7	100%	5	0	5	100%
		Unknown	1	0	1	100%	4	1	3	75%

			Juveniles	With Access	to Counsel County	by Race/Etl	nnicity					
				Criminal (	Court Cases		Juvenile Court Cases					
District	County	Cohort	Total Cases	# Without Counsel	# With Counsel	% With Counsel	Total Cases	# Without Counsel	# With Counsel	% With Counsel		
		Asian/P. I.	0	0	0	0%	1	1	0	0%		
		Black	1	0	1	100%	9	3	6	67%		
	A. J	Hispanic	5	1	4	80%	25	22	3	12%		
	Adams	White	28	23	5	18%	142	95	47	33%		
		Other	0	0	0	0%	1	0	1	100%		
		Unknown	4	3	1	25%	48	27	21	44%		
-		Hispanic	0	0	0	0%	2	2	0	0%		
	Clay	White	0	0	0	0%	18	16	2	11%		
		Unknown	1	0	1	100%	4	3	1	25%		
-	D:11	White	0	0	0	0%	8	7	1	13%		
	Fillmore	Unknown	2	1	1	50%	2	1	1	50%		
-	Franklin	White	0	0	0	0%	10	8	2	20%		
		Unknown	0	0	0	0%	4	3	1	25%		
D10		Black	0	0	0	0%	1	1	0	0%		
	Harlan	White	0	0	0	0%	8	4	4	50%		
		Unknown	0	0	0	0%	3	2	1	33%		
-		Hispanic	1	1	0	0%	1	1	0	0%		
	Kearney	White	9	7	2	22%	15	10	5	33%		
		Unknown	2	0	2	100%	2	1	1	50%		
-	NT 1 11	White	1	1	0	0%	9	7	2	22%		
	Nuckolls	Unknown	1	0	1	100%	1	1	0	0%		
		Hispanic	0	0	0	0%	3	1	2	67%		
	Phelps	White	3	3	0	0%	24	14	10	42%		
		Unknown	4	2	2	50%	8	3	5	63%		
		Asian/P. I.	1	0	1	100%	1	0	1	100%		
	Webster	White	6	0	6	100%	8	1	7	88%		
		Unknown	1	0	1	100%	3	2	1	33%		

### Part (a) Adjudication of Juvenile Petitions

Nebraska Revised Statute 24-1007 (a) Juveniles prosecuted in juvenile court under subdivision (1), (2), (3), or (4) of section 43-247, including the total number of filings and adjudications.

The Juvenile Petitions and Adjudications tables report the number of new juvenile cases and corresponding percent of adjudications by case type and demographic for cases filed in 2015. The data consists of both county court and separate juvenile court cases. Cases with multiple charges, pleas or findings are counted once per case. Supplemental petitions are not included in this data set. Cases filed in November or December of 2015 may not have reached the adjudication stage of proceedings.

	Number of Juvenile Cases and Adjudication by Case Type District													
	Demo-	Traffic Offense			Sta	Status Offense			Misdemeanor			Felony		
District	graphic	# Cases	# Admit	% Admit	# Cases	# Admit	% Admit	# Cases	# Admit	% Admit	# Cases	# Admit	% Admit	
	10 & under	0	0	0%	2	1	50%	3	2	67%	0	0	0%	
	11-13	0	0	0%	17	12	71%	44	34	77%	4	2	50%	
	14-15	3	2	67%	18	11	61%	139	111	80%	18	12	67%	
	16	0	0	0%	18	10	56%	99	80	81%	7	5	71%	
	17	0	0	0%	8	6	75%	91	75	82%	9	8	89%	
	Female	2	1	50%	27	20	74%	109	91	83%	6	4	67%	
D11	Male	1	1	100%	32	18	56%	257	204	79%	28	19	68%	
	Unknown	0	0	0%	4	2	50%	10	7	70%	4	4	100%	
	Am. Indian	0	0	0%	0	0	0%	1	1	100%	2	1	50%	
	Black	0	0	0%	4	2	50%	6	5	83%	0	0	0%	
	Hispanic	1	0	0%	7	5	71%	28	22	79%	4	4	100%	
	White	2	2	100%	48	31	65%	167	117	70%	21	15	71%	
	Unknown	0	0	0%	4	2	50%	174	157	90%	11	7	64%	
Dist	rict Total	3	2	67%	63	40	63%	376	302	80%	38	27	71%	

			Juven	ile Case	s and A		ion by C ounty	Case Typ	e and A	ge Grou	р	1		
ict	County	Age	Tra	affic Offe	nse	Sta	atus Offer	nse	M	isdemear	nor		Felony	
District	County	Group	# Cases	# Admit	% Admit	# Cases	# Admit	% Admit	# Cases	# Admit	% Admit	# Cases	# Admit	% Admit
	Chase	14-15	1	0	0%	0	0	0%	4	3	75%	1	1	100%
	Cliase	16	0	0	0%	0	0	0%	4	2	50%	0	0	0%
		10 & under	0	0	0%	0	0	0%	2	2	100%	0	0	0%
	D	11-13	0	0	0%	1	1	100%	23	23	100%	0	0	0%
	Dawson	14-15	0	0	0%	1	1	100%	55	50	91%	5	3	60%
		16	0	0	0%	0	0	0%	39	37	95%	3	2	67%
		17	0	0	0%	0	0	0%	57	52	91%	2	2	100%
	Dundy	17	0	0	0%	0	0	0%	0	0	0%	2	2	100%
	Earnet	14-15	0	0	0%	0	0	0%	2	1	50%	0	0	0%
	Frontier	16	0	0	0%	0	0	0%	2	2	100%	0	0	0%
		11-13	0	0	0%	0	0	0%	3	3	100%	0	0	0%
	T	14-15	0	0	0%	1	1	100%	5	4	80%	0	0	0%
	Furnas	16	0	0	0%	0	0	0%	1	0	0%	0	0	0%
		17	0	0	0%	1	1	100%	2	2	100%	0	0	0%
	Gosper	14-15	0	0	0%	0	0	0%	3	2	67%	0	0	0%
	Hayes	11-13	0	0	0%	1	0	0%	0	0	0%	0	0	0%
	Hitchcock	14-15	0	0	0%	1	0	0%	0	0	0%	0	0	0%
D11		11-13	0	0	0%	0	0	0%	3	1	33%	0	0	0%
	77.1.1	14-15	0	0	0%	0	0	0%	6	5	83%	3	2	67%
	Keith	16	0	0	0%	0	0	0%	3	3	100%	0	0	0%
		17	0	0	0%	0	0	0%	1	1	100%	1	1	100%
		10 & under	0	0	0%	1	1	100%	0	0	0%	0	0	0%
	<b>.</b>	11-13	0	0	0%	12	8	67%	8	4	50%	4	2	50%
	Lincoln	14-15	2	2	100%	14	8	57%	44	31	70%	8	5	63%
		16	0	0	0%	12	5	42%	36	27	75%	4	3	75%
		17	0	0	0%	4	3	75%	16	11	69%	2	1	50%
	McPherson	17	0	0	0%	0	0	0%	1	0	0%	0	0	0%
	D 11	14-15	0	0	0%	0	0	0%	1	1	100%	0	0	0%
	Perkins	17	0	0	0%	1	0	0%	4	2	50%	0	0	0%
		10 & under	0	0	0%	1	0	0%	1	0	0%	0	0	0%
	Red	11-13	0	0	0%	3	3	100%	7	3	43%	0	0	0%
	Willow	14-15	0	0	0%	1	1	100%	19	14	74%	1	1	100%
		16	0	0	0%	6	5	83%	14	9	64%	0	0	0%
		17	0	0	0%	2	2	100%	10	7	70%	2	2	100%

			Juv	enile Ca	ises and		cation by	v Case T	ype and	Gender	•	· · · · · · · · · · · · · · · · · · ·		
t			Tre	affic Offe	nce		ounty tus Offer	260	M	isdemear	or		Felony	
District	County	Gender	#	#	%	#		%	#	#	%	#	#	%
Di			Cases	Admit	Admit	Cases	Admit	Admit	Cases	Admit	Admit	Cases	Admit	Admit
	Chase	Female	1	0	0%	0	0	0%	1	1	100%	0	0	0%
		Male	0	0	0%	0	0	0%	7	4	57%	1	1	100%
	Dawson	Female	0	0	0%	0	0	0%	49	46	94%	2	1	50%
		Male	0	0	0%	1	1	100%	120	111	93%	6	4	67%
		Unknown	0	0	0%	1	1	100%	7	7	100%	2	2	100%
	Dundy	Unknown	0	0	0%	0	0	0%	0	0	0%	2	2	100%
	Frontier	Male	0	0	0%	0	0	0%	4	3	75%	0	0	0%
	Furnas	Female	0	0	0%	2	2	100%	3	2	67%	0	0	0%
		Male	0	0	0%	0	0	0%	8	7	88%	0	0	0%
	Gosper	Female	0	0	0%	0	0	0%	2	2	100%	0	0	0%
		Male	0	0	0%	0	0	0%	1	0	0%	0	0	0%
	Hayes	Unknown	0	0	0%	1	0	0%	0	0	0%	0	0	0%
D11	Hitch- cock	Male	0	0	0%	1	0	0%	0	0	0%	0	0	0%
	Keith	Female	0	0	0%	0	0	0%	6	4	67%	0	0	0%
		Male	0	0	0%	0	0	0%	7	6	86%	4	3	75%
	Lincoln	Female	1	1	100%	19	12	63%	27	22	81%	3	2	67%
		Male	1	1	100%	22	12	55%	77	51	66%	15	9	60%
		Unknown	0	0	0%	2	1	50%	0	0	0%	0	0	0%
	McPher- son	Unknown	0	0	0%	0	0	0%	1	0	0%	0	0	0%
	Perkins	Female	0	0	0%	0	0	0%	2	2	100%	0	0	0%
		Male	0	0	0%	1	0	0%	3	1	33%	0	0	0%
	Red Willow	Female	0	0	0%	6	6	100%	19	12	63%	1	1	100%
		Male	0	0	0%	7	5	71%	30	21	70%	2	2	100%
		Unknown	0	0	0%	0	0	0%	2	0	0%	0	0	0%

			Juvenile	e Cases a	ınd Adjı		n by Cas ounty	se Type :	and Rac	e/Ethnic	city			
t			Tra	affic Offe	nse		, itus Offei	ıse	Mi	sdemear	or		Felony	
District	County	Race	# Cases	# Admit	% Admit	# Cases	# Admit	% Admit	# Cases	# Admit	% Admit	# Cases	# Admit	% Admit
	Chase	Hispanic	1	0	0%	0	0	0%	6	4	67%	1	1	100%
		White	0	0	0%	0	0	0%	2	1	50%	0	0	0%
		Hispanic	0	0	0%	0	0	0%	7	7	100%	1	1	100%
	Dawson	White	0	0	0%	0	0	0%	2	2	100%	0	0	0%
		Unknown	0	0	0%	2	2	100%	167	155	93%	9	6	67%
	Dundy	Hispanic	0	0	0%	0	0	0%	0	0	0%	1	1	100%
	Dundy	White	0	0	0%	0	0	0%	0	0	0%	1	1	100%
	Frontier	White	0	0	0%	0	0	0%	3	3	100%	0	0	0%
	Tiontier	Unknown	0	0	0%	0	0	0%	1	0	0%	0	0	0%
	Furnas	Hispanic	0	0	0%	0	0	0%	2	2	100%	0	0	0%
	1 011103	White	0	0	0%	2	2	100%	9	7	78%	0	0	0%
	Gosper	Hispanic	0	0	0%	0	0	0%	1	0	0%	0	0	0%
		White	0	0	0%	0	0	0%	2	2	100%	0	0	0%
	Hayes	Unknown	0	0	0%	1	0	0%	0	0	0%	0	0	0%
	Hitchcock	Unknown	0	0	0%	1	0	0%	0	0	0%	0	0	0%
D11		Hispanic	0	0	0%	0	0	0%	1	1	100%	0	0	0%
	Keith	White	0	0	0%	0	0	0%	11	9	82%	3	2	67%
		Unknown	0	0	0%	0	0	0%	1	0	0%	1	1	100%
		Am. Indian	0	0	0%	0	0	0%	1	1	100%	2	1	50%
	T · 1	Black	0	0	0%	3	2	67%	5	4	80%	0	0	0%
	Lincoln	Hispanic	0	0	0%	7	5	71%	9	7	78%	1	1	100%
		White	2	2	100%	33	18	55%	89	61	69%	14	9	64%
		Unknown	0	0	0%	0	0	0%	0	0	0%	1	0	0%
	McPherson	Unknown	0	0	0%	0	0	0%	1	0	0%	0	0	0%
	Perkins	White	0	0	0%	1	0	0%	4	2	50%	0	0	0%
	Perkills	Unknown	0	0	0%	0	0	0%	1	1	100%	0	0	0%
		Black	0	0	0%	1	0	0%	1	1	100%	0	0	0%
	Red	Hispanic	0	0	0%	0	0	0%	2	1	50%	0	0	0%
	Willow	White	0	0	0%	12	11	92%	45	30	67%	3	3	100%
		Unknown	0	0	0%	0	0	0%	3	1	33%	0	0	0%

## Part (b) Juveniles Prosecuted in Adult Criminal Court - Case Type

Nebraska Revised Statute 24-1007 (b) Juveniles prosecuted in adult criminal court for felonies, misdemeanors, and traffic offenses. The information shall include juveniles sentenced to terms in adult jails and prisons and juveniles placed on adult probation.

Juveniles Prosecuted in Adult Criminal Court tables consist of criminal and traffic cases in county court and criminal cases in district court that reached the point of sentencing in 2015. Cases with multiple charges are counted once per case and reported as the most severe offense. Cases for juveniles ages 13 and below must be filed and stay in juvenile court; however, judges have the authority to allow these cases in criminal court. Therefore, only juveniles ages 14 through 17 at the time of the offense appear in adult criminal court data, with rare exceptions.

	Juveniles Prosecuted in Adult Criminal Court by Case Type District												
			A	all Cases	T	raffic	Misde	emeanor	F	elony			
District	Demographic	Cohort	#	% of Total*	#	% of Cohort	#	% of Cohort	#	% of Cohort			
		14-15	6	30%	3	60%	2	22%	1	17%			
	Age Group	16	1	5%	1	20%	0	0%	0	0%			
		17	13	65%	1	20%	7	78%	5	83%			
	Condon	Female	4	20%	1	20%	2	22%	1	17%			
D11	Gender	Male	16	80%	4	80%	7	78%	5	83%			
		Black	1	6%	0	0%	0	0%	1	17%			
	D /D(1 : ')	Hispanic	3	19%	2	40%	0	0%	1	17%			
	Race/Ethnicity	White	12	75%	3	60%	5	100%	4	67%			
		Unknown	4		0		4		0				
District 7	Total		20	100%	5	100%	9	100%	6	100%			

\*Percent of total cases is calculated using the valid percent within the demographic (cases with unknown gender or unknown race/ethnicity are not included).

	Juveniles Prosecuted in Adult Criminal Court by Case Type and Age Group County										
rict			All Cases	Traffic	Misdemeanor	Felony					
District	County	Cohort	# Cases # Cases		# Cases	# Cases					
	Chase	17	2	0	2	0					
	Dawson	14-15	5	3	2	0					
		16	1	1	0	0					
D11		17	2	1	0	1					
	Furnas	17	1	0	1	0					
	T. 1	14-15	1	0	0	1					
	Lincoln	17	8	0	4	4					

	Juveniles Prosecuted in Adult Criminal Court by Case Type and Gender County											
rict	0		All Cases	Traffic	Misdemeanor	Felony						
District	County	Cohort	# Cases	# Cases	# Cases	# Cases						
	Chase	Male	2	0	2	0						
	Dawson	Female	2	1	1	0						
DU		Male	6	4	1	1						
D11	Furnas	Female	1	0	1	0						
	T. 1	Female	1	0	0	1						
	Lincoln	Male	8	0	4	4						

	Juveniles Prosecuted in Adult Criminal Court by Case Type and Race/Ethnicity County											
rict			All Cases	Traffic	Misdemeanor	Felony						
District	County	Cohort	# Cases # Cases		# Cases	# Cases						
	Chase	White	1	0	1	0						
	Chase	Unknown	1	0	1	0						
		Hispanic	3	2	0	1						
DII	Dawson	White	3	3	0	0						
D11		Unknown	2	0	2	0						
	Furnas	Unknown	1	0	1	0						
	Lincoln	Black	1	0	0	1						
	Lincoln	White	8	0	4	4						

#### Part (b) Juveniles Prosecuted in Adult Criminal Court - Sentence

Nebraska Revised Statute 24-1007 (b) Juveniles prosecuted in adult criminal court for felonies, misdemeanors, and traffic offenses. The information shall include juveniles sentenced to terms in adult jails and prisons and juveniles placed on adult probation.

Juveniles Prosecuted in Adult Criminal Court tables include criminal and traffic cases in county court and criminal cases in district court that reached the point of sentencing in 2015. If multiple sentencing types occur within a case (ex. probation/jail), all sentencing types are included.

	Juveniles Prosecuted in Adult Criminal Court by Sentence District											
			A	all Cases	Pro	bation	-	Jail	P	rison		
District	Demographic	Cohort	#	% of Total*	#	% of Cohort	#	% of Cohort	#	% of Cohort		
		14-15	6	29%	5	83%	1	17%	0	0%		
	Age Group	16	1	5%	1	100%	0	0%	0	0%		
		17	14	67%	8	57%	6	43%	0	0%		
	Candan	Female	4	19%	3	75%	1	25%	0	0%		
D11	Gender	Male	17	81%	11	65%	6	35%	0	0%		
		Black	1	6%	0	0%	1	100%	0	0%		
	Deces/Etherisites	Hispanic	4	24%	3	75%	1	25%	0	0%		
	Race/Ethnicity	White	12	71%	7	58%	5	42%	0	0%		
		Unknown	4		4	100%	0	0%	0	0%		
District 7	Total		21	100%	14	67%	7	33%	0	0%		

\*Percent of total cases is calculated using the valid percent within demographic (cases with unknown gender or unknown race/ethnicity are not included).

	Juveniles Prosecuted in Adult Criminal Court by Sentence and Age Group County											
District	County	Cohort	All Cases	Probation	Jail	Prison						
District	County	Colloit	# Cases	# Cases	# Cases	# Cases						
	Chase	17	2	2	0	0						
	Dawson	14-15	5	5	0	0						
		16	1	1	0	0						
D11		17	3	2	1	0						
	Furnas	17	1	1	0	0						
-	T . 1	14-15	1	0	1	0						
	Lincoln	17	8	3	5	0						

	Juveniles Prosecuted in Adult Criminal Court by Sentence and Gender County											
District	District County Cohort All Cases Probation Jail Prison											
District	District County Cohort # Cases # Cases # Cases # Cases											
	Chase	Male	2	2	0	0						
	Deserve	Female	2	2	0	0						
D11	Dawson	Male	7	6	1	0						
D11	Furnas	Female	1	1	0	0						
	T· 1	Female	1	0	1	0						
	Lincoln	Male	8	3	5	0						

	Juveniles Prosecuted in Adult Criminal Court by Sentence and Race/Ethnicity County											
District	County	Cohort	All Cases	Probation	Jail	Prison						
District	County	Conort	# Cases	# Cases	# Cases	# Cases						
	Chase	White	1	1	0	0						
	Chase	Unknown	1	1	0	0						
		Hispanic	4	3	1	0						
D11	Dawson	White	3	3	0	0						
D11		Unknown	2	2	0	0						
	Furnas	Unknown	1	1	0	0						
	Lincoln	Black	1	0	1	0						
		White	8	3	5	0						

Part (c) Motions to Transfer Courts and Transfers

Nebraska Revised Statute 24-1007 (c) The number of motions to transfer and the number of cases transferred to adult court from juvenile court and from adult criminal court to juvenile court.

The data for Motions to Transfer Cases and Cases Transferred consists of county court and district court adult criminal cases and county court and separate juvenile court juvenile cases within the same county. Motions to transfer cases and cases transferred that were entered in 2015 were included in the file. Cases may have been filed previously and transferred in 2015. There can be multiple motions to transfer a case and all are reported; transfers occur once per case.

			Motion	ns to Transfe D	er Courts ar istrict	nd Transfers				
District			Juvenile Court to Adult Court					Adult C Juvenile		
District	Demographic	Cohort	Motion to	o Transfer	Trans	ferred	Motion to	o Transfer	Trans	ferred
			#	%	#	%	#	%	#	%
		11-13	0	0%	0	0%	1	5%	5	12%
		14-15	0	0%	0	0%	2	9%	6	14%
	Age Group	16	0	0%	0	0%	5	23%	12	28%
		17	1	100%	1	100%	14	64%	20	47%
		Female	1	100%	1	100%	3	15%	12	30%
DU	Gender	Male	0	0%	0	0%	17	85%	28	70%
D11		Unknown	0		0		2		3	
		Am. Indian	1	100%	1	100%	0	0%	0	0%
		Black	0	0%	0	0%	0	0%	1	3%
	Race/Ethnicity	Hispanic	0	0%	0	0%	2	11%	8	22%
	,	White	0	0%	0	0%	17	89%	28	76%
		Unknown	0		0		3		6	
District T	otal		1	100%	1	100%	22	100%	43	100%

	Motions to Transfer Courts and Transfers by Age Group										
			County								
			Juvenile Court	to Adult Court	Adult Court to	Juvenile Court					
District	County	Cohort	Motion to Transfer	Transferred	Motion to Transfer	Transferred					
		11-13	0	0	0	4					
	D	14-15	0	0	0	4					
	Dawson	16	0	0	0	2					
		17	0	0	1	2					
	Frontier	16	0	0	1	1					
	Furnas	17	0	0	1	2					
D11	Hayes	11-13	0	0	1	1					
	Keith	17	0	0	0	1					
		17	1	1	9	12					
	Lincoln	14-15	0	0	2	2					
		16	0	0	4	9					
	Perkins	17 0		0	1	1					
	Red Willow	Red Willow 17 0		0	2	2					
		17	0	0	1	1					

	]	Motions to Trans	fer Courts and County	Transfers by G	ender			
	Juvenile Court to Adult Court to Juveni							
District	County	Cohort	Motion to Transfer	Motion to Transfer	Transferred			
		Female	0	0	0	2		
	Dawson	Male	0	0	1	9		
		Unknown	0	0	0	1		
	Frontier	Male	0	0	1	1		
	Furnas	Female	0	0	1	2		
DU	Hayes	Unknown	0	0	1	1		
D11	Keith	Male	0	0	0	1		
		Male	0	0	12	14		
	Lincoln	Unknown	0	0	1	1		
		Female	1	1	2	8		
	Perkins	Male	0	0	1	1		
	Red Willow	Male	0	0	2	2		

	Mot	ions to Transfer	Courts and Tra County	nsfers by Race/	'Ethnicity				
	Juvenile Court to Adult Court to Juvenile								
District	County	Cohort	Motion to Transfer	Transferred	Motion to Transfer	Transferred			
		Black	0	0	0	1			
	D	Hispanic	0	0	1	6			
	Dawson	White	0	0	0	1			
		Unknown	0	0	0	4			
	Frontier	White	0	0	1	1			
	Furnas	White	0	0	1	2			
DII	Hayes	Unknown	0	0	1	1			
D11	Keith	White	0	0	0	1			
		Am. Indian	1	1	0	0			
	T · 1	Hispanic	0	0	1	2			
	Lincoln	White	0	0	12	20			
		Unknown	0	0	2	1			
	Perkins	White	0	0	1	1			
	Red Willow	White	0	0	2	2			

#### Part (d) Probation - Cases

Nebraska Revised Statute 24-1007 (d) Juveniles placed on juvenile probation, the number of juveniles on probation in out-of-home care, the number of juveniles completing probation, the number of motions to revoke probation and probation revocations, and the average length of time on probation.

Juvenile Probation Activity - <u>Cases</u> tables consist of juvenile probation cases in county court and separate juvenile court that had the following activities during the year: placed on probation, out-of-home placement, motions to revoke, probation revoked, or satisfactory release. Probation cases may have multiple motions to revoke probation and multiple probation revocations. Cases may have been ordered to probation in previous years. All probation types are included.

				Ju	venile Prol	Dation Act District	ivity - Case	es				
Dis-	Demo-	Cohort	Placed on Probation			f-home ment		Motions to Revoke		ation oked	Satisfactory Release	
trict	graphic	Conort	# of Cases	% of Total*	# of Cases	% of Total*	# of Cases	% of Total*	# of Cases	% of Total*	# of Cases	% of Total*
		10 & under	3	1%	0	0%	3	1%	0	0%	3	1%
		11-13	74	14%	5	18%	29	11%	3	9%	49	18%
	Age Group	14-15	210	41%	16	57%	137	50%	10	29%	97	36%
	Group	16	129	25%	3	11%	56	21%	5	14%	79	30%
		17	97	19%	4	14%	48	18%	17	49%	38	14%
		Female	144	29%	9	32%	78	29%	13	37%	92	35%
DU	Gender	Male	354	71%	19	68%	189	71%	22	63%	169	65%
D11		Unknown	15		0		6		0		5	
		Am. Indian	2	1%	0	0%	0	0%	0	0%	0	0%
		Black	6	2%	0	0%	2	1%	0	0%	7	4%
	Race/	Hispanic	58	19%	2	8%	37	23%	3	11%	28	16%
	Ethicity	White	233	78%	23	92%	120	75%	24	89%	135	79%
		Other	0	0%	0	0%	0	0%	0	0%	1	1%
		Unknown	214		3		114		8		95	
	District	Total	513	100%	28	100%	273	100%	35	100%	266	100%

\*Percent of total cases is calculated using the valid percent (cases with unknown gender or unknown race/ethnicity are not included).

		Juve	enile Probation by Age Cour		\$		
District	County	Age Group	Placed on Probation	Out-of-home Placement	Motions to Revoke	Probation Revoked	Satisfactory Release
	Chase	11-13	0	0	0	0	1
		14-15	4	0	0	0	2
		16	2	0	0	0	0
	Dawson	10 & under	1	0	0	0	0
D11		11-13	31	1	14	0	19
		14-15	97	2	68	0	37
		16	51	0	21	3	25
		17	55	0	26	7	24
	Dundy	17	2	0	0	0	0

		Juve	enile Probation by Age Cou		8		
District	County	Age Group	Placed on Probation	Out-of-home Placement	Motions to Revoke	Probation Revoked	Satisfactory Release
		14-15	3	0	1	0	0
		16	2	0	0	0	1
		10 & under	0	0	0	0	1
	Frontier	11-13	5	1	2	0	1
		14-15	4	0	9	0	1
		16	0	0	2	0	2
		17	3	0	1	0	2
		14-15	1	0	0	0	1
	Gosper	16	1	0	1	0	2
		17	1	0	1	0	1
	TT:4 -11-	14-15	1	1	2	0	0
	Hitchcock	16	1	0	0	0	0
		10 & under	0	0	0	0	1
		11-13	1	0	0	0	3
	Keith	14-15	8	2	11	0	8
		16	3	0	2	0	2
		17	2	0	1	0	2
D11 Cont.	Lincoln	10 & under	1	0	1	0	1
Cont.		11-13	27	1	8	2	15
	Lincoln	14-15	74	8	39	10	31
		16	54	2	21	2	36
		17	23	1	16	10	7
	Logan	11-13	0	0	0	0	1
		11-13	0	0	0	0	1
	McPherson	14-15	0	0	0	0	2
		14-15	2	0	1	0	2
	Perkins	16	1	0	0	0	0
		17	1	0	0	0	1
		10 & under	1	0	2	0	0
		11-13	10	2	5	1	8
	Red Willow	14-15	16	3	6	0	12
		16	14	1	9	0	10
		17	10	3	3	0	1
	т	14-15	0	0	0	0	1
	Thomas	16	0	0	0	0	1

		Juve	enile Probatior by Ge Cou		8		
District	County	Gender	Placed on Probation	Out-of-home Placement	Motions to Revoke	Probation Revoked	Satisfactory Release
	Chase	Female	1	0	0	0	0
	Chase	Male	5	0	0	0	3
		Female	55	0	29	0	31
	Dawson	Male	168	3	96	10	71
		Unknown	12	0	4	0	3
	Dundy	Unknown	2	0	0	0	0
	Frontier	Male	5	0	1	0	1
	Furnas	Female	4	0	3	0	5
	Furnas	Male	8	1	11	0	2
	<u> </u>	Female	1	0	0	0	2
	Gosper	Male	2	0	2	0	2
-	Hitchcock	Female	1	1	2	0	0
D11		Male	1	0	0	0	0
DII	W - :41-	Female	3	0	8	0	8
	Keith	Male	11	2	6	0	8
-		Female	56	5	25	12	29
	Lincoln	Male	122	7	60	12	61
		Unknown	1	0	0	0	0
	Logan	Unknown	0	0	0	0	1
	McPherson	Male	0	0	0	0	3
	Perkins	Female	2	0	1	0	0
	Perkins	Male	2	0	0	0	3
		Female	21	3	10	1	15
	Red Willow	Male	30	6	13	0	15
		Unknown	0	0	2	0	1
	Thomas	Female	0	0	0	0	2

	Juve	by Race/H	Ethnicity	s		
County	Gender	Placed on Probation	Out-of-home Placement	Motions to Revoke	Probation Revoked	Satisfactory Release
	Hispanic	5	0	0	0	1
Cnase	White	1	0	0	0	2
	Black	0	0	0	0	1
Davasan	Hispanic	21	0	14	2	9
Dawson	White	8	1	7	0	4
	Unknown	206	2	108	8	91
	County Chase Dawson	County Gender Hispanic Chase Hispanic White Black Hispanic White	by Race/H CountCountyGenderPlaced on ProbationChaseHispanic5White1Black0Hispanic21White8	by Race/Ethnicity CountyCountyGenderPlaced on ProbationOut-of-home PlacementChaseHispanic50White10Black00Hispanic210White81	CountryCountryGenderPlaced on ProbationOut-of-home PlacementMotions to RevokeChaseHispanic500White1000Black0000Hispanic21014White817	by Race/Ethnicity CountyCountyGenderPlaced on ProbationMotions to PlacementProbation RevokedHispanic5000ChaseWhite1000Black00000Hispanic210142White8170

		Juve	enile Probation by Race/H Cour		S		
District	County	Gender	Placed on Probation	Out-of-home Placement	Motions to Revoke	Probation Revoked	Satisfactory Release
	Dundy	Unknown	2	0	0	0	0
	Frontier	White	5	0	1	0	1
	Furnas	Hispanic	2	0	0	0	0
	Furnas	White	10	1	14	0	7
	0	Hispanic	2	0	2	0	3
	Gosper	White	1	0	0	0	1
	Hitchcock	White	2	1	2	0	0
		Black	0	0	1	0	0
	Keith	Hispanic	1	0	0	0	0
	Keith	White	12	2	13	0	16
		Unknown	1	0	0	0	0
	Lincoln	Am. Indian	2	0	0	0	0
		Black	5	0	1	0	3
D11 Cont.		Hispanic	26	2	20	1	10
		White	144	9	63	23	75
		Other	0	0	0	0	1
		Unknown	2	1	1	0	1
	Logan	Unknown	0	0	0	0	1
	McPherson	Black	0	0	0	0	2
	McPherson	White	0	0	0	0	1
	Deuleine	White	3	0	1	0	3
	Perkins	Unknown	1	0	0	0	0
		Black	1	0	0	0	1
	D a d 347:11	Hispanic	1	0	1	0	5
	Red Willow	White	47	9	19	1	23
		Unknown	2	0	5	0	2
	Thomas	White	0	0	0	0	2

#### Part (d) Probation - Youth

Nebraska Revised Statute 24-1007 (d) Juveniles placed on juvenile probation, the number of juveniles on probation in out-of-home care, the number of juveniles completing probation, the number of motions to revoke probation and probation revocations, and the average length of time on probation.

The Juvenile Probation Activity - <u>Youth</u> data is provided from the Office of Probation's case management system, Nebraska Probation Application for Community Safety (NPACS). The table reports the number and percent of youth with various activity during the year. Youth are counted once in each category, regardless of the number of out-of-home placements, motions to revoke, or cases they may have in the court system. Age groups report age at the time of arrest, with the exception of the average length of probation, which reports age at the time of exit from probation.

					Juvenile		ion Activ istrict	rity - You	ıth					
District	Demo-		Place Prob			f-home ment		ons to oke	Probation Revoked		Satisfactory Release		Average Length of Probation*	
graphic	Cohort	# of Youth	% of Total	# of Youth	% of Total	# of Youth	% of Total	# of Youth	% of Total	# of Youth	% of Total	# of Youth	Months	
		10 & under	2	1%	7	7%	1	1%	0	0%	3	1%	1	4
		11-13	45	15%	35	35%	22	19%	1	17%	46	19%	22	8
	Age	14-15	118	39%	45	45%	58	49%	4	67%	90	37%	71	9
	Group	16	78	26%	9	9%	19	16%	0	0%	69	28%	75	8
		17	61	20%	3	3%	17	14%	1	17%	36	15%	81	10
		18	0	0%	0	0%	1	1%	0	0%	0	0%	65	11
	Gender	Female	106	35%	34	34%	40	34%	4	67%	88	36%	111	9
	Gender	Male	198	65%	65	66%	78	66%	2	33%	156	64%	204	10
D11		Am. Indian	1	0%	3	3%	1	1%	0	0%	2	1%	2	8
		Asian/P. I.	1	0%	1	1%	1	1%	0	0%	1	0%	2	14
	Race	Black	12	4%	1	1%	6	5%	1	17%	12	5%	17	9
		White	200	66%	75	76%	71	60%	4	67%	158	65%	205	10
		Other	90	30%	19	19%	39	33%	1	17%	71	29%	89	9
	D.I. I. I.	Hispanic Origin	110	36%	25	25%	49	42%	1	17%	84	34%	110	9
	Ethnicity	Non-His- panic	194	64%	74	75%	69	58%	5	83%	160	66%	205	10
	Distric	t Totals	304	100%	99	100%	118	100%	6	100%	244	100%	315	9

\*Probation is terminated at 19 years of age. The age group for 18 year olds average length of probation includes 18 and 19 year olds.

Youth Level of Service/Case Management Inventory (YLS/CMI) is an assessment tool used to determine the level of risk and appropriate placement for youth on probation. The following table shows the classification results of youth upon entry and exit from probation.

	Classification based on Youth L Case Management Invent		ice/						
District	Di la che Initial Classification Final Classification								
District	Risk Category	#	%	#	%				
	Juvenile Community-Based Intervention (high risk)	90	30%	98	31%				
D11	Juvenile Community-Based Resource (low risk)	166	55%	172	55%				
	Other*	48	16%	45	14%				
Total Youth		304	100%	315	100%				

\*No YLS/CMI assessment completed prior to termination of probation due to a brief probation term or successful completion of pre-adjudicated services.

As a part of the Interstate Compact on the Placement of Children (ICPC), Nebraska monitors youth from out of state. These are notated in county tables as "out of state."

		Juv	enile Proba	tion Activity Coun	•	Age Group			
District	County	Cohort	Placed on Probation	Out-of- home Placement	Motions to Revoke	Probation Revoked	Satisfacto- ry Release	Average I Proba	Length of ation*
П			# of Youth	# of Youth	# of Youth	# of Youth	# of Youth	# of Youth	Months
		11-13	0	0	0	0	1	0	0
		14-15	4	0	0	0	2	1	7
	Chase	16	2	0	0	0	0	1	6
		17	0	0	0	0	0	1	7
		10 & under	0	2	0	0	0	0	0
		11-13	14	10	9	0	15	8	6
11	D	14-15	35	15	24	1	30	26	9
D11	Dawson	16	27	1	6	0	24	23	7
		17	31	0	9	1	23	27	9
		18	0	0	0	0	0	27	9
	Dundy	17	1	0	0	0	0	0	0
		14-15	1	2	0	0	0	0	0
	Frontier	16	2	0	0	0	1	1	5
		17	0	0	0	0	0	1	5

ProductProductProductRenume Placementto RevokeRevokedry ReleaseProcesseref Yout# of Youtref Yout# of Youtref Yout11-13020010114-1533220011331600101331720100331800000331914-15000010111100001001111111111111111-13111211101111-131121001111-1311200010111-13191450101011-1310172022818111-131017201022111634670292111634670331116346<	e Length of
Prime Image: black with the strength of th	bation*
Furnas11-1333101114-153220131600102017201012180000036osper1610001017001010311-1511100231170010101Hitchcock1700001111-13121001111-131230771620002318000010111-1319145015816346702927171624063918001020202717162406391800100233619180010023361011-1300001036191450151636	n Months
Furnas14-15322013160010201720101218000003Marcial1100010Gosper1610001011-150010100Hitchcock1700101011-13111100111-1312104214-156230771620002411-1312101011-1319145010111-1319145015814-15501720228181634670292717162406391800100228180010023180010023191450158314501533316346 <td< td=""><td>0</td></td<>	0
Furmas1600102017201012180000031800000360sper161000231700100101170010010117000010111617000011111111001111-131121001111-1311200023180000010111-1319145015814-155017202281816346702927171624063911-13191450158163467029271716240639180010010180000102333191116240639<	20
Image: Pote Note Note Note Note Note Note Note N	3
Image: Normal state in the image:	0
Image: Point of the image of	9
Gosper1610002317001010Hitchcock14-15111001700000111111001116000001111-1312104214-15623077162000241720002318000010111-1319145015814-155017202281816346702927171624063918001000231916240639180010002318001001019162406391800100101113000010	15
Image: Properties of the section of	0
$\begin{tabular}{ c c c c c c } \hline $14.15$ & $1$ & $1$ & $1$ & $1$ & $0$ & $0$ & $0$ & $0$ & $0$ & $0$ & $1$ & $1$ & $1$ & $1$ & $0$ & $0$ & $1$ & $1$ & $1$ & $1$ & $0$ & $0$ & $0$ & $1$ & $1$ & $1$ & $1$ & $1$ & $2$ & $1$ & $0$ & $1$ & $1$ & $2$ & $1$ & $0$ & $4$ & $2$ & $1$ & $1$ & $1$ & $1$ & $2$ & $1$ & $0$ & $4$ & $2$ & $1$ & $1$ & $1$ & $2$ & $1$ & $0$ & $4$ & $2$ & $1$ & $1$ & $1$ & $2$ & $0$ & $0$ & $0$ & $2$ & $4$ & $1$ & $1$ & $2$ & $0$ & $0$ & $0$ & $2$ & $4$ & $1$ & $1$ & $2$ & $0$ & $0$ & $0$ & $2$ & $4$ & $1$ & $1$ & $2$ & $0$ & $0$ & $0$ & $2$ & $3$ & $1$ & $1$ & $1$ & $1$ & $2$ & $0$ & $0$ & $0$ & $2$ & $3$ & $1$ & $1$ & $1$ & $1$ & $1$ & $1$ & $0$ & $0$ & $0$ & $2$ & $3$ & $1$ & $1$ & $1$ & $1$ & $2$ & $0$ & $0$ & $0$ & $0$ & $1$ & $0$ & $1$ & $0$ & $1$ & $0$ & $1$ & $0$ & $1$ & $0$ & $1$ & $0$ & $1$ & $0$ & $1$ & $0$ & $1$ & $0$ & $1$ & $0$ & $1$ & $0$ & $1$ & $0$ & $1$ & $0$ & $1$ & $0$ & $1$ & $0$ & $1$ & $0$ & $1$ & $0$ & $1$ & $0$ & $1$ & $0$ & $2$ & $2$ & $1$$	4
$\begin{tabular}{ c c c c c c } \hline \begin{tabular}{ c c c c } \hline \end{tabular} \\ \hline \e$	0
$\begin{tabular}{ c c c c c c c } \hline $17$ & $0$ & $0$ & $0$ & $0$ & $0$ & $0$ & $0$ & $1$ & $1$ \\ \hline $10 \& under & $0$ & $0$ & $0$ & $0$ & $1$ & $1$ \\ \hline $11-13$ & $1$ & $2$ & $1$ & $0$ & $4$ & $2$ \\ \hline $14-15$ & $6$ & $2$ & $3$ & $0$ & $7$ & $7$ \\ \hline $16$ & $2$ & $0$ & $0$ & $0$ & $2$ & $4$ \\ \hline $17$ & $2$ & $0$ & $0$ & $0$ & $2$ & $3$ \\ \hline $16$ & $14$ & $2$ & $0$ & $0$ & $0$ & $2$ & $3$ \\ \hline $18$ & $0$ & $0$ & $0$ & $0$ & $0$ & $1$ & $0$ \\ \hline $11-13$ & $19$ & $14$ & $5$ & $0$ & $15$ & $8$ \\ \hline $14-15$ & $50$ & $17$ & $20$ & $2$ & $28$ & $18$ \\ \hline $16$ & $34$ & $6$ & $7$ & $0$ & $29$ & $27$ \\ \hline $17$ & $16$ & $2$ & $4$ & $0$ & $6$ & $39$ \\ \hline $18$ & $0$ & $0$ & $1$ & $0$ & $0$ & $2$ & $28$ \\ \hline $18$ & $0$ & $0$ & $1$ & $0$ & $0$ & $2$ & $28$ \\ \hline $18$ & $0$ & $0$ & $1$ & $0$ & $0$ & $29$ & $27$ \\ \hline $18$ & $0$ & $0$ & $1$ & $0$ & $0$ & $1$ & $0$ \\ \hline $11-13$ & $0$ & $0$ & $1$ & $0$ & $0$ & $1$ & $0$ \\ \hline $11-13$ & $0$ & $0$ & $1$ & $0$ & $0$ & $1$ & $0$ & $23$ \\ \hline $18$ & $0$ & $0$ & $1$ & $0$ & $0$ & $1$ & $0$ & $23$ \\ \hline $11-13$ & $0$ & $0$ & $0$ & $0$ & $0$ & $1$ & $0$ & $1$ & $0$ \\ \hline $11-13$ & $0$ & $0$ & $0$ & $0$ & $0$ & $0$ & $1$ & $0$ \\ \hline $11-13$ & $0$ & $0$ & $0$ & $0$ & $0$ & $0$ & $1$ & $0$ & $0$ \\ \hline $11-13$ & $0$ & $0$ & $0$ & $0$ & $0$ & $0$ & $1$ & $0$ & $0$ \\ \hline $11-13$ & $0$ & $0$ & $0$ & $0$ & $0$ & $0$ & $1$ & $0$ & $0$ \\ \hline $11-13$ & $0$ & $0$ & $0$ & $0$ & $0$ & $0$ & $1$ & $0$ & $0$ & $1$ & $0$ \\ \hline $11-13$ & $0$ & $0$ & $0$ & $0$ & $0$ & $0$ & $0$ & $1$ & $0$ & $1$ & $0$ \\ \hline $11-13$ & $0$ & $0$ & $0$ & $0$ & $0$ & $0$ & $0$ & $1$ & $0$ & $0$ & $1$ & $0$ \\ \hline $11-13$ & $0$ & $0$ & $0$ & $0$ & $0$ & $0$ & $0$ & $1$ & $0$ & $0$ & $0$ & $1$ & $0$ & $0$ & $1$ & $0$ \\ \hline $11-13$ & $0$ & $0$ & $0$ & $0$ & $0$ & $0$ & $0$ & $1$ & $0$ & $0$ & $0$ & $1$ & $0$ & $0$ & $1$ & $0$ & $1$ & $0$ & $0$ & $0$ & $1$ & $0$ & $1$ & $1$ & $0$ & $1$ & $0$ & $1$ & $0$ & $1$ & $$	0
$\begin{tabular}{ c c c c c c } \hline \begin{tabular}{ c c c c } \hline & 11-13 & 1 & 2 & 1 & 0 & 4 & 2 \\ \hline & 14-15 & 6 & 2 & 3 & 0 & 7 & 7 \\ \hline & 14-15 & 6 & 2 & 0 & 0 & 0 & 2 & 4 \\ \hline & 16 & 2 & 0 & 0 & 0 & 0 & 2 & 3 \\ \hline & 16 & 2 & 0 & 0 & 0 & 0 & 2 & 3 \\ \hline & 17 & 2 & 0 & 0 & 0 & 0 & 1 & 0 \\ \hline & 18 & 0 & 0 & 0 & 0 & 0 & 0 & 1 & 0 \\ \hline & 18 & 0 & 0 & 0 & 0 & 0 & 1 & 0 \\ \hline & 11-13 & 19 & 14 & 5 & 0 & 15 & 8 \\ \hline & 16 & 34 & 6 & 7 & 0 & 29 & 27 \\ \hline & 17 & 16 & 2 & 4 & 0 & 6 & 39 \\ \hline & 18 & 0 & 0 & 1 & 0 & 0 & 23 \\ \hline & 18 & 0 & 0 & 0 & 1 & 0 & 0 & 23 \\ \hline \end{array}$	5
$\begin{tabular}{ c c c c c c c } \hline Figure $	4
$\begin{tabular}{ c c c c c c c c c c c c c c c c c c c$	11
$\begin{tabular}{ c c c c c c c c c c c c c c c c c c c$	9
Lincoln     14-15     50     17     20     2     28     18       16     34     6     7     0     29     27       17     16     2     4     0     6     39       18     0     0     1     0     0     23       11-13     0     0     0     0     1     0	6
Lincoln     14-15     50     17     20     2     28     18       16     34     6     7     0     29     27       17     16     2     4     0     6     39       18     0     0     1     0     0     23       11-13     0     0     0     0     1     0	8
Lincoln     14-15     50     17     20     2     28     18       16     34     6     7     0     29     27       17     16     2     4     0     6     39       18     0     0     1     0     0     23       11-13     0     0     0     0     1     0	6
Lincoln     14-15     50     17     20     2     28     18       16     34     6     7     0     29     27       17     16     2     4     0     6     39       18     0     0     1     0     0     23       11-13     0     0     0     0     1     0	0
Lincoln     16     34     6     7     0     29     27       17     16     2     4     0     6     39       18     0     0     1     0     0     23       11-13     0     0     0     0     1     0	8
$\begin{array}{ c c c c c c c c c c c c c c c c c c c$	8
18     0     0     1     0     0     23       11-13     0     0     0     0     1     0	10
11-13 0 0 0 0 1 0	11
	11
14-15 0 0 0 0 1	0
	17
Logan 16 0 0 0 0 1 0	0
18 0 0 0 0 0 1	10
11-13 0 0 0 0 1 0	0
McPherson 14-15 0 0 0 0 0 2 2	11
16 0 0 0 0 0 1	1 17   0 0   1 10   0 0   2 11
14-15 0 1 1 0 2 0	0
	11
Out of State     17     0     0     0     0     1     0	0
18 0 0 0 0 0 2	24

		Juv	enile Proba	tion Activity Coun	•	Age Group			
District	County	Cohort	Placed on Probation	Out-of- home Placement	Motions to Revoke	Probation Revoked	Satisfacto- ry Release	Average I Proba	
н			# of Youth	# of Youth	# of Youth	# of Youth	# of Youth	# of Youth	Months
		14-15	2	0	2	0	4	1	8
	D 1.	16	0	0	0	0	0	3	9
	Perkins	17	2	0	0	0	1	0	0
		18	0	0	0	0	0	2	16
ned		10 & under	1	1	1	0	0	0	0
ntin		11-13	8	6	6	1	8	3	6
D11 Continued	D 1 147:11	14-15	16	5	5	0	12	11	12
D11	Red Willow	16	10	2	5	0	7	10	7
		17	7	1	2	0	1	7	12
		18	0	0	0	0	0	6	13
	TI	14-15	0	0	0	0	1	1	5
	Thomas	16	0	0	0	0	1	1	5

			Juvenile Pr	obation Acti Cou	•	by Gender			
District	County	Cohort	Placed on Probation	Out-of- home Placement	Motions to Revoke	Probation Revoked	Satisfacto- ry Release	Average I Proba	
I			# of Youth	# of Youth	# of Youth	# of Youth	# of Youth	# of Youth	Months
	Chase	Female	1	0	0	0	0	0	0
	Cliase	Male	5	0	0	0	3	3	7
	Dawson	Female	33	6	14	1	29	34	8
	Dawson	Male	74	22	34	1	63	77	8
	Dundy	Female	1	0	0	0	0	0	0
	Frontier	Male	3	2	0	0	1	2	5
	<b>F</b>	Female	3	2	2	0	4	5	6
	Furnas	Male	5	5	3	0	2	4	15
		Female	0	0	0	0	2	2	3
	Gosper	Male	1	0	1	0	2	1	5
	Hitchcock	Female	1	1	1	1	0	1	5
=	17 :1	Female	3	1	1	0	7	7	7
D11	Keith	Male	8	3	3	0	9	11	9
	T · 1	Female	44	18	13	1	30	41	9
	Lincoln	Male	76	23	24	1	49	74	11
	т	Female	0	0	0	0	1	1	17
	Logan	Male	0	0	0	0	1	1	10
	McPherson	Male	0	0	0	0	3	3	11
	Out of State	Male	0	1	1	0	3	3	20
	Deul 1	Female	2	0	1	0	0	0	0
	Perkins	Male	2	0	1	0	5	6	11
	D 114711	Female	18	6	8	1	13	18	12
	Red Willow	Male	24	9	11	0	15	19	9
	Thomas	Female	0	0	0	0	2	2	5

#### Juvenile Probation Activity - Youth by Race County Out-of-Placed on Motions Probation Satisfacto-Average Length of District home Probation\* Probation to Revoke Revoked ry Release Cohort County Placement # of Youth Months White Chase Other Asian/P. I. Black Dawson White Other White Dundy White Frontier White Furnas Other White Gosper Other White Hitchcock Am. Indian Black Keith White Other D11 Am. Indian Asian/P. I. Lincoln Black White Other White Logan Black McPherson White Black White Out of State Other White Perkins Other Black White Red Willow Other White Thomas

		Juven	ile Probatio	n Activity - County	Youth by E	thnicity			
District	County	Cohort	Placed on Probation	Out-of- home Placement	Motions to Revoke	Probation Revoked	Satisfactory Release	Average L Probat	
Ι			# of Youth	# of Youth	# of Youth	# of Youth	# of Youth	# of Youth	Months
	Chase	Hispanic Origin	5	0	0	0	1	1	6
	Chase	Non-Hispanic	1	0	0	0	2	2	7
	Dawson	Hispanic Origin	74	16	34	1	59	74	8
	Dawson	Non-Hispanic	33	12	14	1	33	37	8
	Dundy	Non-Hispanic	1	0	0	0	0	0	0
	Frontier	Non-Hispanic	3	2	0	0	1	2	5
	Furnas	Hispanic Origin	1	0	0	0	0	0	0
	Furnas	Non-Hispanic	7	7	5	0	6	9	10
	Gosper	Hispanic Origin	1	0	1	0	3	2	3
		Non-Hispanic	0	0	0	0	1	1	5
	Hitchcock	Non-Hispanic	1	1	1	1	0	1	5
D11	17 - :4h	Hispanic Origin	3	1	0	0	5	5	7
D	Keith	Non-Hispanic	8	3	4	0	11	13	8
	Lincoln	Hispanic Origin	22	7	12	0	11	21	10
	Lincoln	Non-Hispanic	98	34	25	2	68	94	10
	Logan	Non-Hispanic	0	0	0	0	2	2	14
	McPherson	Non-Hispanic	0	0	0	0	3	3	11
	Oret of State	Hispanic Origin	0	0	0	0	1	1	11
	Out of State	Non-Hispanic	0	1	1	0	2	2	24
	Perkins	Hispanic Origin	1	0	0	0	0	0	0
	Perkins	Non-Hispanic	3	0	2	0	5	6	11
	Red Willow	Hispanic Origin	3	1	2	0	4	6	11
	Ked willow	Non-Hispanic	39	14	17	1	24	31	10
	Thomas	Non-Hispanic	0	0	0	0	2	2	5

#### Part (e) Juveniles With Access to Counsel

*Nebraska Revised Statute 24-1007 (e) juveniles with and without access to counsel in juvenile and adult court, both appointed and retained.* 

The Juveniles with Access to Counsel table displays the percent of juveniles represented by an attorney in criminal cases from county court and district court and juvenile cases from county court and separate juvenile court. Data includes new cases filed and cases transfered from one county to another during calendar year 2015. Cases filed in 2015 may not have reached the sentencing/adjudication stage of proceedings.

				Juveniles W	Vith Access District	to Counsel				
				Criminal C	Court Cases			Juvenile C	Court Cases	
District	Demo- graphic	Cohort	Total Criminal Court Cases	# Without Counsel	# With Counsel	% With Counsel	Total Juvenile Court Cases	# Without Counsel	# With Counsel	% With Counsel
		10 & under	1	1	0	0%	8	3	5	63%
		11-13	12	12	0	0%	71	39	32	45%
	Age Group	14-15	45	43	2	4%	192	110	82	43%
		16	68	59	9	13%	140	89	51	36%
		17	130	84	46	35%	131	77	54	41%
		Female	90	74	16	18%	162	109	53	33%
	Gender	Male	159	121	38	24%	365	199	166	45%
D11		Unknown	7	4	3	43%	15	10	5	33%
		Am. Indian	0	0	0	0%	3	0	3	100%
		Asian/P. I.	1	0	1	100%	0	0	0	0%
		Black	7	5	2	29%	10	7	3	30%
	Race/ Ethnicity	Hispanic	33	27	6	18%	46	19	27	59%
	Etimetry	White	175	138	37	21%	267	142	125	47%
		Other	1	0	1	100%	0	0	0	0%
		Unknown	39	29	10	26%	216	150	66	31%
	District Tot	al	256	199	57	22%	542	318	224	41%

			Juvennes	s With Acces	County	a by Age GI	oup			
				Criminal C	Court Cases			Juvenile Co	urt Cases	
District	County	Cohort	Total Cases	# Without Counsel	# With Counsel	% With Counsel	Total Cases	# Without Counsel	# With Counsel	% With Counse
		14-15	0	0	0	0%	10	7	3	30%
	Chase	16	2	2	0	0%	5	4	1	20%
		17	6	4	2	33%	3	1	2	67%
		10 & under	0	0	0	0%	2	2	0	0%
		11-13	5	5	0	0%	27	21	6	22%
	Dawson	14-15	17	16	1	6%	62	42	20	32%
		16	22	20	2	9%	51	34	17	33%
		17	11	7	4	36%	65	49	16	25%
	D 1	16	1	1	0	0%	0	0	0	0%
	Dundy	17	0	0	0	0%	2	0	2	100%
		14-15	4	4	0	0%	2	1	1	50%
	Frontier	16	2	1	1	50%	3	2	1	33%
		17	3	3	0	0%	0	0	0	0%
		11-13	0	0	0	0%	3	2	1	33%
DU	P	14-15	0	0	0	0%	7	5	2	29%
D11	Furnas	16	0	0	0	0%	1	1	0	0%
		17	6	3	3	50%	3	2	1	33%
		10 & under	0	0	0	0%	2	0	2	100%
	0	14-15	0	0	0	0%	3	3	0	0%
	Gosper	16	1	1	0	0%	0	0	0	0%
		17	3	3	0	0%	0	0	0	0%
		11-13	0	0	0	0%	2	1	1	50%
	Hayes	17	2	2	0	0%	0	0	0	0%
	TT: 1 1	14-15	0	0	0	0%	1	1	0	0%
	Hitchcock	16	1	0	1	100%	0	0	0	0%
		10 & under	0	0	0	0%	1	0	1	100%
		11-13	0	0	0	0%	4	2	2	50%
	Keith	14-15	1	1	0	0%	12	7	5	42%
		16	4	4	0	0%	3	2	1	33%
		17	5	3	2	40%	11	5	6	55%

			Juveniles	With Acces	ss to Counse County	el by Age Gi	roup			
				Criminal (	Court Cases			Juvenile Co	urt Cases	
District	County	Cohort	Total Cases	# Without Counsel	# With Counsel	% With Counsel	Total Cases	# Without Counsel	# With Counsel	% With Counsel
		10 & under	1	1	0	0%	1	0	1	100%
		11-13	7	7	0	0%	25	6	19	76%
	Lincoln	14-15	22	21	1	5%	73	27	46	63%
		16	29	24	5	17%	55	29	26	47%
		17	88	56	32	36%	25	13	12	48%
	McPher- son	17	0	0	0	0%	1	1	0	0%
D11		14-15	0	0	0	0%	1	0	1	100%
Cont.	Perkins	16	0	0	0	0%	2	1	1	50%
		17	1	1	0	0%	5	1	4	80%
		10 & under	0	0	0	0%	2	1	1	50%
		11-13	0	0	0	0%	10	7	3	30%
	Red Willow	14-15	1	1	0	0%	21	17	4	19%
	w mow	16	6	6	0	0%	20	16	4	20%
		17	5	2	3	60%	16	5	11	69%

			Juvenil	les With Acc	cess to Cour County	isel by Geno	ler			
					Court Cases			Juvenile Co	urt Cases	
District	County	Cohort	Total Cases	# Without Counsel	# With Counsel	% With Counsel	Total Cases	# Without Counsel	# With Counsel	% With Counsel
	01	Female	1	1	0	0%	5	4	1	20%
	Chase	Male	7	5	2	29%	13	8	5	38%
	D	Female	14	12	2	14%	59	46	13	22%
	Dawson	Male	38	34	4	11%	139	94	45	32%
	Dawson	Unknown	3	2	1	33%	9	8	1	11%
-	D 1	Male	1	1	0	0%	0	0	0	0%
	Dundy	Unknown	0	0	0	0%	2	0	2	100%
-	<b>D</b> (1	Female	3	3	0	0%	0	0	0	0%
	Frontier	Male	6	5	1	17%	5	3	2	40%
		Female	4	1	3	75%	5	4	1	20%
	Furnas	Male	2	2	0	0%	9	6	3	33%
-	Gosper	Female	2	2	0	0%	3	2	1	33%
	Gosper	Male	2	2	0	0%	2	1	1	50%
D11		Male	2	2	0	0%	1	1	0	0%
	Hayes	Unknown	0	0	0	0%	1	0	1	100%
-	Hitchcock	Male	1	0	1	100%	1	1	0	0%
-	Keith	Female	4	4	0	0%	8	6	2	25%
-	Keith	Male	6	4	2	33%	23	10	13	57%
-		Female	56	45	11	20%	53	25	28	53%
	Lincoln	Male	87	62	25	29%	124	49	75	60%
		Unknown	4	2	2	50%	2	1	1	50%
-	McPherson	Female	0	0	0	0%	1	1	0	0%
	D 1:	Female	0	0	0	0%	2	1	1	50%
	Perkins	Male	1	1	0	0%	6	1	5	83%
		Female	6	6	0	0%	26	20	6	23%
	Red Willow	Male	6	3	3	50%	42	25	17	40%
		Unknown	0	0	0	0%	1	1	0	0%

				Criminal C	Court Cases			Juvenile Co	urt Cases	
District	County	Cohort	Total Cases	# Without Counsel	# With Counsel	% With Counsel	Total Cases	# Without Counsel	# With Counsel	% With Counse
		Hispanic	0	0	0	0%	10	7	3	30%
	Chase	White	7	6	1	14%	8	5	3	38%
		Unknown	1	0	1	100%	0	0	0	0%
		Black	3	3	0	0%	0	0	0	0%
	D	Hispanic	26	24	2	8%	8	5	3	38%
	Dawson	White	5	3	2	40%	2	2	0	0%
		Unknown	21	18	3	14%	197	141	56	28%
	1	Hispanic	0	0	0	0%	1	0	1	100%
	Dundy	White	1	1	0	0%	1	0	1	100%
		White	5	4	1	20%	4	3	1	25%
	Frontier	Unknown	4	4	0	0%	1	0	1	100%
		Hispanic	0	0	0	0%	2	0	2	100%
	Furnas	White	5	2	3	60%	12	10	2	17%
		Unknown	1	1	0	0%	0	0	0	0%
		Hispanic	0	0	0	0%	2	1	1	50%
	Gosper	White	4	4	0	0%	3	2	1	33%
	Hayes	White	1	1	0	0%	0	0	0	0%
		Unknown	1	1	0	0%	2	1	1	50%
D11	Hitchcock	Unknown	1	0	1	100%	1	1	0	0%
		Black	1	1	0	0%	0	0	0	0%
		Hispanic	0	0	0	0%	1	0	1	100%
	Keith	White	9	7	2	22%	23	14	9	39%
		Unknown	0	0	0	0%	7	2	5	71%
		Am. Indian	0	0	0	0%	3	0	3	100%
		Asian/P. I.	1	0	1	100%	0	0	0	0%
		Black	3	1	2	67%	8	5	3	38%
	Lincoln	Hispanic	7	3	4	57%	20	6	14	70%
	Lincom	White	128	102	26	20%	146	64	82	56%
		Other	120	0	1	100%	0	0	0	0%
		Unknown	7	3	4	57%	2	0		100%
	McPherson	Unknown	0	0	0	0%	1	1	2	0%
	MCPherson	White	1	1	0	0%	7		6	
	Perkins	Unknown	0	0	0	0%		1	0	86% 0%
							1			
		Black	0	0	0	0%	2	2	0	0%
	Red Willow	Hispanic	0	0	0	0%	2	0	2	100%
		White Unknown	9	7 2	2	22% 33%	61	41 3	20 1	33% 25%

#### Part (a) Adjudication of Juvenile Petitions - District 12

Nebraska Revised Statute 24-1007 (a) Juveniles prosecuted in juvenile court under subdivision (1), (2), (3), or (4) of section 43-247, including the total number of filings and adjudications.

The Juvenile Petitions and Adjudications tables report the number of new juvenile cases and corresponding percent of adjudications by case type and demographic for cases filed in 2015. The data consists of both county court and separate juvenile court cases. Cases with multiple charges, pleas or findings are counted once per case. Supplemental petitions are not included in this data set. Cases filed in November or December of 2015 may not have reached the adjudication stage of proceedings.

			Numl	ber of Juv	venile Ca	ases and Distri	Adjudica .ct	ation by	Case Typ	be .			
	Demo-	Tr	affic Offer	nse	St	atus Offer	ıse	М	isdemear	or		Felony	
District	graphic	# Cases	# Admit	% Admit	# Cases	# Admit	% Admit	# Cases	# Admit	% Admit	# Cases	# Admit	% Admit
	10 & under	0	0	0%	7	4	57%	2	0	0%	2	2	100%
	11-13	0	0	0%	24	15	63%	45	34	76%	6	2	33%
	14-15	8	7	88%	15	13	87%	95	71	75%	12	8	67%
	16	2	1	50%	14	7	50%	75	55	73%	6	2	33%
	17	2	1	50%	19	16	84%	71	55	77%	8	7	88%
	Female	0	0	0%	32	24	75%	98	75	77%	5	3	60%
D12	Male	12	9	75%	38	28	74%	178	131	74%	27	16	59%
D12	Unknown	0	0	0%	9	3	33%	12	9	75%	2	2	100%
	Am. Indian	0	0	0%	3	3	100%	28	16	57%	1	1	100%
	Black	0	0	0%	1	1	100%	1	0	0%	0	0	0%
	Hispanic	3	3	100%	9	9	100%	49	35	71%	7	5	71%
	White	6	5	83%	14	13	93%	140	117	84%	14	9	64%
	Other	0	0	0%	2	2	100%	0	0	0%	1	1	100%
	Unknown	3	1	33%	50	27	54%	70	47	67%	11	5	45%
Dist	rict Total	12	9	75%	79	55	70%	288	215	75%	34	21	62%

			Juven	ile Case	s and Ao		ion by C ounty	Case Typ	e and A	ge Grou	p			
ict		Age	Tra	affic Offe	nse	Sta	tus Offer	nse	Mi	isdemear	nor		Felony	
District	County	Group	# Cases	# Admit	% Admit	# Cases	# Admit	% Admit	# Cases	# Admit	% Admit	# Cases	# Admit	% Admit
	Banner	14-15	0	0	0%	0	0	0%	1	0	0%	0	0	0%
		10 & under	0	0	0%	3	0	0%	0	0	0%	0	0	0%
	<b>D D</b> (4	11-13	0	0	0%	6	0	0%	5	3	60%	0	0	0%
	Box Butte	14-15	0	0	0%	0	0	0%	7	6	86%	1	1	100%
		16	0	0	0%	2	0	0%	6	3	50%	0	0	0%
		17	0	0	0%	1	0	0%	5	4	80%	1	1	100%
		11-13	0	0	0%	0	0	0%	1	1	100%	2	1	50%
		14-15	1	0	0%	1	0	0%	5	0	0%	0	0	0%
	Cheyenne	16	0	0	0%	2	1	50%	9	2	22%	0	0	0%
		17	1	0	0%	0	0	0%	10	8	80%	1	1	100%
		10 & under	0	0	0%	3	3	100%	0	0	0%	1	1	100%
		11-13	0	0	0%	1	1	100%	3	2	67%	0	0	0%
	Dawes	14-15	0	0	0%	0	0	0%	4	3	75%	2	0	0%
		16	0	0	0%	0	0	0%	10	9	90%	0	0	0%
		17	1	1	100%	0	0	0%	10	8	80%	0	0	0%
	Deuel	16	0	0	0%	0	0	0%	2	0	0%	0	0	0%
		11-13	0	0	0%	0	0	0%	0	0	0%	2	0	0%
D12		14-15	0	0	0%	0	0	0%	3	3	100%	1	1	100%
	Garden	16	0	0	0%	1	1	100%	1	1	100%	0	0	0%
		17	0	0	0%	0	0	0%	1	1	100%	0	0	0%
		10 & under	0	0	0%	0	0	0%	1	0	0%	1	1	100%
		11-13	0	0	0%	0	0	0%	3	2	67%	0	0	0%
	Kimball	14-15	0	0	0%	0	0	0%	2	2	100%	0	0	0%
		16	0	0	0%	0	0	0%	2	2	100%	0	0	0%
		17	0	0	0%	0	0	0%	6	6	100%	1	1	100%
		11-13	0	0	0%	0	0	0%	5	5	100%	1	1	100%
		14-15	0	0	0%	0	0	0%	5	5	100%	0	0	0%
	Morrill	16	0	0	0%	0	0	0%	2	2	100%	0	0	0%
		17	0	0	0%	0	0	0%	2	2	100%	0	0	0%
		10 & under	0	0	0%	1	1	100%	1	0	0%	0	0	0%
		11-13	0	0	0%	17	14	82%	23	17	74%	1	0	0%
	Scotts Bluff	14-15	7	7	100%	14	13	93%	62	48	77%	5	5	100%
		16	2	1	50%	9	5	56%	37	32	86%	5	2	40%
		17	0	0	0%	18	16	89%	30	21	70%	5	4	80%

			Juven	ile Case	s and Ao	•	ion by C ounty	Case Typ	e and A	ge Grou	p			
t		A	Tra	affic Offe	nse	Sta	tus Offei	nse	M	isdemear	nor		Felony	
District	County	Age Group	#	#	%	#	#	%	#	#	%	#	#	%
Д		-	Cases	Admit	Admit	Cases	Admit	Admit	Cases	Admit	Admit	Cases	Admit	Admit
		11-13	0	0	0%	0	0	0%	5	4	80%	0	0	0%
ont.	Charidan	14-15	0	0	0%	0	0	0%	6	4	67%	3	1	33%
	DI2 Control of Control	16	0	0	0%	0	0	0%	6	4	67%	1	0	0%
-		17	0	0	0%	0	0	0%	6	4	67%	0	0	0%
	Sioux	17	0	0	0%	0	0	0%	1	1	100%	0	0	0%

			Juv	enile Ca	ises and		cation by county	v Case T	ype and	Gender				
ct			Tra	affic Offer	nse		itus Offer	ıse	M	isdemear	nor		Felony	
District	County	Gender	#	#	%	#	#	%	#	#	%	#	#	%
D			Cases	Admit	Admit	Cases	Admit	Admit	Cases	Admit	Admit	Cases	Admit	Admit
	Banner	Male	0	0	0%	0	0	0%	1	0	0%	0	0	0%
		Female	0	0	0%	1	0	0%	10	8	80%	0	0	0%
	Box Butte	Male	0	0	0%	5	0	0%	8	5	63%	2	2	100%
		Unknown	0	0	0%	6	0	0%	5	3	60%	0	0	0%
	Chey-	Female	0	0	0%	0	0	0%	11	5	45%	0	0	0%
	enne	Male	2	0	0%	3	1	33%	14	6	43%	2	1	50%
		Unknown	0	0	0%	0	0	0%	0	0	0%	1	1	100%
		Female	0	0	0%	2	2	100%	4	3	75%	0	0	0%
	Dawes	Male	1	1	100%	1	1	100%	23	19	83%	3	1	33%
		Unknown	0	0	0%	1	1	100%	0	0	0%	0	0	0%
	Deuel	Female	0	0	0%	0	0	0%	1	0	0%	0	0	0%
	Deuei	Male	0	0	0%	0	0	0%	1	0	0%	0	0	0%
D12	Garden	Female	0	0	0%	0	0	0%	1	1	100%	0	0	0%
	Garden	Male	0	0	0%	1	1	100%	4	4	100%	3	1	33%
	Kimball	Female	0	0	0%	0	0	0%	4	4	100%	1	1	100%
	KIIIDali	Male	0	0	0%	0	0	0%	10	8	80%	1	1	100%
		Female	0	0	0%	0	0	0%	5	5	100%	0	0	0%
	Morrill	Male	0	0	0%	0	0	0%	9	9	100%	0	0	0%
		Unknown	0	0	0%	0	0	0%	0	0	0%	1	1	100%
	2	Female	0	0	0%	29	22	76%	48	39	81%	3	2	67%
	Scotts Bluff	Male	9	8	89%	28	25	89%	98	73	74%	13	9	69%
	Diuli	Unknown	0	0	0%	2	2	100%	7	6	86%	0	0	0%
	Ch	Female	0	0	0%	0	0	0%	13	9	69%	1	0	0%
	Sheridan	Male	0	0	0%	0	0	0%	10	7	70%	3	1	33%
	Sioux	Female	0	0	0%	0	0	0%	1	1	100%	0	0	0%

	Juvenile Cases and Adjudication by Case Type and Race/Ethnicity County													
ct			Tra	affic Offe	nse		itus Offei	nse	Mi	isdemear	nor		Felony	
District	County	Race	#	#	%	#	#	%	#	#	%	#	#	%
Ď			Cases	Admit	Admit	Cases	Admit	Admit	Cases	Admit	Admit	Cases	Admit	Admit
	Banner	Unknown	0	0	0%	0	0	0%	1	0	0%	0	0	0%
		Am. Indian	0	0	0%	0	0	0%	3	2	67%	0	0	0%
	Box Butte	Hispanic	0	0	0%	0	0	0%	2	1	50%	0	0	0%
		White	0	0	0%	0	0	0%	9	8	89%	2	2	100%
		Unknown	0	0	0%	12	0	0%	9	5	56%	0	0	0%
		Hispanic	0	0	0%	0	0	0%	0	0	0%	1	1	100%
	Cheyenne	White	1	0	0%	1	0	0%	19	11	58%	1	1	100%
		Unknown	1	0	0%	2	1	50%	6	0	0%	1	0	0%
		Am. Indian	0	0	0%	2	2	100%	8	5	63%	0	0	0%
	Dawes	Hispanic	0	0	0%	1	1	100%	1	1	100%	0	0	0%
		White	1	1	100%	1	1	100%	17	15	88%	2	1	50%
		Unknown	0	0	0%	0	0	0%	1	1	100%	1	0	0%
		Hispanic	0	0	0%	0	0	0%	1	0	0%	0	0	0%
	Deuel	Unknown	0	0	0%	0	0	0%	1	0	0%	0	0	0%
	Garden	White	0	0	0%	1	1	100%	4	4	100%	3	1	33%
D12		Unknown	0	0	0%	0	0	0%	1	1	100%	0	0	0%
D12		Hispanic	0	0	0%	0	0	0%	3	2	67%	1	1	100%
	Kimball	White	0	0	0%	0	0	0%	10	10	100%	1	1	100%
		Unknown	0	0	0%	0	0	0%	1	0	0%	0	0	0%
		Hispanic	0	0	0%	0	0	0%	2	2	100%	0	0	0%
	Morrill	White	0	0	0%	0	0	0%	10	10	100%	1	1	100%
		Unknown	0	0	0%	0	0	0%	2	2	100%	0	0	0%
		Am. Indian	0	0	0%	1	1	100%	6	2	33%	1	1	100%
		Black	0	0	0%	1	1	100%	1	0	0%	0	0	0%
	Scotts Bluff	Hispanic	3	3	100%	8	8	100%	40	29	73%	5	3	60%
		White	4	4	100%	11	11	100%	60	50	83%	2	2	100%
		Other	0	0	0%	2	2	100%	0	0	0%	1	1	100%
		Unknown	2	1	50%	36	26	72%	46	37	80%	7	4	57%
		Am. Indian	0	0	0%	0	0	0%	11	7	64%	0	0	0%
	Sheridan	White	0	0	0%	0	0	0%	10	8	80%	2	0	0%
		Unknown	0	0	0%	0	0	0%	2	1	50%	2	1	50%
	Sioux	White	0	0	0%	0	0	0%	1	1	100%	0	0	0%

## Part (b) Juveniles Prosecuted in Adult Criminal Court - Case Type

Nebraska Revised Statute 24-1007 (b) Juveniles prosecuted in adult criminal court for felonies, misdemeanors, and traffic offenses. The information shall include juveniles sentenced to terms in adult jails and prisons and juveniles placed on adult probation.

Juveniles Prosecuted in Adult Criminal Court tables consist of criminal and traffic cases in county court and criminal cases in district court that reached the point of sentencing in 2015. Cases with multiple charges are counted once per case and reported as the most severe offense. Cases for juveniles ages 13 and below must be filed and stay in juvenile court; however, judges have the authority to allow these cases in criminal court. Therefore, only juveniles ages 14 through 17 at the time of the offense appear in adult criminal court data, with rare exceptions.

	Juveniles Prosecuted in Adult Criminal Court by Case Type District											
			All Cases		Т	raffic	Misdemeanor		Felony			
District	Demographic	Cohort	#	% of Total*	#	% of Cohort	#	% of Cohort	#	% of Cohort		
		14-15	1	3%	0	0%	0	0%	1	10%		
	Age Group	16	7	24%	0	0%	4	21%	3	30%		
		17	21	72%	0	0%	15	79%	6	60%		
	Gender	Female	3	11%	0	0%	3	17%	0	0%		
D12		Male	24	89%	0	0%	15	83%	9	100%		
DIZ		Unknown	2		0		1		1			
		Am. Indian	6	24%	0	0%	3	18%	3	38%		
	Deee/Ethrisity	Hispanic	9	36%	0	0%	7	41%	2	25%		
	Race/Ethnicity	White	10	40%	0	0%	7	41%	3	38%		
		Unknown	4				2		2			
District 7	otal	29		0		19		10				

\*Percent of total cases is calculated using the valid percent within the demographic (does not include cases with unknown gender or unknown race/ethnicity).

	Juveniles Prosecuted in Adult Criminal Court by Case Type and Age Group County										
rict	County	<u> </u>	All Cases	Traffic	Misdemeanor	Felony					
District		Cohort	# Cases	# Cases	# Cases	# Cases					
	Box Butte	17	2	0	2	0					
	Dawes	17	1	0	1	0					
	Morrill	16	1	0	1	0					
D12		14-15	1	0	0	1					
	Scotts Bluff	16	4	0	1	3					
		17	18	0	12	6					
	Sheridan	16	2	0	2	0					

	Juveniles Prosecuted in Adult Criminal Court by Case Type and Gender County										
rict	County		All Cases	Traffic	Misdemeanor	Felony					
District		Cohort	# Cases	# Cases	# Cases	# Cases					
	Dox Dutto	Male	1	0	1	0					
	Box Butte	Unknown	1	0	1	0					
	Dawes	Male	1	0	1	0					
	Morrill	Male	1	0	1	0					
D12		Female	2	0	2	0					
	Scotts Bluff	Male	20	0	11	9					
		Unknown	1	0	0	1					
	01 1	Female	1	0	1	0					
	Sheridan	Male	1	0	1	0					

	Juveniles Prosecuted in Adult Criminal Court by Case Type and Race/Ethnicity County										
rict			All Cases	Traffic	Misdemeanor	Felony					
District	County	Cohort	# Cases	# Cases	# Cases	# Cases					
	Box Butte	Indian	1	0	1	0					
		Hispanic	1	0	1	0					
	Dawes	White	1	0	1	0					
	Morrill	White	1	0	1	0					
D12		Indian	4	0	1	3					
D12	Scotts Bluff	Hispanic	8	0	6	2					
	Scous Bluii	White	7	0	4	3					
		Unknown	4	0	2	2					
	Sharidan	Indian	1	0	1	0					
	Sheridan	White	1	0	1	0					

#### Part (b) Juveniles Prosecuted in Adult Criminal Court - Sentence

Nebraska Revised Statute 24-1007 (b) Juveniles prosecuted in adult criminal court for felonies, misdemeanors, and traffic offenses. The information shall include juveniles sentenced to terms in adult jails and prisons and juveniles placed on adult probation.

Juveniles Prosecuted in Adult Criminal Court tables include criminal and traffic cases in county court and criminal cases in district court that reached the point of sentencing in 2015. If multiple sentencing types occur within a case (ex. probation/jail), all sentencing types are included.

		Juve	niles Pros	secuted in Adult by Sentence District	Crimir	al Court				
			A	all Cases	Pro	bation	Jail		Prison	
District	Demographic	Cohort	#	% of Total*	#	% of Cohort	#	% of Cohort	#	% of Cohort
		14-15	1	3%	0	0%	0	0%	1	100%
	Age Group	16	7	22%	3	43%	2	29%	2	29%
		17	24	75%	9	38%	15	63%	0	0%
	Gender	Female	3	10%	1	33%	2	67%	0	0%
D12		Male	26	90%	9	35%	14	54%	3	12%
		Unknown	3		2	67%	1	33%	0	0%
		Am. Indian	7	26%	2	29%	4	57%	1	14%
	Deco/Ethreisiter	Hispanic	9	33%	2	22%	6	67%	1	11%
	Race/Ethnicity	White	11	41%	5	45%	5	45%	1	9%
		Unknown	5		3	60%	2	40%	0	0%
District 7	Total		32	100%	12	38%	17	53%	3	9%

\*Percent of total cases is calculated using the valid percent within demographic (does not include cases with unknown gender or unknown race/ethnicity).

	Juveniles Prosecuted in Adult Criminal Court by Sentence and Age Group County										
District	County	Cohort	All Cases	All Cases Probation		Prison					
District	County	Conort	# Cases	# Cases	# Cases	# Cases					
	Box Butte	17	2	2	0	0					
	Dawes	17	1	0	1	0					
	Morrill	16	1	1	0	0					
D12		14-15	1	0	0	1					
	Scotts Bluff	16	4	1	1	2					
		17	21	7	14	0					
	Sheridan	16	2	1	1	0					

	Juveniles Prosecuted in Adult Criminal Court by Sentence and Gender County											
District	Country	Cohort	All Cases	Probation	Jail	Prison						
District	County	Colloit	# Cases	# Cases	# Cases	# Cases						
	Box Butte	Male	1	1	0	0						
		Unknown	1	1	0	0						
	Dawes	Male	1	0	1	0						
	Morrill	Male	1	1	0	0						
D12		Female	2	0	2	0						
	Scotts Bluff	Male	22	7	12	3						
		Unknown	2	1	1	0						
	01 1	Female	1	1	0	0						
	Sheridan	Male	1	0	1	0						

	Juveniles Prosecuted in Adult Criminal Court by Sentence and Race/Ethnicity County											
District	County	Cohort	All Cases	Probation	Jail	Prison						
District	County	Conort	# Cases	# Cases	# Cases	# Cases						
	Deer Deette	Am. Indian	1	1	0	0						
	Box Butte	Hispanic	1	1	0	0						
	Dawes	White	1	0	1	0						
	Morrill	White	1	1	0	0						
D12		Am. Indian	5	1	3	1						
D12	C 44 - D1 4	Hispanic	8	1	6	1						
	Scotts Bluff	White	8	3	4	1						
		Unknown	5	3	2	0						
	Sheridan	Am. Indian	1	0	1	0						
		White	1	1	0	0						

248

#### Part (c) Motions to Transfer Courts and Transfers

Nebraska Revised Statute 24-1007 (c) The number of motions to transfer and the number of cases transferred to adult court from juvenile court and from adult criminal court to juvenile court.

The data for Motions to Transfer Cases and Cases Transferred consists of county court and district court adult criminal cases and county court and separate juvenile court juvenile cases within the same county. Motions to transfer cases and cases transferred that were entered in 2015 were included in the file. Cases may have been filed previously and transferred in 2015. There can be multiple motions to transfer a case and all are reported; transfers occur once per case.

			Motio	ns to Transfe D	er Courts a istrict	nd Transfers				
	Demographic Cohort		Juvenile Court to Adult Court				Adult Court to Juvenile Court			
District	Demographic	Cohort	Motion to	o Transfer	Tran	sferred	Motion t	o Transfer	Trans	sferred
			#	%	#	%	#	%	#	%
		14-15	1	33%	0	0%	1	17%	7	18%
	Age Group	16	0	0%	0	0%	2	33%	14	37%
		17	2	67%	1	100%	3	50%	17	45%
	Gender	Female	1	33%	0	0%	1	17%	9	29%
D12		Male	2	67%	1	100%	5	83%	22	71%
D12		Unknown	0		0		0		7	
		Am. Indian	1	50%	0	0%	0	0%	3	11%
	D (D(1 ))	Hispanic	0	0%	0	0%	2	33%	5	18%
	Race/Ethnicity	White	1	50%	0	0%	4	67%	20	71%
		Unknown	1		1		0		10	
	District Total     3     100%     1     100%     6     100%     38     100%									

	Motions to Transfer Courts and Transfers by Age Group County										
District Constant Collector Juvenile Court to Adult Court to Juvenile											
District	County	Cohort	Motion to Transfer	Transferred	Motion to Transfer	Transferred					
		14-15	0	0	0	2					
	Box Butte	16	0	0	0	1					
		17	0	0	0	3					
	Cl	14-15	0	0	1	0					
	Cheyenne	17	0	0	0	2					
-	Dawes	17	1	0	0	0					
DIA	Garden	17	0	0	1	1					
D12	Morrill	17	0	0	0	2					
		17	1	1	1	8					
	Scotts Bluff	14-15	0	0	0	5					
		16	0	0	2	10					
-		17	0	0	1	1					
	Sheridan	14-15	1	0	0	0					
		16	0	0	0	3					
			249								

	Motions to Transfer Courts and Transfers by Gender County										
			Juvenile Court	to Adult Court	Adult Court to Juvenile Court						
District	County	Cohort	Motion to Transfer	Transferred	Motion to Transfer	Transferred					
		Unknown	0	0	0	4					
	Box Butte	Male	0	0	0	1					
		Female	0	0	0	1					
	Cheyenne	Male	0	0	1	0					
		Unknown	0	0	0	2					
	Dawes	Male	1	0	0	0					
D12	Garden	Male	0	0	1	1					
	Morrill	Female	0	0	0	2					
		Male	1	1	2	18					
	Scotts Bluff	Female	0	0	1	5					
		Female	1	0	0	1					
	Sheridan	Male	0	0	1	2					
		Unknown	0	0	0	1					

Motions to Transfer Courts and Transfers by Race/Ethnicity									
County									
District	County		Juvenile Court	to Adult Court	Adult Court to Juvenile Court				
		Cohort	Motion to Transfer	Transferred		Transferred			
	Box Butte	White	0	0	0	1			
		Unknown	0	0	0	5			
	Cheyenne	White	White 0		1	2			
	Dawes	Am. Indian	1	0	0	0			
	Garden	White	White 0		1	1			
	Morrill	Unknown	0	0	0	2			
D12	Scotts Bluff	Am. Indian	0	0	0	2			
		Hispanic	0	0	2	5			
		White	0	0	1	15			
		Unknown	1	1	0	1			
	Sheridan	Am. Indian 0		0	0	1			
		White	1	0	1	1			
		Unknown	0	0	0	2			

#### Part (d) Probation - Cases

Nebraska Revised Statute 24-1007 (d) Juveniles placed on juvenile probation, the number of juveniles on probation in out-of-home care, the number of juveniles completing probation, the number of motions to revoke probation and probation revocations, and the average length of time on probation.

Juvenile Probation Activity - <u>Cases</u> tables consist of juvenile probation cases in county court and separate juvenile court that had the following activities during the year: placed on probation, out-of-home placement, motions to revoke, probation revoked, or satisfactory release. Probation cases may have multiple motions to revoke probation and multiple probation revocations. Cases may have been ordered to probation in previous years. All probation types are included.

				Ju	venile Prol	bation Act District	ivity - Case	es				
Dis- trict	Demo- graphic	Cohort	Placed on Probation		Out-of-home Placement		Motions to Revoke		Probation Revoked		Satisfactory Release	
			# of Cases	% of Total*	# of Cases	% of Total*	# of Cases	% of Total*	# of Cases	% of Total*	# of Cases	% of Total*
D12	Age Group	10 & under	8	2%	0	0%	0	0%	0	0%	7	4%
		11-13	74	19%	2	20%	29	27%	0	0%	32	16%
		14-15	147	37%	5	50%	47	43%	0	0%	77	39%
		16	81	21%	1	10%	23	21%	2	25%	41	21%
		17	84	21%	2	20%	10	9%	6	75%	38	19%
	Gender	Female	122	33%	2	20%	32	32%	2	25%	63	34%
		Male	251	67%	8	80%	68	68%	6	75%	123	66%
		Unknown	21		0		9		0		9	
	Race/ Ethicity	Am. Indian	31	11%	3	38%	6	10%	0	0%	11	7%
		Black	2	1%	0	0%	0	0%	0	0%	0	0%
		Hispanic	74	25%	0	0%	28	45%	1	25%	31	18%
		White	179	62%	5	63%	26	42%	3	75%	125	74%
		Other	5	2%	0	0%	2	3%	0	0%	1	1%
		Unknown	103		2		47		4		27	
	District Total			100%	10	100%	109	100%	8	100%	195	100%

\*Percent of total cases is calculated using the valid percent (cases with unknown gender or unknown race/ethnicity are not included).

		Juve	enile Probatior by Age Cou		\$		
District	County	Age Group	Placed on Probation	Out-of-home Placement	Motions to Revoke	Probation Revoked	Satisfactory Release
	Box Butte	11-13	3	0	1	0	4
		14-15	6	1	0	0	10
		16	3	0	0	0	7
		17	5	0	2	0	6
	Cheyenne	11-13	2	0	2	0	1
		14-15	2	0	0	0	5
		16	3	0	0	0	4
		17	10	2	0	0	4
_		10 & under	4	0	0	0	3
		11-13	3	0	1	0	0
	Dawes	14-15	5	1	0	0	6
		16	10	0	1	0	6
		17	10	0	0	0	9
_	Garden	14-15	5	0	0	0	1
		16	2	0	0	0	1
_		17	1	0	0	0	0
	Kimball	10 & under	0	0	0	0	1
		11-13	3	1	0	0	1
		14-15	2	0	1	0	4
D12		16	3	0	1	2	2
		17	8	0	0	0	0
_	Morrill	10 & under	0	0	0	0	1
		11-13	5	0	0	0	4
		14-15	5	0	0	0	8
		16	2	0	0	0	1
		17	2	0	0	0	1
_	Scotts Bluff	10 & under	3	0	0	0	2
		11-13	54	1	25	0	18
		14-15	116	3	46	0	28
		16	53	0	21	0	18
-		17	43	0	8	6	18
	Sheridan	10 & under	1	0	0	0	0
		11-13	4	0	0	0	4
		14-15	5	0	0	0	14
		16	5	1	0	0	2
		17	4	0	0	0	0
		14-15	1	0	0	0	1
	Sioux	17	1	0	0	0	0

		Juve	nile Probation by Ge Cour		S		
District	County	Gender	Placed on Probation	Out-of-home Placement	Motions to Revoke	Probation Revoked	Satisfactory Release
		Female	5	0	0	0	10
	Box Butte	Male	10	1	1	0	15
		Unknown	2	0	2	0	2
		Female	5	0	0	0	4
	Cheyenne	Male	10	2	2	0	9
		Unknown	2	0	0	0	1
-		Female	5	0	0	0	8
	Dawes	Male	26	1	1	0	16
		Unknown	1	0	1	0	0
	Garden	Female	1	0	0	0	0
	Garden	Male	7	0	0	0	2
D12	Kimball	Female	6	0	0	0	2
	KIIIIdali	Male	10	1	2	2	6
		Female	5	0	0	0	4
	Morrill	Male	8	0	0	0	9
		Unknown	1	0	0	0	2
		Female	85	1	32	2	31
	Scotts Bluff	Male	169	3	62	4	50
		Unknown	15	0	6	0	3
		Female	8	1	0	0	3
	Sheridan	Male	11	0	0	0	16
		Unknown	0	0	0	0	1
	Sioux	Female	2	0	0	0	1

		Juve	nile Probation by Race/I Cour		S		
District	County	Gender	Placed on Probation	Out-of-home Placement	Motions to Revoke	Probation Revoked	Satisfactory Release
		Am. Indian	3	0	0	0	4
	Box Butte	Hispanic	2	0	0	0	4
	DOX Dutte	White	9	0	1	0	16
		Unknown	3	1	2	0	3
		Hispanic	2	0	0	0	1
	Cheyenne	White	13	2	2	0	12
		Unknown	2	0	0	0	1
		Am. Indian	7	1	0	0	1
	During	Hispanic	3	0	0	0	3
	Dawes	White	20	0	1	0	20
		Unknown	2	0	1	0	0
	Garden	White	7	0	0	0	2
	Garden	Unknown	1	0	0	0	0
		Hispanic	2	0	0	0	0
	Kimball	White	14	1	2	2	7
D12		Unknown	0	0	0	0	1
		Hispanic	2	0	0	0	2
	Morrill	White	10	0	0	0	11
		Unknown	2	0	0	0	2
		Am. Indian	14	1	6	0	2
		Black	1	0	0	0	0
		Hispanic	63	0	28	1	21
	Scotts Bluff	White	94	2	20	1	42
		Other	5	0	2	0	1
		Unknown	92	1	44	4	18
		Am. Indian	7	1	0	0	4
	Sheridan	White	11	0	0	0	15
		Unknown	1	0	0	0	1
		Black	1	0	0	0	0
	Sioux	White	1	0	0	0	0
		Unknown	0	0	0	0	1

### Part (d) Probation - Youth

Nebraska Revised Statute 24-1007 (d) Juveniles placed on juvenile probation, the number of juveniles on probation in out-of-home care, the number of juveniles completing probation, the number of motions to revoke probation and probation revocations, and the average length of time on probation.

The Juvenile Probation Activity - <u>Youth</u> data is provided from the Office of Probation's case management system, Nebraska Probation Application for Community Safety (NPACS). The table reports the number and percent of youth with various activity during the year. Youth are counted once in each category, regardless of the number of out-of-home placements, motions to revoke, or cases they may have in the court system. Age groups report age at the time of arrest, with the exception of the average length of probation, which reports age at the time of exit from probation.

					Juvenile		on Activ strict	vity - You	ıth					
District	Demo-	Cohort	Placed on Probation		Out-of-home Placement		Motio Rev	ons to oke	Probation Revoked		Satisfactory Release		Average Length of Probation*	
Dist	graphic	Conort	# of Youth	% of Total	# of Youth	% of Total	# of Youth	% of Total	# of Youth	% of Total	# of Youth	% of Total	# of Youth	Months
		10 & under	4	2%	1	1%	1	2%	0	0%	1	1%	1	8
		11-13	31	16%	36	42%	14	30%	0	0%	16	17%	6	8
	Age	14-15	73	37%	32	37%	14	30%	0	0%	36	38%	25	8
	Group	16	42	21%	12	14%	7	15%	1	100%	27	28%	28	12
		17	47	24%	5	6%	10	22%	0	0%	14	15%	41	13
		18	3	2%	0	0%	0	0%	0	0%	2	2%	47	12
	Conton	Female	62	31%	24	28%	12	26%	0	0%	34	35%	50	10
D12	Gender	Male	138	69%	62	72%	34	74%	1	100%	62	65%	98	12
		Am. Indian	23	12%	18	21%	7	15%	0	0%	10	10%	22	15
	Race	Black	1	1%	3	3%	0	0%	0	0%	3	3%	3	17
	Race	White	111	56%	38	44%	22	48%	1	100%	58	60%	78	11
		Other	65	33%	27	31%	17	37%	0	0%	25	26%	45	11
	Ethnisite	Hispanic Origin	68	34%	28	33%	20	43%	0	0%	28	29%	49	11
	Ethnicity	Non-His- panic	132	66%	58	67%	26	57%	1	100%	68	71%	99	12
Dis	trict Totals		200	100%	86	100%	46	100%	1	100%	96	100%	148	12

\*Probation is terminated at 19 years of age. The age group for 18 year olds average length of probation includes 18 and 19 year olds.

Youth Level of Service/Case Management Inventory (YLS/CMI) is an assessment tool used to determine the level of risk and appropriate placement for youth on probation. The following table shows the classification results of youth upon entry and exit from probation.

	Classification based on Youth L Case Management Invent		ice/		
District	Diale Catagory	Initial Cla	ssification	Final Clas	ssification
District	Risk Category	#	%	#	%
	Juvenile Community-Based Intervention (high risk)	55	28%	53	36%
D12	Juvenile Community-Based Resource (low risk)	138	69%	88	59%
	Other*	7	4%	7	5%
Total Youth		200	100%	148	100%

\*No YLS/CMI assessment completed prior to termination of probation due to a brief probation term or successful completion of pre-adjudicated services.

As a part of the Interstate Compact on the Placement of Children (ICPC), Nebraska monitors youth from out of state. These are notated in county tables as "out of state."

		Juv	enile Proba	tion Activity Coun	•	Age Group			
District	County	Cohort	Placed on Probation	Out-of- home Placement	Motions to Revoke	Probation Revoked	Satisfacto- ry Release	Average I Proba	
Ι			# of Youth	# of Youth	# of Youth	# of Youth	# of Youth	# of Youth	Months
		11-13	0	2	0	0	2	1	11
		14-15	4	0	0	0	4	0	0
	Box Butte	16	0	2	0	0	1	3	18
		17	3	1	1	0	1	2	18
		18	0	0	0	0	0	4	18
	-	10 & under	0	1	1	0	0	0	0
		11-13	1	1	1	0	1	0	0
		14-15	3	2	2	0	4	3	18
D12	Cheyenne	16	4	2	1	0	4	4	12
		17	6	1	0	0	2	4	12
		18	2	0	0	0	2	9	12
		10 & Under	1	0	0	0	0	0	0
		11-13	2	2	0	0	0	0	0
	D	14-15	1	0	0	0	1	0	0
	Dawes	16	1	0	0	0	0	0	0
		17	0	0	0	0	1	2	14
		18	0	0	0	0	0	1	11

		Juv	enile Proba	tion Activity Coun	•	Age Group			
District	County	Cohort	Placed on Probation	Out-of- home Placement	Motions to Revoke	Probation Revoked	Satisfacto- ry Release	Average I Proba	
			# of Youth	# of Youth	# of Youth	# of Youth	# of Youth	# of Youth	Months
		16	0	0	0	0	1	0	0
	Deuel	14-15	3	0	0	0	1	1	0
	Deuei	16	3	1	0	0	1	1	19
		17	1	0	0	0	0	1	4
		10 & Under	0	0	0	0	1	1	8
		11-13	3	2	0	0	1	1	6
	Kimball	14-15	2	4	2	0	3	1	3
	Kiinban	16	1	0	1	0	2	2	11
		17	8	0	0	0	0	4	16
		18	1	0	0	0	0	0	0
		11-13	1	0	0	0	1	0	0
	Morrill	14-15	1	1	0	0	1	1	9
	Morrini	16	1	2	0	0	0	0	0
		17	1	0	0	0	0	0	0
ned		11-13	0	2	0	0	0	0	0
D12 Continued	Out of State	14-15	1	0	0	0	0	0	0
2 Co	Out of State	16	3	0	0	0	1	0	0
DI		17	1	0	0	0	0	2	6
		10 & Under	2	0	0	0	0	0	0
		11-13	24	26	13	0	11	4	7
	Scotts Bluff	14-15	56	23	10	0	18	19	7
	Scous bluii	16	28	5	5	1	16	14	11
		17	26	3	9	0	10	26	13
		18	0	0	0	0	0	32	11
		10 & Under	1	0	0	0	0	0	0
		11-13	0	1	0	0	0	0	0
	Sheridan	14-15	1	1	0	0	2	0	0
		16	1	0	0	0	1	3	6
		17	1	0	0	0	0	0	0
		14-15	1	1	0	0	2	0	0
	Sioux	16	0	0	0	0	0	1	24
		18	0	0	0	0	0	1	16

			Juvenile Pr		ivity - Youth	by Gender			
				Cou	inty				
District	County	Cohort	Placed on Probation	Out-of- home Placement	Motions to Revoke	Probation Revoked	Satisfacto- ry Release	Average I Proba	
Π			# of Youth	# of Youth	# of Youth	# of Youth	# of Youth	# of Youth	Months
	Box Butte	Female	0	2	0	0	2	2	17
	box butte	Male	7	3	1	0	6	8	18
	Chavanna	Female	6	0	0	0	5	6	12
	Cheyenne	Male	10	7	5	0	8	14	13
	Duran	Female	0	0	0	0	1	1	19
	Dawes	Male	5	2	0	0	1	2	10
	Deuel	Female	0	0	0	0	1	0	0
	Conton	Female	1	0	0	0	0	0	0
	Garden	Male	6	1	0	0	2	3	8
D12	Kimball	Female	5	1	0	0	2	2	8
D	Kimbali	Male	10	5	3	0	5	7	13
	N 6 - 11	Female	1	2	0	0	0	0	0
	Morrill	Male	3	1	0	0	2	1	9
	Out of State	Female	0	1	0	0	1	1	9
	Out of State	Male	5	1	0	0	0	1	2
		Female	48	16	12	0	18	34	9
	Scotts Bluff	Male	88	41	25	1	37	61	12
	Ch' 1	Female	0	1	0	0	2	2	7
	Sheridan	Male	4	1	0	0	1	1	5
	Sioux	Female	1	1	0	0	2	2	20

		J	uvenile Prot	oation Activ County		by Race			
District	County	Cohort	Placed on Probation	Out-of- home Placement	Motions to Revoke	Probation Revoked	Satisfacto- ry Release	Average I Proba	
			# of Youth	# of Youth	# of Youth	# of Youth	# of Youth	# of Youth	Months
	Box Butte	Am. Indian	2	2	0	0	1	2	20
	DOX Dutte	White	5	3	1	0	7	8	17
		Black	0	0	0	0	0	1	11
	Cheyenne	White	14	6	4	0	11	16	12
		Other	2	1	1	0	2	3	20
		Am. Indian	2	1	0	0	0	0	0
	Dawes	Black	0	1	0	0	0	0	0
		White	3	0	0	0	2	3	13
	Deuel	Black	0	0	0	0	1	0	0
	Garden	Am. Indian	1	0	0	0	1	1	4
	Galuell	White	6	1	0	0	1	2	10
		Am. Indian	0	1	0	0	1	1	15
D12	Kimball	White	13	5	3	0	6	8	11
		Other	2	0	0	0	0	0	0
	Morrill	White	3	1	0	0	2	1	9
	WIOITIII	Other	1	2	0	0	0	0	0
	Out of State	White	5	1	0	0	1	2	6
	Out of State	Other	0	1	0	0	0	0	0
		Am. Indian	16	13	7	0	7	18	15
	Scotts Bluff	White	60	21	14	1	25	35	10
		Other	60	23	16	0	23	42	10
		Am. Indian	2	1	0	0	0	0	0
	Sheridan	Black	0	1	0	0	0	0	0
		White	2	0	0	0	3	3	6
	Sioux	Black	1	1	0	0	2	2	20

		Juven	ile Probatio	n Activity - County	Youth by E	thnicity			
District	County	Cohort	Placed on Probation	Out-of- home Placement	Motions to Revoke	Probation Revoked	Satisfactory Release	Average L Probat	•
П			# of Youth	# of Youth	# of Youth	# of Youth	# of Youth	# of Youth	Months
	Box Butte	Non-Hispanic	7	5	1	0	8	10	18
	Cheyenne	Hispanic Origin	3	1	1	0	3	4	19
	Cheyenne	Non-Hispanic	13	6	4	0	10	16	11
	Dawes	Non-Hispanic	5	2	0	0	2	3	13
	Deuel	Non-Hispanic	0	0	0	0	1	0	0
	Garden	Hispanic Origin	1	0	0	0	0	1	0
	Garden	Non-Hispanic	6	1	0	0	2	2	12
	Kimball	Hispanic Origin	3	0	0	0	0	0	0
D12	Kiilloali	Non-Hispanic	12	6	3	0	7	9	12
	Morrill	Hispanic Origin	0	2	0	0	1	0	0
	MOTIN	Non-Hispanic	4	1	0	0	1	1	9
	Out of State	Hispanic Origin	1	1	0	0	0	0	0
	Out of State	Non-Hispanic	4	1	0	0	1	2	6
	Scotts Bluff	Hispanic Origin	60	24	19	0	24	44	10
	Scous Diuli	Non-Hispanic	76	33	18	1	31	51	11
	Sheridan	Non-Hispanic	4	2	0	0	3	3	6
	Sioux	Non-Hispanic	1	1	0	0	2	2	20

### Part (e) Juveniles With Access to Counsel

# *Nebraska Revised Statute 24-1007 (e) juveniles with and without access to counsel in juvenile and adult court, both appointed and retained.*

The Juveniles with Access to Counsel table displays the percent of juveniles represented by an attorney in criminal cases from county court and district court and juvenile cases from county court and separate juvenile court. Data includes new cases filed and cases transfered from one county to another during calendar year 2015. Cases filed in 2015 may not have reached the sentencing/adjudication stage of proceedings.

				Juveniles W	/ith Access District	to Counsel	-				
				Criminal C	Court Cases		Juvenile Court Cases				
District	Demo- graphic	Cohort	Total Criminal Court Cases	# Without Counsel	# With Counsel	% With Counsel	Total Juvenile Court Cases	# Without Counsel	# With Counsel	% With Counsel	
		10 & under	0	0	0	0%	17	10	7	41%	
		11-13	0	0	0	0%	92	59	33	36%	
	Age Group	14-15	16	12	4	25%	162	91	71	44%	
		16	43	27	16	37%	118	62	56	47%	
		17	125	78	47	38%	116	60	56	48%	
		Female	51	38	13	25%	161	98	63	39%	
	Gender	Male	121	71	50	41%	317	168	149	47%	
D12		Unknown	12	8	4	33%	27	16	11	41%	
		Am. Indian	9	4	5	56%	44	26	18	41%	
		Asian/P. I.	0	0	0	0%	1	0	1	100%	
		Black	0	0	0	0%	3	1	2	67%	
	Race/ Ethnicity	Hispanic	34	23	11	32%	74	48	26	35%	
		White	93	57	36	39%	207	101	106	51%	
		Other	0	0	0	0%	3	2	1	33%	
		Unknown	48	33	15	31%	173	104	69	40%	
District 7	Total		184	117	67	36%	505	282	223	44%	

			Juveniles		ss to Counse County	el by Age Gi	roup			
				Criminal (	Court Cases			Juvenile Co	urt Cases	
District	County	Cohort	Total Cases	# Without Counsel	# With Counsel	% With Counsel	Total Cases	# Without Counsel	# With Counsel	% With Counsel
	D	14-15	1	1	0	0%	1	1	0	0%
	Banner	17	1	1	0	0%	0	0	0	0%
		10 & under	0	0	0	0%	4	4	0	0%
D12		11-13	0	0	0	0%	16	10	6	38%
	Box Butte	14-15	4	4	0	0%	12	6	6	50%
		16	7	5	2	29%	12	6	6	50%
		17	23	17	6	26%	9	3	6	67%

Nebraska Juvenile Justice System Statistical Annual Report: 2015

			Juvennes		ss to Couns County	el by Age Gi	oup			
				Criminal (	Court Cases			Juvenile Co	urt Cases	
District	County	Cohort	Total Cases	# Without Counsel	# With Counsel	% With Counsel	Total Cases	# Without Counsel	# With Counsel	% With Counse
		11-13	0	0	0	0%	4	0	4	100%
	Chaman	14-15	0	0	0	0%	11	4	7	64%
	Cheyenne	16	2	1	1	50%	15	5	10	67%
		17	6	3	3	50%	13	1	12	92%
		10 & under	0	0	0	0%	4	4	0	0%
		11-13	0	0	0	0%	9	2	7	78%
	Dawes	14-15	2	2	0	0%	8	3	5	63%
		16	3	3	0	0%	13	8	5	38%
		17	4	2	2	50%	13	7	6	46%
		16	2	1	1	50%	2	1	1	50%
	Deuel	17	1	1	0	0%	0	0	0	0%
		11-13	0	0	0	0%	2	1	1	50%
		14-15	0	0	0	0%	6	0	6	100%
	Garden	16	0	0	0	0%	2	0	2	100%
		17	1	0	1	100%	1	0	1	100%
		10 & under	0	0	0	0%	4	0	4	100%
	11-13	0	0	0	0%	3	0	3	100%	
	Kimball	14-15	0	0	0	0%	2	1	1	50%
D12		16	3	3	0	0%	2	2	0	0%
		17	0	0	0	0%	9	6	3	33%
		10 & under	0	0	0	0%	1	0	1	100%
		11-13	0	0	0	0%	7	4	3	43%
	Morrill	14-15	1	1	0	0%	7	2	5	71%
		16	1	1	0	0%	2	1	1	50%
		17	6	5	1	17%	2	2	0	0%
		10 & under	0	0	0	0%	3	2	1	33%
		11-13	0	0	0	0%	46	38	8	17%
	Scotts Bluff	14-15	8	4	4	50%	104	66	38	37%
		16	23	11	12	52%	61	36	25	41%
		17	77	46	31	40%	62	37	25	40%
		10 & under	0	0	0	0%	1	0	1	100%
		11-13	0	0	0	0%	5	4	1	20%
	Sheridan	14-15	0	0	0	0%	11	8	3	27%
		16	2	2	0	0%	9	3	6	67%
		17	6	3	3	50%	6	3	3	50%
	Sioux	17	0	0	0	0%	1	1	0	0%

Nebraska Juvenile Justice System Statistical Annual Report: 2015

			Juvenil	les With Acc	ess to Cour County	isel by Geno	ler			
			Criminal Court Cases				Juvenile Court Cases			
District	County	Cohort	Total Cases	# Without Counsel	# With Counsel	% With Counsel	Total Cases	# Without Counsel	# With Counsel	% With Counsel
D12	Banner	Female	1	1	0	0%	0	0	0	0%
		Male	0	0	0	0%	1	1	0	0%
		Unknown	1	1	0	0%	0	0	0	0%
	Box Butte	Female	8	6	2	25%	15	8	7	47%
		Male	22	18	4	18%	23	11	12	52%
		Unknown	4	2	2	50%	15	10	5	33%
	Cheyenne	Female	3	2	1	33%	14	2	12	86%
		Male	2	0	2	100%	28	8	20	71%
		Unknown	3	2	1	33%	1	0	1	100%
	Dawes	Female	3	3	0	0%	6	5	1	17%
		Male	6	4	2	33%	40	18	22	55%
		Unknown	0	0	0	0%	1	1	0	0%
	Deuel	Female	1	0	1	100%	1	1	0	0%
		Male	1	1	0	0%	1	0	1	100%
		Unknown	1	1	0	0%	0	0	0	0%
	Garden	Female	0	0	0	0%	2	0	2	100%
		Male	1	0	1	100%	9	1	8	89%
	Kimball	Female	0	0	0	0%	9	3	6	67%
		Male	3	3	0	0%	11	6	5	45%
	Morrill	Female	4	3	1	25%	6	5	1	17%
		Male	4	4	0	0%	11	4	7	64%
		Unknown	0	0	0	0%	2	0	2	100%
	Scotts Bluff	Female	28	21	7	25%	93	62	31	33%
		Male	78	38	40	51%	175	112	63	36%
		Unknown	2	2	0	0%	8	5	3	38%
	Sheridan	Female	3	2	1	33%	14	11	3	21%
		Male	4	3	1	25%	18	7	11	61%
		Unknown	1	0	1	100%	0	0	0	0%
	Sioux	Female	0	0	0	0%	1	1	0	0%

		J	uveniles V		to Counsel	by Race/Eth	nnicity				
					County						
District	_	Cohort	Criminal Court Cases				Juvenile Court Cases				
	County		Total Cases	# Without Counsel	# With Counsel	% With Counsel	Total Cases	# Without Counsel	# With Counsel	% With Counse	
D12	Banner	Hispanic	1	1	0	0%	0	0	0	0%	
		Unknown	1	1	0	0%	1	1	0	0%	
	Box Butte	Am. Indian	0	0	0	0%	4	3	1	25%	
		Hispanic	5	3	2	40%	2	1	1	50%	
		White	14	12	2	14%	13	6	7	54%	
		Unknown	15	11	4	27%	34	19	15	44%	
	Cheyenne	Hispanic	0	0	0	0%	2	0	2	100%	
		White	3	1	2	67%	28	4	24	86%	
		Unknown	5	3	2	40%	13	6	7	54%	
	Dawes	Am. Indian	0	0	0	0%	15	8	7	47%	
		Asian/P. I.	0	0	0	0%	1	0	1	100%	
		Black	0	0	0	0%	1	0	1	100%	
		Hispanic	1	1	0	0%	2	1	1	50%	
		White	5	3	2	40%	24	15	9	38%	
		Unknown	3	3	0	0%	4	0	4	100%	
	Deuel	Hispanic	0	0	0	0%	1	1	0	0%	
		White	1	1	0	0%	0	0	0	0%	
		Unknown	2	1	1	50%	1	0	1	100%	
	Garden	White	1	0	1	100%	10	1	9	90%	
		Unknown	0	0	0	0%	1	0	1	100%	
-	Kimball	Hispanic	0	0	0	0%	4	1	3	75%	
		White	1	1	0	0%	14	8	6	43%	
		Unknown	2	2	0	0%	2	0	2	100%	
	Morrill	Hispanic	0	0	0	0%	2	2	0	0%	
		White	5	4	1	20%	14	6	8	57%	
		Unknown	3	3	0	0%	3	1	2	67%	
	Scotts Bluff	Am. Indian	8	3	5	63%	13	6	7	54%	
		Black	0	0	0	0%	2	1	1	50%	
		Hispanic	27	18	9	33%	61	42	19	31%	
		White	58	32	26	45%	89	55	34	38%	
		Other	0	0	0	0%	3	2	1	33%	
		Unknown	15	8	7	47%	108	73	35	32%	
	Sheridan	Am. Indian	1	1	0	0%	12	9	3	25%	
		White	5	3	2	40%	14	5	9	64%	
		Unknown	2	1	1	50%	6	4	2	33%	
	Sioux	White	0	0	0	0%	1	1	0	0%	

264

Nebraska Juvenile Justice System Statistical Annual Report: 2015

### **Appendix** Nebraska Revised Statute 24-1007

Revised Statutes » Chapter 24 » 24-1007

24-1007. State Court Administrator; compile judicial workload statistics; how; juveniles in Nebraska's justice system; annual report; contents.

(1) The State Court Administrator shall compile uniform and accurate statistics which will assist in the evaluation of judicial workloads. The judicial workload statistics shall be based on caseload numbers weighted by category of case. The judicial workload statistics shall be compiled annually for each district, county, and separate juvenile court judicial district in the state.

(2) The State Court Administrator shall develop and provide an annual report to the Legislature and the Governor on juveniles in Nebraska's justice system. The report to the Legislature shall be provided electronically. For purposes of this section, juvenile has the same meaning as in section 43-245. The report shall include, but not be limited to, geographic and demographic information on the following:

(a) Juveniles prosecuted in juvenile court under subdivision (1), (2), (3)(b), or (4) of section 43-247, including the total number of filings and adjudications;

(b) Juveniles prosecuted in adult criminal court for felonies, misdemeanors, and traffic offenses. The information shall include juveniles sentenced to terms in adult jails and prisons and juveniles placed on adult probation;

(c) The number of motions to transfer and the number of cases transferred to adult court from juvenile court and from adult criminal court to juvenile court;

(d) Juveniles placed on juvenile probation, the number of juveniles on probation in out-of-home care, the number of juveniles completing probation, the number of motions to revoke probation and probation revocations, and the average length of time on probation;

(e) Juveniles with and without access to counsel in juvenile and adult court, both appointed and retained; and

(f) Rates of recidivism.

Source Laws 1995, LB 189, § 5; Laws 2014, LB464, § 3.

265