# ADMINISTRATIVE OFFICE OF THE COURTS AND PROBATION

January 1, 2015 to December 31, 2015

Nebraska Juvenile Justice System Statistical Annual Report 2015

> in Compliance with Nebraska Revised Statute 24-1007

### Table of Contents

Introduction .....

### Statewide Results .....

Part (a) Juvenile Petitions and Adjudicat Part (b) Juveniles Prosecuted in Adult C Part (b) Juveniles Prosecuted In Adult C Part (c) Motions to Transfer Cases and C Part (d) Juvenile Probation Activity - <u>Ca</u> Part (d) Juvenile Probation Activity - <u>Yo</u> Part (e) Juveniles With Access to Couns Part (f) Rates of Recidivism ......

### District 1.....

Part (a) Adjudication of Juvenile Petition Part (b) Juveniles Prosecuted in Adult C Part (b) Juveniles Prosecuted in Adult C Part (c) Motions to Transfer Courts and Part (d) Juvenile Probation Activity - <u>Ca</u> Part (d) Juvenile Probation Activity - <u>Yo</u> Part (e) Juveniles With Access to Courts

### District 2

Part (a) Adjudication of Juvenile Petition
Part (b) Juveniles Prosecuted in Adult C
Part (b) Juveniles Prosecuted in Adult C
Part (c) Motions to Transfer Courts and
Part (d) Probation - Cases
Part (d) Probation - Youth
Part (e) Juveniles With Access to Counse

### District 3..... Part (a) Adjudication of Iuvenile Petition

Part (a) Aujudication of Juvenne Petitio
Part (b) Juveniles Prosecuted in Adult C
Part (b) Juveniles Prosecuted in Adult C
Part (c) Motions to Transfer Courts and
Part (d) Probation - Cases
Part (d) Probation - Youth
Part (e) Juveniles With Access to Couns

### District 4.... Part (a) Adjudication of Juvenile Petition Part (b) Juveniles Prosecuted in Adult C Part (b) Juveniles Prosecuted in Adult C Part (c) Motions to Transfer Courts and Part (d) Probation - <u>Cases</u> .....

Part (d) Probation - <u>Youth</u> ..... Part (e) Juveniles With Access to Couns

This report fulfills the legislative requirement of NE Revised Statute § 24-1007 (2014) for an annual Judicial Branch statistical report regarding juveniles in Nebraska's justice system.

	,7
tions Criminal Court - <u>Case Type</u> Criminal Court - <u>Sentence</u> Cases Transferred <u>ases</u> <u>outh</u> sel	. 8 . 10 . 12 . 14 . 16 . 18 . 20
ons Criminal Court - <u>Case Type</u> Criminal Court - <u>Sentence</u> Transfers ases buth Sel	. 23 . 27 . 29 . 31 . 33 . 37
ons. Criminal Court - <u>Case Type</u> Criminal Court - <u>Sentence</u> I Transfers	. 47 . 50 . 52 . 54 . 56 . 58
ns Criminal Court <u>Case Type</u> Criminal Court - <u>Sentence</u> I Transfers	. 64 . 65 . 66 . 67 . 68 . 69
ns Criminal Court - <u>Case Type</u> Criminal Court - <u>Sentence</u> I Transfers Sel	. 73 . 74 . 75 . 76 . 77 . 78

District 5	. 82
Part (a) Adjudication of Juvenile Petitions	. 82
Part (b) Juveniles Prosecuted in Adult Criminal Court - Case Type	.86
Part (b) Juveniles Prosecuted in Adult Criminal Court - Sentence	. 88
Part (c) Motions to Transfer Courts and Transfers	.90
Part (d) Probation - <u>Cases</u>	.92
Part (d) Probation - <u>Youth</u>	.96
Part (e) Juveniles With Access to Counsel	.102

District 6	
Part (a) Adjudication of Juvenile Petitions	
Part (b) Juveniles Prosecuted in Adult Criminal Court - Case Type	110
Part (b) Juveniles Prosecuted in Adult Criminal Court - Sentence	112
Part (c) Motions to Transfer Courts and Transfers	114
Part (d) Probation - <u>Cases</u>	116
Part (d) Probation - <u>Youth</u>	120
Part (e) Juveniles With Access to Counsel	126

District 7	
Part (a) Adjudication of Juvenile Petitions	
Part (b) Juveniles Prosecuted in Adult Criminal Court - Case Type	134
Part (b) Juveniles Prosecuted in Adult Criminal Court - Sentence	
Part (c) Motions to Transfer Courts and Transfers	
Part (d) Probation - <u>Cases</u>	140
Part (d) Probation - <u>Youth</u>	144
Part (e) Juveniles With Access to Counsel	

District 8	
Part (a) Adjudication of Juvenile Petitions	
Part (b) Juveniles Prosecuted in Adult Criminal Court - Case Type	
Part (b) Juveniles Prosecuted in Adult Criminal Court - Sentence	
Part (c) Motions to Transfer Courts and Transfers	
Part (d) Probation - <u>Cases</u>	
Part (d) Probation - <u>Youth</u>	
Part (e) Juveniles With Access to Counsel	

District 9	
Part (a) Adjudication of Juvenile Petitions	
Part (b) Juveniles Prosecuted in Adult Criminal Court - Case Type	
Part (b) Juveniles Prosecuted in Adult Criminal Court - Sentence	
Part (c) Motions to Transfer Courts and Transfers	
Part (d) Probation - <u>Case Count</u>	
Part (d) Probation - <u>Juvenile Count</u>	
Part (e) Juveniles With Access to Counsel	191

District 10
Part (a) Adjudication of Juvenile Petitions.
Part (b) Juveniles Prosecuted in Adult Crin
Part (b) Juveniles Prosecuted in Adult Crin
Part (c) Motions to Transfer Courts and Th
Part (d) Probation - <u>Cases</u>
Part (d) Probation - <u>Youth</u>
Part (e) Juveniles With Access to Counsel
District 11
Part (a) Adjudication of Juvenile Petitions.
Part (b) Juveniles Prosecuted in Adult Crin
Part (b) Juveniles Prosecuted in Adult Crin
Part (c) Motions to Transfer Courts and Th
Part (d) Probation - <u>Cases</u>
Part (d) Probation - Youth
Part (e) Juveniles With Access to Counsel
District 12
Part (a) Adjudication of Juvenile Petitions
Part (b) Juveniles Prosecuted in Adult Crin
Part (b) Juveniles Prosecuted in Adult Crin
Part (c) Motions to Transfer Courts and Transf
Part (d) Probation - <u>Cases</u>
Part (d) Probation - Youth
Part (e) Juveniles With Access to Counsel

Appendix ..... Nebraska Revised Statute 24-1007 .....

	193
	193
minal Court - <u>Case Type</u>	197
minal Court - <u>Sentence</u>	
ransfers	
	211
	215
minal Court - <u>Case Type</u>	
minal Court - <u>Sentence</u>	
ransfers	
	200
	241
- District 12	
minal Court - <u>Case Type</u>	
minal Court - <u>Sentence</u>	
ransfers	
Tullsters	
	201
	265
	205

The Nebraska Juvenile Justice System 2015 Statistical Annual Report meets the requirements of Nebraska Revised Statute \$ 24-1007 (2014). This report is compiled by the Administrative Office of the Courts (AOC) and Probation (AOP). The report contains statistics on Juvenile Justice (status offense and juvenile delinquency) cases and on juveniles prosecuted in the adult court system. A status offense is an act that is punishable because of the juvenile status of the person, but that is not punishable if committed by an adult<sup>1</sup>. Juvenile delinquency cases involve a violation of a law applicable regardless of age. This report is to assist in the evaluation of the juvenile justice system. The data presented show caseload statistics by case type, geography and demographics.

The data in this report was extracted from the Supreme Court's Judicial User System to Improve Court Efficiency (JUSTICE), a case-based data storage system comprised of clerk entries of information from relevant court documents. Each table reports statistics on cases for youth ages 17 and under at the time of the offense. The Part (d) Juvenile Probation Activity - Youth tables are provided from the Office of Probation's case management system, Nebraska Probation Application for Community Safety (NPACS), and report activity for juveniles receiving probation services in the year.

The report contains a statewide section and 12 judicial district sections. Each district section has district summary tables followed by county data for that judicial district. If there is no data for a county, that county is not included in the table. All geographic areas include demographic statistics by age, gender and race/ethnicity. If not expressly written on trial court forms, gender and/or race/ethnicity may be unknown to court personnel responsible for JUSTICE data entry and will be included as "Unknown" in this report.

In order to report the age demographic, cases were combined into age groups based on the age of the juvenile at the time the offense was committed. Age groups used in this report are: 10 & Under; 11-13; 14-15; 16; and 17 and are based on Nebraska Revised Statute 43-246.01 regarding critical ages:

- Ages 13 and below must be filed and stay in juvenile court.
- Cases for juveniles who were 14 or 15 at the time of the offense:
  - Class I III felonies can be filed in either adult or juvenile court
  - Class IIIA & IV felonies at the time of the offense must originate in juvenile court, but can be transferred to adult court
  - All misdemeanors must be filed in and heard in juvenile court
- Cases involving juveniles who were 16 or 17 at the time of the offense:
  - Class I- III felonies can be filed in either adult or juvenile court
  - Class IIIA & IV felonies must be filed in juvenile court, but can be transferred to adult court.
  - Misdemeanors 16 year olds must start in juvenile court, but can be transferred to adult court.
  - Misdemeanors 17 year olds can be filed either in juvenile or adult court until January 1, 2017.
  - Starting in 2017 all misdemeanors must be filed in juvenile court, but for youth 16 or 17 years of age the prosecutor can move to transfer cases to adult court.

The JUSTICE case management system contains case-based, not person-based data. It tracks case progress and activity; it does not have any built-in components to manage the identity of parties across cases. Therefore, rates of recidivism cannot be calculated using the JUSTICE programming. Providing rates of recidivism with any degree of accuracy requires detailed comparison and manual analysis of records, and is beyond the resources of the judicial branch at this time.

<sup>1</sup>Nebraska Crime Commission, Juvenile Court Reports, Minor or Status Offenses, <u>https://ncc.nebraska.gov/juvenile-court-</u> reports (January 25, 2016)

# Nebraska County Court Districts

Sioux	Dawes	Sheridan		Cherry		Keya P Brown	aha Rock	Ho		Kno		Cedar D	Dakota
Cloux	Box Butte					District 8				Antelope	Pierce	Wayne	Thurston
Scotts Bluff	District 2	12	Grant	Hooker	Thomas	Blaine	Loup	Garfield	Wheeler		Madison	Stanton	Cuming Burt District 6
Banner	Morrill	Garden	Arthur	McPherson	Logan	Quet		Valley	Greeley	Boone	Platte		Dodge Washington
Kimball	Cheyenne	Deuel	Keith	Lin	coln	Cust	er	Sherman	Howard	Nance	Polk	trict 5 Butler	Saunders Douglas District 4
			Perkins	District 1		Dawsor	В	uffalo Distric	Hall	Hamilton	York	Seward	Lancaster Cass District 2
			Chase	Hayes	Frontier	- Gosper	Phelps	Kearney	Adams District 10	· ·	Fillmore	Saline	Otoe Johnson Nemaha
			Dundy	Hitchcock	Red Willov	/ Furnas	Harlan	Franklin		Nuckolls	Thayer	Jefferson	

# Introduction

# **Statewide Results**

## Part (a) Juvenile Petitions and Adjudications

Nebraska Revised Statute 24-1007 (a) Juveniles prosecuted in juvenile court under subdivision (1), (2), (3), or (4) of section 43-247, including the total number of filings and adjudications.

The Juvenile Petitions and Adjudications tables report the number of new juvenile cases and corresponding percent of adjudications by case type and demographic for cases filed in 2015. The data consists of both county court and separate juvenile court cases. Cases with multiple charges, pleas or findings are counted once per case. Supplemental petitions are not included in this data set. Cases filed in November or December of

Out of	
5,337 Juvenile cases	
statewide,	
3,524 (66%) were	
adjudicated as	
"Admit" in 2015.	

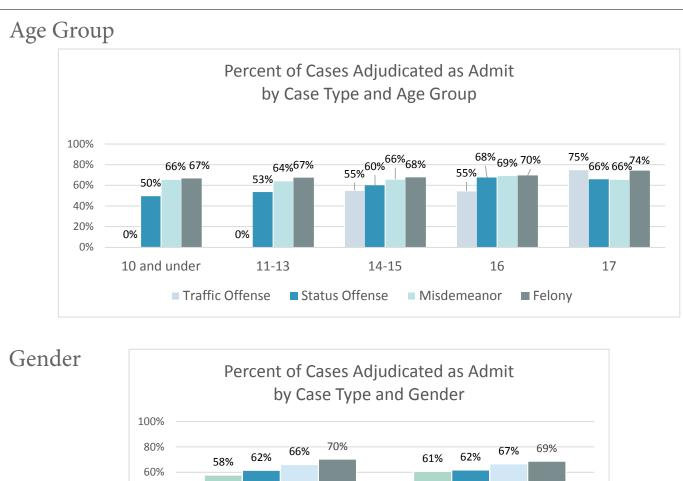
,	All Case	s Statewid	le	
Demo- graphic	Cohort	# Cases	# Admit	% Admit
	10 & under	57	35	61%
	11-13	701	436	62%
Age Group	14-15	1,787	1,157	65%
Group	16	1 ,479	1,018	69%
	17	1 ,313	878	67%
	Female	706, 1	1,110	65%
Gender	Male	3,506	2,325	66%
	Unknown	125	89	71%
	Am. Indian	104	66	63%
	Asian/P. I.	26	15	58%
	Black	738	399	54%
Race/ Ethnicity	Hispanic	622	428	69%
Lumenty	White	2 ,230	1,543	69%
	Other	29	17	59%
	Unknown	1 ,588	1,056	66%
Total Case	s	5,337	3,524	66%

Juvenile Petitions and Adjudication

2015 may not have reached the adjudication stage of proceedings.

						Statewic	le						
Dama		Tra	affic Offer	nse	Sta	atus Offer	ise	М	isdemean	lor		Felony	
Demo- graphic	Cohort	# Cases	# Admit	% Admit	# Cases	# Admit	% Admit	# Cases	# Admit	% Admit	# Cases	# Admit	% Admi
	10 & under	0	0	0%	16	8	50%	35	23	66%	6	4	67%
	11-13	1	0	0%	159	85	53%	452	291	64%	89	60	67%
Age Group	14-15	49	27	55%	323	194	60%	1,189	783	66%	226	153	68%
Gloup	16	33	18	55%	238	161	68%	1,047	727	69%	161	112	70%
	17	36	27	75%	132	87	66%	1,013	666	66%	132	98	74%
	Female	38	22	58%	433	267	62%	1,144	757	66%	91	64	70%
Gender	Male	79	48	61%	402	249	62%	2,516	1,678	67%	509	350	69%
	Unknown	2	2	100%	33	19	58%	76	55	72%	14	13	93%
	Am. Indian	0	0	0%	14	6	43%	78	52	67%	12	8	67%
	Asian/P. I.	0	0	0%	7	6	86%	15	6	40%	4	3	75%
	Black	4	1	25%	77	50	65%	541	276	51%	116	72	62%
Race/ Ethnicity	Hispanic	40	20	50%	111	69	62%	416	297	71%	55	42	76%
Linnenty	White	67	45	67%	327	192	59%	1,606	1,137	71%	230	169	73%
	Other	0	0	0%	3	3	100%	24	12	50%	2	2	100%
	Unknown	8	6	75%	329	209	64%	1,056	710	67%	195	131	67%
Total Case	S	119	72	61%	868	535	62%	3,736	2,490	67%	614	427	70%

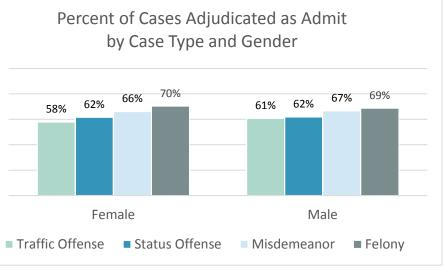
Felony cases had the highest percentage of cases adjudicated as admit, at 70% overall. Among demographic groups for this case type the highest percentages adjudicated as admit were 74% of 17 year olds, 70% of females, 100% of other and 76% of Hispanic. 8

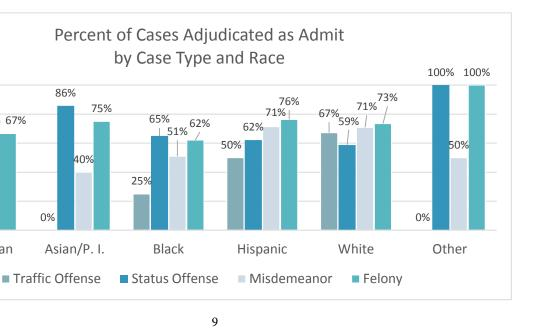


Female

### Race/Ethnicity 100% 86% 75% 80% 51% 62% 67% 67% 65% 60% 43% 40% 25 20% 0% 0% Asian/P. I. Black Am. Indian

40% 20% 0%





## Part (b) Juveniles Prosecuted in Adult Criminal Court - Case Type

*Nebraska Revised Statute 24-1007 (b) Juveniles prosecuted in adult criminal court for felonies,* misdemeanors, and traffic offenses. The information shall include juveniles sentenced to terms in adult jails and prisons and juveniles placed on adult probation.

Juveniles Prosecuted in Adult Criminal Court tables consist of criminal and traffic cases in county court and criminal cases in district court that reached the point of sentencing in 2015. Cases with multiple charges are counted once per case and reported as the most severe offense. Cases for juveniles ages 13 and below must be filed and stay in juvenile court; however, judges have the authority to allow these cases in criminal court. Therefore, only juveniles ages 14 through 17 at the time of the offense appear in adult criminal court data, with rare exceptions.

Overall, 13% of juveniles prosecuted in adult criminal court were prosecuted for traffic cases. 53% for misdemeanor cases, and 33% for felony cases.

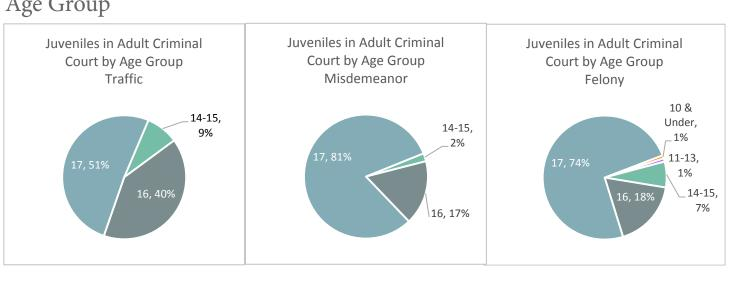
				Otat	ewide				
Demographic	Cohort		All Cases		Traffic	Mi	sdemeanor		Felony
Demographie	Collort	#	% of Total*	#	% of Total*	#	% of Total*	#	% of Total*
	10 & Under	1	0.3%	0	0%	0	0%	1	1%
	11-13	1	0.3%	0	0%	0	0%	1	1%
Age Group	14-15	16	4%	4	9%	4	2%	8	7%
	16	72	20%	19	40%	32	17%	21	18%
	17	266	75%	24	51%	154	81%	88	74%
	Female	61	18%	10	21%	42	23%	9	8%
Gender	Male	281	82%	37	79%	144	77%	100	92%
	Unknown	14		0		4		10	
	Am. Indian	10	3%	0	0%	6	3%	4	4%
	Asian/P. I.	2	0%	0	0%	2	0%	0	0%
	Black	71	23%	11	25%	28	16%	32	33%
Race/ Ethnicity	Hispanic	63	20%	9	20%	31	18%	23	24%
Lumeny	White	163	52%	24	55%	102	59%	37	39%
	Other	4	1%	0	0%	4	2%	0	0%
	Unknown	43		3		17		23	
Total Cases	3	356	100%	47	13%	190	53%	119	33%

\*The percent of total cases by demographic is calculated using the valid percent (does not include cases with unknown gender or unknown race/ethnicity).

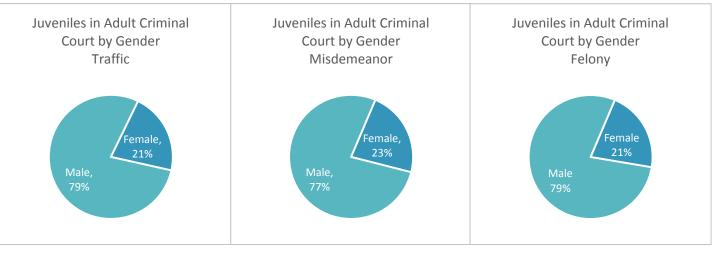
Of the 356 juvenile cases prosecuted in adult criminal court in 2015, 13% were traffic cases, 53% were misdemeanor cases, and 33% were felony cases.

17 year olds (75%), males (82%) and whites (52%) were most likely to be prosecuted in adult courts. 17-year-old juveniles had 51% of traffic cases, 81% of misdemeanor cases and 75% of felony cases. Eight out of ten (79%) traffic cases were for males, as were 77% of misdemeanor cases and 92% of felony cases. White defendants comprised 55% of traffic cases, 59% of misdemeanor cases and 39% of felony cases.

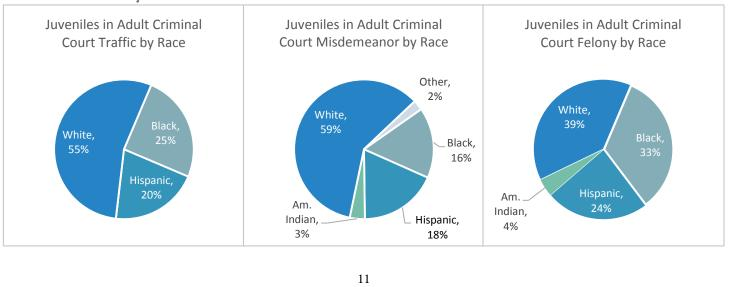




## Gender



### Race/Ethnicity



## Part (b) Juveniles Prosecuted In Adult Criminal Court - Sentence

Nebraska Revised Statute 24-1007 (b) Juveniles prosecuted in adult criminal court for felonies, misdemeanors, and traffic offenses. The information shall include juveniles sentenced to terms in adult jails and prisons and juveniles placed on adult probation.

Juveniles Prosecuted in Adult Criminal Court tables include criminal and traffic cases in county court and criminal cases in district court that reached the point of sentencing in 2015. If multiple sentencing types occur within a case (ex. probation/jail), all sentencing types are included.

Of the 383 cases prosecuted in adult criminal court, 57% were sentenced to probation, 31% to jail and 12% to prison.

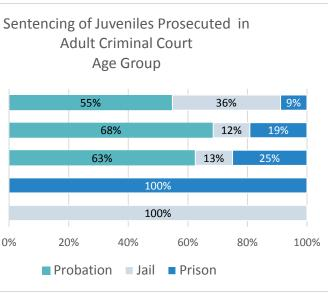
	Juvenil	es Prosec		dult Crim Statewide	inal Cour	t by Sente	encing		
		Total	Cases	Prob	ation	Ja	ail	Pri	son
Demographic	Cohort	#	% of Total*	#	% of Cohort	#	% of Cohort	#	% of Cohort
	10 & Under	1	0%	0	0%	1	100%	0	0%
	11-13	1	0%	0	0%	0	0%	1	100%
Age Group	14-15	16	4%	10	63%	2	13%	4	25%
	16	73	19%	50	68%	9	12%	14	19%
	17	292	76%	160	55%	106	36%	26	9%
	Female	67	18%	45	67%	22	33%	0	0%
Gender	Male	299	82%	167	56%	89	30%	43	14%
	Unknown	17		8		7		2	
	Am. Indian	13	4%	5	38%	7	54%	1	8%
	Asian/P. I.	2	1%	2	100%	0	0%	0	0%
	Black	73	22%	33	45%	23	32%	17	23%
Race/ Ethnicity	Hispanic	67	20%	34	51%	24	36%	9	13%
Builletty	White	173	52%	115	66%	47	27%	11	6%
	Other	5	2%	4	80%	1	20%	0	0%
	Unknown	50		27		16		7	
Total Cases		383	100%	220	57%	118	31%	45	12%

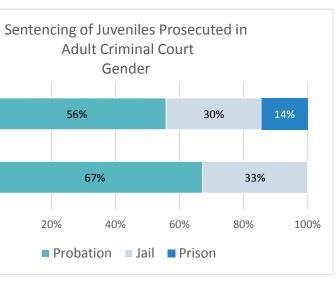
\*The percent of total cases by demographic is calculated using the valid percent (does not include cases with unknown gender or unknown race/ethnicity).

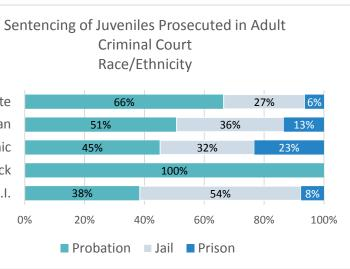
Overall, 57% of juvenile cases prosecuted in adult criminal court were sentenced to probation, 31% to jail and 12% to prison.

Among age groups, 17 year olds represent 76% of total cases. Of these, 55% of cases were sentenced to probation, 36% of cases were sentenced to jail and 9% were sentenced to prison. Males comprise 82% of total cases. Among males, over half (56%) of cases were sentenced to probation, 30% of cases had jail sentences and 14% of cases were sentenced to prison. Cases for whites make up 52% of total cases. Two-thirds or 66% of cases for whites were sentenced to probation, 27% of cases had a jail sentence and 6% of cases were sentenced to prison.

Age Group 17 16 14-15 11-13 10 & Under 0% 20% Gender Male 56% Female 0% 20% Race/Ethnicity White Am. Indian Hispanic 45% Black Asian/P.I. 0% 20%







13

## Part (c) Motions to Transfer Cases and Cases Transferred

Nebraska Revised Statute 24-1007 (c) The number of motions to transfer and the number of cases transferred to adult court from juvenile court and from adult criminal court to juvenile court.

The data for Motions to Transfer Cases and Cases Transferred consists of county court and district court adult criminal cases and county court and separate juvenile court juvenile cases within the same county. Motions to transfer cases and cases transferred that were entered in 2015 were included in the file. Cases may have been filed previously and transferred in 2015. There can be multiple motions to transfer a case and all are reported; transfers occur once per case.

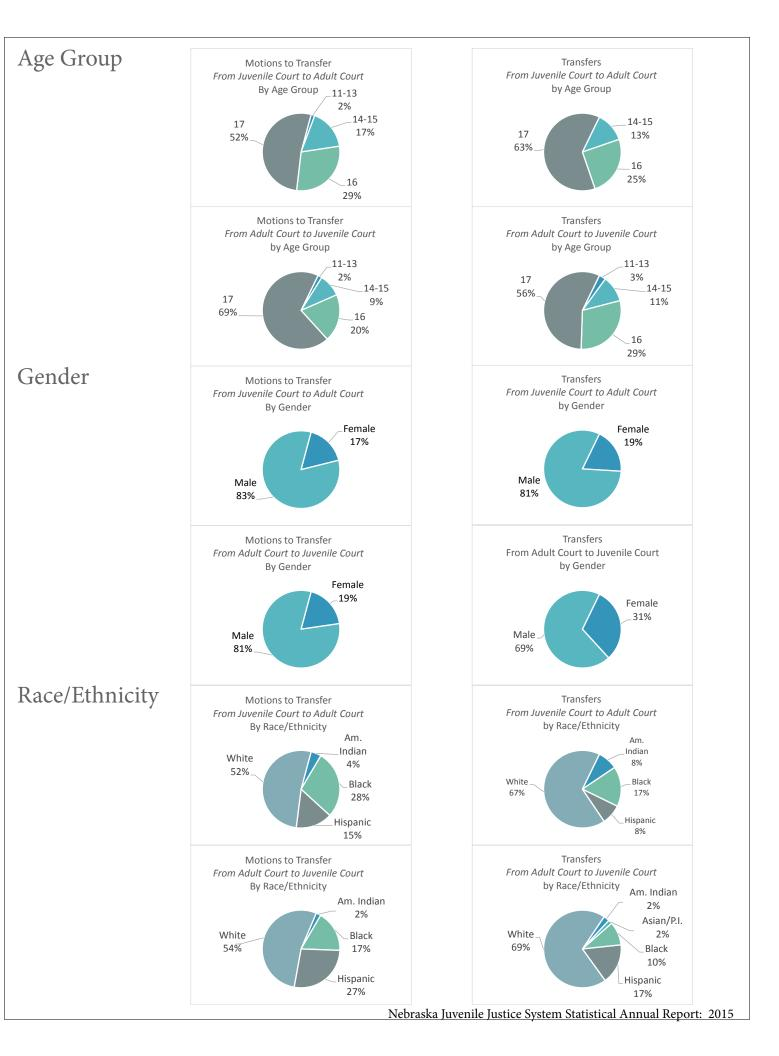
				atewide					
		Juven	ile Court	to Adult Court	:	Adul	t Court to	o Juvenile Cour	t
Demographic	Cohort	Motion to Transfer	% of Total*	Cases Transferred	% of Total*	Motion to Transfer	% of Total*	Cases Transferred	% of Total
	10 & Under	0	0%	0	0%	0	0%	2	1%
	11-13	1	2%	0	0%	2	2%	8	3%
Age Group	14-15	11	17%	2	13%	11	9%	31	11%
	16	19	29%	4	25%	23	20%	84	29%
	17	34	52%	10	63%	80	69%	161	56%
	Female	11	17%	3	19%	20	19%	83	31%
Gender	Male	54	83%	13	81%	88	81%	185	69%
	Unknown	0		0		8		18	
	Am. Indian	2	4%	1	8%	2	2%	6	2%
	Asian/P. I.	0	0%	0	0%	0	0%	4	2%
Race/	Black	13	28%	2	17%	17	17%	24	10%
Ethnicity	Hispanic	7	15%	1	8%	27	27%	41	17%
	White	24	52%	8	67%	53	54%	170	69%
	Unknown	19		4		17		41	
Total Cases	,	65	100%	16	100%	116	100%	286	100%

\*The percent of total cases by demographic is calculated using the valid percent within demographic (does not include cases with unknown gender or unknown race/ethnicity).

There were 65 motions to transfer from juvenile court to adult court filed in 2015, with 16 cases transferred. Among age groups, 52% of motions to transfer were for 17 year olds as well as 63% of cases transferred. Males comprised 83% of motions to transfer and 81% of transfers. Half or 52% of motions to transfer were for whites as were 67% of transfers.

There were 116 motions to transfer from adult court to juvenile court filed in 2015, with 286 cases transferred. Of the motions to transfer, 69% were for 17 year olds, 81% were for males, and 56% were for whites. Of cases transferred, 56% were for 17 year olds, 69% were for males, and 69% were for whites.

Juvenile court had 65 motions to transfer to adult court filed in 2015, and 16 cases transferred to adult court. Adult court had 116 motions to transfer to juvenile court filed, and 286 cases transferred to juvenile court in the year.



# Part (d) Juvenile Probation Activity - Cases

Nebraska Revised Statute 24-1007 (d) Juveniles placed on juvenile probation, the number of juveniles

on probation in out-of-home care, the number of juveniles completing probation, the number of motions to revoke probation and probation revocations, and the average length of time on probation.

Juvenile Probation Activity - <u>Cases</u> tables consist of juvenile probation cases in county court and separate juvenile court that had the following activities during the year: placed on probation, out-of-home placement motions to revoke, probation revoked, or satisfactory release. Probation cases may have multiple motions to revoke probation and multiple probation revocations. Cases may have been ordered to probation in previous years. All probation types are included.

				State	ewide Cas	es					
			ed on ation		f-home ment	Motio Rev	ons to oke	Prob Revo	ation oked	Satisfa Rele	actory ease
Demographic	Cohort	# of Cases	% of Total*	# of Cases	% of Total*						
	10 & under	36	1%	5	1%	12	0%	1	0%	18	1%
	11-13	799	16%	196	21%	982	21%	651	22%	381	14%
Age Group	14-15	1,915	38%	382	41%	2,148	46%	1,373	47%	1,066	39%
	16	1,362	27%	235	25%	1,060	23%	657	22%	812	30%
	17	955	19%	111	12%	447	10%	256	9%	471	17%
	Female	1,536	31%	268	29%	1,080	24%	618	21%	887	34%
Gender	Male	3,366	69%	641	71%	3,452	76%	2,277	79%	1,727	66%
	Unknown	165		20		117		43		134	
	Am. Indian	93	3%	21	3%	57	2%	22	1%	37	2%
	Asian/P. I.	27	1%	6	1%	15	0%	3	0%	14	1%
	Black	753	21%	296	39%	1,147	31%	972	37%	420	21%
Race/ Ethnicity	Hispanic	632	18%	113	15%	790	21%	570	22%	334	17%
Etimetty	White	2,063	58%	330	43%	1,740	46%	1,064	40%	1,187	59%
	Other	18	1%	2	0.3%	6	0.2%	0	0%	14	1%
	Unknown	1481		161		894		307		742	
Total Cases		5,067	100%	929	100%	4,649	100%	2,938	100%	2,748	100%

Juvenile Probation Activity

\*Percent of total cases is calculated using the valid percent within demographic (cases with unknown gender or unknown race/ ethnicity are not included).

In 2015, there were 5,067 cases with a juvenile placed on probation. Four out of ten (38%) cases were for juveniles age

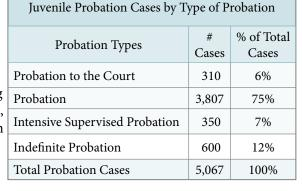
14-15, 69% of cases were for males, and 58% of cases were for whites. Of the cases placed on probation, 18% were in out-of-home placements. Of the out-of-home placements, 41% were for children ages 14-15, 71% of cases were for males, and 43% of cases were for whites. Of the 4,649 motions to revoke probation, 46% of cases were for 14-15 year olds, 76% of cases were for males, and 46% of cases were for white juveniles. Probation was revoked for 2,938 cases, of which 47% were ages 14-15, 79% of cases were for males, and 40% of cases were for white juveniles. There were 2,748 cases with a satisfactory release from probation. Of these, 39% were for juveniles ages 14 -15, 66% were for males and 59% of cases were for whites.

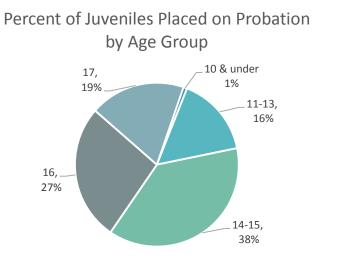
During the year, 2,748 cases had a satisfactory release. while 2,938 cases had probation revoked.

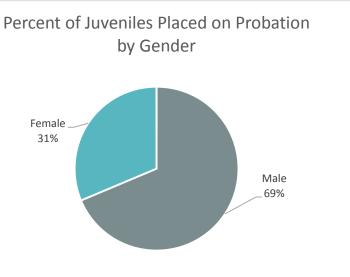
### Age Group

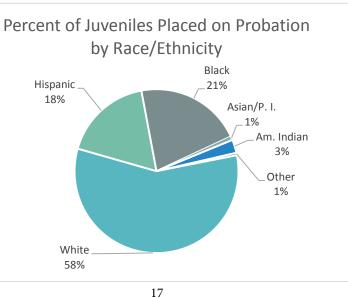
17, 19% 16, 27% Gender Female 31% Race/Ethnicity Hispanic 18% White

58%









## Part (d) Juvenile Probation Activity - Youth

Nebraska Revised Statute 24-1007 (d) Juveniles placed on juvenile probation, the number of juveniles on probation in out-of-home care, the number of juveniles completing probation, the number of motions to revoke probation and probation revocations, and the average length of time on probation.

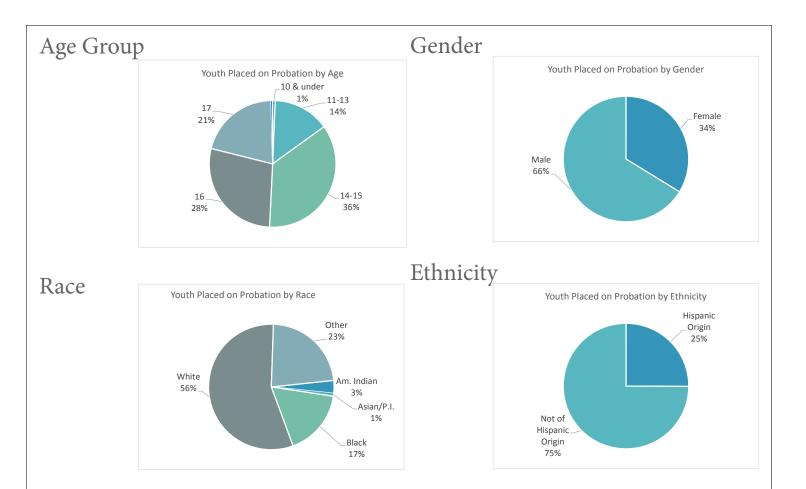
The Juvenile Probation Activity - <u>Youth</u> data is provided from the Office of Probation's case management system, Nebraska Probation Application for Community Safety (NPACS). The table reports the number and percent of youth with various activity during the year. Youth are counted once in each category, regardless of the number of out-of-home placements, motions to revoke, or cases they may have in the court system. Age groups report age at the time of arrest, with the exception of the average length of probation, which reports age at the time of exit from probation.

				J		robation . atewide Ju		Youth					
Demo-		Place Proba			f-home ement		ons to voke	Prob Reve	ation oked	Satisfa Rele			e Length bation*
graphic	Cohort	# of Youth	% of Total	# of Youth	% of Total	# of Youth	% of Total	# of Youth	% of Total	# of Youth	% of Total	# of Youth*	Months
	10 & under	21	1%	30	2%	7	1%	1	1%	9	0%	2	6
	11-13	459	14%	587	33%	280	21%	21	17%	342	15%	91	8
Age	14-15	1,143	36%	779	43%	593	44%	55	44%	875	38%	485	10
Group	16	898	28%	286	16%	312	23%	29	23%	669	29%	551	11
	17	661	21%	113	6%	153	11%	19	15%	384	17%	877	11
	18	13	0%	1	0%	2	0%	1	1%	4	0%	1,072	13
Conton	Female	1,078	34%	580	32%	428	32%	37	29%	828	36%	1,070	11
Gender	Male	2,117	66%	1,216	68%	919	68%	89	71%	1,452	64%	2,008	11
	Am. Indian	104	3%	87	5%	37	3%	2	2%	55	2%	95	14
	Asian/P. I.	25	1%	10	1%	12	1%	1	1%	17	1%	27	10
Race	Black	544	17%	491	27%	298	22%	37	29%	398	17%	564	12
	White	1,794	56%	904	50%	675	50%	58	46%	1,315	58%	1,717	11
	Other	728	23%	304	17%	325	24%	28	22%	498	22%	675	11
Ethnic	Hispanic Origin	802	25%	344	19%	341	25%	28	22%	523	23%	705	11
Ethnic- ity	Non-His- panic	2,393	75%	1,452	81%	1,006	75%	98	78%	1,760	77%	2,373	11
Total Juv	reniles	3,195	100%	1,796	100%	1,347	100%	126	100%	2,283	100%	3,078	11

\*Probation is terminated at 19 years of age. The age group for 18 year olds average length of probation includes 18 and 19 year olds.

2015 saw 3,195 youth placed on probation. Over a third (36%) of youth were ages 14 -15, two thirds (66%) were male and over half (56%) were white. Of the 1,796 youth who had an out-of-home placement within the year, 43% were 14-15 years, 68% were male, and 50% were white. 126 youth had their probation revoked in the year. Of these youth, 44% were ages 14-15, 71% were male, and 46% were white. A total of 2,283 youth had a satisfactory release from probation. Over a third (38%) were 14-15 years, 64% were male and 58% were white. Overall, the average length of probation in the year was 11 months.

The 3,078 youth that were discharged in 2015 averaged 11 months on probation.



Youth Level of Service/Case Management Inventory (YLS/CMI) is an assessment tool used to determine the level of risk and appropriate placement for youth on probation. The following table shows the classification results of youth upon entry and exit from probation.

Classification base Case Manag			. ,	/
Risk Category	Initial Cla	ssification	Final Clas	ssification
RISK Category	#	%	#	%
Juvenile Community-Based Intervention (high risk)	1,158	36%	1,031	33%
Juvenile Community-Based Resource (low risk)	1,919	60%	1,940	63%
Other*	118	4%	107	3%
Grand Total	3,195	100%	3,078	100%

\*No YLS/CMI assessment completed prior to termination of probation due to a brief probation term or successful completion of pre-adjudicated services.

As a part of the Interstate Compact on the Placement of Children (ICPC), Nebraska monitors youth from out of state: 24 placed on probation, 6 out-of-home placement, 1 motion to revoke, 25 discharged, 20 successful release, 25 discharged with YLS/CMI with an average length of probation of 13 months.

## Part (e) Juveniles With Access to Counsel

Nebraska Revised Statute 24-1007 (e) juveniles with and without access to counsel in juvenile and adult court, both appointed and retained.

The Juveniles with Access to Counsel table displays the percent of juveniles represented by an attorney in criminal cases from county court and district court and juvenile cases from county court and separate juvenile court. Data includes new cases filed and cases transfered from one county to another during calendar year 2015. Cases filed in 2015 may not have reached the sentencing/adjudication stage of proceedings.

One third (33%) of juvenile cases in criminal court had access to counsel, while over six out of ten (62%) cases in juvenile court had access to counsel.

			Juvenile	s with Acce Statewie		sel			
			Criminal (	Court Cases			Juvenile C	Court Cases	
Demographic	Cohort	Total Criminal Court Cases	# Without Counsel	# With Counsel	% With Counsel	Total Juvenile Court Cases	# Without Counsel	# With Counsel	% With Counsel
	10 & under	4	1	3	75%	75	38	37	49%
	11-13	19	16	3	16%	878	334	544	62%
Age Group	14-15	154	111	43	28%	2,204	876	1,328	60%
	16	525	399	126	24%	1,846	710	1,136	62%
	17	1,289	805	484	38%	1,718	616	1,102	64%
	Female	535	401	134	25%	2,105	895	1,210	57%
Gender	Male	1,389	893	496	36%	4,472	1,600	2,872	64%
	Unknown	67	38	29	43%	144	79	65	45%
	Am. Indian	30	13	17	57%	119	51	68	57%
	Asian/P. I.	16	10	6	38%	34	8	26	76%
	Black	231	106	125	54%	1,070	134	936	87%
Race/ Ethnicity	Hispanic	332	206	126	38%	744	304	440	59%
Ethnicity	White	1,105	826	279	25%	2,743	1,116	1,627	59%
	Other	12	7	5	42%	43	4	39	91%
	Unknown	265	164	101	38%	1,968	957	1,011	51%
Total Cases		1,961	1,319	642	33%	6,602	2,523	4,079	62%

Cases for juveniles ages 13 and below must be filed and stay in juvenile court; however, judges do have the authority to allow these cases to be filed in criminal court. Cases for juveniles below age 13 heard in criminal court are typically transferred to juvenile court, dismissed, or the juvenile is fined.

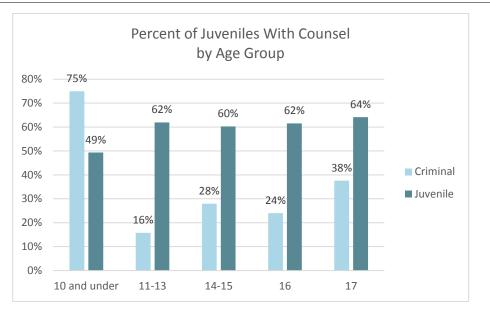
Overall, of the 1,961 juvenile cases filed in criminal court, one third (33%) had access to counsel. Of the 6,602 juvenile court cases, over six out of ten (62%) cases had access to counsel.

Demographic groups most likely to have counsel in criminal court were age 10 & under (75%), followed by 17 year olds (38%), males (36%), and American Indians (57%). In juvenile court, the largest percent with access to counsel was 17 year olds (64%), males (64%), other race (91%) and blacks (87%).

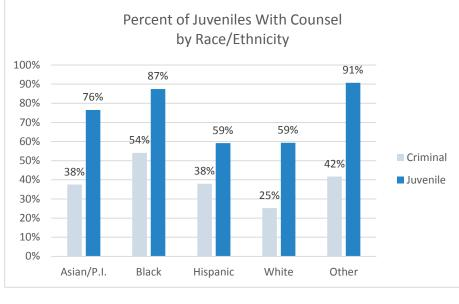
### Age Group

Gender

Race/Ethnicity

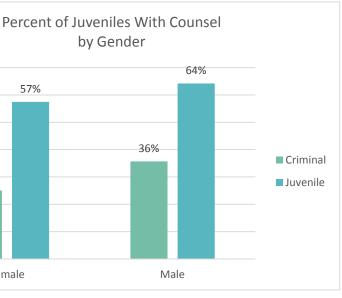


## Percer 70% 60% 50% 40% 30% 25% 20% 10% 60% Female



20

Nebraska Juvenile Justice System Statistical Annual Report: 2015



21

## Part (f) Rates of Recidivism

Nebraska Revised Statute 24-1007 (f) Rates of recidivism.

Rates of recidivism are not included in this report. The JUSTICE system was developed as a case management system. As such, it tracks case progress and activity; it does not have any built-in components to manage the identity of parties across cases. Statistics available from the JUSTICE case management system are all case-based, not person-based. Therefore, recidivism rates cannot be obtained in the JUSTICE system.

## Part (a) Adjudication of Juvenile Petitions

Nebraska Revised Statute 24-1007 (a) Juveniles prosecuted in juvenile court under subdivision (1), (2), (3), or (4) of section 43-247, including the total number of filings and adjudications.

The Juvenile Petitions and Adjudications tables report the number of new juvenile cases and corresponding percent of adjudications by case type and demographic for cases filed in 2015. The data consists of both county court and separate juvenile court cases. Cases with multiple charges, pleas or findings are counted once per case. Supplemental petitions are not included in this data set. Cases filed in November or December of 2015 may not have reached the adjudication stage of proceedings.

			Numl	ber of Ju	venile Ca	ases and Distri	Adjudica ct	ation by	Case Typ	be			
	Demo-	Tr	affic Offer	nse	St	atus Offer	ıse	М	isdemean	or		Felony	
District	graphic	# Cases	# Admit	% Admit	# Cases	# Admit	% Admit	# Cases	# Admit	% Admit	# Cases	# Admit	% Admit
	10 & under	0	0	0%	0	0	0%	4	1	25%	0	0	0%
	11-13	0	0	0%	4	3	75%	33	21	64%	4	4	100%
	14-15	1	0	0%	13	5	38%	64	40	63%	10	6	60%
	16	0	0	0%	6	5	83%	63	37	59%	11	9	82%
	17	2	2	100%	11	6	55%	65	33	51%	4	2	50%
	Female	0	0	0%	13	4	31%	67	33	49%	5	2	40%
D1	Male	2	1	50%	18	13	72%	155	94	61%	23	19	83%
	Unknown	1	1	100%	3	2	67%	7	5	71%	1	0	0%
	Am. Indian	0	0	0%	0	0	0%	1	1	100%	0	0	0%
	Black	0	0	0%	0	0	0%	7	6	86%	2	2	100%
	Hispanic	0	0	0%	1	1	100%	28	18	64%	0	0	0%
	White	1	0	0%	7	7	100%	44	35	80%	7	7	100%
	Unknown	2	2	100%	26	11	42%	149	72	48%	20	12	60%
Disti	rict Total	3	2	67%	34	19	56%	229	132	58%	29	21	72%

			Juven	ile Case	s and A		ion by C ounty	Case Typ	e and A	ge Grou	р			
ict			Tra	affic Offe	nse	Sta	atus Offer	nse	M	isdemear	nor		Felony	
District	County	Age Group	# Cases	# Admit	% Admit	# Cases	# Admit	% Admit	# Cases	# Admit	% Admit	# Cases	# Admit	% Admit
		11-13	0	0	0%	2	1	50%	15	6	40%	1	1	100%
		14-15	0	0	0%	10	2	20%	26	10	38%	7	4	57%
	Gage	16	0	0	0%	2	1	50%	21	11	52%	3	2	67%
		17	0	0	0%	10	5	50%	26	9	35%	3	1	33%
		10 & under	0	0	0%	0	0	0%	1	0	0%	0	0	0%
		11-13	0	0	0%	1	1	100%	11	10	91%	0	0	0%
	Jefferson	14-15	0	0	0%	1	1	100%	10	9	90%	0	0	0%
		16	0	0	0%	1	1	100%	9	3	33%	0	0	0%
		17	0	0	0%	0	0	0%	16	9	56%	0	0	0%
		11-13	0	0	0%	1	1	100%	0	0	0%	0	0	0%
	Ishnoon	14-15	0	0	0%	0	0	0%	3	3	100%	1	0	0%
	Johnson	16	0	0	0%	1	1	100%	1	0	0%	2	1	50%
		17	0	0	0%	0	0	0%	1	1	100%	0	0	0%
		14-15	0	0	0%	1	1	100%	1	0	0%	0	0	0%
	Nemaha	16	0	0	0%	0	0	0%	1	1	100%	2	2	100%
		17	0	0	0%	0	0	0%	2	2	100%	0	0	0%
D1	Pawnee	11-13	0	0	0%	0	0	0%	1	1	100%	0	0	0%
	Pawnee	16	0	0	0%	0	0	0%	2	2	100%	0	0	0%
		10 & under	0	0	0%	0	0	0%	1	0	0%	0	0	0%
	Richardson	14-15	1	0	0%	1	1	100%	3	3	100%	0	0	0%
		16	0	0	0%	2	2	100%	3	1	33%	0	0	0%
		17	0	0	0%	1	1	100%	4	2	50%	0	0	0%
		10 & under	0	0	0%	0	0	0%	1	0	0%	0	0	0%
	. II	11-13	0	0	0%	0	0	0%	4	2	50%	1	1	100%
	Saline	14-15	0	0	0%	0	0	0%	17	13	76%	0	0	0%
		16	0	0	0%	0	0	0%	21	14	67%	4	4	100%
		17	0	0	0%	0	0	0%	14	8	57%	1	1	100%
		10 & under	0	0	0%	0	0	0%	1	1	100%	0	0	0%
		11-13	0	0	0%	0	0	0%	2	2	100%	2	2	100%
	Thayer	14-15	0	0	0%	0	0	0%	4	2	50%	2	2	100%
		16	0	0	0%	0	0	0%	5	5	100%	0	0	0%
		17	2	2	100%	0	0	0%	2	2	100%	0	0	0%

						C	ounty							
ict			Tra	affic Offe	nse	Sta	atus Offei	nse	M	isdemear	nor		Felony	
District	County	Gender	# Cases	# Admit	% Admit									
	Gage	Female	0	0	0%	12	3	25%	32	10	31%	4	1	25%
		Male	0	0	0%	11	6	55%	56	26	46%	10	7	70%
		Unknown	0	0	0%	1	0	0%	0	0	0%	0	0	0%
	Jefferson	Female	0	0	0%	1	1	100%	10	6	60%	0	0	0%
		Male	0	0	0%	0	0	0%	34	24	71%	0	0	0%
		Unknown	0	0	0%	2	2	100%	3	1	33%	0	0	0%
	Johnson	Male	0	0	0%	2	2	100%	4	3	75%	2	1	50%
		Unknown	0	0	0%	0	0	0%	1	1	100%	1	0	0%
	Nemaha	Female	0	0	0%	0	0	0%	2	1	50%	0	0	0%
		Male	0	0	0%	1	1	100%	2	2	100%	2	2	100%
D1	Pawnee	Female	0	0	0%	0	0	0%	1	1	100%	0	0	0%
		Male	0	0	0%	0	0	0%	2	2	100%	0	0	0%
	Richard- son	Female	0	0	0%	0	0	0%	2	1	50%	0	0	0%
		Male	1	0	0%	4	4	100%	9	5	56%	0	0	0%
	Saline	Female	0	0	0%	0	0	0%	15	9	60%	1	1	100%
		Male	0	0	0%	0	0	0%	41	27	66%	5	5	100%
		Unknown	0	0	0%	0	0	0%	1	1	100%	0	0	0%
	Thayer	Female	0	0	0%	0	0	0%	5	5	100%	0	0	0%
		Male	1	1	100%	0	0	0%	7	5	71%	4	4	100%
		Unknown	1	1	100%	0	0	0%	2	2	100%	0	0	0%

## District 1

# Juvenile Cases and Adjudication by Case Type and Gender County

			Juvenile	e Cases a	ınd Adjı		n by Cas ounty	e Type a	and Rac	e/Ethnio	city			
ict			Tra	affic Offe	nse	Status Offense		Misdemeanor			Felony			
District	County	Race	# Cases	# Admit	% Admit	# Cases	# Admit	% Admit	# Cases	# Admit	% Admit	# Cases	# Admit	% Admit
		Black	0	0	0%	0	0	0%	2	2	100%	1	1	100%
	Gage	Hispanic	0	0	0%	1	1	100%	1	1	100%	0	0	0%
	Gage	White	0	0	0%	1	1	100%	1	0	0%	1	1	100%
		Unknown	0	0	0%	22	7	32%	84	33	39%	12	6	50%
	Jefferson	White	0	0	0%	0	0	0%	13	12	92%	0	0	0%
		Unknown	0	0	0%	3	3	100%	34	19	56%	0	0	0%
	Johnson	Hispanic	0	0	0%	0	0	0%	1	1	100%	0	0	0%
		White	0	0	0%	2	2	100%	3	3	100%	1	1	100%
		Unknown	0	0	0%	0	0	0%	1	0	0%	2	0	0%
	Nemaha	White	0	0	0%	1	1	100%	3	2	67%	2	2	100%
D1		Unknown	0	0	0%	0	0	0%	1	1	100%	0	0	0%
	Pawnee	Unknown	0	0	0%	0	0	0%	3	3	100%	0	0	0%
	Richardson	White	1	0	0%	3	3	100%	6	5	83%	0	0	0%
	Richardson	Unknown	0	0	0%	1	1	100%	5	1	20%	0	0	0%
		Am. Indian	0	0	0%	0	0	0%	1	1	100%	0	0	0%
	<b>a</b> 1	Black	0	0	0%	0	0	0%	5	4	80%	1	1	100%
	Saline	Hispanic	0	0	0%	0	0	0%	26	16	62%	0	0	0%
		White	0	0	0%	0	0	0%	17	13	76%	2	2	100%
		Unknown	0	0	0%	0	0	0%	8	3	38%	3	3	100%
		White	0	0	0%	0	0	0%	1	0	0%	1	1	100%
	Thayer	Unknown	2	2	100%	0	0	0%	13	12	92%	3	3	100%

26

## Part (b) Juveniles Prosecuted in Adult Criminal Court - Case Type

Nebraska Revised Statute 24-1007 (b) Juveniles prosecuted in adult criminal court for felonies, misdemeanors, and traffic offenses. The information shall include juveniles sentenced to terms in adult jails and prisons and juveniles placed on adult probation.

Juveniles Prosecuted in Adult Criminal Court tables consist of criminal and traffic cases in county court and criminal cases in district court that reached the point of sentencing in 2015. Cases with multiple charges are counted once per case and reported as the most severe offense. Cases for juveniles ages 13 and below must be filed and stay in juvenile court; however, judges have the authority to allow these cases in criminal court. Therefore, only juveniles ages 14 through 17 at the time of the offense appear in adult criminal court data, with rare exceptions.

	Juveniles Prosecuted in Adult Criminal Court by Case Type District											
			Α	All Cases	Т	raffic	Misde	emeanor	Fe	elony		
District	Demographic	Cohort	#	% of Total*	#	% of Cohort	#	% of Cohort	#	% of Cohort		
	Age Group	16	2	25%	0	0%	0	0%	2	67%		
		17	6	75%	0	0%	5	100%	1	33%		
	Gender	Female	1	17%	0	0%	1	20%	0	0%		
DI		Male	5	83%	0	0%	4	80%	1	100%		
D1		Unknown	2		0		0		2			
		Hispanic	2	50%	0	0%	2	50%	0	0%		
	Race/Ethnicity	White	2	50%	0	0%	2	50%	0	0%		
		Unknown	4		0		1		3			
Dis	District Total       8       100%       0       100%       5       100%       3       100%								100%			

\*Percent of total cases is calculated using the valid percent within the demographic (cases with unknown gender or unknown race/ethnicity are not included).

	Juveniles Prosecuted in Adult Criminal Court by Case Type and Age Group										
	County										
rict	County		All Cases	Traffic	Misdemeanor	Felony					
District		Cohort	# Cases	# Cases	# Cases	# Cases					
	Fillmore	17	1	0	0	1					
D1	Gage	16	2	0	0	2					
	Nemaha	17	1	0	1	0					
	Saline	17	4	0	4	0					

	Juveniles P	Prosecuted in A	dult Criminal C County	Court by Case T	ype and Gender	
rict			All Cases Traffic		Misdemeanor	Felony
District	County	Cohort	# Cases	# Cases	# Cases	# Cases
	Fillmore	Unknown	1	0	0	1
	Gage	Male	1	0	0	1
D1		Unknown	1	0	0	1
	Nemaha	Male	1	0	1	0
	Saline	Female	1	0	1	0
		Male	3	0	3	0

	Juveniles Prose	ecuted in Adult	Criminal Cour County	t by Case Type	and Race/Ethnic	city
rict	County		All Cases Traffic		Misdemeanor	Felony
District		Cohort	# Cases	# Cases	# Cases	# Cases
	Fillmore	Unknown	1	0	0	1
	Gage	Unknown	2	0	0	2
D1	Nemaha	White	1	0	1	0
		Hispanic	2	0	2	0
	Saline	White	1	0	1	0
		Unknown	1	0	1	0

# Part (b) Juveniles Prosecuted in Adult Criminal Court - Sentence

Nebraska Revised Statute 24-1007 (b) Juveniles prosecuted in adult criminal court for felonies, misdemeanors, and traffic offenses. The information shall include juveniles sentenced to terms in adult jails and prisons and juveniles placed on adult probation.

Juveniles Prosecuted in Adult Criminal Court tables include criminal and traffic cases in county court and criminal cases in district court that reached the point of sentencing in 2015. If multiple sentencing types occur within a case (ex. probation/jail), all sentencing types are included.

		Juve	niles Pros	secuted in Adult by Sentence District	Crimin	al Court				
			A	all Cases	Pro	bation		Jail	Prison	
District	Demographic	Cohort	#	% of Total*	#	% of Cohort	#	% of Cohort	#	% of Cohort
	Age Group	16	2	22%	1	50%	1	50%	0	0%
		17	7	78%	6	86%	1	14%	0	0%
		Female	2	29%	1	50%	1	50%	0	0%
DI	Gender	Male	5	71%	5	100%	0	0%	0	0%
D1		Unknown	2		1	50%	1	50%	0	0%
		Hispanic	2	40%	2	100%	0	0%	0	0%
	Race/Ethnicity	White	3	60%	2	67%	1	33%	0	0%
		Unknown	4		3	75%	1	25%	0	0
	District Total       9       100%       7       78%       2       22%       0       0%									

\*Percent of total cases is calculated using the valid percent within the demographic (cases with unknown gender or unknown race/ethnicity are not included).

	Juveniles Prose	cuted in Adu	lt Criminal Co County	ourt by Senten	ce and Age Gro	oup
District	County	Cohort	All Cases	Probation	Jail	Prison
District	County	Conort	# Cases	# Cases	# Cases	# Cases
	Fillmore	17	1	1	0	0
D1	Gage	16	2	1	1	0
	Nemaha	17	1	1	0	0
	Saline	17	5	4	1	0

	Juveniles Pro	secuted in Ad	lult Criminal ( County	Court by Sente	nce and Gende	er					
District	District County Cohort All Cases Probation Jail Prison										
District	District County Cohort # Cases # Cases # Cases # Cases										
	Fillmore	Unknown	1	1	0	0					
	Com	Male	1	1	0	0					
D1	Gage	Unknown	1	0	1	0					
	Nemaha	Male	1	1	0	0					
	Saline	Female	2	1	1	0					
		Male	3	3	0	0					

	Juveniles Prosecuted in Adult Criminal Court by Sentence and Race/Ethnicity County										
DistrictCountyAll CasesProbationJailPriso# Cases# Cases# Cases# Cases# Cases											
											Fillmore
	Gage	Unknown	2	1	1	0					
D1	Nemaha	White	1	1	0	0					
		Hispanic	2	2	0	0					
	Saline	White	2	1	1	0					
		Unknown	1	1	0	0					

## Part (c) Motions to Transfer Courts and Transfers

The data for Motions to Transfer Cases and Cases Transferred consists of county court and district court adult criminal cases and county court and separate juvenile court juvenile cases within the same county. Motions to transfer cases and cases transferred that were entered in 2015 were included in the file. Cases may have been filed previously and transferred in 2015. There can be multiple motions to transfer a case and all are reported; transfers occur once per case.

			Motio	ns to Transfe D	er Courts ai istrict	nd Transfers				
	Demographic		Juvenile Court to Adult Court				Adult Court to Juvenile Court			
District		Cohort	Motion t	o Transfer	Trans	sferred	Motion to	o Transfer	Trans	ferred
			#	%	#	%	#	%	#	%
	Age Group	14-15	0	0%	0	0%	0	0%	2	13%
		16	0	0%	0	0%	0	0%	3	20%
		17	0	0%	0	0%	5	100%	10	67%
		Female	0	0%	0	0%	0	0%	2	20%
D1	Gender	Male	0	0%	0	0%	2	100%	8	80%
		Unknown	0		0		3		5	
		Black	0	0%	0	0%	0	0%	1	9%
	Daca/Ethnicity	Hispanic	0	0%	0	0%	1	50%	4	36%
	Race/Ethnicity	White	0	0%	0	0%	1	50%	6	55%
		Unknown	0		0		2		4	
	District Total		0	100%	0	100%	4	100%	15	100%

### District 1

# Nebraska Revised Statute 24-1007 (c) The number of motions to transfer and the number of cases transferred to adult court from juvenile court and from adult criminal court to juvenile court.

Motions to Transfer Courts and Transfers by Age Group County										
			Juvenile Court	to Adult Court	Adult Court to	Juvenile Court				
District	CountyCohortMotion to TransferTransferredMotion to TransferTransfer					Transferred				
	Jefferson	17	0	0	2	4				
	Nemaha	17	0	0	0	1				
D1		17	0	0	2	5				
	Saline	14-15	0	0	0	2				
	-	16	0	0	0	3				

	Motions to Transfer Courts and Transfers by Gender County									
			Juvenile Court	to Adult Court	Adult Court to	Juvenile Court				
District County Cohort Motion to Transfer Transferred Motion to Transfer Transfer										
	Jefferson	Unknown	0	0	2	4				
	Nemaha	Male	0	0	0	1				
D1		Male	0	0	2	7				
	Saline	Unknown	0	0	0	1				
		Female	0	0	0	2				

	Motions to Transfer Courts and Transfers by Race/Ethnicity											
			County									
			Juvenile Court	to Adult Court	Adult Court to	Juvenile Court						
District	County	Cohort	Motion to Transfer	Transferred	Motion to Transfer	Transferred						
	Iefferson	White	0	0	0	1						
	Jefferson Unknown 0 0	2	3									
	Nemaha	White	0	0	0	1						
D1		Black	0	0	0	1						
	Calina	Hispanic	0	0	1	4						
	Saline	White	0	0	1	4						
		Unknown	0	0	0	1						

## Part (d) Juvenile Probation Activity - Cases

revoke probation and probation revocations, and the average length of time on probation.

Juvenile Probation Activity - <u>Cases</u> tables consist of juvenile probation cases in county court and separate juvenile court that had the following activities during the year: placed on probation, out-of-home placement, motions to revoke, probation revoked, or satisfactory release. Probation cases may have multiple motions to revoke probation and multiple probation revocations. Cases may have been ordered to probation in previous years. All probation types are included.

				Ju	venile Prol	Dation Act District	ivity - Case	28				
Dis-	Demo-	Cohort	Place Prob			f-home ment	Motio Rev	ons to roke		ation oked		actory ease
trict	graphic	Collort	# of Cases	% of Total*	# of Cases	% of Total*	# of Cases	% of Total*	# of Cases	% of Total*	# of Cases	% of Total*
		10 & under	2	1%	0	0%	0	0%	0	0%	1	1%
		11-13	32	19%	5	19%	13	23%	6	19%	22	16%
	Age Group	14-15	59	35%	14	52%	22	39%	22	71%	57	41%
		16	46	27%	5	19%	16	28%	3	10%	32	23%
		17	32	19%	3	11%	6	11%	0	0%	28	20%
		Female	43	27%	9	33%	7	12%	4	13%	41	31%
DI	Gender	Male	118	73%	18	67%	50	88%	27	87%	90	69%
D1		Unknown	10		0		0		0		9	
		Am. Indian	0	0%	0	0%	0	0%	0	0%	1	2%
		Black	6	8%	0	0%	0	0%	4	13%	1	2%
	Race/	Hispanic	21	27%	2	22%	16	41%	6	19%	20	30%
	Ethicity	White	50	65%	7	78%	22	56%	21	68%	43	65%
		Other	0	0%	0	0%	1	3%	0	0%	1	2%
		Unknown	94		18		18		0		74	
	District	Total	171	100%	27	100%	57	100%	31	100%	140	100%

\*Percent of total cases is calculated using the valid percent (cases with unknown gender or unknown race/ethnicity are not included).

32

### District 1

## Nebraska Revised Statute 24-1007 (d) Juveniles placed on juvenile probation, the number of juveniles on probation in out-of-home care, the number of juveniles completing probation, the number of motions to

		Juve	by Age	Group	S		
District	County	Age Group	Placed on Probation	Out-of-home Placement	Motions to Revoke	Probation Revoked	Satisfactory Release
		10 & under	0	0	0	0	1
		11-13	10	2	0	0	5
	Gage	14-15	17	tionPlacementRevokeRev0000202764761025102510101100100010001000100010001000100010001000100010001000100010001000100010001000111112131100	0	14	
		16	13	4	7	0	11
		17	10	2	5	0	10
		10 & under	1	0	0	0	0
		11-13	12	1	0	0	8
	Jefferson	14-15	13	2	0	0	12
		16	5	1	0	0	3
		17	7	0	0	0	3
		11-13	1	0	0	0	1
	Johnson	14-15	1	0	0	0	1
		16	2	0	0	0	1
		11-13	0	0	0	0	1
		14-15	11-1310014-151001620011-1300014-1510131620217100	13	18	4	
DI	Nemaha	16	2	0	2	Revoked     Revoked       0     0	0
D1		17	1	000020007600470125001001200110010000100100030111012136104100000	5		
	_	11-13	0	0	0	0	1
	Pawnee	16	2	0	0	0	3
		11-13	0	0	0	0	1
	D:1 1	14-15	4	0	0	0	8
	Richardson	16	5	0	3	0	3
		17	4	1	1	0	5
		11-13	6	2	13	6	5
		14-15	18	5	3	4	14
	Saline	16	15	0	4	1	10
		17	7	0	0	0	4
		10 & under	1	0	0	0	0
		11-13	3	0	0	0	0
	Thayer	14-15	5	0	0	0	4
	-	16	2	0	0	0	1
		17	3	0	0	0	1

Juvenile Probation Activity - Cases by Gender County												
District	County	Gender	Placed on Probation	Out-of-home Placement	Motions to Revoke	Probation Revoked	Satisfactory Release					
		Female	13	4	5	0	17					
	Gage	Male	36	11	13	0	23					
		Unknown	1	0	0	0	1					
		Female	10	3	0	0	5					
	Jefferson	Male	25	1	0	0	20					
		Unknown	3	0	0	0	1					
	Johnson	Male	4	0	0	0	3					
	Nemaha	Female	0	0	0	0	5					
	Nemana	Male	4	0	15	20	5					
D1	Pawnee	Female	1	0	0	0	2					
	Pawnee	Male	1	0	0	0	2					
		Female	3	1	1	0	2					
	Richardson	Male	7	0	3	0	9					
		Unknown	3	0	0	0	6					
	Saline	Female	10	1	1	4	7					
	Sanne	Male	36	6	19	7	26					
		Female	6	0	0	0	3					
	Thayer	Male	5	0	0	0	2					
		Unknown	3	0	0	0	1					

		Juve	enile Probation by Race/E Cour		S		
District	County	Gender	Placed on Probation	Out-of-home Placement	Motions to Revoke	Probation Revoked	Satisfactory Release
		Black	1	0	0	0	0
		Hispanic	0	0	0	0	2
	Gage	White	2	1	1	0	2
		Other	0	0	0	0	1
		Unknown	47	14	17	0	36
	Jefferson	White	14	1	0	0	6
	Jenerson	Unknown	24	3	0	0	20
	Talanaan	Black	0	0	0	0	1
	Johnson	White	4	0	0	0	2
-	Nemaha	White	4	0	14	20	7
		Unknown	0	0	1	0	3
D1	D	White	1	0	0	0	3
	Pawnee	Unknown	1	0	0	0	1
	Richardson	White	9	0	4	0	10
	Richardson	Unknown	4	1	0	0	7
		Am. Indian	0	0	0	0	1
		Black	5	0	0	4	0
	C - 1*	Hispanic	21	2	16	6	18
	Saline	White	15	5	3	1	13
		Other	0	0	1	0	0
	-	Unknown	5	0	0	0	1
		White	1	0	0	0	0
	Thayer	Unknown	13	0	0	0	6

## Part (d) Juvenile Probation Activity - Youth

Nebraska Revised Statute 24-1007 (d) Juveniles placed on juvenile probation, the number of juveniles on probation in out-of-home care, the number of juveniles completing probation, the number of motions to revoke probation and probation revocations, and the average length of time on probation.

The Juvenile Probation Activity - Youth data is provided from the Office of Probation's case management system, Nebraska Probation Application for Community Safety (NPACS). The table reports the number and percent of youth with various activity during the year. Youth are counted once in each category, regardless of the number of out-of-home placements, motions to revoke, or cases they may have in the court system. Age groups report age at the time of arrest, with the exception of the average length of probation, which reports age at the time of exit from probation.

	Juvenile Probation Activity - Youth													
	District													
District	Demo-	Cohort	Place Prob			f-home ment	Motio Rev		Prob Revo	ation oked	Satisfa Rele	actory ease		e Length bation*
Dist	graphic	Conort	# of Youth	% of Total	# of Youth	% of Total	# of Youth	% of Total	# of Youth	% of Total	# of Youth	% of Total	# of Youth	Months
		10 & under	1	1%	0	0%	0	0%	0	0%	2	2%	0	0
		11-13	22	22%	14	34%	3	13%	0	0%	23	24%	7	8
	Age	14-15	31	31%	19	46%	8	35%	3	100%	35	37%	32	11
	Group	16	28	28%	6	15%	8	35%	0	0%	17	18%	22	9
		17	18	18%	2	5%	4	17%	0	0%	16	17%	28	12
		18	0	0%	0	0%	0	0%	0	0%	1	1%	39	12
	Gender	Female	28	28%	15	37%	8	35%	1	33%	31	33%	41	11
	Gender	Male	72	72%	26	63%	15	65%	2	67%	63	67%	87	11
DI		Am. Indian	0	0%	0	0%	0	0%	0	0%	2	2%	2	9
		Asian/P. I.	1	1%	0	0%	1	4%	0	0%	0	0%	0	0
	Race	Black	4	4%	1	2%	1	4%	1	33%	2	2%	3	13
		White	79	79%	35	85%	15	65%	2	67%	78	83%	108	11
		Other	16	16%	5	12%	6	26%	0	0%	12	13%	15	10
	Ethnicity	Hispanic Origin	15	15%	6	15%	5	22%	0	0%	14	15%	17	11
	Ethnicity	Non-His- panic	85	85%	35	85%	18	78%	3	100%	80	85%	111	11
	Distric	t Totals	100	100%	41	100%	23	100%	3	100%	94	100%	128	11

\*Probation is terminated at 19 years of age. The age group for 18 year olds average length of probation includes 18 and 19 year olds.

Youth Level of Service/Case Management Inventory (YLS/CMI) is an assessment tool used to determine the level of risk and appropriate placement for youth on probation. The following table shows the classification results of youth upon entry and exit from probation.

	Classification based on Youth L Case Management Invent		rice/		
District	Diale Catagory	Initial Cla	ssification		
District	Risk Category	#	%	#	%
	Juvenile Community-Based Intervention (high risk)	40	40%	44	34%
D1	Juvenile Community-Based Resource (low risk)	57	57%	81	63%
	Other*	3	3%	3	2%
Total Youth		100	100%	128	100%

\*No YLS/CMI assessment completed prior to termination of probation due to a brief probation term or successful completion of pre-adjudicated services.

As a part of the Interstate Compact on the Placement of Children (ICPC), Nebraska monitors youth from out of state. These are notated in county tables as "out of state."

		Juv	enile Proba	tion Activity Coun		Age Group			
District	County	Cohort	Placed on Probation	Out-of- home Placement	Motions to Revoke	Probation Revoked	Satisfacto- ry Release	Average I Proba	
П			# of Youth	# of Youth	# of Youth	# of Youth	# of Youth	# of Youth	Months
		11-13	2	1	0	0	0	0	0
	Clay	14-15	2	1	1	0	2	1	12
	Citay	16	1	0	0	0	1	1	12
		18	0	0	0	0	0	1	34
		11-13	1	0	0	0	3	1	17
		14-15	1	1	1	0	2	2	26
	Fillmore	16	1	0	0	0	0	0	0
		17	0	0	0	0	1	2	37
		18	0	0	0	0	0	3	18
		10 & under	0	0	0	0	1	0	0
D1		11-13	8	3	0	0	4	2	6
		14-15	10	6	2	0	11	5	13
	Gage	16	11	3	4	0	9	10	8
		17	8	1	3	0	7	12	10
		18	0	0	0	0	1	15	8
		10 & Under	1	0	0	0	1	0	0
		11-13	6	3	1	0	7	1	8
	I C	14-15	3	1	1	0	3	9	11
	Jefferson	16	2	1	0	0	0	1	10
		17	1	0	0	0	0	1	6
	-	18	0	0	0	0	0	1	11
		I	1	38	Nebraska Juv	enile Justice S	System Statis	tical Annual I	Report: 201

### Juvenile Probation Activity - Youth by Age Group

				Out-of-					
District	County	Cohort	Placed on Probation	home	Motions to Revoke	Probation Revoked	Satisfacto- ry Release	Average I Proba	
Д			# of Youth	# of Youth	# of Youth	# of Youth	# of Youth	# of Youth	Months
		11-13	1	0	0	0	1	1	5
		14-15	1	1	0	0	1	0	0
	Johnson	16	2	0	0	0	1	1	13
		17	0	0	0	0	0	1	11
		18	0	0	0	0	0	2	16
		11-13	0	0	0	0	1	1	7
		14-15	3	1	0	2	1	1	13
	Nemaha	16	1	0	0	0	0	2	11
		17	0	0	0	0	2	3	8
		18	0	0	0	0	0	5	14
		11-13	1	1	0	0	1	0	0
	Nuckolls	14-15	0	1	0	0	2	3	6
		17	0	0	0	0	0	2	14
		11-13	0	0	0	0	0	1	5
	Out of State	14-15	0	0	0	0	1	0	0
ned		18	0	0	0	0	0	1	36
ntin	Pawnee	14-15	0	1	0	0	0	0	0
D1 Continued		16	1	0	0	0	1	0	0
DI		18	0	0	0	0	0	1	0
		11-13	0	0	0	0	1	0	0
		14-15	1	1	1	0	4	3	9
	Richardson	16	3	0	1	0	1	1	7
		17	5	1	1	0	4	0	0
		18	0	0	0	0	0	6	11
		11-13	2	6	2	0	5	0	0
		14-15	8	4	2	1	7	8	10
	Saline	16	6	2	3	0	4	5	10
		17	3	0	0	0	1	6	11
		18	0	0	0	0	0	3	13
		11-13	1	0	0	0	0	0	0
		14-15	2	1	0	0	1	0	0
	Thayer	16	0	0	0	0	0	1	8
		17	1	0	0	0	1	1	10
		18	0	0	0	0	0	1	6

### District 1

### County

	Juvenile Probation Activity - Youth by Gender County												
District	County	Cohort	Placed on Probation	Out-of- home Placement	Motions to Revoke	Probation Revoked	Satisfacto- ry Release	Average I Proba					
			# of Youth	# of Youth	# of Youth	# of Youth	# of Youth	# of Youth	Months				
	Clay	Female	2	1	0	0	0	0	0				
		Male	3	1	1	0	3	3	19				
	Fillmore	Female	1	0	0	0	3	3	14				
		Male	2	1	1	0	3	5	31				
	Carro	Female	9	5	3	0	13	17	9				
	Gage	Male	28	8	6	0	20	27	9				
	Jefferson	Female	6	3	2	0	2	2	21				
	Jenerson	Male	7	2	0	0	9	11	8				
	Johnson	Male	4	1	0	0	3	5	12				
	Nemaha	Female	0	0	0	0	2	4	12				
D1	Iveillana	Male	4	1	0	2	2	8	11				
	Nuckolls	Female	1	1	0	0	3	4	9				
		Male	0	1	0	0	0	1	9				
	Out of State	Female	0	0	0	0	0	1	5				
		Male	0	0	0	0	1	1	36				
	Pawnee	Female	1	1	0	0	1	1	0				
	Richardson	Female	2	1	2	0	1	1	19				
	Richardson	Male	7	1	1	0	9	9	9				
	C 1:	Female	5	3	1	1	5	7	12				
	Saline	Male	14	9	6	0	12	15	10				
	щ	Female	1	0	0	0	1	1	6				
	Thayer	Male	3	1	0	0	1	2	9				

40

	Juvenile Probation Activity - Youth by Race											
		J	uvenile Prol	oation Activ County	•	by Race						
District	County	Cohort	Placed on Probation	Out-of- home Placement	Motions to Revoke	Probation Revoked	Satisfacto- ry Release	Average I Proba				
П			# of Youth	# of Youth	# of Youth	# of Youth	# of Youth	# of Youth	Months			
	Clay	White	4	1	0	0	2	2	23			
	Clay	Other	1	1	1	0	1	1	12			
	Fillmore	White	2	1	1	0	6	8	25			
	Fillitore	Fillmore	Other	1	0	0	0	0	0			
		Am. Indian	0	0	0	0	1	1	9			
		Asian/P. I.	1	0	1	0	0	0	0			
	Gage	Black	1	0	0	0	1	1	19			
		White	35	13	8	0	29	40	9			
	-	Other	0	0	0	0	2	2	8			
		White	9	5	1	0	11	12	10			
	1	Other	4	0	1	0	0	1	7			
1	Jefferson	Black	0	0	0	0	1	1	11			
D1		White	4	1	0	0	2	4	13			
	Nemaha	White	4	1	0	2	4	12	12			
	Nuckolls	White	1	2	0	0	3	5	9			
	Out of State	White	0	0	0	0	1	2	21			
	Pawnee	White	1	1	0	0	1	1	0			
	Richardson	White	9	2	3	0	10	10	10			
		Am. Indian	0	0	0	0	1	1	9			
	a 1:	Black	3	1	1	1	0	1	9			
	Saline	White	7	7	2	0	7	9	11			
		Other	9	4	4	0	9	11	11			
	Thayer	White	3	1	0	0	2	3	8			
		Other	1	0	0	0	0	0	0			

Nebraska Juvenile Justice System Statistical Annual Report: 2015

Juvenile Probation Activity - Youth by Ethnicity County												
District	County	Cohort	Placed on Probation	Out-of- home Placement	Motions to Revoke	Probation Revoked	Satisfactory Release	Average L Probat	•			
			# of Youth	# of Youth	# of Youth	# of Youth	# of Youth	# of Youth	Months			
	Clay	Hispanic Origin	1	1	1	0	1	1	12			
	Clay	Non-Hispanic	4	1	0	0	2	2	23			
	Fillmore	Hispanic Origin	1	0	0	0	0	0	0			
	Fillmore	Non-Hispanic	2	1	1	0	6	8	25			
	Gage	Hispanic Origin	1	1	0	0	2	2	8			
	Gage	Non-Hispanic	36	12	9	0	31	42	9			
	Jefferson	Hispanic Origin	2	0	0	0	0	1	7			
	Jefferson	Non-Hispanic	11	5	2	0	11	12	10			
D1	Johnson	Non-Hispanic	4	1	0	0	3	5	12			
	Nemaha	Non-Hispanic	4	1	0	2	4	12	12			
	Nuckolls	Non-Hispanic	1	2	0	0	3	5	9			
	Out of State	Non-Hispanic	0	0	0	0	1	2	21			
	Pawnee	Non-Hispanic	1	1	0	0	1	1	0			
	Richardson	Non-Hispanic	9	2	3	0	10	10	10			
	Saline	Hispanic Origin	10	4	4	0	11	13	11			
	Saline	Non-Hispanic	9	8	3	1	6	9	9			
	Thayer	Non-Hispanic	4	1	0	0	2	3	8			

## Part (e) Juveniles With Access to Counsel

court, both appointed and retained.

The Juveniles with Access to Counsel table displays the percent of juveniles represented by an attorney in criminal cases from county court and district court and juvenile cases from county court and separate juvenile court. Data includes new cases filed and cases transfered from one county to another during calendar year 2015. Cases filed in 2015 may not have reached the sentencing/adjudication stage of proceedings.

				Juveniles W	Vith Access District	to Counsel				
				Criminal C	Court Cases			Juvenile C	Court Cases	
District	Demo- graphic	Cohort	Total Criminal Court Cases	# Without Counsel	# With Counsel	% With Counsel	Total Juvenile Court Cases	# Without Counsel	# With Counsel	% With Counsel
		10 & under	0	0	0	0%	4	3	1	25%
		11-13	0	0	0	0%	42	26	16	38%
	Age Group	14-15	1	1	0	0%	97	68	29	30%
		16	12	9	3	25%	91	59	32	35%
		17	37	27	10	27%	91	54	37	41%
		Female	10	10	0	0%	97	72	25	26%
D1	Gender	Male	31	23	8	26%	210	125	85	40%
		Unknown	9	4	5	56%	18	13	5	28%
		Am. Indian	0	0	0	0%	1	1	0	0%
	D (D1	Black	0	0	0	0%	9	6	3	33%
	Race/Eth- nicity	Hispanic	7	4	3	43%	34	22	12	35%
		White	24	22	2	8%	64	40	24	38%
		Unknown	19	11	8	42%	217	141	76	35%
	District Tot	al	50	37	13	26%	315	203	112	36%

## District 1

### Nebraska Revised Statute 24-1007 (e) juveniles with and without access to counsel in juvenile and adult

					County					
					Court Cases			Juvenile Co	urt Cases	1
District	County	Cohort	Total Cases	# Without Counsel	# With Counsel	% With Counsel	Total Cases	# Without Counsel	# With Counsel	% With Counse
	Fillmore	17	1	0	1	100%	0	0	0	0%
-		11-13	0	0	0	0%	19	11	8	42%
	Cago	14-15	0	0	0	0%	44	30	14	32%
	Gage	16	4	1	3	75%	28	17	11	39%
		17	5	4	1	20%	44	26	18	41%
		10 & under	0	0	0	0%	1	0	1	100%
		11-13	0	0	0	0%	13	9	4	31%
	Jefferson	14-15	0	0	0	0%	14	12	2	14%
		16	1	1	0	0%	12	8	4	33%
		17	9	6	3	33%	18	9	9	50%
-		11-13	0	0	0	0%	1	0	1	100%
	- 1	14-15	0	0	0	0%	4	3	1	25%
	Johnson	16	0	0	0	0%	4	3	1	25%
		17	1	1	0	0%	1	1	0	0%
-	Nemaha	14-15	0	0	0	0%	2	2	0	0%
		16	2	2	0	0%	3	0	3	100%
5.		17	4	4	0	0%	2	2	0	0%
D1 -		11-13	0	0	0	0%	1	1	0	0%
	Pawnee	16	1	1	0	0%	3	3	0	0%
-		10 & under	0	0	0	0%	1	1	0	0%
	Richard-	14-15	1	1	0	0%	5	5	0	0%
	son	16	0	0	0	0%	6	6	0	0%
		17	2	2	0	0%	5	2	3	60%
_		10 & under	0	0	0	0%	1	1	0	0%
		11-13	0	0	0	0%	5	2	3	60%
	Saline	14-15	0	0	0	0%	20	10	10	50%
	Jaime	14-15	4	4	0	0%	20	16	10	45%
		17	14	9	5	36%	16	11	5	31%
-		10 & under	0	0	0	0%	10	1	0	0%
		11-13	0	0	0	0%	3	3	0	0%
	Thayer	14-15	0	0	0	0%	8	6	2	25%
		16	0	0	0	0%	6	6	0	0%
		17	1	1	0	0%	5	3	2	40%

			Juvenil	es With Acc	cess to Cour County	nsel by Geno	ler			
				Criminal (	Court Cases			Juvenile Co	urt Cases	
District	County	Cohort	Total Cases	# Without Counsel	# With Counsel	% With Counsel	Total Cases	# Without Counsel	# With Counsel	% With Counsel
	Fillmore	Unknown	1	0	1	100%	0	0	0	0%
-		Female	0	0	0	0%	53	38	15	28%
	Gage	Male	4	3	1	25%	82	46	36	44%
		Unknown	5	2	3	60%	0	0	0	0%
-		Female	1	1	0	0%	14	10	4	29%
	Jefferson	Male	6	4	2	33%	38	24	14	37%
		Unknown	3	2	1	33%	6	4	2	33%
	T - 1	Male	1	1	0	0%	8	6	2	25%
	Johnson	Unknown	0	0	0	0%	2	1	1	50%
-	Nemaha	Female	1	1	0	0%	2	2	0	0%
D1	Nemana	Male	5	5	0	0%	5	2	3	60%
	Pawnee	Female	1	1	0	0%	1	1	0	0%
	Pawnee	Male	0	0	0	0%	3	3	0	0%
-	D:1 1	Female	2	2	0	0%	2	0	2	100%
	Richardson	Male	1	1	0	0%	15	14	1	7%
-		Female	5	5	0	0%	19	15	4	21%
	Saline	Male	13	8	5	38%	51	24	27	53%
		Unknown	0	0	0	0%	1	1	0	0%
-		Female	0	0	0	0%	6	6	0	0%
	Thayer	Male	1	1	0	0%	8	6	2	25%
		Unknown	0	0	0	0%	9	7	2	22%

44

Nebraska Juvenile Justice System Statistical Annual Report: 2015

			luveniles V		to Counsel County	by Race/Etl	nnicity			
				Criminal C	Court Cases			Juvenile Co	urt Cases	
District	County	Cohort	Total Cases	# Without Counsel	# With Counsel	% With Counsel	Total Cases	# Without Counsel	# With Counsel	% With Counsel
	Fillmore	Unknown	1	0	1	100%	0	0	0	0%
		Black	0	0	0	0%	3	0	3	100%
	Cara	Hispanic	0	0	0	0%	2	1	1	50%
	Gage	White	4	3	1	25%	3	1	2	67%
		Unknown	5	2	3	60%	127	82	45	35%
	Jefferson	White	2	1	1	50%	15	11	4	27%
	Jenerson	Unknown	8	6	2	25%	43	27	16	37%
		Hispanic	0	0	0	0%	1	1	0	0%
	Johnson Nemaha	White	1	1	0	0%	6	5	1	17%
		Unknown	0	0	0	0%	3	1	2	67%
		White	5	5	0	0%	6	3	3	50%
D1	Nemaha	Unknown	1	1	0	0%	1	1	0	0%
DI	L	White	1	1	0	0%	1	1	0	0%
	Pawnee	Unknown	0	0	0	0%	3	3	0	0%
	D: 1 1	White	3	3	0	0%	10	9	1	10%
	Richardson	Unknown	0	0	0	0%	7	5	2	29%
		Am. Indian	0	0	0	0%	1	1	0	0%
		Black	0	0	0	0%	6	6	0	0%
	Saline	Hispanic	7	4	3	43%	31	20	11	35%
		White	7	7	0	0%	21	8	13	62%
		Unknown	4	2	2	50%	12	5	7	58%
	71	White	1	1	0	0%	2	2	0	0%
	Thayer	Unknown	0	0	0	0%	21	17	4	19%

## Part (a) Adjudication of Juvenile Petitions

Nebraska Revised Statute 24-1007 (a) Juveniles prosecuted in juvenile court under subdivision (1), (2), (3), or (4) of section 43-247, including the total number of filings and adjudications.

The Juvenile Petitions and Adjudications tables report the number of new juvenile cases and corresponding percent of adjudications by case type and demographic for cases filed in 2015. The data consists of both county court and separate juvenile court cases. Cases with multiple charges, pleas or findings are counted once per case. Supplemental petitions are not included in this data set. Cases filed in November or December of 2015 may not have reached the adjudication stage of proceedings.

			Numl	ber of Ju	venile Ca	ases and Distri	•	ation by	Case Typ	oe			
	Demo-	Tr	affic Offer	nse	St	atus Offer	ıse	М	isdemean	or		Felony	
District	graphic	# Cases	# Admit	% Admit	# Cases	# Admit	% Admit	# Cases	# Admit	% Admit	# Cases	# Admit	% Admit
	10 & under	0	0	0%	0	0	0%	1	0	0%	0	0	0%
	11-13	0	0	0%	5	0	0%	21	10	48%	4	0	0%
	14-15	1	1	100%	15	7	47%	98	54	55%	20	11	55%
	16	2	0	0%	24	15	63%	124	91	73%	26	19	73%
	17	0	0	0%	15	7	47%	123	74	60%	13	11	85%
	Female	1	0	0%	27	10	37%	117	76	65%	11	6	55%
	Male	2	1	50%	30	18	60%	242	149	62%	51	34	67%
D2	Unknown	0	0	0%	2	1	50%	8	4	50%	1	1	100%
	Am. Indian	0	0	0%	2	1	50%	3	2	67%	0	0	0%
	Asian/P. I.	0	0	0%	0	0	0%	1	1	100%	0	0	0%
	Black	0	0	0%	3	3	100%	33	17	52%	6	4	67%
	Hispanic	0	0	0%	1	0	0%	3	3	100%	0	0	0%
	White	3	1	33%	19	8	42%	216	148	69%	36	21	58%
	Other	0	0	0%	0	0	0%	19	10	53%	1	1	100%
	Unknown	0	0	0%	34	17	50%	92	48	52%	20	15	75%
Distr	rict Total	3	1	33%	59	29	49%	367	229	62%	63	41	65%

	Juvenile Cases and Adjudication by Case Type and Age Group													
	Juvenile Cases and Adjudication by Case Type and Age Group County													
ict		1 00	Tra	affic Offe	nse	Sta	atus Offer	nse	Μ	isdemear	nor		Felony	
District	County	Age Group	#	#	%	#	#	%	#	#	%	#	#	%
D		Group	Cases	Admit	Admit	Cases	Admit	Admit	Cases	Admit	Admit	Cases	Admit	Admit
		10 & under	0	0	0%	0	0	0%	1	0	0%	0	0	0%
	0	11-13	0	0	0%	4	0	0%	7	5	71%	1	0	0%
	Cass	14-15	0	0	0%	2	1	50%	14	6	43%	4	2	50%
	-	16	0	0	0%	6	5	83%	13	12	92%	4	3	75%
		17	0	0	0%	3	2	67%	21	12	57%	3	3	100%
Da		11-13	0	0	0%	1	0	0%	3	0	0%	0	0	0%
D2	Otar	14-15	0	0	0%	4	1	25%	11	1	9%	3	3	100%
	Otoe	16	0	0	0%	4	1	25%	15	9	60%	3	2	67%
		17	0	0	0%	5	1	20%	14	6	43%	3	2	67%
		11-13	0	0	0%	0	0	0%	11	5	45%	3	0	0%
	Compy	14-15	1	1	100%	9	5	56%	73	47	64%	13	6	46%
	Sarpy	16	2	0	0%	14	9	64%	96	70	73%	19	14	74%
		17	0	0	0%	7	4	57%	88	56	64%	7	6	86%

	Juvenile Cases and Adjudication by Case Type and Race/Ethnicity County													
						Co	ounty							
ict			Tr	affic Offe	nse	Sta	tus Offer	nse	M	isdemear	nor		Felony	
District	County	Race	#	#	%	#	#	%	#	#	%	#	#	%
Д			Cases	Admit	Admit	Cases	Admit	Admit	Cases	Admit	Admit	Cases	Admit	Admit
		Black	0	0	0%	0	0	0%	1	1	100%	0	0	0%
	Cass	Hispanic	0	0	0%	1	0	0%	2	2	100%	0	0	0%
	Cass	White	0	0	0%	6	4	67%	26	18	69%	7	5	71%
		Unknown	0	0	0%	8	4	50%	27	14	52%	5	3	60%
	Otoe	White	0	0	0%	0	0	0%	7	5	71%	0	0	0%
	Olde	Unknown	0	0	0%	14	3	21%	36	11	31%	9	7	78%
D2		Am. Indian	0	0	0%	2	1	50%	3	2	67%	0	0	0%
		Asian/P. I.	0	0	0%	0	0	0%	1	1	100%	0	0	0%
	0	Black	0	0	0%	3	3	100%	32	16	50%	6	4	67%
	Sarpy	Hispanic	0	0	0%	0	0	0%	1	1	100%	0	0	0%
		White	3	1	33%	13	4	31%	183	125	68%	29	16	55%
		Other	0	0	0%	0	0	0%	19	10	53%	1	1	100%
		Unknown	0	0	0%	12	10	83%	29	23	79%	6	5	83%

			Juv	enile Ca	ises and	-	cation by ounty	v Case T	ype and	Gender	•			
ict			Tra	affic Offer	nse	Sta	tus Offei	nse	M	isdemear	nor		Felony	
District	County	Gender	#	#	%	#	#	%	#	#	%	#	#	%
D			Cases	Admit	Admit	Cases	Admit	Admit	Cases	Admit	Admit	Cases	Admit	Admit
		Female	0	0	0%	7	3	43%	20	14	70%	1	1	100%
	Cass	Male	0	0	0%	8	5	63%	35	21	60%	10	6	60%
		Unknown	0	0	0%	0	0	0%	1	0	0%	1	1	100%
		Female	0	0	0%	6	1	17%	16	8	50%	1	1	100%
D2	Otoe	Male	0	0	0%	6	1	17%	22	6	27%	8	6	75%
		Unknown	0	0	0%	2	1	50%	5	2	40%	0	0	0%
		Female	1	0	0%	14	6	43%	81	54	67%	9	4	44%
	Sarpy	Male	2	1	50%	16	12	75%	185	122	66%	33	22	67%
		Unknown	0	0	0%	0	0	0%	2	2	100%	0	0	0%

48

Nebraska Juvenile Justice System Statistical Annual Report: 2015

## Part (b) Juveniles Prosecuted in Adult Criminal Court - Case Type

Nebraska Revised Statute 24-1007 (b) Juveniles prosecuted in adult criminal court for felonies, misdemeanors, and traffic offenses. The information shall include juveniles sentenced to terms in adult jails and prisons and juveniles placed on adult probation.

Juveniles Prosecuted in Adult Criminal Court tables consist of criminal and traffic cases in county court and criminal cases in district court that reached the point of sentencing in 2015. Cases with multiple charges are counted once per case and reported as the most severe offense. Cases for juveniles ages 13 and below must be filed and stay in juvenile court; however, judges have the authority to allow these cases in criminal court. Therefore, only juveniles ages 14 through 17 at the time of the offense appear in adult criminal court data, with rare exceptions.

		Juve	niles Pros	secuted in Adult by Case Type District		al Court					
			A	all Cases	Ti	raffic	Misde	emeanor	Fe	elony	
District	Demographic	Cohort	#	% of Total*	#	% of Cohort	#	% of Cohort	#	% of Cohort	
	Ago Croup	16	2	12%	0	0%	0	0%	2	20%	
	Age Group	17	15	88%	0	0%	7	100%	8	80%	
		Female	1	6%	0	0%	1	14%	0	0%	
	Gender	Male	15	94%	0	0%	6	86%	9	100%	
D2		Unknown	1		0		0		1		
		Black	2	13%	0	0%	1	14%	1	11%	
	D /D/1 * */	White	12	75%	0	0%	4	57%	8	89%	
	Race/Ethnicity	Other	2	13%	0	0%	2	29%	0	0%	
		Unknown	1		0		0		1		
Dis	District Total       17       100%       0       100%       7       100%       10       100%										

\*Percent of total cases is calculated using the valid percent within the demographic (cases with unknown gender or unknown race/ethnicity are not included).

	Juveniles Prose	cuted in Adu	lt Criminal Co County	ourt by Case T	ype and Age Gi	coup
rict			All Cases	Traffic	Misdemeanor	Felony
District	County	Cohort	# Cases	# Cases	# Cases	# Cases
	Casa	16	1	0	0	1
	Cass	17	1	0	1	0
D2	Otoe	17	1	0	0	1
	Commer	16 1		0	0	1
	Sarpy	17	13	0	6	7

	Juveniles P	rosecuted in A	dult Criminal C County	Court by Case T	ype and Gender			
rict			All Cases	Traffic	Misdemeanor	Felony		
District	County	Cohort	# Cases	# Cases	# Cases	# Cases		
	Cass	Male	2	0	1	1		
D	Otoe	Unknown	1	0	0	1		
D2	Commer	Female	1	0	1	0		
Sarpy       Male       13       0       5       8								

	Juveniles Prose	cuted in Adult	Criminal Cour County	t by Case Type	and Race/Ethnic	city
rict			All Cases	Traffic	Misdemeanor	Felony
District	County	Cohort	# Cases	# Cases	# Cases	# Cases
	Cass	White	2	0	1	1
	Otoe	Unknown	1	0	0	1
D2		Black	2	0	1	1
	Sarpy	White	10	0	3	7
		Other	2	0	2	0

## Part (b) Juveniles Prosecuted in Adult Criminal Court - Sentence

Nebraska Revised Statute 24-1007 (b) Juveniles prosecuted in adult criminal court for felonies, misdemeanors, and traffic offenses. The information shall include juveniles sentenced to terms in adult jails and prisons and juveniles placed on adult probation.

Juveniles Prosecuted in Adult Criminal Court tables include criminal and traffic cases in county court and criminal cases in district court that reached the point of sentencing in 2015. If multiple sentencing types occur within a case (ex. probation/jail), all sentencing types are included.

Juveniles Prosecuted in Adult Criminal Court by Sentence District												
			A	ll Cases	Pro	Probation Jail		Р	rison			
District Demographic		Cohort	#	% of Total*	#	% of Cohort	#	% of Cohort	#	% of Cohort		
	A an Canada	16	2	11%	0	0%	0	0%	2	100%		
	Age Group	17	16	89%	8	50%	4	25%	4	25%		
		Female	1	6%	1	100%	0	0%	0	0%		
	Gender	Male	16	94%	7	44%	4	25%	5	31%		
D2		Unknown	1		0	0%	0	0%	1	100%		
		Black	2	12%	1	50%	0	0%	1	50%		
	D (D(1 : :)	White	13	76%	5	38%	4	31%	4	31%		
	Race/Ethnicity	Other	2	12%	2	100%	0	0%	0	0%		
	-	Unknown	1		0	0%	0	0%	1	100%		
	District Total		18	100%	0	0%	0	0%	0	0%		

\*Percent of total cases is calculated using the valid percent within demographic(cases with unknown gender or unknown race/ethnicity are not included).

D

	Juveniles Prose	cuted in Adu	lt Criminal Co County	ourt by Senten	ce and Age Gro	oup		
District	Country	Cohort	All Cases	Probation	Jail	Prison		
District	County	Conort	# Cases	# Cases	# Cases	# Cases		
	Cass	16	16 1		0	1		
	Cass	17	1	1	0	0		
D2	Otoe	17	1	0	0	1		
	0	16 1		0	0	1		
	Sarpy	17	14	7	4	3		

Juveniles Prosecuted in Adult Criminal Court by Sentence and Gender County											
District	County	Cohort	All Cases	Probation	Jail	Prison					
)15t11ct	County	Conort	# Cases	# Cases	# Cases	# Cases					
	Cass	Male	2	1	0	1					
Da	Otoe	Unknown	1	0	0	1					
D2	0	Female	1	1	0	0					
	Sarpy	Male	14	6	4	4					

	Juveniles Prosecuted in Adult Criminal Court by Sentence and Race/Ethnicity County												
District	Country	Cohort	All Cases	Probation	Jail	Prison							
District	County	Conort	# Cases	# Cases	# Cases	# Cases							
	Cass	White	2	1	0	1							
	Otoe	Unknown	Unknown 1 0		0	1							
D2		Black	2	1	0	1							
	Sarpy	White	11	4	4	3							
		Other	2	2	0	0							

## Part (c) Motions to Transfer Courts and Transfers

Nebraska Revised Statute 24-1007 (c) The number of motions to transfer and the number of cases transferred to adult court from juvenile court and from adult criminal court to juvenile court.

The data for Motions to Transfer Cases and Cases Transferred consists of county court and district court adult criminal cases and county court and separate juvenile court juvenile cases within the same county. Motions to transfer cases and cases transferred that were entered in 2015 were included in the file. Cases may have been filed previously and transferred in 2015. There can be multiple motions to transfer a case and all are reported; transfers occur once per case.

Motions to Transfer Courts and Transfers District											
					Court to Court			Adult Court to Juvenile Court			
District	Demographic	Cohort	Motion to	o Transfer	Trans	sferred	Motion to	Iotion to Transfer T		ferred	
			#	%	#	%	#	%	#	%	
		14-15	0	0%	0	0%	1	17%	1	11%	
	Age Group	16	0	0%	0	0%	2	33%	1	11%	
		17	3	100%	0	0%	3	50%	7	78%	
		Female	0	0%	0	0%	0	0%	2	22%	
D2	Gender	Male	3	100%	0	0%	5	100%	7	78%	
		Unknown	0		0		1		0		
		Black	2	100%	0	0%	0	0%	0	0%	
	Race/Ethnicity	White	0	0%	0	0%	5	100%	9	100%	
		Unknown	1		0		1		0		
	District Total		3	100%	0	100%	6	100%	9	100%	

	М	otions to Transfe	r Courts and Tr County	ransfers by Age	e Group				
			Juvenile Court	to Adult Court	Adult Court Adult Court to Juvenile Co				
District	County	Cohort	Motion to Transfer	Transferred	Motion to Transfer	Transferred			
	Otoe	17	1	0	1	1			
Da		16	0	0	2	1			
D2	Sarpy	14-15	0	0	1	1			
		17	2	0	2	6			

	Motions to Transfer Courts and Transfers by Gender County											
			Juvenile Court	to Adult Court	Adult Court to	Juvenile Court						
District	County	Cohort	Motion to Transfer	Transferred	Motion to Transfer	Transferred						
	Otoe	Unknown	0	0	1	0						
		Female	0	0	0	1						
D2		Male	1	0	0	0						
	Sarpy	Male	2	0	5	7						
	Sarpy	Female	0	0	0	1						

	Mot	tions to Transfer (	Courts and Tra County	nsfers by Race/	'Ethnicity		
			Juvenile Court	enile Court to Adult Court Adult Court to Juve			
District	County	Cohort	Motion to Transfer	Transferred	Motion to Transfer	Transferred	
	Otoe	White	0	0	0	1	
		Unknown	1	0	1	0	
D2	C	Black	2	0	0	0	
	Sarpy	White	0	0	5	8	

### Part (d) Probation - Cases

Nebraska Revised Statute 24-1007 (d) Juveniles placed on juvenile probation, the number of juveniles on probation in out-of-home care, the number of juveniles completing probation, the number of motions to revoke probation and probation revocations, and the average length of time on probation.

Juvenile Probation Activity - <u>Cases</u> tables consist of juvenile probation cases in county court and separate juvenile court that had the following activities during the year: placed on probation, out-of-home placement, motions to revoke, probation revoked, or satisfactory release. Probation cases may have multiple motions to revoke probation and multiple probation revocations. Cases may have been ordered to probation in previous years. All probation types are included.

				Ju	venile Pro	bation Distri	Activity - Case .ct	S					
Dis-	Demo-	Cohort		ced on bation		f-home ement	e Motio Reve			bation voked		Satisfactory Release	
trict	graphic	Conort	# of Cases	% of Total*	# of Cases	% o Tota		% of Total*	# of Cases	% of Total		% of Total*	
		11-13	14	5%	3	9%	14	11%	0	0%	13	7%	
	Age	14-15	80	29%	15	43%	6 49	40%	0	0%	67	36%	
	Group	16	101	37%	9	26%	6 30	25%	0	0%	62	33%	
		17	79	29%	8	23%	6 29	24%	6	100%	ó 44	24%	
		Female	82	31%	11	34%	6 31	27%	0	0%	56	32%	
	Gender	Male	182	69%	21	66%	6 82	73%	6	0%	117	68%	
		Unknown	10		3		9		0		13		
D2		Am. Indian	2	1%	0	0%	0	0%	0	0%	1	1%	
		Asian/P. I.	1	0%	0	0%	0	0%	0	0%	1	1%	
		Black	19	9%	1	4%	8	9%	0	0%	14	10%	
	Race/	Hispanic	5	2%	1	4%	4	4%	4	67%	1	1%	
	Ethicity	White	173	84%	22	88%	6 76	85%	2	33%	126	86%	
		Other	6	3%	1	4%	1	1%	0	0%	4	3%	
		Unknown	68		10		33		0		39		
	District	Total	274	100%	35	1009	% 122	100%	6	100%	6 <u>186</u>	100%	
ercei	nt of total c	ases is calculat	ed using	the valid pe	ercent (cas	es with	unknown gen	der or unk	nown ra	ce/ethnic	city are not inc	luded).	
				Ju		bation y Age ( Coun		es					
	District	County	τ	Age Group	Place Proba		Out-of-home Placement	Motions Revok		obation evoked	Satisfactory Release		
				11-13	7		3	2		0	4		
		Com		14-15	10	)	3	0		0	7		
		Cass		16	21		3	3		0	7		
				17	14	Ł	2	1		0	6		
				11-13	1		0	4		0	0		
	Da	0		14-15	5		1	5		0	6		
	D2	Otoe		16	11		1	5		0	10		
				17	9		1	1		0	5		
				11-13	6		0	8		0	9		
				14-15	65		11	44		0	54		
		Sarpy								0		-	
		July		16	69	)	5	22		0	45		

56

		Juve	nile Probation by Ge Cou		S		
District	County	Gender	Placed on Probation	Out-of-home Placement	Motions to Revoke	Probation Revoked	Satisfactory Release
		Female	16	3	2	0	5
	Cass	Male	32	6	4	0	19
		Unknown	4	2	0	0	0
		Female	10	1	1	0	3
D2	Otoe	Male	12	1	5	0	6
		Unknown	4	1	9	0	12
		Female	56	7	28	0	48
	Sarpy	Male	138	14	73	6	92
	17	Unknown	2	0	0	0	1

		Juve		Activity - Case	S								
	by Race/Ethnicity County												
District	County	Gender	Placed on Probation	Out-of-home Placement	Motions to Revoke	Probation Revoked	Satisfactory Release						
		Hispanic	3	0	0	0	1						
	Cass	White	42	8	6	0	22						
		Unknown	7	3	0	0	1						
		Hispanic	1	0	0	0	0						
	Otoe	White	5	0	3	0	5						
		Unknown	20	3	12	0	16						
D2		Am. Indian	2	0	0	0	1						
		Asian/P. I.	1	0	0	0	1						
		Black	19	1	8	0	14						
	Sarpy	Hispanic	1	1	4	4	0						
		White	126	14	67	2	99						
	_	Other	6	1	1	0	4						
		Unknown	41	4	21	0	22						

Nebraska Juvenile Justice System Statistical Annual Report: 2015

### Part (d) Probation - Youth

Nebraska Revised Statute 24-1007 (d) Juveniles placed on juvenile probation, the number of juveniles on probation in out-of-home care, the number of juveniles completing probation, the number of motions to revoke probation and probation revocations, and the average length of time on probation.

The Juvenile Probation Activity - Youth data is provided from the Office of Probation's case management system, Nebraska Probation Application for Community Safety (NPACS). The table reports the number and percent of youth with various activity during the year. Youth are counted once in each category, regardless of the number of out-of-home placements, motions to revoke, or cases they may have in the court system. Age groups report age at the time of arrest, with the exception of the average length of probation, which reports age at the time of exit from probation.

					Juvenile	e Probati Di	on Activ strict	rity - You	ıth					
District	Demo-	Cohort	Place Prob			-home ment				Satisfactory Release		-	e Length bation*	
Dist	graphic	Conort	# of Youth	% of Total	# of Youth	% of Total	# of Youth	% of Total	# of Youth	% of Total	# of Youth	% of Total	# of Youth	Months
		11-13	11	4%	34	26%	9	13%	1	50%	17	8%	2	8
		14-15	73	29%	54	42%	28	40%	0	0%	77	38%	30	9
	Age Group	16	99	39%	29	22%	23	33%	1	50%	65	32%	46	8
		17	72	28%	12	9%	10	14%	0	0%	44	22%	86	8
		18	0	0%	0	0%	0	0%	0	0%	0	0%	84	10
	Gender	Female	89	35%	41	32%	25	36%	0	0%	64	32%	75	7
5		Male	166	65%	88	68%	45	64%	2	100%	139	68%	173	10
D2		Am. Indian	2	1%	3	2%	0	0%	0	0%	1	0%	4	13
	D	Black	12	5%	16	12%	8	11%	1	50%	14	7%	19	13
	Race	White	194	76%	97	75%	50	71%	1	50%	158	78%	187	9
		Other	47	18%	13	10%	12	17%	0	0%	30	15%	38	8
	Etherisit	Hispanic Origin	44	17%	15	12%	9	13%	0	0%	26	13%	32	10
	Ethnicity	Non-His- panic	211	83%	114	88%	61	87%	2	100%	177	87%	216	9
Dis	trict Totals		255	100%	129	100%	70	100%	2	100%	203	100%	248	9

\*Probation is terminated at 19 years of age. The age group for 18 year olds average length of probation includes 18 and 19 year olds.

Youth Level of Service/Case Management Inventory (YLS/CMI) is an assessment tool used to determine the level of risk and appropriate placement for youth on probation. The following table shows the classification results of youth upon entry and exit from probation.

	Classification based on Youth Level of Service/ Case Management Inventory Level											
District	District Risk Category Initial Classification Final Classification											
District	Risk Category	#	%	#	%							
	Juvenile Community-Based Intervention (high risk)	86	34%	84	34%							
D2	Juvenile Community-Based Resource (low risk)	161	63%	158	64%							
	Other*	8	3%	6	2%							
Total Youth		255	100%	248	100%							

\*No YLS/CMI assessment completed prior to termination of probation due to a brief probation term or successful completion of pre-adjudicated services.

As a part of the Interstate Compact on the Placement of Children (ICPC), Nebraska monitors youth from out of state. These are notated in county tables as "out of state."

		Juv	venile Proba	tion Activity Coun		Age Group			
District	County	Cohort	Placed on Probation	Out-of- home Placement	Motions to Revoke	Probation Revoked	Satisfacto- ry Release	Average I Proba	
Π			# of Youth	# of Youth	# of Youth	# of Youth	# of Youth	# of Youth	Months
		11-13	6	9	1	0	6	2	8
		14-15	12	6	0	0	8	4	8
	Cass	16	16	11	2	1	9	6	9
		17	14	4	1	0	7	9	6
		18	0	0	0	0	0	13	12
		11-13	1	4	2	0	0	0	0
		14-15	5	5	2	0	9	3	7
	Otoe	16	8	4	2	0	4	1	6
		17	5	0	0	0	3	8	15
D2		18	0	0	0	0	0	8	11
		11-13	1	1	0	0	0	0	0
		16	1	0	0	0	1	0	0
	Out of State	17	0	0	0	0	1	1	6
		18	0	0	0	0	0	1	17
		11-13	3	20	6	1	11	0	0
		14-15	56	43	26	0	60	23	9
	Sarpy	16	74	14	19	0	51	39	8
		17	53	8	9	0	33	68	8
		18	0	0	0	0	0	62	10

### District 2

	Juvenile Probation Activity - Youth by Gender County													
District	County	Cohort	Placed on Probation	Out-of- home Placement	Motions to Revoke	Probation Revoked	Satisfacto- ry Release	Average I Proba						
П			# of Youth	# of Youth	# of Youth	# of Youth	# of Youth	# of Youth	Months					
	Com	Female	17	8	1	0	9	10	8					
	Cass	Male	31	22	3	1	21	24	9					
	0	Female	9	2	1	0	2	4	8					
5	Otoe	Otoe	Otoe	Otoe	Male	10	11	5	0	14	16	12		
D2		Female	1	1	0	0	0	0	0					
	Out of State	Male	1	0	0	0	2	2	12					
	Sarpy	Female	62	30	23	0	53	61	7					
		Male	124	55	37	1	102	131	9					

	Juvenile Probation Activity - Youth by Race County													
District	County	Cohort	Placed on Probation	Out-of- home Placement	Motions to Revoke	Probation Revoked	Satisfacto- ry Release	Average I Proba	U U					
П			# of Youth	# of Youth	# of Youth	# of Youth	# of Youth	# of Youth	Months					
	Cass	White	47	28	4	1	29	33	9					
	Cass	Other	1	2	0	0	1	1	5					
	Otoe	White	17	12	6	0	16	20	12					
		Other	2	1	0	0	0	0	0					
D2	Out of State	White	2	1	0	0	2	2	12					
		Am. Indian	2	3	0	0	1	4	13					
	6	Black	12	16	8	1	14	19	13					
	Sarpy	White	128	56	40	0	111	132	8					
		Other	44	10	12	0	29	37	8					

		Juven	ile Probatio	n Activity - County	Youth by E	thnicity						
District	County	Cohort	Placed on Probation	Out-of- home Placement	Motions to Revoke	Probation Revoked	Satisfactory Release	Average L Probat	•			
П	# of Youth# of Youth# of Youth# of Youth# of Youth# of YouthMonth											
	Cass	Hispanic Origin	2	2	0	0	1	1	5			
	Cass	Non-Hispanic	46	28	4	1	29	33	9			
	Otoe	Hispanic Origin	2	2	1	0	0	0	0			
D2	0100	Non-Hispanic	17	11	5	0	16	20	12			
	Out of State	Hispanic Origin	1	0	0	0	1	1	6			
	Out of State	Non-Hispanic	1	1	0	0	1	1	17			
	Compy	Hispanic Origin	39	11	8	0	24	30	10			
	Sarpy	Non-Hispanic	147	74	52	1	131	162	8			
				60								

### Nebraska Juvenile Justice System Statistical Annual Report: 2015

## Part (e) Juveniles With Access to Counsel

Nebraska Revised Statute 24-1007 (e) juveniles with and without access to counsel in juvenile and adult court, both appointed and retained.

The Juveniles with Access to Counsel table displays the percent of juveniles represented by an attorney in criminal cases from county court and district court and juvenile cases from county court and separate juvenile court. Data includes new cases filed and cases transfered from one county to another during calendar year 2015. Cases filed in 2015 may not have reached the sentencing/adjudication stage of proceedings.

				Juveniles W	/ith Access District	to Counsel				
				Criminal C	Court Cases			Juvenile C	ourt Cases	
District	Demo- graphic	Cohort	Total Criminal Court Cases	# Without Counsel	# With Counsel	% With Counsel	Total Juvenile Court Cases	# Without Counsel	# With Counsel	% With Counsel
		10 & under	0	0	0	0%	2	1	1	50%
		11-13	0	0	0	0%	43	12	31	72%
	Age Group	14-15	11	7	4	36%	187	16	171	91%
		16	36	25	11	31%	214	25	189	88%
		17	114	73	41	36%	205	22	183	89%
		Female	37	29	8	22%	212	28	184	87%
	Gender	Male	119	73	46	39%	428	46	382	89%
D2		Unknown	5	3	2	40%	11	2	9	82%
		Am. Indian	0	0	0	0%	5	0	5	100%
		Asian/P. I.	1	1	0	0%	2	0	2	100%
	D (D.1	Black	14	10	4	29%	59	3	56	95%
	Race/Eth- nicity	Hispanic	6	5	1	17%	4	3	1	25%
	lineity	White	129	83	46	36%	367	21	346	94%
		Other	5	3	2	40%	28	0	28	100%
		Unknown	6	3	3	50%	186	49	137	74%
	District Tot	al	161	105	56	35%	651	76	575	88%

			Juveniles		ss to Counse County	el by Age Gi	roup			
				Criminal (	Court Cases			Juvenile Co	urt Cases	
District	County	Cohort	Total Cases	# Without Counsel	# With Counsel	% With Counsel	Total Cases	# Without Counsel	# With Counsel	% With Counsel
		10 & under	0	0	0	0%	2	1	1	50%
		11-13	0	0	0	0%	14	9	5	36%
	Cass	14-15	0	0	0	0%	21	10	11	52%
		16	0	0	0	0%	27	10	17	63%
		17	4	3	1	25%	41	12	29	71%
		11-13	0	0	0	0%	4	3	1	25%
D2	Otaa	14-15	0	0	0	0%	20	5	15	75%
	Otoe	16	3	2	1	33%	22	10	12	55%
		17	15	12	3	20%	22	8	14	64%
		11-13	0	0	0	0%	25	0	25	100%
	Correct	14-15	11	7	4	36%	146	1	145	99%
	Sarpy	16	33	23	10	30%	165	5	160	97%
		17	95	58	37	39%	142	2	140	99%

			Juveniles V	With Access	to Counsel County	by Race/Etl	nnicity					
				Criminal (	Court Cases		Juvenile Court Cases					
District	County	Cohort	Total Cases	# Without Counsel	# With Counsel	% With Counsel	Total Cases	# Without Counsel	# With Counsel	% With Counsel		
		Black	0	0	0	0%	1	1	0	0%		
	0	Hispanic	0	0	0	0%	3	3	0	0%		
	Cass	White	4	3	1	25%	45	12	33	73%		
		Unknown	0	0	0	0%	56	26	30	54%		
		Hispanic	1	1	0	0%	0	0	0	0%		
	Otoe	White	11	10	1	9%	7	5	2	29%		
Da		Unknown	6	3	3	50%	61	21	40	66%		
D2		Am. Indian	0	0	0	0%	5	0	5	100%		
		Asian/P. I.	1	1	0	0%	2	0	2	100%		
		Black	14	10	4	29%	58	2	56	97%		
	Sarpy	Hispanic	5	4	1	20%	1	0	1	100%		
		White	114	70	44	39%	315	4	311	99%		
		Other	5	3	2	40%	28	0	28	100%		
		Unknown	0	0	0	0%	69	2	67	97%		

			Juvenil		cess to Coun County	isel by Geno	ler			
				Criminal C	Court Cases			Juvenile Co	urt Cases	
District	County	Cohort	Total Cases	# Without Counsel	# With Counsel	% With Counsel	Total Cases	# Without Counsel	# With Counsel	% With Counsel
		Female	1	1	0	0%	33	16	17	52%
	Cass	Male	3	2	1	33%	70	25	45	64%
	-	Unknown	0	0	0	0%	2	1	1	50%
		Female	6	4	2	33%	24	10	14	58%
D2	Otoe	Male	7	7	0	0%	38	15	23	61%
		Unknown	5	3	2	40%	6	1	5	83%
		Female	30	24	6	20%	155	2	153	99%
	Sarpy	Male	109	64	45	41%	320	6	314	98%
		Unknown	0	0	0	0%	3	0	3	100%

## Part (a) Adjudication of Juvenile Petitions

Nebraska Revised Statute 24-1007 (a) Juveniles prosecuted in juvenile court under subdivision (1), (2), (3), or (4) of section 43-247, including the total number of filings and adjudications.

The Juvenile Petitions and Adjudications tables report the number of new juvenile cases and corresponding percent of adjudications by case type and demographic for cases filed in 2015. The data consists of both county court and separate juvenile court cases. Cases with multiple charges, pleas or findings are counted once per case. Supplemental petitions are not included in this data set. Cases filed in November or December of 2015 may not have reached the adjudication stage of proceedings.

			Numl	ber of Juv	venile Ca	ases and Distri	Adjudica ct	ation by	Case Typ	be .			
	Demo-	Tr	affic Offer	nse	Sta	atus Offer	ise	М	isdemean	or		Felony	
District	graphic	# Cases	# Admit	% Admit	# Cases	# Admit	% Admit	# Cases	# Admit	% Admit	# Cases	# Admit	% Admit
	10 & under	0	0	0%	3	0	0%	0	0	0%	1	0	0%
	11-13	0	0	0%	62	25	40%	81	43	53%	22	16	73%
	14-15	0	0	0%	113	47	42%	134	68	51%	28	15	54%
	16	0	0	0%	56	33	59%	96	53	55%	11	4	36%
nty	17	0	0	0%	5	3	60%	95	55	58%	14	6	43%
D3, Lancaster County	Female	0	0	0%	131	63	48%	143	77	54%	8	5	63%
ter	Male	0	0	0%	108	45	42%	262	141	54%	68	36	53%
ncas	Unknown	0	0	0%	0	0	0%	1	1	100%	0	0	0%
, La	Am. Indian	0	0	0%	7	2	29%	11	5	45%	1	0	0%
D3	Asian/P. I.	0	0	0%	6	5	83%	6	1	17%	0	0	0%
	Black	0	0	0%	33	19	58%	108	38	35%	13	3	23%
	Hispanic	0	0	0%	50	22	44%	62	36	58%	7	2	29%
	White	0	0	0%	129	55	43%	194	119	61%	42	27	64%
	Unknown	0	0	0%	14	5	36%	25	20	80%	13	9	69%
Dist	rict Total	0	0	0%	239	108	45%	406	219	54%	76	41	54%

# Part (b) Juveniles Prosecuted in Adult Criminal Court Case Type

Nebraska Revised Statute 24-1007 (b) Juveniles prosecuted in adult criminal court for felonies, misdemeanors, and traffic offenses. The information shall include juveniles sentenced to terms in adult jails and prisons and juveniles placed on adult probation.

Juveniles Prosecuted in Adult Criminal Court tables consist of criminal and traffic cases in county court and criminal cases in district court that reached the point of sentencing in 2015. Cases with multiple charges are counted once per case and reported as the most severe offense. Cases for juveniles ages 13 and below must be filed and stay in juvenile court; however, judges have the authority to allow these cases in criminal court. Therefore, only juveniles ages 14 through 17 at the time of the offense appear in adult criminal court data, with rare exceptions.

		Juve	niles Pros	secuted in Adult by Case Type District		al Court								
			A	All Cases	Ti	raffic	Misde	emeanor	Fe	elony				
District	Demographic	Cohort	#	% of Total*	#	% of Cohort	#	% of Cohort	#	% of Cohort				
	10 & Under 1 6% 0 0% 0 0% 1 7%													
nty	14-15       2       11%       0       0%       0       0%       2       14%													
Cou	Age Group	16	3	17%	0	0%	0	0%	3	21%				
D3, Lancaster County		17	12	67%	0	0%	4	100%	8	57%				
ıcas	Gender	Male	18	100%	0	0%	4	100%	14	100%				
Lar		Black	12	71%	0	0%	3	75%	9	69%				
D3,	Race/Ethnicity	White	5	29%	0	0%	1	25%	4	31%				
	Unknown       1       0       0       1													
	District Total		18	100%	0	100%	4	100%	14	100%				

\*Percent of total cases is calculated using the valid percent within the demographic (cases with unknown gender or unknown race/ethnicity are not included).

## Part (b) Juveniles Prosecuted in Adult Criminal Court - Sentence

Nebraska Revised Statute 24-1007 (b) Juveniles prosecuted in adult criminal court for felonies, misdemeanors, and traffic offenses. The information shall include juveniles sentenced to terms in adult jails and prisons and juveniles placed on adult probation.

Juveniles Prosecuted in Adult Criminal Court tables include criminal and traffic cases in county court and criminal cases in district court that reached the point of sentencing in 2015. If multiple sentencing types occur within a case (ex. probation/jail), all sentencing types are included.

	Juveniles Prosecuted in Adult Criminal Court by Sentence District												
			A	ll Cases	Pro	bation		Jail	Р	rison			
District	Demographic	Cohort	#	% of Total*	#	% of Cohort	#	% of Cohort	#	% of Cohort			
		10 & Under	1	6%	0	0%	1	100%	0	0%			
nty		14-15	2	11%	1	50%	0	0%	1	50%			
Cou	Age Group	16	3	17%	1	33%	0	0%	2	67%			
D3, Lancaster County		17	12	67%	2	17%	7	58%	3	25%			
ıcas	Gender	Male	18	100%	4	22%	8	44%	6	33%			
Laı		Black	12	71%	2	17%	6	50%	4	33%			
D3,	Ω Race/Ethnicity White 5 29% 2 40% 2 40% 1 20%												
		Unknown	1		0	0%	0	0%	1	100%			
	District Total       18       100%       4       22%       8       44%       6       33%												

\*Percent of total cases is calculated using the valid percent (cases with unknown gender or unknown race/ethnicity are not included).

to adult court from juvenile court and from adult criminal court to juvenile court.

The data for Motions to Transfer Cases and Cases Transferred consists of county court and district court adult criminal cases and county court and separate juvenile court juvenile cases within the same county. Motions to transfer cases and cases transferred that were entered in 2015 were included in the file. Cases may have been filed previously and transferred in 2015. There can be multiple motions to transfer a case and all are reported; transfers occur once per case.

			Motior	ns to Transfe D	er Courts an istrict	nd Transfers				
District				Juvenile Adult	Court to Court			Adult C Juvenile		
District	Demographic	Cohort	Motion to	o Transfer	Trans	sferred	Motion to	o Transfer	Trans	ferred
			#	%	#	%	#	%	#	%
		14-15	5	26%	2	33%	0	0%	1	6%
	Age Group	16	7	37%	2	33%	3	100%	5	29%
nty		17	7	37%	2	33%	0	0%	11	65%
D3, Lancaster County	Gender	Female	0	0%	0	0%	0	0%	5	29%
ter (		Male	19	100%	6	100%	3	100%	12	71%
ncas		Asian/P. I.	0	0%	0	0%	0	0%	1	6%
Lai		Black	7	54%	1	20%	1	33%	3	18%
D3,	Race/Ethnicity	Hispanic	2	15%	0	0%	0	0%	2	12%
		White	4	31%	4	80%	2	67%	11	65%
		Unknown	6		1		0		0	
	District Total		19	100%	6	100%	3	100%	17	100%

## Part (c) Motions to Transfer Courts and Transfers

# Nebraska Revised Statute 24-1007 (c) The number of motions to transfer and the number of cases transferred

## Part (d) Probation - Cases

*Nebraska Revised Statute 24-1007 (d) Juveniles placed on juvenile probation, the number of juveniles on* probation in out-of-home care, the number of juveniles completing probation, the number of motions to revoke probation and probation revocations, and the average length of time on probation.

Juvenile Probation Activity - <u>Cases</u> tables consist of juvenile probation cases in county court and separate juvenile court that had the following activities during the year: placed on probation, out-of-home placement, motions to revoke, probation revoked, or satisfactory release. Probation cases may have multiple motions to revoke probation and multiple probation revocations. Cases may have been ordered to probation in previous years. All probation types are included.

	Juvenile Probation Activity - Cases District											
Dis-	Demo-	Cohort	Placed on Probation			Out-of-home Placement		Motions to Revoke		ation oked	Satisfactory Release	
trict	graphic	Conort	# of Cases	% of Total*	# of Cases	% of Total*	# of Cases	% of Total*	# of Cases	% of Total*	# of Cases	% of Total*
		10 & under	4	1%	2	1%	5	1%	1	0%	0	0%
		11-13	201	26%	55	29%	495	64%	365	96%	42	18%
	Age Group	14-15	312	40%	92	48%	189	25%	9	2%	88	37%
		16	172	22%	28	15%	64	8%	6	2%	64	27%
nty		17	87	11%	13	7%	17	2%	1	0%	42	18%
County	Gender	Female	312	40%	72	38%	171	22%	17	4%	94	40%
ter (		Male	459	60%	116	62%	597	78%	365	96%	140	60%
Lancaster		Unknown	5		2		2		0		2	
Lar		Am. Indian	20	3%	7	4%	11	2%	0	0%	8	4%
D3,		Asian/P. I.	11	2%	1	1%	4	1%	0	0%	2	1%
	Race/	Black	174	25%	58	35%	101	15%	1	0%	39	18%
	Ethicity	Hispanic	100	14%	25	15%	56	8%	2	1%	22	10%
		White	385	56%	77	46%	515	75%	341	99%	140	66%
	-	Unknown	86		22		83		38		25	
	District	Total	776	100%	190	100%	770	100%	382	100%	236	100%

\*Percent of total cases is calculated using the valid percent (cases with unknown gender or unknown race/ethnicity are not included).

## Part (d) Probation - Youth

revoke probation and probation revocations, and the average length of time on probation.

The Juvenile Probation Activity - Juveniles data is provided from the Office of Probation's case management system, Nebraska Probation Application for Community Safety (NPACS). The table reports the number and percent of youth with various activity during the year. Youth are counted once in each category, regardless of the number of out-of-home placements, motions to revoke, or cases they may have in the court system. Age groups report age at the time of arrest, with the exception of the average length of probation, which reports age at the time of exit from probation.

						Di	istrict							
District	Demo-	Cohort	Placed on Probation			f-home ment		Motions to Revoke		Probation Revoked		Satisfactory Release		e Length bation*
Dist	graphic	Conort	# of Youth	% of Total	# of Youth	% of Total	# of Youth	% of Total	# of Youth	% of Total	# of Youth	% of Total	# of Youth	Months
		10 & under	3	1%	7	2%	1	0%	1	6%	0	0%	0	0
		11-13	114	19%	150	36%	84	31%	4	24%	55	17%	13	8
	Age	14-15	226	38%	181	43%	124	46%	8	47%	121	38%	74	10
	Group	16	154	26%	59	14%	47	17%	4	24%	85	27%	75	10
		17	93	16%	21	5%	13	5%	0	0%	58	18%	119	11
ty		18	1	0%	0	0%	0	0%	0	0%	0	0%	262	12
D3, Lancaster County	Gender	Female	228	39%	163	39%	103	38%	8	47%	140	44%	229	11
er C		Male	363	61%	255	61%	166	62%	9	53%	179	56%	314	11
Icast		Am. Indian	25	4%	15	4%	8	3%	0	0%	7	2%	16	10
Lar		Asian/P. I.	11	2%	3	1%	5	2%	0	0%	4	1%	10	11
D3;	Race	Black	132	22%	124	30%	70	26%	10	59%	53	17%	125	12
		White	310	52%	210	50%	139	52%	5	29%	201	63%	297	12
		Other	113	19%	66	16%	47	17%	2	12%	54	17%	95	11
	Ethnicity	Hispanic Origin	99	17%	59	14%	38	14%	1	6%	44	14%	79	11
	Ethnicity	Non-His- panic	492	83%	359	86%	231	86%	16	94%	275	86%	464	11
Dis	trict Totals		591	100%	418	100%	269	100%	17	100%	319	100%	543	11

\*Probation is terminated at 19 years of age. The age group for 18 year olds average length of probation includes 18 and 19 year olds.

## Nebraska Revised Statute 24-1007 (d) Juveniles placed on juvenile probation, the number of juveniles on probation in out-of-home care, the number of juveniles completing probation, the number of motions to

### Juvenile Probation Activity - Youth

Youth Level of Service/Case Management Inventory (YLS/CMI) is an assessment tool used to determine the level of risk and appropriate placement for youth on probation. The following table shows the classification results of youth upon entry and exit from probation.

	Classification based on Youth Level of Service/ Case Management Inventory Level									
District	Diale Catagory	Initial Cla	ssification	Final Classification						
District	Risk Category	#	%	#	%					
D3,	Juvenile Community-Based Intervention (high risk)	202	34%	172	32%					
Lancaster	Juvenile Community-Based Resource (low risk)	386	65%	367	68%					
County	Other*	3	1%	4	1%					
	Total Youth	591	100%	543	100%					

\*No YLS/CMI assessment completed prior to termination of probation due to a brief probation term or successful completion of pre-adjudicated services.

As a part of the Interstate Compact on the Placement of Children (ICPC), Nebraska monitors youth from out of state. These are notated in county tables as "out of state."

	Juvenile Probation Activity - Youth by Age Group County											
District	County	Cohort	Placed on Probation	Out-of- home Placement	Motions to Revoke	Probation Revoked	Satisfacto- ry Release	Average Length of Probation*				
н			# of Youth	# of Youth	# of Youth	# of Youth	# of Youth	# of Youth	Months			
ter	y	11-13	1	0	0	0	0	0	0			
D3, ancaster	Out of State	14-15	2	1	0	0	1	0	0			
Lar	Ŭ	16	0	0	0	0	0	2	12			

	Juvenile Probation Activity - Youth by Gender County										
District	County	Cohort	home		Motions to Revoke	Probation Revoked	Satisfacto- ry Release	Average Length of Probation*			
П			# of Youth	# of Youth	# of Youth	# of Youth	# of Youth	# of Youth	Months		
D3, ancaster County	Out of State	Female	1	0	0	0	0	0	0		
D3 Lanca Cour		Male	2	1	0	0	1	2	12		

### Juvenile Probation Count

		County										
	District	County	Cohort	Placed on Probation	Out-of- home Placement	Motions to Revoke	Probation Revoked	Satisfacto- ry Release	Average l Proba	Length of ation*		
	Ц			# of Youth	# of Youth	# of Youth	# of Youth	# of Youth	# of Youth	Months		
	D3, Lancaster County	Out of State	Asian/P. I.	1	1	0	0	1	1	4		
			Black	1	0	0	0	0	0	0		
			Other	1	0	0	0	0	1	19		

Juvenile Probation Activity - Youth by Ethnicity County									
District	County	Cohort	Placed on Probation	home		Probation Revoked	Satisfactory Release	Average Length of Probation*	
Ц			# of Youth	# of Youth	# of Youth	# of Youth	# of Youth	# of Youth	Months
er y	Out of State	Hispanic Origin	1	0	0	0	0	1	19
D3, Lancaster County		Not of Hispanic Origin	2	1	0	0	1	1	4
· I		·		- 1					

## District 3

n Activit	y - Yo	uth by	Race
11 1 10 11 11	. IU	un by	Ituce

### Part (e) Juveniles With Access to Counsel

Nebraska Revised Statute 24-1007 (e) juveniles with and without access to counsel in juvenile and adult court, both appointed and retained.

The Juveniles with Access to Counsel table displays the percent of juveniles represented by an attorney in criminal cases from county court and district court and juvenile cases from county court and separate juvenile court. Data includes new cases filed and cases transfered from one county to another during calendar year 2015. Cases filed in 2015 may not have reached the sentencing/adjudication stage of proceedings.

				Juveniles W	/ith Access District	to Counsel				
				Criminal C	Court Cases			Juvenile C	ourt Cases	
District	Demo- graphic	Cohort	Total Criminal Court Cases	# Without Counsel	# With Counsel	% With Counsel	Total Juvenile Court Cases	# Without Counsel	# With Counsel	% With Counsel
		10 & under	0	0	0	0%	4	1	3	75%
		11-13	0	0	0	0%	180	58	122	68%
	Age Group	14-15	16	9	7	44%	298	110	188	63%
		16	91	76	15	16%	170	68	102	60%
nty		17	196	158	38	19%	130	51	79	61%
Cou		Female	88	78	10	11%	309	123	186	60%
D3, Lancaster County	Gender	Male	214	165	49	23%	473	165	308	65%
ncas		Unknown	1	0	1	100%	0	0	0	0%
, Lai		Am. Indian	2	2	0	0%	20	5	15	75%
D3		Asian/P. I.	7	4	3	43%	14	3	11	79%
	Race/Eth-	Black	62	44	18	29%	169	54	115	68%
	nicity	Hispanic	26	21	5	19%	128	51	77	60%
		White	194	164	30	15%	393	161	232	59%
		Unknown	12	8	4	33%	58	14	44	76%
	District Tot	al	303	243	60	20%	782	288	494	63%

### Part (a) Adjudication of Juvenile Petitions

### Nebraska Revised Statute 24-1007 (a) Juveniles prosecuted in juvenile court under subdivision (1), (2), (3), or (4) of section 43-247, including the total number of filings and adjudications.

The Juvenile Petitions and Adjudications tables report the number of new juvenile cases and corresponding percent of adjudications by case type and demographic for cases filed in 2015. The data consists of both county court and separate juvenile court cases. Cases with multiple charges, pleas or findings are counted once per case. Supplemental petitions are not included in this data set. Cases filed in November or December of 2015 may not have reached the adjudication stage of proceedings.

### Number of Juvenile Cases and Adjudication by Case Type District

						Distri	ci						
	Demo-	Tr	affic Offe	nse	St	atus Offer	ise	М	isdemean	or		Felony	
District	graphic	# Cases	# Admit	% Admit									
	10 & under	0	0	0%	0	0	0%	1	1	100%	0	0	0%
	11-13	1	0	0%	14	9	64%	67	39	58%	16	13	81%
	14-15	9	1	11%	69	47	68%	194	101	52%	54	35	65%
	16	1	1	100%	69	54	78%	188	112	60%	37	24	65%
	17	0	0	0%	41	27	66%	199	105	53%	39	30	77%
unty	Female	2	1	50%	105	77	73%	205	121	59%	23	18	78%
Col	Male	9	1	11%	86	58	67%	444	237	53%	123	84	68%
glas	Unknown	0	0	0%	2	2	100%	0	0	0%	0	0	0%
D4, Douglas County	Am. Indian	0	0	0%	1	0	0%	5	3	60%	2	0	0%
04, ]	Asian/P. I.	0	0	0%	1	1	100%	5	2	40%	3	3	100%
	Black	4	1	25%	32	23	72%	360	189	53%	93	62	67%
	Hispanic	5	0	0%	20	14	70%	76	50	66%	17	13	76%
	White	2	1	50%	37	25	68%	200	113	57%	31	24	77%
	Other	0	0	0%	0	0	0%	2	1	50%	0	0	0%
	Unknown	0	0	0%	102	74	73%	1	0	0%	0	0	0%
Distr	rict Total	11	2	18%	193	137	71%	649	358	55%	146	102	70%

### Part (b) Juveniles Prosecuted in Adult Criminal Court - <u>Case Type</u>

Nebraska Revised Statute 24-1007 (b) Juveniles prosecuted in adult criminal court for felonies, misdemeanors, and traffic offenses. The information shall include juveniles sentenced to terms in adult jails and prisons and juveniles placed on adult probation.

Juveniles Prosecuted in Adult Criminal Court tables consist of criminal and traffic cases in county court and criminal cases in district court that reached the point of sentencing in 2015. Cases with multiple charges are counted once per case and reported as the most severe offense. Cases for juveniles ages 13 and below must be filed and stay in juvenile court; however, judges have the authority to allow these cases in criminal court. Therefore, only juveniles ages 14 through 17 at the time of the offense appear in adult criminal court data, with rare exceptions.

		Juve	niles Pros	secuted in Adult by Case Type District		al Court					
			A	all Cases	Ti	raffic	Misde	emeanor	Felony		
District	Demographic	Cohort	#	% of Total*	#	% of Cohort	#	% of Cohort	#	% of Cohort	
		14-15	2	1%	0	0%	0	0%	2	6%	
	Age Group	16	48	32%	18	46%	24	30%	6	19%	
		17	102	67%	21	54%	57	70%	24	75%	
ıty	Gender	Female	34	22%	9	23%	21	26%	4	13%	
D4, Douglas County	Gender	Male	118	78%	30	77%	60	74%	28	88%	
as C		Am. Indian	1	1%	0	0%	0	0%	1	3%	
lguc		Asian/P. I.	2	1%	0	0%	2	2%	0	0%	
, De		Black	52	35%	11	31%	21	26%	20	63%	
D4	Race/Ethnicity	Hispanic	21	14%	5	14%	11	14%	5	16%	
		White	71	48%	20	56%	45	56%	6	19%	
		Other	2	1%	0	0%	2	2%	0	0%	
		Unknown	3		3		0		0		
District 7	istrict Total 152 100% 39 100% 81 100% 32 100%										

\*Percent of total cases is calculated using the valid percent (cases with unknown gender or unknown race/ethnicity are not included).

### Part (b) Juveniles Prosecuted in Adult Criminal Court - Sentence

Nebraska Revised Statute 24-1007 (b) Juveniles prosecuted in adult criminal court for felonies, misdemeanors, and traffic offenses. The information shall include juveniles sentenced to terms in adult jails and prisons and juveniles placed on adult probation.

Juveniles Prosecuted in Adult Criminal Court tables include criminal and traffic cases in county court and criminal cases in district court that reached the point of sentencing in 2015. If multiple sentencing types occur within a case (ex. probation/jail), all sentencing types are included.

		Juve	niles Pros	secuted in Adul by Sentence District		al Court				
			А	ll Cases	Pro	bation		Jail	Р	rison
District	Demographic	Cohort	#	% of Total*	#	% of Cohort	#	% of Cohort	#	% of Cohort
		14-15	2	1%	0	0%	1	50%	1	50%
	Age Group	16	48	31%	40	83%	4	8%	4	8%
		17	104	68%	65	63%	27	26%	12	12%
ıty	Condon	Female	35	23%	24	69%	11	31%	0	0%
Cour	Gender	Male	119	77%	81	68%	21	18%	17	14%
D4, Douglas County		Am. Indian	1	1%	0	0%	1	100%	0	0%
lguc		Asian/P. I.	2	1%	2	100%	0	0%	0	0%
, Dí		Black	52	34%	26	50%	14	27%	12	23%
D4	Race/Ethnicity	Hispanic	21	14%	13	62%	6	29%	2	10%
		White	72	48%	59	82%	10	14%	3	4%
		Other	3	2%	2	67%	1	33%	0	0%
		Unknown	3		3	100%	0	0%	0	0%
District 7	Total		154	100%	105	68%	32	21%	17	11%

\*Percent of total cases is calculated using the valid percent (cases with unknown gender or unknown race/ethnicity are not included).

# Part (c) Motions to Transfer Courts and Transfers

*Nebraska Revised Statute 24-1007 (c) The number of motions to transfer and the number of cases transferred* to adult court from juvenile court and from adult criminal court to juvenile court.

The data for Motions to Transfer Cases and Cases Transferred consists of county court and district court adult criminal cases and county court and separate juvenile court juvenile cases within the same county. Motions to transfer cases and cases transferred that were entered in 2015 were included in the file. Cases may have been filed previously and transferred in 2015. There can be multiple motions to transfer a case and all are reported; transfers occur once per case.

			Motior	ns to Transfe D	er Courts ar Pistrict	nd Transfers						
D: / /				Juvenile Adult	Court to Court			Adult C Juvenile				
District	Demographic	Cohort	Motion to	o Transfer	Trans	ferred	Motion to	o Transfer	Trans	ferred		
			#	%	#	%	#	%	#	%		
	11-13 0 0% 0 0% 1 3% 1 2%											
	14-15       2       29%       0       0%       1       3%       2       4%											
ıty	Age Group	16	0	0%	0	0%	7	21%	22	48%		
Cour		17	5	71%	3	100%	24	73%	21	46%		
D4, Douglas County	Carla	Female	1	14%	1	33%	9	27%	11	24%		
lguc	Gender	Male	6	86%	2	67%	24	73%	35	76%		
, D(		Asian/P. I.	0	0%	0	0%	0	0%	1	2%		
D4	De es /Ethanisita	Black	4	57%	1	33%	16	48%	19	41%		
	Race/Ethnicity	Hispanic	1	14%	1	33%	6	18%	8	17%		
		White	2	29%	1	33%	11	33%	18	39%		
	District Total		7	100%	3	100%	33	100%	46	100%		

### Part (d) Probation - Cases

revoke probation and probation revocations, and the average length of time on probation.

Juvenile Probation Activity - Cases tables consist of juvenile probation cases in county court and separate juvenile court that had the following activities during the year: placed on probation, out-of-home placement, motions to revoke, probation revoked, or satisfactory release. Probation cases may have multiple motions to revoke probation and multiple probation revocations. Cases may have been ordered to probation in previous years. All probation types are included.

				Ju	venile Prol	bation Act District	ivity - Case	28				
Dis-	Demo-	Cohort	Place Prob			f-home ement	Motio Rev		Prob Revo	ation oked		actory ease
trict	graphic	Collort	# of Cases	% of Total*	# of Cases	% of Total*	# of Cases	% of Total*	# of Cases	% of Total*	# of Cases	% of Total*
		10 & under	1	0%	1	0%	0	0%	0	0%	0	0%
	Age 11-13 134 12% 71 18% 244 11% 239 11% 106 13%											
	Age Group       14-15       426       38%       156       39%       1271       56%       1202       57%       329       39%											
	Group	16	332	30%	116	29%	581	26%	545	26%	256	30%
		17	220	20%	51	13%	158	7%	121	6%	150	18%
unty		Female	355	32%	108	28%	527	24%	514	25%	285	36%
Ŝ	Gender	Male	738	68%	281	72%	1684	76%	1557	75%	513	64%
glas		Unknown	20		6		43		36		43	
Dou		Am. Indian	7	1%	4	1%	26	1%	22	1%	6	1%
D4, Douglas County		Asian/P. I.	10	1%	5	1%	11	1%	3	0%	7	1%
		Black	495	52%	220	61%	997	48%	942	48%	346	50%
	Race/ Ethicity	Hispanic	157	17%	50	14%	517	25%	521	27%	120	17%
		White	275	29%	81	23%	510	25%	457	23%	216	31%
		Other	5	1%	0	0%	1	0%	0	0%	3	0%
Unknown 164 35 192 162 143												
	District	Total	1,113	100%	395	100%	2254	100%	2,107	100%	841	100%

\*Percent of total cases is calculated using the valid percent (cases with unknown gender or unknown race/ethnicity are not included).

### *Nebraska Revised Statute 24-1007 (d) Juveniles placed on juvenile probation, the number of juveniles on* probation in out-of-home care, the number of juveniles completing probation, the number of motions to

### Part (d) Probation - Youth

*Nebraska Revised Statute 24-1007 (d) Juveniles placed on juvenile probation, the number of juveniles on* probation in out-of-home care, the number of juveniles completing probation, the number of motions to revoke probation and probation revocations, and the average length of time on probation.

The Juvenile Probation Activity - Youth data is provided from the Office of Probation's case management system, Nebraska Probation Application for Community Safety (NPACS). The table reports the number and percent of youth with various activity during the year. Youth are counted once in each category, regardless of the number of out-of-home placements, motions to revoke, or cases they may have in the court system. Age groups report age at the time of arrest, with the exception of the average length of probation, which reports age at the time of exit from probation.

					Juvenil		ion Activ istrict	rity - You	ıth					
District	Demo-	Cohort		ed on ation		f-home ement	Motio Rev	ons to oke	Prob Revo			actory ease		e Length bation*
Dist	graphic	Conort	# of Youth	% of Total	# of Youth	% of Total	# of Youth	% of Total	# of Youth	% of Total	# of Youth	% of Total	# of Youth	Months
		10 & under	1	0%	4	1%		0%		0%		0%	0	0
		11-13	90	12%	173	30%	66	18%	5	15%	92	14%	14	5
	Age	14-15	252	34%	276	47%	169	45%	16	47%	256	38%	111	10
	Group	16	218	30%	93	16%	96	26%	9	26%	201	30%	141	12
		17	171	23%	37	6%	44	12%	3	9%	119	18%	268	12
<b>v</b>		18	4	1%	1	0%	1	0%	1	3%		0%	283	14
D4, Douglas County	Gender	Female	256	35%	170	29%	116	31%	12	35%	245	37%	285	12
as C	Gender	Male	480	65%	414	71%	260	69%	22	65%	423	63%	532	13
lguc		Am. Indian	18	2%	23	4%	9	2%	0	0%	15	2%	19	15
f, De		Asian/P. I.	9	1%	4	1%	5	1%	1	3%	6	1%	9	9
D4	Race	Black	334	45%	322	55%	192	51%	19	56%	289	43%	357	13
		White	240	33%	154	26%	97	26%	6	18%	213	32%	258	12
		Other	135	18%	81	14%	73	19%	8	24%	145	22%	174	13
	Ethnicity	Hispanic Origin	177	24%	104	18%	82	22%	8	24%	160	24%	189	12
	Etimicity	Non-His- panic	559	76%	480	82%	294	78%	26	76%	508	76%	628	12
Dis	trict Totals		736	100%	584	100%	376	100%	34	100%	668	100%	817	12

\*Probation is terminated at 19 years of age. The age group for 18 year olds average length of probation includes 18 and 19 year olds.

# youth upon entry and exit from probation.

	Classification based on Youth L Case Management Invent		ice/		
District	Dish Catagory	Initial Cla	ssification	Final Clas	sification
District	Risk Category	#	%	#	%
D4,	Juvenile Community-Based Intervention (high risk)	296	40%	280	34%
Douglas	Juvenile Community-Based Resource (low risk)	427	58%	534	65%
County	Other*	13	2%	3	0%
Total Youth		736	100%	817	100%

\*No YLS/CMI assessment completed prior to termination of probation due to a brief probation term or successful completion of pre-adjudicated services.

### District 4

Youth Level of Service/Case Management Inventory (YLS/CMI) is an assessment tool used to determine the level of risk and appropriate placement for youth on probation. The following table shows the classification results of

As a part of the Interstate Compact on the Placement of Children (ICPC), Nebraska monitors youth from out of state. These are notated in county tables as "out of state."

		Juv	enile Probat	tion Activity Coun	•	Age Group			
District	County	Cohort	Placed on Probation	Out-of- home Placement	Motions to Revoke	Probation Revoked	Satisfacto- ry Release	Average I Proba	
н			# of Youth	# of Youth	# of Youth	# of Youth	# of Youth	# of Youth	Months
		11-13	2	1	0	0	0	0	0
glas y		14-15	3	0	0	0	2	1	4
4, Dougl County	Out of State	16	2	0	0	0	1	4	9
D4, Douglas County		17	2	0	0	0	0	0	0
		18	0	0	0	0	0	1	2

	Juvenile Probation Activity - Youth by Gender County													
District	UniversityCountyCohortPlaced on ProbationOut-of- home PlacementMotions to 													
Π			# of Youth	Months										
D4, Douglas County	Out of State	Male	9	1	0	0	3	6	7					

	Juvenile Probation Activity - Youth by Race County													
District	County	Cohort	Placed on Probation	Out-of- home Placement	Motions to Revoke	Probation Revoked	Satisfacto- ry Release	Average I Proba	Length of ation*					
П			# of Youth	# of Youth	# of Youth	# of Youth	# of Youth	# of Youth	Months					
as Iy		Black	5	1	0	0	0	2	12					
D4, Douglas County	Out of State	White	4	0	0	0	2	3	4					
Ŭ Ŭ		Other	0	0	0	0	1	1	6					

		Juven	ile Probatio	n Activity - County	Youth by E	thnicity						
Total   County   Cohort   Placed on Probation   Out-of- home Placement   Motions to Revoke   Probation   Satisfactory Release   Average Length of Probation*												
П			# of Youth	# of Youth	# of Youth	# of Youth	# of Youth	# of Youth	Months			
Set for O O O   Out of State   Non-Hispanic   9   1   0   0   3   6   7												
80												

### Nebraska Juvenile Justice System Statistical Annual Report: 2015

# Part (e) Juveniles With Access to Counsel

court, both appointed and retained.

The Juveniles with Access to Counsel table displays the percent of juveniles represented by an attorney in criminal cases from county court and district court and juvenile cases from county court and separate juvenile court. Data includes new cases filed and cases transfered from one county to another during calendar year 2015. Cases filed in 2015 may not have reached the sentencing/adjudication stage of proceedings.

				Juveniles W	ith Access District	to Counsel	-			
				Criminal C	Court Cases			Juvenile C	ourt Cases	
District	Demo- graphic	Cohort	Total Criminal Court Cases	# Without Counsel	# With Counsel	% With Counsel	Total Juvenile Court Cases	# Without Counsel	# With Counsel	% With Counsel
		10 & under	0	0	0	0%	3	0	3	100%
		11-13	1	1	0	0%	159	5	154	97%
	Age Group	14-15	14	3	11	79%	510	30	480	94%
	-	16	101	48	53	52%	475	37	438	92%
~		17	223	93	130	58%	471	26	445	94%
D4, Douglas County		Female	102	49	53	52%	513	39	474	92%
°C0	Gender	Male	237	96	141	59%	1100	58	1042	95%
ıglas		Unknown	0	0	0	0%	5	1	4	80%
Dou		Am. Indian	4	2	2	50%	10	1	9	90%
04,		Asian/P. I.	4	4	0	0%	12	2	10	83%
Π	D (D.1	Black	134	38	96	72%	777	41	736	95%
	Race/Eth- nicity	Hispanic	61	21	40	66%	193	8	185	96%
	meny	White	131	77	54	41%	423	24	399	94%
		Other	5	3	2	40%	8	0	8	100%
		Unknown	0	0	0	0%	195	22	173	89%
	District Tot	al	339	145	194	57%	1,618	98	1,520	94%

### Nebraska Revised Statute 24-1007 (e) juveniles with and without access to counsel in juvenile and adult

# Part (a) Adjudication of Juvenile Petitions

Nebraska Revised Statute 24-1007 (a) Juveniles prosecuted in juvenile court under subdivision (1), (2), (3), or (4) of section 43-247, including the total number of filings and adjudications.

The Juvenile Petitions and Adjudications tables report the number of new juvenile cases and corresponding percent of adjudications by case type and demographic for cases filed in 2015. The data consists of both county court and separate juvenile court cases. Cases with multiple charges, pleas or findings are counted once per case. Supplemental petitions are not included in this data set. Cases filed in November or December of 2015 may not have reached the adjudication stage of proceedings.

			Num	ber of Ju	venile Ca	ases and Distri		ation by	Case Typ	be			
	Demo-	Tr	affic Offe	nse	St	atus Offer	ıse	М	isdemean	or		Felony	
District	graphic	# Cases	# Admit	% Admit	# Cases	# Admit	% Admit	# Cases	# Admit	% Admit	# Cases	# Admit	% Admit
	10 & under	0	0	0%	1	0	0%	1	0	0%	0	0	0%
	11-13	0	0	0%	9	6	67%	35	17	49%	10	7	70%
	14-15	19	8	42%	13	8	62%	98	58	59%	15	13	87%
	16	19	7	37%	14	8	57%	92	60	65%	8	5	63%
	17	13	8	62%	5	5	100%	111	73	66%	10	7	70%
	Female	18	6	33%	19	12	63%	104	55	53%	5	3	60%
D5	Male	33	17	52%	16	10	63%	217	142	65%	33	24	73%
	Unknown	0	0	0%	7	5	71%	16	11	69%	5	5	100%
	Am. Indian	0	0	0%	0	0	0%	3	2	67%	0	0	0%
	Black	0	0	0%	2	1	50%	5	4	80%	1	0	0%
	Hispanic	26	13	50%	4	3	75%	63	33	52%	11	10	91%
	White	25	10	40%	24	15	63%	233	151	65%	18	15	83%
	Unknown	0	0	0%	12	8	67%	33	18	55%	13	7	54%
Dist	rict Total	51	23	45%	42	27	64%	337	208	62%	43	32	74%

			Juven	ine Case	s anu Au		ounty	Case Typ	e allu A	ge Glou	·Ρ			
ict		A	Tra	affic Offe	nse		atus Offer	nse	Mi	isdemear	nor		Felony	
District	County	Age Group	# Cases	# Admit	% Admit	# Cases	# Admit	% Admit	# Cases	# Admit	% Admit	# Cases	# Admit	% Admi
		11-13	0	0	0%	2	0	0%	0	0	0%	1	0	0%
	Boone	14-15	0	0	0%	0	0	0%	4	0	0%	0	0	0%
	Doone	16	1	0	0%	0	0	0%	2	2	100%	2	2	100%
		17	1	1	100%	0	0	0%	2	2	100%	0	0	0%
		14-15	2	2	100%	2	1	50%	5	5	100%	0	0	0%
	Butler	16	0	0	0%	0	0	0%	7	5	71%	0	0	0%
		17	0	0	0%	0	0	0%	3	3	100%	2	2	100%
		11-13	0	0	0%	0	0	0%	7	4	57%	2	2	100%
	Colfax	14-15	3	2	67%	0	0	0%	13	10	77%	3	2	67%
	Collax	16	3	3	100%	0	0	0%	10	9	90%	2	1	50%
		17	2	2	100%	1	1	100%	10	9	90%	3	1	33%
		11-13	0	0	0%	0	0	0%	3	3	100%	1	1	100%
	Hamilton	14-15	0	0	0%	0	0	0%	4	2	50%	4	4	100%
	паннион	16	0	0	0%	1	0	0%	12	12	100%	0	0	0%
		17	0	0	0%	0	0	0%	6	4	67%	0	0	0%
		11-13	0	0	0%	1	1	100%	3	1	33%	0	0	0%
-		14-15	0	0	0%	0	0	0%	3	2	67%	3	3	100%
	Merrick	16	0	0	0%	3	3	100%	3	2	67%	1	1	100%
		17	0	0	0%	1	1	100%	6	5	83%	2	1	50%
		11-13	0	0	0%	1	1	100%	0	0	0%	0	0	0%
D5	N	14-15	0	0	0%	0	0	0%	3	3	100%	1	1	100%
	Nance	16	0	0	0%	0	0	0%	1	1	100%	0	0	0%
		17	0	0	0%	0	0	0%	2	2	100%	0	0	0%
		11-13	0	0	0%	1	1	100%	16	5	31%	6	4	67%
	51	14-15	13	3	23%	8	4	50%	41	17	41%	2	1	50%
	Platte	16	13	2	15%	8	4	50%	36	12	33%	1	0	0%
		17	9	4	44%	1	1	100%	51	21	41%	0	0	0%
		14-15	0	0	0%	0	0	0%	4	2	50%	0	0	0%
	Polk	16	0	0	0%	0	0	0%	1	1	100%	0	0	0%
		10 & under	0	0	0%	0	0	0%	1	0	0%	0	0	0%
		11-13	0	0	0%	3	3	100%	1	1	100%	0	0	0%
	Saunders	14-15	0	0	0%	2	2	100%	4	4	100%	1	1	100%
		16	0	0	0%	1	1	100%	5	3	60%	1	0	0%
		17	0	0	0%	0	0	0%	4	3	75%	0	0	0%
		10 & under	0	0	0%	1	0	0%	0	0	0%	0	0	0%
		11-13	0	0	0%	0	0	0%	2	1	50%	0	0	0%
	Seward	14-15	1	1	100%	0	0	0%	8	6	75%	1	1	100%
		16	1	1	100%	1	0	0%	7	6	86%	0	0	0%
		17	0	0	0%	1	1	100%	13	13	100%	1	1	100%

Nebraska Juvenile Justice System Statistical Annual Report: 2015

			Juven	ile Case	s and A	djudicat	ion by C	Case Typ	e and A	ge Grou	p			
						С	ounty							
ict		1 ~~	Tra	affic Offe	nse	Sta	tus Offer	nse	M	isdemear	nor		Felony	
District	County	Age Group	#	#	%	#	#	%	#	#	%	#	#	%
D		Group	Cases	Admit	Admit	Cases	Admit	Admit	Cases	Admit	Admit	Cases	Admit	Admit
		11-13	0	0	0%	1	0	0%	3	2	67%	0	0	0%
D5 Cont.	York	14-15	0	0	0%	1	1	100%	9	7	78%	0	0	0%
° °	IOIK	16	1	1	100%	0	0	0%	8	7	88%	1	1	100%
		17	1	1	100%	1	1	100%	14	11	79%	2	2	100%

			Juv	enile Ca	ises and		cation by County	v Case T	ype and	Gender	•			
t -			Tra	affic Offer	nse		atus Offei	ıse	M	isdemear	nor		Felony	
District	County	Gender	#	#	%	#	#	%	#	#	%	#	#	%
D			Cases	Admit	Admit	Cases	Admit	Admit	Cases	Admit	Admit	Cases	Admit	Admit
	Boone	Female	1	0	0%	1	0	0%	2	2	100%	0	0	0%
	Doone	Male	1	1	100%	1	0	0%	6	2	33%	3	2	67%
	Butler	Female	0	0	0%	0	0	0%	1	1	100%	1	1	100%
	Dutiel	Male	2	2	100%	2	1	50%	14	12	86%	1	1	100%
	Colfax	Female	2	2	100%	0	0	0%	8	3	38%	3	1	33%
	Collax	Male	6	5	83%	1	1	100%	32	29	91%	7	5	71%
	Hamilton	Female	0	0	0%	1	0	0%	11	9	82%	0	0	0%
		Male	0	0	0%	0	0	0%	14	12	86%	5	5	100%
		Female	0	0	0%	2	2	100%	3	2	67%	0	0	0%
	Merrick	Male	0	0	0%	0	0	0%	2	2	100%	1	0	0%
		Unknown	0	0	0%	3	3	100%	10	6	60%	5	5	100%
	Nance	Female	0	0	0%	1	1	100%	5	5	100%	0	0	0%
D5	Indifec	Male	0	0	0%	0	0	0%	1	1	100%	1	1	100%
		Female	12	1	8%	7	4	57%	47	12	26%	0	0	0%
	Platte	Male	23	8	35%	7	4	57%	94	40	43%	9	5	56%
		Unknown	0	0	0%	4	2	50%	3	3	100%	0	0	0%
		Female	0	0	0%	0	0	0%	1	0	0%	0	0	0%
	Polk	Male	0	0	0%	0	0	0%	1	1	100%	0	0	0%
		Unknown	0	0	0%	0	0	0%	3	2	67%	0	0	0%
	Saunders	Female	0	0	0%	2	2	100%	4	3	75%	0	0	0%
	Saunders	Male	0	0	0%	4	4	100%	11	8	73%	2	1	50%
	Seward	Female	2	2	100%	2	1	50%	10	10	100%	1	1	100%
	Sewaru	Male	0	0	0%	1	0	0%	20	16	80%	1	1	100%
	York	Female	1	1	100%	3	2	67%	12	8	67%	0	0	0%
	IUIK	Male	1	1	100%	0	0	0%	22	19	86%	3	3	100%

# Juvenile Cases and Adjudication by Case Type and Race/Ethnicity

						Co	ounty							
ict			Tra	affic Offe	nse	Sta	tus Offei	nse	Mi	isdemear	nor		Felony	
District	County	Race	#	#	%	#	#	%	#	#	%	#	#	%
Д			Cases	Admit	Admit	Cases	Admit	Admit	Cases	Admit	Admit	Cases	Admit	Admit
		Hispanic	0	0	0%	0	0	0%	0	0	0%	1	1	100%
	Boone	White	2	1	50%	2	0	0%	6	4	67%	1	1	100%
		Unknown	0	0	0%	0	0	0%	2	0	0%	1	0	0%
	Butler	Hispanic	0	0	0%	0	0	0%	1	1	100%	0	0	0%
	Dutiei	White	2	2	100%	2	1	50%	14	12	86%	2	2	100%
		Am. Indian	0	0	0%	0	0	0%	1	1	100%	0	0	0%
	Colfax	Hispanic	8	7	88%	1	1	100%	29	21	72%	6	5	83%
		White	0	0	0%	0	0	0%	9	9	100%	1	0	0%
		Unknown	0	0	0%	0	0	0%	1	1	100%	3	1	33%
	Hamilton	White	0	0	0%	1	0	0%	22	19	86%	4	4	100%
	пашнон	Unknown	0	0	0%	0	0	0%	3	2	67%	1	1	100%
		Hispanic	0	0	0%	0	0	0%	0	0	0%	1	1	100%
	Merrick	White	0	0	0%	4	4	100%	10	8	80%	3	3	100%
		Unknown	0	0	0%	1	1	100%	5	2	40%	2	1	50%
	Nance	White	0	0	0%	1	1	100%	6	6	100%	1	1	100%
D5		Am. Indian	0	0	0%	0	0	0%	2	1	50%	0	0	0%
	DI V	Black	0	0	0%	0	0	0%	2	1	50%	1	0	0%
	Platte	Hispanic	17	5	29%	2	1	50%	30	10	33%	2	2	100%
		White	18	4	22%	9	5	56%	99	34	34%	2	1	50%
		Unknown	0	0	0%	7	4	57%	11	9	82%	4	2	50%
		Hispanic	0	0	0%	0	0	0%	1	0	0%	0	0	0%
	Polk	White	0	0	0%	0	0	0%	3	3	100%	0	0	0%
		Unknown	0	0	0%	0	0	0%	1	0	0%	0	0	0%
	C 1	White	0	0	0%	3	3	100%	10	9	90%	2	1	50%
	Saunders	Unknown	0	0	0%	3	3	100%	5	2	40%	0	0	0%
		Black	0	0	0%	1	0	0%	2	2	100%	0	0	0%
	Seward	Hispanic	1	1	100%	0	0	0%	0	0	0%	0	0	0%
		White	1	1	100%	2	1	50%	28	24	86%	2	2	100%
		Black	0	0	0%	1	1	100%	1	1	100%	0	0	0%
	Verl	Hispanic	0	0	0%	1	1	100%	2	1	50%	1	1	100%
	York	White	2	2	100%	0	0	0%	26	23	88%	0	0	0%
		Unknown	0	0	0%	1	0	0%	5	2	40%	2	2	100%

### Part (b) Juveniles Prosecuted in Adult Criminal Court - Case Type

Nebraska Revised Statute 24-1007 (b) Juveniles prosecuted in adult criminal court for felonies, misdemeanors, and traffic offenses. The information shall include juveniles sentenced to terms in adult jails and prisons and juveniles placed on adult probation.

Juveniles Prosecuted in Adult Criminal Court tables consist of criminal and traffic cases in county court and criminal cases in district court that reached the point of sentencing in 2015. Cases with multiple charges are counted once per case and reported as the most severe offense. Cases for juveniles ages 13 and below must be filed and stay in juvenile court; however, judges have the authority to allow these cases in criminal court. Therefore, only juveniles ages 14 through 17 at the time of the offense appear in adult criminal court data, with rare exceptions.

		Juve	niles Pros	secuted in Adult by Case Type District		al Court				
			A	All Cases	T	raffic	Misde	emeanor	F	elony
District	Demographic	Cohort	#	% of Total*	#	% of Cohort	#	% of Cohort	#	% of Cohort
	Age Group	17	14	100%	0	0%	5	100%	9	100%
		Female	1	9%	0	0%	0	0%	1	17%
	Gender	Male	10	91%	0	0%	5	100%	5	83%
D5		Unknown	3		0		0		3	
		Hispanic	3	33%	0	0%	1	25%	2	40%
	Race/Ethnicity	White	6	67%	0	0%	3	75%	3	60%
		Unknown	5		0		1		4	
	District Total		14	100%	0	100%	5	100%	9	100%

\*Percent of total cases is calculated using the valid percent within the demographic (cases with unknown gender or unknown race/ethnicity are not included).

	Juveniles Prose	cuted in Adu	lt Criminal Co County	ourt by Case T	ype and Age Gi	coup
rict			All Cases	Traffic	Misdemeanor	Felony
District	County	Cohort	# Cases	# Cases	# Cases	# Cases
	Boone	17	1	0	1	0
	Hamilton	17	3	0	0	3
D5	Platte	17	6	0	3	3
	Saunders	17	2	0	1	1
	York	17	2	0	0	2

	Juveniles P	rosecuted in A	dult Criminal C County	Court by Case T	ype and Gender	
rict			All Cases	Traffic	Misdemeanor	Felony
District	County	Cohort	# Cases	# Cases	# Cases	# Cases
	Boone	Male	1	0	1	0
	Hamilton	Unknown	3	0	0	3
Dr	Platte	Male	6	0	3	3
D5	Saunders	Female	1	0	0	1
	Saunders	Male	1	0	1	0
	York	Male	2	0	0	2

	Juveniles Prose	ecuted in Adult	Criminal Cour County	t by Case Type	and Race/Ethnic	city
rict			All Cases	Traffic	Misdemeanor	Felony
District	County	Cohort	# Cases	# Cases	# Cases	# Cases
	Boone	White	1	0	1	0
	Hamilton	Unknown	3	0	0	3
	D1-44-	Hispanic	3	0	1	2
Dr	Platte	White	3	0	2	1
D5	Corrections	White	1	0	0	1
	Saunders	Unknown	1	0	1	0
	¥1-	White	1	0	0	1
	York	Unknown	1	0	0	1

### District 5

Nebraska Juvenile Justice System Statistical Annual Report: 2015

### Part (b) Juveniles Prosecuted in Adult Criminal Court - Sentence

Nebraska Revised Statute 24-1007 (b) Juveniles prosecuted in adult criminal court for felonies, misdemeanors, and traffic offenses. The information shall include juveniles sentenced to terms in adult jails and prisons and juveniles placed on adult probation.

Juveniles Prosecuted in Adult Criminal Court tables include criminal and traffic cases in county court and criminal cases in district court that reached the point of sentencing in 2015. If multiple sentencing types occur within a case (ex. probation/jail), all sentencing types are included.

		Juve	niles Pros	secuted in Adult by Sentence District	Crimin	al Court				
			A	ll Cases	Pro	bation		Jail	Р	rison
District	Demographic	Cohort	#	% of Total*	#	% of Cohort	#	% of Cohort	#	% of Cohort
	Age Group	17	18	100%	9	50%	9	50%	0	0%
		Female	1	8%	1	100%	0	0%	0	0%
	Gender	Male	12	92%	5	42%	7	58%	0	0%
D5		Unknown	5		3	60%	2	40%	0	0%
		Hispanic	4	36%	1	25%	3	75%	0	0%
	Race/Ethnicity	White	7	64%	4	57%	3	43%	0	0%
		Unknown	7		4	57%	3	43%	0	0%
District 7	istrict Total 18 100% 9 50% 9 50% 0 0%									

\*Percent of total cases is calculated using the valid percent within demographic (cases with unknown gender or unknown race/ethnicity are not included).

	Juveniles Prose	cuted in Adu	lt Criminal Co County	ourt by Senten	ce and Age Gro	oup
District	Country	Cohort	All Cases	Probation	Jail	Prison
District	County	Conort	# Cases	# Cases	# Cases	# Cases
	Boone	17	2	1	1	0
	Hamilton	17	5	3	2	0
D5	Platte	17	7	2	5	0
	Saunders	17	2	2	0	0
	York	17	2	1	1	0

	Juveniles Prosecuted in Adult Criminal Court by Sentence and Gender												
	County												
District	Country	Cabart	All Cases	Probation	Jail	Prison							
District	District County Cohort # Cases # Cases # Cases # Cases												
	Boone	Male	Male 2 1		1	0							
	Hamilton	Unknown	5	3	2	0							
D5	Platte	Male	7	2	5	0							
D5	Saunders	Female	1	1	0	0							
	Saunders	Male	1	1	0	0							
	York	Male	2	1	1	0							

District County		Cohort	All Cases	Probation	Jail	Prison
District	County	Collort	# Cases	# Cases	# Cases	# Cases
	Boone	White	2	1	1	0
	Hamilton	Unknown	5	3	2	0
	Platte	Hispanic	4	1	3	0
D5	Flatte	White	3	1	2	0
D5	Saunders	White	1	1	0	0
	Saunders	Unknown	1	1	0	0
	York	White	1	1	0	0
	IOFK	Unknown	1	0	1	0
		Unknown	1	0	1	0

### District 5

### Juveniles Prosecuted in Adult Criminal Court by Sentence and Race/Ethnicity County

### Part (c) Motions to Transfer Courts and Transfers

Nebraska Revised Statute 24-1007 (c) The number of motions to transfer and the number of cases transferred to adult court from juvenile court and from adult criminal court to juvenile court.

The data for Motions to Transfer Cases and Cases Transferred consists of county court and district court adult criminal cases and county court and separate juvenile court juvenile cases within the same county. Motions to transfer cases and cases transferred that were entered in 2015 were included in the file. Cases may have been filed previously and transferred in 2015. There can be multiple motions to transfer a case and all are reported; transfers occur once per case.

			Motio	ns to Transfe D	er Courts an Pistrict	nd Transfers				
				Juvenile Adult	Court to Court			Adult C Juvenile		
District	Demographic	Cohort	Motion to	o Transfer	Trans	ferred	Motion t	o Transfer	Trans	ferred
			#	%	#	%	#	%	#	%
	Age Group	16	4	36%	0	0%	0	0%	1	33%
	Age Gloup	17	7	64%	2	100%	1	100%	2	67%
		Female	4	36%	0	0%	0	0%	1	50%
D5	Gender	Male	7	64%	2	100%	1	100%	1	50%
05		Unknown	0		0		0		1	
		Hispanic	4	40%	0	0%	0	0%	0	0%
	Race/Ethnicity	White	6	60%	2	100%	0	0%	2	100%
		Unknown	1		0		1		1	
District T	'otal		11	100%	2	100%	1	100%	3	100%

	Motions to Transfer Courts and Transfers by Age Group County											
			Juvenile Court	to Adult Court	Adult Court to	Juvenile Court						
District	County	Cohort	Motion to Transfer	Transferred	Motion to Transfer	Transferred						
	C 16	17	3	0	0	0						
	Colfax	16	4	0	0	0						
	Hamilton	16	0	0	0	1						
D5	Nance	17	0	0	1	1						
	Platte	17	1	1	0	0						
	Seward	17	2	0	0	0						
	York	17	1	1	0	1						

	Motions to Transfer Courts and Transfers by Gender County											
			· · · · ·	to Adult Court	Adult Court to	Juvenile Court						
District	County	Cohort	Motion to Transfer	Transferred	Motion to Transfer	Transferred						
	Colfax	Female	2	0	0	0						
	Collax	Male	5	0	0	0						
	Hamilton	Unknown	0	0	0	1						
Dr	Nance	Male	0	0	1	1						
D5	Platte	Male	1	1	0	0						
	Seward	Female	2	0	0	0						
Yor	Vl-	Female	0	0	0	1						
	YORK	Male	1	1	0	0						

Mot	Motions to Transfer Courts and Transfers by Race/Ethnicity County											
		Juvenile Court	to Adult Court	Adult Court to	Juvenile Court							
ounty	Cohort	Motion to Transfer	Transferred	Motion to Transfer	Transferred							
	Hispanic	4	0	0	0							
olfax	White	2	0	0	0							
	Unknown	1	0	0	0							
nilton	White	0	0	0	1							
ance	Unknown	0	0	1	1							
latte	White	1	1	0	0							
ward	White	2	0	0	0							
/ork	White	1	1	0	1							

	Motions to Transfer Courts and Transfers by Race/Ethnicity County											
			Juvenile Court	to Adult Court	Adult Court to	Juvenile Court						
District	County	Cohort	Motion to Transfer	Transferred	Motion to Transfer	Transferred						
		Hispanic	4	0	0	0						
	Colfax	White	2	0	0	0						
		Unknown	1	0	0	0						
Dr	Hamilton	White	0	0	0	1						
D5	Nance	Unknown	0	0	1	1						
	Platte	White	1	1	0	0						
	Seward	White	2	0	0	0						
	York	White	1	1	0	1						

### Part (d) Probation - Cases

Nebraska Revised Statute 24-1007 (d) Juveniles placed on juvenile probation, the number of juveniles on probation in out-of-home care, the number of juveniles completing probation, the number of motions to revoke probation and probation revocations, and the average length of time on probation.

Juvenile Probation Activity - <u>Cases</u> tables consist of juvenile probation cases in county court and separate juvenile court that had the following activities during the year: placed on probation, out-of-home placement, motions to revoke, probation revoked, or satisfactory release. Probation cases may have multiple motions to revoke probation and multiple probation revocations. Cases may have been ordered to probation in previous years. All probation types are included.

				Ju	venile Prol	bation Act District	ivity - Case	es				
Dis-	Demo-	Cohort	Placed on Probation			f-home ement		ons to voke		ation oked		actory ease
trict	graphic	Collort	# of Cases	% of Total*	# of Cases	% of Total*	# of Cases	% of Total*	# of Cases	% of Total*	# of Cases	% of Total*
	10 & under       1       0%       0       0%       0       0%       0       2       1%											1%
	11-13 38 12% 10 32% 18 15% 0 0% 24 11%											
	Age Group	14-15	110	35%	10	32%	52	43%	0	0%	68	31%
	Group	16	91	29%	9	29%	34	28%	0	0%	80	37%
		17	76	24%	2	6%	18	15%	0	0%	45	21%
		Female	79	28%	3	10%	18	17%	0	0%	61	30%
D5	Gender	Male	208	72%	27	90%	90	83%	0	0%	143	70%
		Unknown	29		1		14		0		15	
		Am. Indian	1	0%	0	0%	0	0%	0	0%	3	2%
		Black	8	3%	1	3%	2	2%	0	0%	5	3%
	Race/ Ethicity	Hispanic	66	24%	13	43%	34	33%	0	0%	49	25%
		White	201	73%	16	53%	68	65%	0	0%	143	72%
		Unknown	40		1		18		0	0%	19	
	District	Total	316	114%	31	103%	122	117%	0	0%	219	110%

\*Percent of total cases is calculated using the valid percent (cases with unknown gender or unknown race/ethnicity are not included).

	Juvenile Probation Activity - Cases by Age Group County											
District	County	Age Group	Placed on Probation	Out-of-home Placement	Motions to Revoke	Probation Revoked	Satisfactory Release					
		10 & under	0	0	0	0	1					
	Boone	11-13	2	0	0	0	1					
		14-15	2	0	1	0	1					
		16	4	0	3	0	1					
D5		17	3	0	0	0	1					
		11-13	0	0	0	0	1					
	D41	14-15	9	0	1	0	5					
	Butler	16	5	0	3	0	2					
		17	5	0	1	0	3					

### 92

DistrictRegisterRegisterRegisterRegisterRegisterRegisterRegister11-137550614-151501301216140304161403041614030416140304161203010161203041720002161203041720002161203041790002179013010179013001617901211620100016201301011-1321300111-1411300111-151130011111300111110003311110000311110000311<			Juve	enile Probation by Age Cou		S		
Cofax14-151501301216140801517802041780204161583106161203010172030414-15830416120304172000216826061790702168260017907021811-13213001911-132130011-13213002162000021620000211-131137021111311300311-141311610101113300311133003111330031113003311130303141516<	District	County	Age Group					
Colfax1614080151780204178020414-158310014-1583000017200021720002172000216300301630702163070217907021612000011-132130011-132130011-13113702162468021715160314-15336190114110003162468021715160314-15130003165030316503031650303165030316503031718 <td< td=""><td></td><td></td><td>11-13</td><td>7</td><td>5</td><td>5</td><td>0</td><td>6</td></td<>			11-13	7	5	5	0	6
InitialInitial08015Initial17802044Initial41001Initial1410301014:15831061612030101720002Initial40304Merrick14:1540503Initial100002Initial100000Initial213000Initial213000Initial213000Initial1137020Initial1137020Initial1137021Initial11361900Initial1130031Patter162468021Initial300033Initial300033Initial1100303Initial1100033Initial1300<		Colfar	14-15	15	0	13	0	12
<table-container><table-container><table-container><table-container><table-container><table-container><table-container><table-container><table-container><table-container><table-container><table-container><table-container><table-container><table-container><table-container><table-container><table-container></table-container></table-container></table-container></table-container></table-container></table-container></table-container></table-container></table-container></table-container></table-container></table-container></table-container></table-container></table-container></table-container></table-container></table-container>		Conax	16	14	0	8	0	15
Hamilton14-1583106161203010172000211-340304Merrick168260617907021682606179070210% under1000011-132130014-154020011-13113000162000017336190101624680211715160716246802117151607161000031650303165030316503031670001167000131670001316700014167000141670001 <td< td=""><td>17</td><td>8</td><td>0</td><td>2</td><td>0</td><td>4</td></td<>			17	8	0	2	0	4
Hamilton161203010172000211-134030414-1540503Merrick1682606179070210% under11000011-1321300162000011-1321300162000017300001620000173000216246802117151691111330031111336190111133003311115160311130033111300301111003031111307013111130101111130101111180101111180001<			11-13	4	1	0	0	1
$ { \ \ Point $ $ $ $ $ $ $ $ $ $ $ $ $ $ $ $ $ $ $$		Uamilton	14-15	8	3	1	0	6
Name11-134030414-15405031682606179070210 & under1000011-132130014-154020216213001730000162400001624680211611370214-15336190101624680211715160716100003161000317151633161000331650303165030317100021811-1320031911-1307011670001317180001314-15130001167000116 <td></td> <td>папппоп</td> <td>16</td> <td>12</td> <td>0</td> <td>3</td> <td>0</td> <td>10</td>		папппоп	16	12	0	3	0	10
Merrick14-1540503168260617907021790702181000011-132130011-1440202162000017300001733619010162468021171516071624680211715160716100021715163161000317100003165030317110003165030317110002167000131718010141670001417180001416700014171800014161400			17	2	0	0	0	2
Merrick1682606179070217907021811000011-132130014-15402021620000173000017300001624680211624680211715160711715160711715160211715160211715160311610003117100303117100303111330003111310030311132000211113000111118010111133000111118010011113300011111800001 <td></td> <td></td> <td>11-13</td> <td>4</td> <td>0</td> <td>3</td> <td>0</td> <td>4</td>			11-13	4	0	3	0	4
Initial       <		Monniels	14-15	4	0	5	0	3
Image: basic ba		WIEFFICK	16	8	2	6	0	6
$ {\rm Nance} \ \left  \begin{array}{cccccccccccccccccccccccccccccccccccc$			17	9	0	7	0	2
Nance14-154020216200001730000173000214-153361901016246802117151607162468021171516071610002170000217000038aunders11-1330031650303171000216700021718010116700011718010111-133000111-133000114-158100111-133000114-158100616910001			10 & under	1	0	0	0	0
$ \begin{array}{ c c c c c c c c c c c c c c c c c c c$			11-13	2	1	3	0	0
$ \begin{array}{ c c c c c c c c c } \hline 17 & 3 & 0 & 0 & 0 & 0 \\ \hline 17 & 3 & 11 & 3 & 7 & 0 & 2 \\ \hline 14.15 & 33 & 6 & 19 & 0 & 10 \\ \hline 14.15 & 33 & 6 & 19 & 0 & 21 \\ \hline 16 & 24 & 6 & 8 & 0 & 21 \\ \hline 17 & 15 & 1 & 6 & 0 & 7 \\ \hline 11 & 15 & 1 & 6 & 0 & 7 \\ \hline 11 & 15 & 1 & 0 & 0 & 0 & 1 \\ \hline 11 & 16 & 1 & 0 & 0 & 0 & 1 \\ \hline 11 & 16 & 1 & 0 & 0 & 0 & 2 \\ \hline 17 & 0 & 0 & 0 & 0 & 0 & 2 \\ \hline 17 & 0 & 0 & 0 & 0 & 0 & 3 \\ \hline 11 & 13 & 3 & 0 & 0 & 0 & 6 \\ \hline 14.15 & 10 & 0 & 3 & 0 & 3 \\ \hline 16 & 5 & 0 & 3 & 0 & 3 \\ \hline 16 & 5 & 0 & 3 & 0 & 3 \\ \hline 11 & 11 & 0 & 0 & 0 & 5 \\ \hline 11 & 11 & 0 & 0 & 0 & 0 \\ \hline 16 & 7 & 0 & 0 & 0 & 13 \\ \hline 17 & 18 & 0 & 1 & 0 & 14 \\ \hline 10 & under & 0 & 0 & 0 & 0 & 1 \\ \hline 10 & 11 & 3 & 0 & 0 & 0 & 1 \\ \hline 11 & 13 & 3 & 0 & 0 & 0 & 0 \\ \hline 16 & 9 & 1 & 0 & 0 & 0 & 7 \\ \hline \end{array} $		Nance	14-15	4	0	2	0	2
$ \begin{tabular}{ c c c c c c } \hline Barrier Ba$			16	2	0	0	0	0
$ \frac{ D5 }{ Cont. } \\ \frac{ P1 atte }{ 16 } \frac{ 14\cdot 15 }{ 16 } \frac{ 33 }{ 24 } \frac{ 6 }{ 6 } \frac{ 19 }{ 8 } \frac{ 0 }{ 0 } \frac{ 10 }{ 21 } \\ \frac{ 16 }{ 17 } \frac{ 24 }{ 15 } \frac{ 6 }{ 1 } \frac{ 8 }{ 0 } \frac{ 0 }{ 7 } \\ \frac{ 17 }{ 17 } \frac{ 15 }{ 1 } \frac{ 1 }{ 6 } \frac{ 0 }{ 0 } \frac{ 0 }{ 0 } \frac{ 1 }{ 7 } \\ \frac{ 16 }{ 16 } \frac{ 1 }{ 1 } \frac{ 0 }{ 0 } \frac{ 0 }{ 0 } \frac{ 0 }{ 0 } \frac{ 2 }{ 17 } \\ \frac{ 16 }{ 17 } \frac{ 1 }{ 0 } \frac{ 0 }{ 0 } \frac{ 0 }{ 0 } \frac{ 0 }{ 0 }$			17	3	0	0	0	0
Cont.       Platte       16       24       6       8       0       21         17       15       1       6       0       7         17       15       1       6       0       7         Polk       14-15       4       0       0       0       2         16       1       0       0       0       2       1         Polk       16       1       0       0       0       2         17       0       0       0       0       3       3         Saunders       11-13       3       0       0       0       6         14-15       10       0       3       0       3       3         16       5       0       3       0       3       3         17       1       0       0       0       2       3         14-15       13       0       7       0       19         16       7       0       0       0       14         17       18       0		D1-44-	11-13	11	3	7	0	2
$\begin{array}{ c c c c c c c c c c c c c c c c c c c$	D5		14-15	33	6	19	0	10
Polk $14.15$ $4$ $0$ $0$ $0$ $1$ $16$ $1$ $0$ $0$ $0$ $2$ $17$ $0$ $0$ $0$ $0$ $3$ $3$ $11.13$ $3$ $0$ $0$ $0$ $3$ $3$ $11.13$ $3$ $0$ $0$ $0$ $3$ $3$ $11.13$ $3$ $0$ $3$ $0$ $3$ $3$ $16$ $5$ $0$ $3$ $0$ $3$ $16$ $5$ $0$ $3$ $0$ $3$ $17$ $1$ $0$ $0$ $0$ $2$ $3$ $11.13$ $2$ $0$ $0$ $0$ $2$ $3$ $11.13$ $2$ $0$ $0$ $0$ $13$ $14.15$ $13$ $0$ $7$ $0$ $19$ $16$ $7$ $0$ $0$ $0$ $14$ $17$ $18$ $0$ $1$ $0$ $14$ $11.13$ $3$ $0$ $0$ $0$ $1$ $11.13$ $3$ $0$ $0$ $0$ $1$ $11.13$ $3$ $0$ $0$ $0$ $1$ $14.15$ $8$ $1$ $0$ $0$ $0$	Cont.	Platte	16	24	6	8	0	21
Polk       Image: book			17	15	1	6	0	7
16 $1$ $0$ $0$ $0$ $2$ $17$ $0$ $0$ $0$ $0$ $3$ $11$ $3$ $0$ $0$ $0$ $6$ $14$ $15$ $10$ $0$ $3$ $0$ $3$ $16$ $5$ $0$ $3$ $0$ $3$ $16$ $5$ $0$ $3$ $0$ $3$ $16$ $5$ $0$ $3$ $0$ $3$ $17$ $1$ $0$ $0$ $0$ $5$ $8eward$ $11$ $13$ $2$ $0$ $0$ $0$ $16$ $7$ $0$ $0$ $13$ $16$ $7$ $0$ $0$ $13$ $16$ $7$ $0$ $0$ $14$ $16$ $7$ $0$ $0$ $14$ $16$ $7$ $0$ $0$ $14$ $17$ $18$ $0$ $1$ $0$ $14$ $11$ $3$ $0$ $0$ $0$ $1$ $11$ $14$ $16$ $9$ $1$ $0$ $0$ $11$ $14$ $16$ $9$ $1$ $0$ $0$			14-15	4	0	0	0	1
Saunders       11-13       3       0       0       0       6         14-15       10       0       3       0       3		Polk	16	1	0	0	0	2
Saunders       14-15       10       0       3       0       3         16       5       0       3       0       3         17       1       0       0       0       5         177       1       0       0       0       5         11-13       2       0       0       0       2         14-15       13       0       7       0       19         16       7       0       0       13         17       18       0       1       0       14         10 & under       0       0       0       1       1         York       11-13       3       0       0       1       1			17	0	0	0	0	3
Saunders       16       5       0       3       0       3         17       1       0       0       0       5         17       1       0       0       0       5         8       11-13       2       0       0       0       2         14-15       13       0       7       0       19         16       7       0       0       13         16       7       0       0       14         16       7       0       0       14         17       18       0       1       0       14         10& under       0       0       0       0       1         York       14-15       8       1       0       0       6         16       9       1       0       0       7       6			11-13	3	0	0	0	6
16       5       0       3       0       3         17       1       0       0       0       5         11-13       2       0       0       0       2         Seward       11-13       2       0       0       0       2         14-15       13       0       7       0       19         16       7       0       0       13         17       18       0       1       0       14         10 & under       0       0       0       1       1         York       11-13       3       0       0       0       1         10 & under       0       0       0       0       1       1         York       14-15       8       1       0       0       6			14-15	10	0	3	0	3
Initial       Initial <t< td=""><td></td><td>Saunders</td><td>16</td><td>5</td><td>0</td><td>3</td><td>0</td><td>3</td></t<>		Saunders	16	5	0	3	0	3
Seward       14-15       13       0       7       0       19         16       7       0       0       0       13         17       18       0       1       0       14         17       18       0       0       0       14         10 & under       0       0       0       0       1         York       11-13       3       0       0       0       1         14-15       8       1       0       0       6         16       9       1       0       0       7			17	1	0	0	0	5
Seward       16       7       0       0       0       13         17       18       0       1       0       14         10 & under       0       0       0       0       1         York       11-13       3       0       0       0       1         14-15       8       1       0       0       6         16       9       1       0       0       7			11-13	2	0	0	0	2
I6       7       0       0       0       13         17       18       0       1       0       14         10 & under       0       0       0       0       1         11-13       3       0       0       0       1         York       14-15       8       1       0       0       6         16       9       1       0       0       7       7		0 1	14-15	13	0	7	0	19
10 & under       0       0       0       0       1         11-13       3       0       0       0       1         York       14-15       8       1       0       0       6         16       9       1       0       0       7		Seward		7	0	0       0       5         0       0       2         7       0       19	13	
York11-133000114-15810061691007			17	18	0	1	0	14
York11-133000114-15810061691007			10 & under	0	0	0	0	1
York14-15810061691007				3		0		
<u>16 9 1 0 0 7</u>		York				0		
			17	12	1	1	0	4

		Juve	enile Probatior by Ge Cou		S		
District	County	Gender	Placed on Probation	Out-of-home Placement	Motions to Revoke	Probation Revoked	Satisfactory Release
	Boone	Female	5	0	0	0	4
	Boolle	Male	6	0	4	0	1
	Butler	Female	2	0	0	0	6
	Butter	Male	17	0	5	0	5
		Female	4	0	5	0	6
	Colfax	Male	39	5	22	0	31
		Unknown	1	0	1	0	0
	Hamilton	Female	9	0	0	0	4
	Hamilton	Male	17	4	4	0	15
		Female	3	1	3	0	3
	Merrick	Male	6	0	7	0	5
		Unknown	16	1	11	0	7
	Nance	Female	7	1	5	0	0
D5		Male	5	0	0	0	2
		Female	21	0	3	0	19
	Platte	Male	57	16	35	0	20
		Unknown	5	0	2	0	1
	D 11	Male	1	0	0	0	1
	Polk	Unknown	4	0	0	0	5
		Female	4	0	1	0	4
	Saunders	Male	14	0	5	0	13
		Unknown	1	0	0	0	0
		Female	12	0	1	0	10
	Seward	Male	26	0	7	0	36
		Unknown	2	0	0	0	2
	37 1	Female	12	1	0	0	5
	York	Male	20	2	1	0	14

		Juve	enile Probatior by Race/I Cou	•	8		
District	County	Gender	Placed on Probation	Out-of-home Placement	Motions to Revoke	Probation Revoked	Satisfactory Release
		Hispanic	1	0	0	0	0
	Boone	White	10	0	3	0	5
		Unknown	0	0	1	0	0
-	Dutlor	Hispanic	1	0	0	0	5
	Butler	White	18	0	5	0	6
		Black	0	0	0	0	1
	0.16	Hispanic	34	5	25	0	31
	Colfax	White	8	0	2	0	5
		Unknown	2	0	1	0	0
		Black	0	0	0	0	1
	Hamilton	White	26	4	4	0	16
		Unknown	0	0	0	0	2
	Merrick	White	9	1	10	0	8
		Unknown	16	1	11	0	7
	Nance	Hispanic	1	1	3	0	0
D5 _		White	11	0	2	0	2
		Am. Indian	1	0	0	0	3
		Black	1	0	1	0	0
	Platte	Hispanic	25	6	5	0	12
		White	43	10	30	0	22
		Unknown	13	0	4	0	3
	Polk	White	1	0	0	0	1
	POIK	Unknown	4	0	0	0	5
	Saunders	White	16	0	5	0	17
	Saunders	Unknown	3	0	1	0	0
		Black	1	0	1	0	0
	Seward	Hispanic	1	0	1	0	0
	SEWalu	White	36	0	6	0	46
		Unknown	2	0	0	0	2
		Black	6	1	0	0	3
	York	Hispanic	3	1	0	0	1
		White	23	1	1	0	15

### Part (d) Probation - Youth

Nebraska Revised Statute 24-1007 (d) Juveniles placed on juvenile probation, the number of juveniles on probation in out-of-home care, the number of juveniles completing probation, the number of motions to revoke probation and probation revocations, and the average length of time on probation.

The Juvenile Probation Activity - Youth data is provided from the Office of Probation's case management system, Nebraska Probation Application for Community Safety (NPACS). The table reports the number and percent of youth with various activity during the year. Youth are counted once in each category, regardless of the number of out-of-home placements, motions to revoke, or cases they may have in the court system. Age groups report age at the time of arrest, with the exception of the average length of probation, which reports age at the time of exit from probation.

	Juvenile Probation Activity - Youth District													
District	Demo-	Cohort	Placed on Probation		Out-of-home Placement		Motions to Revoke		Probation Revoked		Satisfactory Release		Average Length of Probation*	
Dist	graphic	Conort	# of Youth	% of Total	# of Youth	% of Total	# of Youth	% of Total	# of Youth	% of Total	# of Youth	% of Total	# of Youth	Months
		10 & under	1	0%	2	2%	1	1%	0	0%	2	1%	0	0
		11-13	27	12%	28	34%	12	17%	0	0%	23	14%	8	8
	Age	14-15	78	35%	33	40%	27	39%	0	0%	55	34%	33	9
	Group	16	65	29%	15	18%	21	30%	0	0%	51	31%	35	9
		17	52	23%	5	6%	8	12%	0	0%	33	20%	60	9
		18	1	0%	0	0%	0	0%	0	0%	0	0%	66	13
	Gender	Female	66	29%	21	25%	12	17%	0	0%	53	32%	64	10
D5	Gender	Male	158	71%	62	75%	57	83%	0	0%	111	68%	138	11
		Am. Indian	3	1%	1	1%	0	0%	0	0%	4	2%	5	14
	Race	Black	7	3%	5	6%	7	10%	0	0%	5	3%	9	8
	Kace	White	169	75%	58	70%	45	65%	0	0%	115	70%	135	10
		Other	45	20%	19	23%	17	25%	0	0%	40	24%	53	11
	Ethnicity	Hispanic Origin	53	24%	20	24%	18	26%	0	0%	42	26%	56	11
	Ethnicity	Non-His- panic	171	76%	63	76%	51	74%	0	0%	122	74%	146	10
Dis	trict Totals		224	100%	83	100%	69	100%	0	0%	164	100%	202	10

\*Probation is terminated at 19 years of age. The age group for 18 year olds average length of probation includes 18 and 19 year olds.

Youth Level of Service/Case Management Inventory (YLS/CMI) is an assessment tool used to determine the level of risk and appropriate placement for youth on probation. The following table shows the classification results of youth upon entry and exit from probation.

	Classification based on Youth Level of Service/ Case Management Inventory Level										
District	Disk Catagory	Initial Cla	ssification	Final Clas	sification						
District	Risk Category	#	%	#	%						
	Juvenile Community-Based Intervention (high risk)	88	39%	73	36%						
D5	Juvenile Community-Based Resource (low risk)	115	51%	106	52%						
	Other*	21	9%	23	11%						
Total Youth		224	100%	202	100%						

\*No YLS/CMI assessment completed prior to termination of probation due to a brief probation term or successful completion of pre-adjudicated services.

state. These are notated in county tables as "out of state."

Juvenile Probation Activity - Youth by Age Group County											
District	County	Cohort	Placed on Probation	Out-of- home Placement	Motions to Revoke	Probation Revoked	Satisfacto- ry Release	Average I Proba			
			# of Youth	# of Youth	# of Youth	# of Youth	# of Youth	# of Youth	Months		
		10 & under	0	0	0	0	1	0	0		
		11-13	2	1	0	0	1	1	17		
	Boone	14-15	2	0	0	0	0	1	17		
	boone	16	3	1	0	0	2	0	0		
		17	2	0	0	0	1	2	8		
		18	0	0	0	0	0	1	6		
	p.d	10 & under	0	0	1	0	0	0	0		
		11-13	0	0	1	0	2	1	6		
Ū		14-15	4	0	1	0	3	1	16		
D5	Butler	16	4	1	2	0	2	2	7		
		17	4	0	1	0	3	2	11		
		18	0	0	0	0	0	7	11		
		10 & under	0	1	0	0	0	0	0		
		11-13	4	5	3	0	7	2	4		
	0.10	14-15	13	4	7	0	12	8	9		
	Colfax	16	10	2	4	0	9	11	11		
		17	6	0	1	0	4	10	7		
		18	0	0	0	0	0	8	11		

### District 5

# As a part of the Interstate Compact on the Placement of Children (ICPC), Nebraska monitors youth from out of

Nebraska Juvenile Justice System Statistical Annual Report: 2015

Juvenile Probation Activity - Youth by Age Group County											
District	County	Cohort	Placed on Probation	Out-of- home Placement	Motions to Revoke	Probation Revoked	Satisfacto- ry Release	Average I Proba			
Ι			# of Youth	# of Youth	# of Youth	# of Youth	# of Youth	# of Youth	Months		
		11-13	4	2	0	0	1	0	0		
		14-15	6	2	4	0	5	3	7		
	Hamilton	16	11	3	2	0	8	4	6		
		17	2	1	0	0	3	6	6		
		18	0	0	0	0	0	5	14		
		11-13	3	3	4	0	3	0	0		
		14-15	5	2	1	0	1	3	8		
	Merrick	16	7	2	3	0	3	2	14		
		17	5	0	2	0	1	3	16		
		18	0	0	0	0	0	6	15		
		10 & Under	1	0	0	0	0	0	0		
		11-13	2	1	0	0	0	0	0		
	27	14-15	2	1	1	0	2	0	0		
	Nance	16	2	0	0	0	0	2	9		
		17	3	1	0	0	0	0	0		
		18	0	0	0	0	0	1	22		
ned		11-13	5	8	3	0	2	0	0		
D5 continued		14-15	21	10	6	0	9	6	13		
)5 cc	Platte	16	13	1	2	0	11	4	10		
Ц		17	5	0	1	0	3	17	11		
		18	0	0	0	0	0	11	13		
		14-15	4	0	0	0	1	1	6		
		16	1	0	0	0	0	0	0		
	Polk	17	0	0	0	0	1	0	0		
		18	0	0	0	0	0	1	15		
		11-13	1	2	0	0	3	1	9		
		14-15	9	4	4	0	4	1	12		
	Saunders	16	3	4	1	0	1	2	4		
		17	1	1	0	0	4	4	10		
		18	0	0	0	0	0	4	11		
		11-13	2	1	0	0	2	1	3		
		14-15	6	6	2	0	13	8	7		
	Seward	16	4	0	1	0	7	5	9		
		17	15	2	1	0	9	4	8		
		18	0	0	0	0	0	16	12		

	Juvenile Probation Activity - Youth by Age Group County											
District	County	Cohort	Placed on Probation	Out-of- home Placement	Motions to Revoke	Probation Revoked	Satisfacto- ry Release	Average I Proba	U			
Ι			# of Youth	# of Youth	# of Youth	# of Youth	# of Youth	# of Youth	Months			
		10 & under	0	1	0	0	1	0	0			
led		11-13	4	5	1	0	2	2	12			
utinu	37 1	14-15	6	4	1	0	5	1	2			
D5 Continued	York 16		7	1	6	0	8	3	11			
D5		17	9	0	2	0	4	12	7			
18       1       0       0       0       0       6       19												

			Juvenile Pro	obation Acti Cou	ivity - Youth inty	by Gender			
District	County	Cohort	Placed on Probation	Out-of- home Placement	Motions to Revoke	Probation Revoked	Satisfacto- ry Release	Average I Proba	
Ι			# of Youth	# of Youth	# of Youth	# of Youth	# of Youth	# of Youth	Months
	Boone	Female	5	0	0	0	4	4	10
	Doolle	Male	4	2	0	0	1	1	17
	Butler	Female	3	0	1	0	4	4	9
	Dutter	Male	9	1	5	0	6	9	10
	Colfax	Female	4	4	3	0	8	8	9
	Collax	Male	29	8	12	0	24	31	9
	Hamilton	Female	8	2	0	0	4	4	7
	папппоп	Male	15	6	6	0	13	14	9
	Merrick	Female	5	1	1	0	2	5	15
	Merrick	Male	15	6	9	0	6	9	13
D5	Nance	Female	5	1	1	0	0	0	0
Д	Nance	Male	5	2	0	0	2	3	13
	D1-44-	Female	11	5	1	0	12	17	11
	Platte	Male	33	14	11	0	13	21	12
	Polk	Female	1	0	0	0	1	1	6
	POIK	Male	4	0	0	0	1	1	15
	C 1	Female	3	2	2	0	3	3	11
	Saunders	Male	11	9	3	0	9	9	9
	C 1	Female	10	3	1	0	8	10	7
	Seward	Male	17	6	3	0	23	24	10
	X7 1	Female	11	3	2	0	7	8	8
	York	Male	16	8	8	0	13	16	12

Nebraska Juvenile Justice System Statistical Annual Report: 2015

# District 5

\_\_\_ \_

Nebraska Juvenile Justice System Statistical Annual Report: 2015

		J	uvenile Prol	oation Activ County		by Race			
District	County	Cohort	Placed on Probation	Out-of- home Placement	Motions to Revoke	Probation Revoked	Satisfacto- ry Release	Average I Proba	
			# of Youth	# of Youth	# of Youth	# of Youth	# of Youth	# of Youth	Months
	Boone	White	9	1	0	0	5	5	11
		Other	0	1	0	0	0	0	0
		Black	1	0	2	0	0	1	12
	Butler	White	10	1	4	0	8	10	10
		Other	1	0	0	0	2	2	11
		Am. Indian	2	0	0	0	1	2	15
	Colfax	Black	0	0	0	0	1	1	2
	Collax	White	5	2	3	0	4	4	7
		Other	26	10	12	0	26	32	9
	T.T	Am. Indian	0	0	0	0	1	1	14
	Hamilton	White	23	8	6	0	16	17	8
	Merrick	Black	1	0	0	0	0	0	0
		White	18	6	10	0	8	14	14
		Other	1	1	0	0	0	0	0
D5	N	White	9	2	1	0	2	2	9
	Nance	Other	1	1	0	0	0	1	22
		Am. Indian	1	1	0	0	2	2	14
		Black	0	0	1	0	0	1	9
	Platte	White	29	13	7	0	13	19	11
		Other	14	5	4	0	10	16	12
	Polk	White	5	0	0	0	2	2	11
	0 1	Black	1	0	0	0	0	0	0
	Saunders	White	13	11	5	0	12	12	9
		Black	1	0	1	0	0	0	0
	Seward	White	24	9	2	0	30	33	10
		Other	2	0	1	0	1	1	6
		Black	3	5	3	0	4	6	8
	York	White	24	5	7	0	15	17	10
		Other	0	1	0	0	1	1	29

		Juven	ile Probatio	n Activity - County	Youth by E	thnicity			
District	County	Cohort	Placed on Probation	Out-of- home Placement	Motions to Revoke	Probation Revoked	Satisfactory Release	Average Lo Probat	
н			# of Youth	# of Youth	# of Youth	# of Youth	# of Youth	# of Youth	Months
	Boone	Hispanic Origin	0	1	0	0	0	0	0
	Boone	Non-Hispanic	9	1	0	0	5	5	11
	Butler	Hispanic Origin	1	0	0	0	3	3	11
	Butter	Non-Hispanic	11	1	6	0	7	10	10
	Colfax	Hispanic Origin	27	10	13	0	26	32	9
	Collax	Non-Hispanic	6	2	2	0	6	7	9
	Hamilton	Non-Hispanic	23	8	6	0	17	18	8
	Merrick	Hispanic Origin	3	0	0	0	0	1	16
		Non-Hispanic	17	7	10	0	8	13	13
D5	Nance	Hispanic Origin	1	1	0	0	0	1	22
	INdifice	Non-Hispanic	9	2	1	0	2	2	9
	Platte	Hispanic Origin	14	5	4	0	11	17	12
	Tlatte	Non-Hispanic	30	14	8	0	14	21	11
	Polk	Non-Hispanic	5	0	0	0	2	2	11
	Saunders	Hispanic Origin	2	1	0	0	0	0	0
	Saunders	Non-Hispanic	12	10	5	0	12	12	9
	Seward	Hispanic Origin	2	0	1	0	1	1	6
	Seward	Non-Hispanic	25	9	3	0	30	33	10
	York	Hispanic Origin	3	2	0	0	1	1	29
	IUIK	Non-Hispanic	24	9	10	0	19	23	10

# District 5

### nile Drobetion Activity Vouth by Ethnicity

### Part (e) Juveniles With Access to Counsel

Nebraska Revised Statute 24-1007 (e) juveniles with and without access to counsel in juvenile and adult court, both appointed and retained.

The Juveniles with Access to Counsel table displays the percent of juveniles represented by an attorney in criminal cases from county court and district court and juvenile cases from county court and separate juvenile court. Data includes new cases filed and cases transfered from one county to another during calendar year 2015. Cases filed in 2015 may not have reached the sentencing/adjudication stage of proceedings.

				Juveniles W	Vith Access District	to Counsel						
				Criminal C	Court Cases		Juvenile Court Cases					
District	Demo- graphic	Cohort	Total Criminal Court Cases	# Without Counsel	# With Counsel	% With Counsel	Total Juvenile Court Cases	# Without Counsel	# With Counsel	% With Counsel		
		10 & under	0	0	0	0%	3	1	2	67%		
		11-13	0	0	0	0%	67	26	41	61%		
	Age Group	14-15	0	0	0	0%	167	95	72	43%		
		16	12	10	2	17%	152	95	57	38%		
		17	37	23	14	38%	148	89	59	40%		
		Female	10	10	0	0%	156	104	52	33%		
D5	Gender	Male	30	19	11	37%	348	188	160	46%		
		Unknown	9	4	5	56%	33	14	19	58%		
		Am. Indian	0	0	0	0%	3	1	2	67%		
		Black	0	0	0	0%	9	6	3	33%		
	Race/ Ethnicity	Hispanic	14	9	5	36%	111	60	51	46%		
		White	17	14	3	18%	339	212	127	37%		
		Unknown	18	10	8	44%	75	27	48	64%		
	District Tot	al	49	33	16	33%	537	306	231	43%		

			Juveniles	With Acces	ss to Counse County	el by Age Gi	roup			
				Criminal (	Court Cases			Juvenile Co	urt Cases	
District	County	Cohort	Total Cases	# Without Counsel	# With Counsel	% With Counsel	Total Cases	# Without Counsel	# With Counsel	% With Counsel
		10 & under	0	0	0	0%	1	0	1	100%
		11-13	0	0	0	0%	4	1	3	75%
	Boone	14-15	0	0	0	0%	5	3	2	40%
		16	0	0	0	0%	6	4	2	33%
		17	0	0	0	0%	4	3	1	25%
		11-13	0	0	0	0%	1	0	1	100%
	_ 1	14-15	0	0	0	0%	9	6	3	33%
	Butler	16	2	2	0	0%	8	1	7	88%
		17	2	2	0	0%	5	2	3	60%
-		11-13	0	0	0	0%	11	1	10	91%
		14-15	0	0	0	0%	19	9	10	53%
	Colfax	16	4	4	0	0%	20	8	12	60%
		17	7	5	2	29%	18	10	8	44%
	Hamilton	11-13	0	0	0	0%	5	2	3	60%
		14-15	0	0	0	0%	10	5	5	50%
		16	1	1	0	0%	14	9	5	36%
D5		17	7	3	4	57%	6	4	2	33%
-		11-13	0	0	0	0%	5	3	2	40%
		14-15	0	0	0	0%	8	1	7	88%
	Merrick	16	0	0	0	0%	9	4	5	56%
		17	1	1	0	0%	10	2	8	80%
-		10 & under	0	0	0	0%	1	1	0	0%
		11-13	0	0	0	0%	1	0	1	100%
	Nance	14-15	0	0	0	0%	5	3	2	40%
		16	2	2	0	0%	2	1	1	50%
		17	2	1	1	50%	3	1	2	67%
		11-13	0	0	0	0%	29	14	15	52%
		14-15	0	0	0	0%	70	49	21	30%
	Platte	16	1	1	0	0%	61	50	11	18%
		17	10	4	6	60%	62	47	15	24%
-		14-15	0	0	0	0%	6	6	0	0%
	Polk	16	0	0	0	0%	1	1	0	0%
		17	2	2	0	0%	0	0	0	0%

			Juveniles		ss to Counse County	el by Age G	roup			
				Criminal (	Court Cases			Juvenile Co	urt Cases	
District	County	Cohort	Total Cases	# Without Counsel	# With Counsel	% With Counsel	Total Cases	# Without Counsel	# With Counsel	% With Counsel
		10 & under	0	0	0	0%	1	0	1	100%
		11-13	0	0	0	0%	4	1	3	75%
	Saunders	14-15	0	0	0	0%	11	1	10	91%
		16	0	0	0	0%	9	3	6	67%
		17	2	1	1	50%	4	0	4	100%
		11-13	0	0	0	0%	2	1	1	50%
D5 Cont	0 1	14-15	0	0	0	0%	13	6	7	54%
Cont.	Seward	16	0	0	0	0%	12	7	5	42%
		17	0	0	0	0%	18	9	9	50%
		11-13	0	0	0	0%	5	3	2	40%
	X7 1	14-15	0	0	0	0%	11	6	5	45%
	York	16	2	0	2	100%	10	7	3	30%
1		17	4	4	0	0%	18	11	7	39%

			Juvenil		cess to Coun County	isel by Geno	ler					
				Criminal (	Court Cases			Juvenile Court Cases				
District	County	Cohort	Total Cases	# Without Counsel	# With Counsel	% With Counsel	Total Cases	# Without Counsel	# With Counsel	% With Counsel		
	ŊŢ	Female	1	1	0	0%	6	4	2	33%		
	Nance	Male	3	2	1	33%	6	2	4	67%		
		Female	2	2	0	0%	70	56	14	20%		
	Platte	Male	9	3	6	67%	145	100	45	31%		
		Unknown	0	0	0	0%	7	4	3	43%		
	Polk	Female	1	1	0	0%	1	1	0	0%		
		Male	0	0	0	0%	1	1	0	0%		
D5 Cont.		Unknown	1	1	0	0%	5	5	0	0%		
Cont.	0 1	Female	0	0	0	0%	6	1	5	83%		
	Saunders	Male	2	1	1	50%	23	4	19	83%		
	C 1	Female	0	0	0	0%	16	10	6	38%		
	Seward	Male	0	0	0	0%	29	13	16	55%		
		Female	2	2	0	0%	18	12	6	33%		
	York	Male	2	2	0	0%	26	15	11	42%		
		Unknown	2	0	2	100%	0	0	0	0%		

			Juvenil		cess to Coun	isel by Geno	ler					
		1			County							
				Criminal (	Court Cases		Juvenile Court Cases					
District	County	Cohort	Total Cases	# Without Counsel	# With Counsel	% With Counsel	Total Cases	# Without Counsel	# With Counsel	% With Counsel		
	D	Female	0	0	0	0%	6	3	3	50%		
	Boone	Male	0	0	0	0%	14	8	6	43%		
		Female	2	2	0	0%	2	0	2	100%		
	Butler	Male	0	0	0	0%	21	9	12	57%		
		Unknown	2	2	0	0%	0	0	0	0%		
-	Colfax	Female	0	0	0	0%	13	4	9	69%		
		Male	10	8	2	20%	55	24	31	56%		
D5		Unknown	1	1	0	0%	0	0	0	0%		
		Female	2	2	0	0%	12	9	3	25%		
	Hamilton	Male	3	2	1	33%	23	11	12	52%		
		Unknown	3	0	3	100%	0	0	0	0%		
		Female	0	0	0	0%	6	4	2	33%		
	Merrick	Male	1	1	0	0%	5	1	4	80%		
		Unknown	0	0	0	0%	21	5	16	76%		

Nebraska Juvenile Justice System Statistical Annual Report: 2015

### Juveniles With Access to Counsel by Race/Ethnicity County

					County					
				Criminal (	Court Cases			Juvenile Co	urt Cases	
District	County	Cohort	Total Cases	# Without Counsel	# With Counsel	% With Counsel	Total Cases	# Without Counsel	# With Counsel	% Wit Couns
		Hispanic	0	0	0	0%	1	0	1	100%
	Boone	White	0	0	0	0%	16	9	7	44%
		Unknown	0	0	0	0%	3	2	1	33%
_		Hispanic	0	0	0	0%	1	1	0	0%
	Butler	White	1	1	0	0%	22	8	14	64%
		Unknown	3	3	0	0%	0	0	0	0%
_		Am. Indian	0	0	0	0%	1	0	1	100%
		Hispanic	9	7	2	22%	49	18	31	63%
	Colfax	White	1	1	0	0%	14	9	5	36%
		Unknown	1	1	0	0%	4	1	3	75%
-		White	2	2	0	0%	29	19	10	34%
	Hamilton	Unknown	6	2	4	67%	6	1	5	83%
_		Hispanic	0	0	0	0%	2	0	2	100%
	Merrick	White	1	1	0	0%	20	5	15	75%
		Unknown	0	0	0	0%	10	5	5	50%
		White	2	2	0	0%	12	6	6	50%
	Nance	Unknown	2	1	1	50%	0	0	0	0%
_	Platte	Am. Indian	0	0	0	0%	2	1	1	50%
D5		Black	0	0	0	0%	3	3	0	0%
		Hispanic	4	1	3	75%	52	37	15	29%
		White	6	3	3	50%	139	106	33	24%
		Unknown	1	1	0	0%	26	13	13	50%
-		Hispanic	0	0	0	0%	1	1	0	0%
	Polk	White	0	0	0	0%	5	5	0	0%
		Unknown	2	2	0	0%	1	1	0	0%
-		Hispanic	1	1	0	0%	0	0	0	0%
	Saunders	White	0	0	0	0%	16	3	13	81%
		Unknown	1	0	1	100%	13	2	11	85%
-		Black	0	0	0	0%	4	1	3	75%
		Hispanic	0	0	0	0%	1	1	0	0%
	Seward	White	0	0	0	0%	38	21	17	45%
		Unknown	0	0	0	0%	2	0	2	100%
-		Black	0	0	0	0%	2	2	0	0%
		Hispanic	0	0	0	0%	4	2	2	50%
	York	White	4	4	0	0%	28	21	7	25%
		Unknown	2	0	2	100%	10	2	8	80%

Nebraska Juvenile Justice System Statistical Annual Report: 2015

### Part (a) Adjudication of Juvenile Petitions

### Nebraska Revised Statute 24-1007 (a) Juveniles prosecuted in juvenile court under subdivision (1), (2), (3), or (4) of section 43-247, including the total number of filings and adjudications.

The Juvenile Petitions and Adjudications tables report the number of new juvenile cases and corresponding percent of adjudications by case type and demographic for cases filed in 2015. The data consists of both county court and separate juvenile court cases. Cases with multiple charges, pleas or findings are counted once per case. Supplemental petitions are not included in this data set. Cases filed in November or December of 2015 may not have reached the adjudication stage of proceedings.

			Numl	per of Juv	venile Ca	ases and Distri		ation by	Case Typ	e			
	Demo-	Tr	affic Offer	nse	Sta	atus Offer	ise	М	isdemean	or		Felony	
District	graphic	# Cases	# Admit	% Admit	# Cases	# Admit	% Admit	# Cases	# Admit	% Admit	# Cases	# Admit	% Admit
	10 & under	0	0	0%	1	1	100%	1	1	100%	1	1	100%
	11-13	0	0	0%	7	5	71%	22	14	64%	3	2	67%
	14-15	1	1	100%	23	19	83%	67	50	75%	14	9	64%
	16	0	0	0%	13	9	69%	62	52	84%	7	4	57%
	17	1	1	100%	11	5	45%	70	51	73%	15	10	67%
	Female	0	0	0%	34	23	68%	65	47	72%	6	5	83%
D6	Male	2	2	100%	20	15	75%	152	116	76%	34	21	62%
106	Unknown	0	0	0%	1	1	100%	5	5	100%	0	0	0%
	Am. Indian	0	0	0%	0	0	0%	18	14	78%	3	3	100%
	Asian/P. I.	0	0	0%	0	0	0%	1	1	100%	1	0	0%
	Black	0	0	0%	1	0	0%	6	5	83%	0	0	0%
	Hispanic	1	1	100%	9	7	78%	31	31	100%	2	1	50%
	White	1	1	100%	22	18	82%	99	79	80%	17	16	94%
	Unknown	0	0	0%	23	14	61%	67	38	57%	17	6	35%
Distr	rict Total	2	2	100%	55	39	71%	222	168	76%	40	26	65%

						Di	strict	6						
			Juver	nile Case	es and A		tion by C ounty	Case Typ	oe and A	.ge Grou	ıp			
ict		4 770	Tr	affic Offe	nse	St	atus Offe	nse	М	isdemea	nor		Felony	
District	County	Age Group	# Cases	# Admit	% Admit	# Cases	# Admit	% Admit	# Cases	# Admit	% Admit	# Cases	# Admit	% Adm
	Burt	16	0	0	0%	0	0	0%	0	0	0%	2	1	50%
		14-15	0	0	0%	0	0	0%	1	1	100%	1	1	100%
	Cedar	16	0	0	0%	0	0	0%	3	3	100%	0	0	0%
		17	1	1	100%	0	0	0%	5	4	80%	1	1	1009
		11-13	0	0	0%	0	0	0%	7	4	57%	0	0	0%
	Dakota	14-15	0	0	0%	3	3	100%	26	20	77%	2	2	100%
	Dakota	16	0	0	0%	3	3	100%	16	14	88%	0	0	0%
		17	0	0	0%	0	0	0%	4	4	100%	0	0	0%
		14-15	1	1	100%	0	0	0%	4	4	100%	0	0	0%
	Dixon	16	0	0	0%	1	1	100%	7	7	100%	0	0	0%
		17	0	0	0%	0	0	0%	5	5	100%	0	0	0%
		10 & under	0	0	0%	1	1	100%	0	0	0%	1	1	100%
D6		11-13	0	0	0%	4	3	75%	12	8	67%	2	1	50%
D	Dodge	14-15	0	0	0%	19	15	79%	29	20	69%	5	1	20%
		16	0	0	0%	7	4	57%	24	20	83%	4	2	50%
		17	0	0	0%	11	5	45%	40	29	73%	10	7	70%
	Thurston	10 & under	0	0	0%	0	0	0%	1	1	100%	0	0	0%
		14-15	0	0	0%	0	0	0%	1	0	0%	3	3	100%
	marston	16	0	0	0%	0	0	0%	1	0	0%	0	0	0%
		17	0	0	0%	0	0	0%	0	0	0%	1	0	0%
		11-13	0	0	0%	3	2	67%	3	2	67%	1	1	100%
	Washing-	14-15	0	0	0%	1	1	100%	6	5	83%	3	2	67%
	ton	16	0	0	0%	2	1	50%	11	8	73%	1	1	100%
		17	0	0	0%	0	0	0%	16	9	56%	3	2	67%
		17		I		1	ation by	1						0770
t.			Tra	ffic Offer	ise		ounty tus Offer	se	Mi	sdemean	or		Felony	
District	County	Gender	#	#	%	#	#	%	#	#	%	#	#	%
Di			Cases	Admit	Admit	Cases	Admit	Admit	Cases	Admit	Admit	Cases	Admit	Admi
	Burt	Male	0	0	0%	0	0	0%	0	0	0%	2	1	50%
		Female	0	0	0%	0	0	0%	4	3	75%	2	2	100%
D6	Cedar	Male	1	1	100%	0	0	0%	5	5	100%	0	0	0%
		Female	0	0	0%	4	4	100%	18	13	72%	1	1	100%
	Dakota	Male	0	0	0%	1	1	100%	33	27	82%	1	1	100%
		Unknown	0	0	0%	1	1	100%	2	2	100%	0	0	0%
		Female	0	0	0%	1	1	100%	2	2	100%	0	0	0%
	Dixon	Male	1	1	100%	0	0	0%	13	13	100%	0	0	0%
		Unknown	0	0	0%	0	0	0%	1	1	100%	0	0	0%
			v	v	5,5	v	v	- / •	-	-		÷	v	070

# District 6 Juvenile Cases and Adjudication by Case Type and Gender County

						U	ounty							
ict			Tra	uffic Offer	nse	Sta	tus Offei	ise	Mi	isdemear	nor		Felony	
District	County	Gender	#	#	%	#	#	%	#	#	%	#	#	%
Ω			Cases	Admit	Admit	Cases	Admit	Admit	Cases	Admit	Admit	Cases	Admit	Admit
	Dodge	Female	0	0	0%	25	16	64%	30	25	83%	2	1	50%
	Douge	Male	0	0	0%	17	12	71%	75	52	69%	20	11	55%
Cont.	Thurston	Female	0	0	0%	0	0	0%	1	0	0%	0	0	0%
	Thurston	Male	0	0	0%	0	0	0%	2	1	50%	4	3	75%
D6	T.T. 1 .	Female	0	0	0%	4	2	50%	10	4	40%	1	1	100%
	Washing- ton	Male	0	0	0%	2	2	100%	24	18	75%	7	5	71%
	1011	Unknown	0	0	0%	0	0	0%	2	2	100%	0	0	0%

### Juvenile Cases and Adjudication by Case Type and Race/Ethnicity County

ict			Tra	affic Offe	nse	Sta	tus Offer	nse	M	isdemear	nor		Felony	
District	County	Race	#	#	%	#	#	%	#	#	%	#	#	%
Ц			Cases	Admit	Admit	Cases	Admit	Admit	Cases	Admit	Admit	Cases	Admit	Adm
	Burt	White	0	0	0%	0	0	0%	0	0	0%	1	1	100%
	Duit	Unknown	0	0	0%	0	0	0%	0	0	0%	1	0	0%
		Black	0	0	0%	0	0	0%	1	0	0%	0	0	0%
	Cedar	Hispanic	0	0	0%	0	0	0%	1	1	100%	0	0	0%
	Ocuar	White	1	1	100%	0	0	0%	6	6	100%	2	2	1009
		Unknown	0	0	0%	0	0	0%	1	1	100%	0	0	0%
		Am. Indian	0	0	0%	0	0	0%	17	13	76%	0	0	0%
		Asian/P. I.	0	0	0%	0	0	0%	1	1	100%	0	0	0%
	Dakota	Black	0	0	0%	0	0	0%	3	3	100%	0	0	0%
		Hispanic	0	0	0%	3	3	100%	17	17	100%	0	0	0%
		White	0	0	0%	3	3	100%	13	8	62%	2	2	1009
		Unknown	0	0	0%	0	0	0%	2	0	0%	0	0	0%
	Dixon	Hispanic	1	1	100%	0	0	0%	7	7	100%	0	0	0%
D6		White	0	0	0%	1	1	100%	9	9	100%	0	0	0%
		Black	0	0	0%	1	0	0%	2	2	100%	0	0	0%
	Dela	Hispanic	0	0	0%	6	4	67%	5	5	100%	1	0	0%
	Dodge	White	0	0	0%	14	11	79%	51	40	78%	10	9	90%
		Unknown	0	0	0%	21	13	62%	47	30	64%	11	3	27%
		Am. Indian	0	0	0%	0	0	0%	1	1	100%	2	2	100%
	Thurston	Asian/P. I.	0	0	0%	0	0	0%	0	0	0%	1	0	0%
		Hispanic	0	0	0%	0	0	0%	0	0	0%	1	1	1009
		White	0	0	0%	0	0	0%	2	0	0%	0	0	0%
-		Am. Indian	0	0	0%	0	0	0%	0	0	0%	1	1	1009
	Washing-	Hispanic	0	0	0%	0	0	0%	1	1	100%	0	0	0%
	ton	White	0	0	0%	4	3	75%	18	16	89%	2	2	1009
		Unknown	0	0	0%	2	1	50%	17	7	41%	5	3	60%

Nebraska Juvenile Justice System Statistical Annual Report: 2015

Nebraska Juvenile Justice System Statistical Annual Report: 2015

### Part (b) Juveniles Prosecuted in Adult Criminal Court - <u>Case Type</u>

Nebraska Revised Statute 24-1007 (b) Juveniles prosecuted in adult criminal court for felonies, misdemeanors, and traffic offenses. The information shall include juveniles sentenced to terms in adult jails and prisons and juveniles placed on adult probation.

Juveniles Prosecuted in Adult Criminal Court tables consist of criminal and traffic cases in county court and criminal cases in district court that reached the point of sentencing in 2015. Cases with multiple charges are counted once per case and reported as the most severe offense. Cases for juveniles ages 13 and below must be filed and stay in juvenile court; however, judges have the authority to allow these cases in criminal court. Therefore, only juveniles ages 14 through 17 at the time of the offense appear in adult criminal court data, with rare exceptions.

	Juveniles Prosecuted in Adult Criminal Court by Case Type District												
			A	all Cases	Т	raffic	Misde	emeanor	F	elony			
District	Demographic	Cohort	#	% of Total*	#	% of Cohort	#	% of Cohort	#	% of Cohort			
		14-15	1	7%	0	0%	1	10%	0	0%			
	Age Group	16	1	7%	0	0%	1	10%	0	0%			
		17	12	86%	1	100%	8	80%	3	100%			
		Female	4	33%	0	0%	4	44%	0	0%			
D6	Gender	Male	8	67%	1	0%	5	56%	2	100%			
D6		Unknown	2		0		1		1				
		Am. Indian	3	25%	0	0%	3	33%	0	0%			
	D (E(1 · · ·	Hispanic	3	25%	1	100%	2	22%	0	0%			
	Race/Ethnicity	White	6	50%	0	0%	4	44%	2	100%			
		Unknown	2		0		1		1				
	District Total		14	100%	1	100%	10	100%	3	100%			

\*Percent of total cases is calculated using the valid percent (cases with unknown gender or unknown race/ethnicity are not included).

# Juveniles Prosecuted in Adult CrimDifficiencyAll<br/>CohortCountyCohort4ll<br/># (CohortDakota14-154ll<br/>16Dakota1617Washington174lb<br/>17

	Juveniles P	rosecuted in A	dult Criminal C County	Court by Case T	ype and Gender	
rict			All Cases	Traffic	Misdemeanor	Felony
District	County	Cohort	# Cases	# Cases	# Cases	# Cases
		Female	3	0	3	0
D6	Dakota	Male	8	1	5	2
100		Unknown	2	0	1	1
	Washington	Female	1	0	1	0

	Juveniles Prose	ecuted in Adult	Criminal Cour County	t by Case Type	and Race/Ethnic	city
rict			All Cases	Traffic	Misdemeanor	Felony
District	County	Cohort	# Cases	# Cases	# Cases	# Cases
		Indian	3	0	3	0
	Dakota	Hispanic	3	1	2	0
D6	Дакота	White	5	0	3	2
		Unknown	2	0	1	1
	Washington	White	1	0	1	0

minal Co County	ourt by Case T	ype and Age Gi	roup
l Cases	Traffic	Misdemeanor	Felony
Cases	# Cases	# Cases	# Cases
1	0	1	0
1	0	1	0
11	1	7	3
1	0	1	0

### Part (b) Juveniles Prosecuted in Adult Criminal Court - Sentence

Nebraska Revised Statute 24-1007 (b) Juveniles prosecuted in adult criminal court for felonies, misdemeanors, and traffic offenses. The information shall include juveniles sentenced to terms in adult jails and prisons and juveniles placed on adult probation.

Juveniles Prosecuted in Adult Criminal Court tables include criminal and traffic cases in county court and criminal cases in district court that reached the point of sentencing in 2015. If multiple sentencing types occur within a case (ex. probation/jail), all sentencing types are included.

		Juve	niles Pros	secuted in Adult by Sentence District		al Court				
			A	all Cases	Pro	bation		Jail	Prison	
District	Demographic	Cohort	#	% of Total*	#	% of Cohort	#	% of Cohort	#	% of Cohort
		14-15	1	6%	1	100%	0	0%	0	0%
	Age Group	16	1	6%	1	100%	0	0%	0	0%
		17	16	89%	8	50%	7	44%	1	6%
		Female	6	38%	4	67%	2	33%	0	0%
	Gender	Male	10	63%	6	60%	4	40%	0	0%
D6		Unknown	2		0	0%	1	50%	1	50%
		Am. Indian	5	33%	3	60%	2	40%	0	0%
	D (D(1 · · ·	Hispanic	3	20%	2	67%	1	33%	0	0%
Race/Ethnicity		White	7	47%	4	57%	3	43%	0	0%
		Unknown	3		1	33%	1	33%	1	33%
District 7	Total		18	100%	10	56%	7	39%	1	6%

\*Percent of total cases is calculated using the valid percent within demographic (cases with unknown gender or unknown race/ethnicity are not included).

Juveniles Prosecuted in Adult Criminal Court by Sentence and Age Group County										
District	Jail	Prison								
District	County	Cohort	# Cases	# Cases	# Cases	# Cases				
	Dakota	14-15	1	1	0	0				
DC		16	1	1	0	0				
D6		17	15	7	7	1				
	Washington	17	1	1	0	0				

Juveniles Prosecuted in Adult Criminal Court by Sentence and Gender County											
District County Cohort All Cases Probation Jail Prison											
District	County	Conort	# Cases	# Cases	# Cases	# Cases					
		Female	5	3	2	0					
Dć	Dakota	Male	10	6	4	0					
D6		Unknown	2	0	1	1					
	Washington	Female	1	1	0	0					

	Juveniles Prosecuted in Adult Criminal Court by Sentence and Race/Ethnicity County										
District	Country	Cohort	All Cases	Probation	Jail	Prison					
District	County	Cohort	# Cases	# Cases	# Cases	# Cases					
		Am. Indian	5	3	2	0					
	Dakota	Hispanic	3	2	1	0					
D6	Dakota	White	6	3	3	0					
		Unknown	3	1	1	1					
	Washington	White	1	1	0	0					

### Part (c) Motions to Transfer Courts and Transfers

Nebraska Revised Statute 24-1007 (c) The number of motions to transfer and the number of cases transferred to adult court from juvenile court and from adult criminal court to juvenile court.

The data for Motions to Transfer Cases and Cases Transferred consists of county court and district court adult criminal cases and county court and separate juvenile court juvenile cases within the same county. Motions to transfer cases and cases transferred that were entered in 2015 were included in the file. Cases may have been filed previously and transferred in 2015. There can be multiple motions to transfer a case and all are reported; transfers occur once per case.

	Motions to Transfer Courts and Transfers District											
Distant				Juvenile Adult	Court to Court			Adult C Juvenile				
District	Demographic	Cohort	Motion to	o Transfer	Trans	sferred	Motion to	o Transfer	Trans	ferred		
			#	%	#	%	#	%	#	%		
		11-13	0	0%	0	0%	0	0%	1	7%		
	A an Canada	14-15	0	0%	0	0%	3	43%	0	0%		
	Age Group	16	0	0%	0	0%	0	0%	1	7%		
		17	1	100%	0	0%	4	57%	12	86%		
		Female	1	100%	0	0%	0	0%	8	62%		
D6	Gender	Male	0	0%	0	0%	5	100%	5	38%		
		Unknown	0		0		2		1			
		Am. Indian	0	0%	0	0%	1	25%	2	20%		
	Deces/Ethericites	Hispanic	0	0%	0	0%	2	50%	1	10%		
	Race/Ethnicity	White	1	100%	0	0%	1	25%	7	70%		
		Unknown	0		0		3		4			
District T	'otal		1	100%	0	100%	7	100%	14	100%		

114

	Motions to Transfer Courts and Transfers by Age Group County										
			Juvenile Court	to Adult Court	Adult Court to	o Juvenile Court					
District	County	Cohort	Motion to Transfer	Transferred	Motion to Transfer	Transferred					
	Cedar	17	0	0	0	2					
	Dakota	16	0	0	0	1					
		17	0	0	2	3					
D6	D 1	11-13	0	0	0	1					
	Dodge	17	1	0	0	2					
	147 l- :	14-15	0	0	3	0					
	Washington	17	0	0	2	5					

Dist

	Motions to Transfer Courts and Transfers by Gender County											
				to Adult Court	Adult Court to	Iuvenile Court						
District	County	Cohort	Motion to Transfer	Transferred	Motion to Transfer	Transferred						
	Cedar	Female	0	0	0	2						
	Dakota	Female	0	0	0	2						
		Dakota Unknown		0	1	1						
DC		Male	0	0	1	1						
D6	Dodge	Female	1	0	0	3						
-		Unknown	0	0	1	0						
	Washington	Male	0	0	4	4						
		Female	0	0	0	1						

### Motions to Transfer Courts and Transfers by Race/Ethnicity County

	County											
			Juvenile Court	to Adult Court	Adult Court to	Juvenile Court						
District	County	Cohort	Motion to Transfer	Transferred	Motion to Transfer	Transferred						
	Calar	White	0	0	0	1						
	Cedar	Unknown	0	0	0	1						
		Am. Indian	0	0	0	1						
		Hispanic	0	0	1	1						
	Dakota	White	0	0	0	1						
D6		Unknown	0	0	1	1						
	Dodge	White	1	0	0	3						
		Am. Indian	0	0	1	1						
	TAT 1	Hispanic	0	0	1	0						
	Washington	White	0	0	1	2						
		Unknown	0	0	2	2						
			115									

Nebraska Juvenile Justice System Statistical Annual Report: 2015

### District 6

115

Nebraska Juvenile Justice System Statistical Annual Report: 2015

### Part (d) Probation - Cases

Nebraska Revised Statute 24-1007 (d) Juveniles placed on juvenile probation, the number of juveniles on probation in out-of-home care, the number of juveniles completing probation, the number of motions to revoke probation and probation revocations, and the average length of time on probation.

Juvenile Probation Activity - <u>Cases</u> tables consist of juvenile probation cases in county court and separate juvenile court that had the following activities during the year: placed on probation, out-of-home placement, motions to revoke, probation revoked, or satisfactory release. Probation cases may have multiple motions to revoke probation and multiple probation revocations. Cases may have been ordered to probation in previous years. All probation types are included.

	Juvenile Probation Activity - Cases District											
Dis-	Demo-	Cohort	Place Prob			f-home ment	Motio Rev	ons to oke	Prob Reve	ation oked	Satisfactory Release	
trict	graphic	Collort	# of Cases	% of Total*	# of Cases	% of Total*						
		10 & under	5	1%	1	1%	1	0%	0	0%	1	1%
		11-13	40	12%	14	18%	19	8%	2	6%	10	6%
	Age Group	14-15	128	37%	27	34%	97	42%	15	45%	80	50%
	Group	16	100	29%	28	35%	77	33%	3	9%	45	28%
		17	74	21%	10	13%	37	16%	13	39%	25	16%
	Gender	Female	92	27%	19	24%	51	22%	3	9%	52	33%
		Male	243	73%	60	76%	176	78%	30	91%	106	67%
D6		Unknown	12		1		4		0		3	
		Am. Indian	19	8%	4	8%	3	2%	0	0%	5	5%
		Asian/P. I.	4	2%	0	0%	0	0%	0	0%	3	3%
		Black	6	2%	0	0%	1	1%	0	0%	3	3%
	Race/ Ethicity	Hispanic	51	20%	9	19%	41	33%	9	53%	27	25%
		White	168	67%	35	73%	81	64%	8	47%	69	64%
		Other	1	0%	0	0%	0	0%	0	0%	1	1%
		Unknown	98		32		105		16		53	
	District	Total	347	100%	80	100%	231	100%	33	100%	161	100%

\*Percent of total cases is calculated using the valid percent (cases with unknown gender or unknown race/ethnicity are not included).

			by Age Cour	Group nty			
District	County	Age Group	Placed on Probation	Out-of-home Placement	Motions to Revoke	Probation Revoked	Satisfactory Release
		11-13	2	0	0	0	0
	Burt	14-15	1	0	0	0	0
		16	2	0	2	0	0
		11-13	3	0	0	0	4
	Cedar	14-15	1	0	0	0	3
	Cedar	16	3	2	0	0	3
		17	5	2	2	0	3
		11-13	6	0	5	0	2
	Delecte	14-15	46	7	30	0	28
	Dakota	16	19	3	4	0	8
		17	5	1	2	0	1
	Dixon	10 & under	1	0	0	0	0
		14-15	2	0	0	0	0
D6		16	3	1	1	0	2
		17	3	0	1	0	1
		10 & under	3	1	1	0	1
		11-13	25	12	13	2	4
	Dodge	14-15	66	19	67	15	44
		16	61	20	66	3	29
		17	51	6	30	13	12
		10 & under	1	0	0	0	0
	Thurston	14-15	2	1	0	0	2
		17	0	0	0	0	1
		11-13	4	2	1	0	0
		14-15	10	0	0	0	3
	Washington	16	12	2	4	0	3
		17	10	1	2	0	7

T		Duchation	A ativity	· Casas
1	uvenne	Probation	ACTIVITY	- Cases

		Juve	enile Probation by Ge Cou		S		
District	County	Gender	Placed on Probation	Out-of-home Placement	Motions to Revoke	Probation Revoked	Satisfactory Release
	Decent	Female	1	0	1	0	0
	Burt	Male	4	0	1	0	0
	Cadan	Female	8	4	0	0	3
	Cedar	Male	4	0	2	0	10
	Dakota	Female	23	6	12	0	15
		Male	49	4	26	0	22
		Unknown	4	1	3	0	2
D6	Dixon	Female	1	1	1	0	0
D6	Dixon	Male	8	0	1	0	3
		Female	52	7	36	3	29
	Dodge	Male	151	51	141	30	60
		Unknown	3	0	0	0	1
	Thurston	Male	3	1	0	0	3
		Female	7	1	1	0	5
	Washington	Male	24	4	5	0	8
		Unknown	5	0	1	0	0

		Juve	enile Probatior by Race/I Cou		S		
District	County	Gender	Placed on Probation	Out-of-home Placement	Motions to Revoke	Probation Revoked	Satisfactory Release
		Am. Indian	1	0	0	0	0
	Burt	Black	1	0	0	0	0
		White	3	0	2	0	0
	0.1	White	11	4	2	0	13
	Cedar	Unknown	1	0	0	0	0
		Am. Indian	15	3	3	0	5
		Asian/P. I.	4	0	0	0	3
		Black	3	0	1	0	1
	Dakota	Hispanic	32	5	23	0	21
		White	18	2	9	0	7
		Unknown	4	1	5	0	2
D6	Dixon	Hispanic	1	0	0	0	0
D6		White	8	1	2	0	3
		Black	2	0	0	0	1
	Dela	Hispanic	17	4	18	9	5
	Dodge	White	103	24	61	8	33
		Unknown	84	30	98	16	51
		Am. Indian	3	1	0	0	0
	Thurston	Black	0	0	0	0	1
		White	0	0	0	0	2
		Hispanic	1	0	0	0	1
	1471- : ·	White	25	4	5	0	11
	Washington	Other	1	0	0	0	1
		Unknown	9	1	2	0	0

### Part (d) Probation - Youth

Nebraska Revised Statute 24-1007 (d) Juveniles placed on juvenile probation, the number of juveniles on probation in out-of-home care, the number of juveniles completing probation, the number of motions to revoke probation and probation revocations, and the average length of time on probation.

The Juvenile Probation Activity - Youth data is provided from the Office of Probation's case management system, Nebraska Probation Application for Community Safety (NPACS). The table reports the number and percent of youth with various activity during the year. Youth are counted once in each category, regardless of the number of out-of-home placements, motions to revoke, or cases they may have in the court system. Age groups report age at the time of arrest, with the exception of the average length of probation, which reports age at the time of exit from probation.

	Juvenile Probation Activity - Youth District													
District	Demo-	Cabart		ed on ation	Out-of Place	-home ment		ons to voke	Prob Revo			actory ease		e Length bation*
Dist	graphic	Cohort	# of Youth	% of Total	# of Youth	% of Total	# of Youth	% of Total	# of Youth	% of Total	# of Youth	% of Total	# of Youth	Months
		10 & Under	3	1%	2	2%	1	1%	0	0%	0	0%	0	0
		11-13	25	12%	28	30%	15	14%	1	3%	9	7%	3	11
	Age	14-15	75	36%	39	42%	41	37%	8	28%	63	48%	35	7
	Group	16	56	27%	19	20%	31	28%	9	31%	35	27%	31	10
		17	50	24%	5	5%	23	21%	11	38%	23	18%	52	10
		18	0	0%	0	0%	0	0%	0	0%	0	0%	57	14
	Gender	Female	65	31%	32	34%	32	29%	6	21%	48	37%	61	9
D6	Gender	Male	144	69%	61	66%	79	71%	23	79%	82	63%	117	12
		Am. Indian	17	8%	10	11%	5	5%	2	7%	5	4%	12	18
		Asian/P. I.	1	0%	2	2%	0	0%	0	0%	2	2%	2	5
	Race	Black	8	4%	2	2%	2	2%	2	7%	5	4%	8	9
		White	130	62%	57	61%	70	63%	18	62%	90	69%	115	10
		Other	53	25%	22	24%	34	31%	7	24%	28	22%	41	12
	Ethnicity	Hispanic Origin	56	27%	25	27%	33	30%	7	24%	32	25%	45	12
	Ethnicity Non-Hi		153	73%	68	73%	78	70%	22	76%	98	75%	133	11
	Distric	t Totals	209	100%	93	100%	111	100%	29	100%	130	100%	178	11

\*Probation is terminated at 19 years of age. The age group for 18 year olds average length of probation includes 18 and 19 year olds.

Youth Level of Service/Case Management Inventory (YLS/CMI) is an assessment tool used to determine the level of risk and appropriate placement for youth on probation. The following table shows the classification results of youth upon entry and exit from probation.

Classification based on Youth Level of Service/ Case Management Inventory Level												
District	Initial Classification Final Classification											
District	Risk Category	#	%	#	%							
	Juvenile Community-Based Intervention (high risk)	57	27%	44	25%							
D6	Juvenile Community-Based Resource (low risk)	140	67%	118	66%							
	Other*	12	6%	16	9%							
Total Youth		209	100%	178	100%							

\*No YLS/CMI assessment completed prior to termination of probation due to a brief probation term or successful completion of pre-adjudicated services.

As a part of the Interstate Compact on the Placement of Children (ICPC), Nebraska monitors youth from out of state. These are notated in county tables as "out of state."

	Juvenile Probation Activity - Youth by Age Group County												
				Coun	ty								
District	County	Cohort	Placed on Probation	Out-of- home Placement	Motions to Revoke	Probation Revoked	Satisfacto- ry Release	Average I Proba					
Π			# of Youth	# of Youth	# of Youth	# of Youth	# of Youth	# of Youth	Months				
	Burt	11-13	1	0	0	0	0	0	0				
		14-15	2	0	1	0	1	0	0				
		16	1	2	2	0	0	1	7				
	Cedar	11-13	3	0	0	0	4	0	0				
		14-15	1	0	0	0	3	6	8				
		16	1	1	0	0	2	1	8				
D6		17	4	0	1	0	3	0	0				
		18	0	0	0	0	0	7	16				
	Dakota	11-13	5	8	3	0	2	0	0				
		14-15	29	17	16	3	27	15	7				
		16	15	3	2	1	5	15	12				
		17	4	1	1	1	1	13	14				
		18	0	0	0	0	0	11	21				

Juvenile Probation Activity - Youth by Age Group County													
District	County	Cohort	Placed on Probation	Out-of- home Placement	Motions to Revoke	Probation Revoked	Satisfacto- ry Release	Average I Proba					
Ι			# of Youth	# of Youth	# of Youth	# of Youth	# of Youth	# of Youth	Months				
	Dixon	10 & Under	1	0	0	0	0	0	0				
		14-15	2	1	0	0	0	0	0				
		16	3	2	1	0	1	0	0				
		17	1	0	1	0	1	0	0				
		18	0	0	0	0	0	2	15				
	Dodge	10 & under	1	2	1	0	0	0	0				
		11-13	12	18	11	1	2	3	11				
		14-15	30	19	23	5	26	10	8				
		16	28	7	20	7	20	11	10				
		17	32	3	19	10	11	33	9				
led		18	0	0	0	0	0	28	11				
D6 Continued	Out of State	14-15	1	0	0	0	1	0	0				
Cor		16	1	0	0	0	3	2	7				
D6		17	0	0	0	0	1	0	0				
		18	0	0	0	0	0	2	26				
	Thurston	10 & Under	1	0	0	0	0	0	0				
		14-15	2	0	0	0	2	1	12				
		16	0	1	0	0	0	0	0				
		17	0	1	0	0	1	2	6				
	Washington	11-13	4	2	1	0	1	0	0				
		14-15	8	2	1	0	3	3	6				
		16	7	3	6	1	4	1	6				
		17	9	0	1	0	5	4	10				
		18	0	0	0	0	0	7	10				

	Juvenile Probation Activity - Youth by Gender													
	Juvenile Probation Activity - Youth by Gender County													
					inty									
District	County	Cohort	Placed on Probation	Out-of- home Placement	Motions to Revoke	Probation Revoked	Satisfacto- ry Release	Average I Proba						
Ι			# of Youth	# of Youth	# of Youth	# of Youth	# of Youth	# of Youth	Months					
	D (	Female	0	1	1	0	0	0	0					
	Burt	Male	4	1	2	0	1	1	7					
	Cedar	Female	5	1	0	0	3	4	11					
	Cedar	Male	4	0	1	0	9	10	12					
	Dalzata	Female	17	10	8	0	16	22	10					
	Dakota	Male	36	19	14	5	19	32	14					
	Dixon	Female	1	1	1	0	0	0	0					
D6	Dixon	Male	6	2	1	0	2	2	15					
	Dalaa	Female	35	15	21	6	24	30	8					
	Dodge	Male	68	34	53	17	35	55	10					
	Out of State	Male	2	0	0	0	5	4	16					
	Theorem 1	Female	0	1	0	0	0	0	0					
	Thurston	Male	3	1	0	0	3	3	8					
	Mahington	Female	7	3	1	0	5	5	8					
	Washington	Male	21	4	8	1	8	10	9					

### 122

Nebraska Juvenile Justice System Statistical Annual Report: 2015

T

Juvenile Probation Activity - Youth by Race County											
	1			•	y						
District	County	Cohort	Placed on Probation	Out-of- home Placement	Motions to Revoke	Probation Revoked	Satisfacto- ry Release	Average I Proba			
Π			# of Youth	# of Youth	# of Youth	# of Youth	# of Youth	# of Youth	Months		
	Burt	Am. Indian	1	0	1	0	0	0	0		
	Duit	White	3	2	2	0	1	1	7		
		Am. Indian	1	1	0	0	0	1	14		
	Cedar	White	7	0	1	0	12	13	12		
		Other	1	0	0	0	0	0	0		
		Am. Indian	12	9	4	2	5	11	18		
		Asian/P. I.	1	1	0	0	2	2	5		
	Dakota	Black	2	0	0	0	1	2	15		
		White	15	9	5	1	6	12	12		
		Other	23	10	13	2	21	27	12		
D6	D.	White	5	2	2	0	2	2	15		
D	Dixon	Other	2	1	0	0	0	0	0		
		Black	4	2	2	2	1	3	6		
	Dodge	White	72	36	51	16	51	68	9		
		Other	27	11	21	5	7	14	13		
	Out of State	White	2	0	0	0	5	4	16		
		Am. Indian	3	0	0	0	0	0	0		
	<b>TT</b> (	Asian/P. I.	0	1	0	0	0	0	0		
	Thurston	Black	0	0	0	0	1	1	8		
		White	0	1	0	0	2	2	8		
	<b>TAT</b> 1	Black	2	0	0	0	2	2	7		
	Washington	White	26	7	9	1	11	13	9		

Placed on District Probation County Cohort # of Youth # Non-Hispanic Burt 4 Non-Hispanic Cedar 9 Hispanic Origin 25 Dakota 28 Non-Hispanic Hispanic Origin 1 Dixon Non-Hispanic 6 D6 Hispanic Origin 28 Dodge 75 Non-Hispanic Non-Hispanic 2 Out of State Non-Hispanic Thurston 3 Hispanic Origin 2 Washington Non-Hispanic 26

### 124 Nebraska Juvenile Justice System Statistical Annual Report: 2015

Juvenile Probation Activity - Youth by Ethnicity County												
ort	Placed on Probation	Out-of- home Placement	Motions to Revoke	Probation Revoked	Satisfactory Release	Average Lo Probat	0					
	# of Youth	# of Youth	# of Youth	# of Youth	# of Youth	# of Youth	Months					
spanic	4	2	3	0	1	1	7					
spanic	9	1	1	0	12	14	12					
Origin	25	12	12	2	22	29	11					
spanic	28	17	10	3	13	25	14					
Origin	1	1	0	0	0	0	0					
spanic	6	2	2	0	2	2	15					
Origin	28	12	20	5	9	15	12					
spanic	75	37	54	18	50	70	9					
spanic	2	0	0	0	5	4	16					
spanic	3	2	0	0	3	3	8					
Origin	2	0	1	0	1	1	6					
spanic	26	7	8	1	12	14	9					

### Part (e) Juveniles With Access to Counsel

Nebraska Revised Statute 24-1007 (e) juveniles with and without access to counsel in juvenile and adult court, both appointed and retained.

The Juveniles with Access to Counsel table displays the percent of juveniles represented by an attorney in criminal cases from county court and district court and juvenile cases from county court and separate juvenile court. Data includes new cases filed and cases transfered from one county to another during calendar year 2015. Cases filed in 2015 may not have reached the sentencing/adjudication stage of proceedings.

	Juveniles With Access to Counsel District Criminal Court Cases Juvenile Court Cases												
				Criminal C	Court Cases			Juvenile C	ourt Cases				
District	Demo- graphic	Cohort	Total Criminal Court Cases	# Without Counsel	# With Counsel	% With Counsel	Total Juvenile Court Cases	# Without Counsel	# With Counsel	% With Counsel			
		10 & under	1	0	1	100%	3	1	2	67%			
		11-13	2	1	1	50%	43	17	26	60%			
	Age Group	14-15	14	7	7	50%	114	73	41	36%			
		16	40	37	3	8%	92	46	46	50%			
		17	104	67	37	36%	106	45	61	58%			
		Female	44	27	17	39%	115	62	53	46%			
D6	Gender	Male	105	79	26	25%	235	116	119	51%			
Do		Unknown	12	6	6	50%	8	4	4	50%			
		Am. Indian	13	4	9	69%	21	13	8	38%			
		Asian/P. I.	0	0	0	0%	2	1	1	50%			
	Race/	Black	4	3	1	25%	8	5	3	38%			
	Ethnicity	Hispanic	32	24	8	25%	47	27	20	43%			
		White	77	60	17	22%	160	89	71	44%			
		Unknown	35	21	14	40%	120	47	73	61%			
	District Tot	al	161	112	49	30%	358	182	176	49%			

			Juvenile	s With Acces	ss to Counse County	el by Age Gi	oup			
					Court Cases			Juvenile Co	urt Cases	
District	County	Cohort	Total Cases	# Without Counsel	# With Counsel	% With Counsel	Total Cases	# Without Counsel	# With Counsel	% With Counsel
		11-13	0	0	0	0%	1	0	1	100%
	Burt	14-15	2	0	2	100%	0	0	0	0%
		16	1	1	0	0%	2	1	1	50%
		14-15	0	0	0	0%	2	1	1	50%
	Cedar	16	1	1	0	0%	3	3	0	0%
		17	1	0	1	100%	8	6	2	25%
		11-13	0	0	0	0%	9	6	3	33%
		14-15	4	3	1	25%	35	25	10	29%
	Dakota	16	12	11	1	8%	22	12	10	45%
-		17	59	27	32	54%	5	2	3	60%
	Dixon	10 & under	1	0	1	100%	0	0	0	0%
		14-15	0	0	0	0%	5	5	0	0%
		16	2	2	0	0%	8	7	1	13%
D6		17	0	0	0	0%	6	6	0	0%
		10 & under	0	0	0	0%	2	0	2	100%
		11-13	1	0	1	100%	22	6	16	73%
	Dodge	14-15	1	1	0	0%	56	34	22	39%
		16	11	11	0	0%	40	17	23	58%
		17	19	17	2	11%	66	26	40	61%
		10 & under	0	0	0	0%	1	1	0	0%
	<b>T</b> ,	14-15	0	0	0	0%	4	2	2	50%
	Thurston	16	0	0	0	0%	1	0	1	100%
		17	3	3	0	0%	1	0	1	100%
		11-13	1	1	0	0%	11	5	6	55%
	Washing-	14-15	7	3	4	57%	12	6	6	50%
	ton	16	13	11	2	15%	16	6	10	63%
		17	22	20	2	9%	20	5	15	75%

			Juvenil		cess to Cour County	isel by Geno	ler			
				Criminal (	Court Cases			Juvenile Co	urt Cases	
District	County	Cohort	Total Cases	# Without Counsel	# With Counsel	% With Counsel	Total Cases	# Without Counsel	# With Counsel	% With Counsel
	Burt	Male	3	1	2	67%	3	1	2	67%
	0.1	Female	2	1	1	50%	7	4	3	43%
	Cedar	Male	0	0	0	0%	6	6	0	0%
		Female	24	9	15	63%	26	15	11	42%
	Dakota	Male	44	29	15	34%	41	27	14	34%
		Unknown	7	3	4	57%	4	3	1	25%
	Dixon	Female	1	1	0	0%	3	3	0	0%
		Male	2	1	1	50%	15	14	1	7%
D6		Unknown	0	0	0	0%	1	1	0	0%
		Female	10	9	1	10%	61	33	28	46%
	Dodge	Male	20	18	2	10%	124	50	74	60%
		Unknown	2	2	0	0%	1	0	1	100%
	т <b>і</b> ,	Female	0	0	0	0%	1	0	1	100%
	Thurston	Male	3	3	0	0%	6	3	3	50%
		Female	7	7	0	0%	17	7	10	59%
	Washington	Male	33	27	6	18%	40	15	25	63%
	-	Unknown	3	1	2	67%	2	0	2	100%

# Juveniles With Access to Counsel by Race/Ethnicity County

					County					
				Criminal C	Court Cases			Juvenile Co	urt Cases	
District	County	Cohort	Total Cases	# Without Counsel	# With Counsel	% With Counsel	Total Cases	# Without Counsel	# With Counsel	% With Counsel
	Burt	White	3	1	2	67%	2	0	2	100%
	Duit	Unknown	0	0	0	0%	1	1	0	0%
		Black	0	0	0	0%	1	1	0	0%
	Cedar	Hispanic	0	0	0	0%	1	1	0	0%
	Ceuai	White	0	0	0	0%	10	7	3	30%
		Unknown	2	1	1	50%	1	1	0	0%
		Am. Indian	13	4	9	69%	17	11	6	35%
		Asian/P. I.	0	0	0	0%	1	1	0	0%
	Dakota	Black	2	1	1	50%	4	2	2	50%
	Dakota	Hispanic	27	20	7	26%	23	14	9	39%
		White	19	10	9	47%	24	15	9	38%
		Unknown	14	6	8	57%	2	2	0	0%
	Dixon	Hispanic	1	1	0	0%	9	8	1	11%
		White	1	1	0	0%	10	10	0	0%
D6		Unknown	1	0	1	100%	0	0	0	0%
		Black	0	0	0	0%	3	2	1	33%
	Dalaa	Hispanic	3	3	0	0%	12	4	8	67%
	Dodge	White	27	24	3	11%	85	43	42	49%
		Unknown	2	2	0	0%	86	34	52	60%
		Am. Indian	0	0	0	0%	3	2	1	33%
		Asian/P. I.	0	0	0	0%	1	0	1	100%
	Thurston	Hispanic	0	0	0	0%	1	0	1	100%
		White	1	1	0	0%	2	1	1	50%
		Unknown	2	2	0	0%	0	0	0	0%
		Am. Indian	0	0	0	0%	1	0	1	100%
		Black	2	2	0	0%	0	0	0	0%
	Washington	Hispanic	1	0	1	100%	1	0	1	100%
		White	26	23	3	12%	27	13	14	52%
		Unknown	14	10	4	29%	30	9	21	70%

### Part (a) Adjudication of Juvenile Petitions

Nebraska Revised Statute 24-1007 (a) Juveniles prosecuted in juvenile court under subdivision (1), (2), (3), or (4) of section 43-247, including the total number of filings and adjudications.

The Juvenile Petitions and Adjudications tables report the number of new juvenile cases and corresponding percent of adjudications by case type and demographic for cases filed in 2015. The data consists of both county court and separate juvenile court cases. Cases with multiple charges, pleas or findings are counted once per case. Supplemental petitions are not included in this data set. Cases filed in November or December of 2015 may not have reached the adjudication stage of proceedings.

			Numl	per of Ju	venile Ca	ases and Distri		ation by	Case Typ	be .			
	Demo-	Tr	affic Offer	nse	St	atus Offer	ise	М	isdemean	or		Felony	
District	graphic	# Cases	# Admit	% Admit	# Cases	# Admit	% Admit	# Cases	# Admit	% Admit	# Cases	# Admit	% Admit
	10 & under	0	0	0%	1	1	100%	8	8	100%	2	1	50%
	11-13	0	0	0%	2	0	0%	26	20	77%	6	5	83%
	14-15	0	0	0%	6	4	67%	70	52	74%	7	6	86%
	16	0	0	0%	10	9	90%	57	46	81%	5	5	100%
	17	0	0	0%	4	2	50%	26	25	96%	1	0	0%
	Female	0	0	0%	6	4	67%	53	43	81%	3	2	67%
D7	Male	0	0	0%	14	10	71%	127	103	81%	18	15	83%
	Unknown	0	0	0%	3	2	67%	7	5	71%	0	0	0%
	Am. Indian	0	0	0%	1	0	0%	3	3	100%	2	2	100%
	Black	0	0	0%	1	1	100%	7	6	86%	0	0	0%
	Hispanic	0	0	0%	4	3	75%	24	24	100%	2	2	100%
	White	0	0	0%	12	9	75%	110	98	89%	10	9	90%
	Other	0	0	0%	0	0	0%	1	0	0%	0	0	0%
	Unknown	0	0	0%	5	3	60%	42	20	48%	7	4	57%
Dist	rict Total	0	0	0%	23	16	70%	187	151	81%	21	17	81%

# Juvenile Cases and Adjudication by Case Type and Age Group

						C	ounty							
ict		Age	Tra	affic Offer	nse	Sta	tus Offer	nse	M	isdemear	nor		Felony	
District	County	Group	#	#	%	#	#	%	#	#	%	#	#	%
			Cases	Admit	Admit	Cases	Admit	Admit	Cases	Admit	Admit	Cases	Admit	Admit
		10 & under	0	0	0%	0	0	0%	2	2	100%	2	1	50%
	Antolono	11-13	0	0	0%	0	0	0%	2	2	100%	1	1	100%
	Antelope	14-15	0	0	0%	1	0	0%	6	5	83%	3	3	100%
		16	0	0	0%	2	2	100%	7	5	71%	1	1	100%
		17	0	0	0%	0	0	0%	1	1	100%	0	0	0%
		10 & under	0	0	0%	1	1	100%	2	2	100%	0	0	0%
		11-13	0	0	0%	0	0	0%	1	1	100%	1	1	100%
	Cuming	14-15	0	0	0%	2	1	50%	0	0	0%	0	0	0%
		16	0	0	0%	2	2	100%	1	0	0%	1	1	100%
		17	0	0	0%	2	0	0%	5	5	100%	0	0	0%
	17	16	0	0	0%	0	0	0%	2	2	100%	0	0	0%
	Knox	17	0	0	0%	0	0	0%	1	1	100%	0	0	0%
		10 & under	0	0	0%	0	0	0%	1	1	100%	0	0	0%
		11-13	0	0	0%	1	0	0%	13	11	85%	1	1	100%
	Madison	14-15	0	0	0%	2	2	100%	42	30	71%	2	2	100%
D7		16	0	0	0%	6	5	83%	32	27	84%	1	1	100%
		17	0	0	0%	2	2	100%	12	11	92%	1	0	0%
		11-13	0	0	0%	0	0	0%	3	3	100%	0	0	0%
	D'	14-15	0	0	0%	0	0	0%	5	5	100%	0	0	0%
	Pierce	16	0	0	0%	0	0	0%	2	2	100%	0	0	0%
		17	0	0	0%	0	0	0%	2	2	100%	0	0	0%
		10 & under	0	0	0%	0	0	0%	1	1	100%	0	0	0%
		11-13	0	0	0%	0	0	0%	3	2	67%	2	1	50%
	Stanton	14-15	0	0	0%	0	0	0%	7	5	71%	2	1	50%
		16	0	0	0%	0	0	0%	11	8	73%	0	0	0%
		17	0	0	0%	0	0	0%	4	4	100%	0	0	0%
		10 & under	0	0	0%	0	0	0%	2	2	100%	0	0	0%
	<b>T</b> 4 T	11-13	0	0	0%	1	0	0%	4	1	25%	1	1	100%
	Wayne	14-15	0	0	0%	1	1	100%	10	7	70%	0	0	0%
		16	0	0	0%	0	0	0%	2	2	100%	2	2	100%
		17	0	0	0%	0	0	0%	1	1	100%	0	0	0%

	Juvenile Cases and Adjudication by Case Type and Gender													
	County													
ict			Tra	affic Offer	nse	Sta	tus Offer	nse	Mi	isdemear	or	Felony		
District	County	Gender	#	#	%	#	#	%	#	#	%	#	#	%
<u> </u>			Cases	Admit	Admit	Cases	Admit	Admit	Cases	Admit	Admit	Cases	Admit	Admit
	Antelope	Female	0	0	0%	0	0	0%	1	1	100%	1	0	0%
	Antelope	Male	0	0	0%	3	2	67%	17	14	82%	6	6	100%
		Female	0	0	0%	2	1	50%	1	1	100%	0	0	0%
	Cuming	Male	0	0	0%	4	3	75%	8	7	88%	2	2	100%
		Unknown	0	0	0%	1	0	0%	0	0	0%	0	0	0%
	Knox	Male	0	0	0%	0	0	0%	3	3	100%	0	0	0%
		Female	0	0	0%	4	3	75%	39	32	82%	0	0	0%
D7	Madison	Male	0	0	0%	5	4	80%	56	44	79%	5	4	80%
D/		Unknown	0	0	0%	2	2	100%	5	4	80%	0	0	0%
	Pierce	Male	0	0	0%	0	0	0%	12	12	100%	0	0	0%
		Female	0	0	0%	0	0	0%	6	6	100%	0	0	0%
	Stanton	Male	0	0	0%	0	0	0%	19	14	74%	4	2	50%
		Unknown	0	0	0%	0	0	0%	1	0	0%	0	0	0%
		Female	0	0	0%	0	0	0%	6	3	50%	2	2	100%
	Wayne	Male	0	0	0%	2	1	50%	12	9	75%	1	1	100%
		Unknown	0	0	0%	0	0	0%	1	1	100%	0	0	0%

	County													
ict			Tra	affic Offe	nse	Sta	tus Offei	nse	Mi	isdemear	nor		Felony	
District	County	Race	#	#	%	#	#	%	#	#	%	#	#	%
D			Cases	Admit	Admit	Cases	Admit	Admit	Cases	Admit	Admit	Cases	Admit	Admit
	A / 1	Am. Indian	0	0	0%	0	0	0%	0	0	0%	2	2	100%
	Antelope	White	0	0	0%	3	2	67%	17	15	88%	5	4	80%
		Unknown	0	0	0%	0	0	0%	1	0	0%	0	0	0%
		Hispanic	0	0	0%	2	1	50%	3	3	100%	0	0	0%
	Cuming	White	0	0	0%	3	2	67%	3	3	100%	2	2	100%
		Unknown	0	0	0%	2	1	50%	3	2	67%	0	0	0%
	Knox	White	0	0	0%	0	0	0%	3	3	100%	0	0	0%
		Am. Indian	0	0	0%	1	0	0%	3	3	100%	0	0	0%
		Black	0	0	0%	1	1	100%	7	6	86%	0	0	0%
D7	Madison	Hispanic	0	0	0%	2	2	100%	15	15	100%	1	1	100%
		White	0	0	0%	5	4	80%	43	41	95%	2	2	100%
		Unknown	0	0	0%	2	2	100%	32	15	47%	2	1	50%
	Pierce	White	0	0	0%	0	0	0%	12	12	100%	0	0	0%
		Hispanic	0	0	0%	0	0	0%	3	3	100%	0	0	0%
	Stanton	White	0	0	0%	0	0	0%	19	15	79%	0	0	0%
		Unknown	0	0	0%	0	0	0%	4	2	50%	4	2	50%
		Hispanic	0	0	0%	0	0	0%	3	3	100%	1	1	100%
	Marine	White	0	0	0%	1	1	100%	13	9	69%	1	1	100%
	Wayne	Other	0	0	0%	0	0	0%	1	0	0%	0	0	0%
		Unknown	0	0	0%	1	0	0%	2	1	50%	1	1	100%

# Juvenile Cases and Adjudication by Case Type and Race/Ethnicity County

### Part (b) Juveniles Prosecuted in Adult Criminal Court - <u>Case Type</u>

Nebraska Revised Statute 24-1007 (b) Juveniles prosecuted in adult criminal court for felonies, misdemeanors, and traffic offenses. The information shall include juveniles sentenced to terms in adult jails and prisons and juveniles placed on adult probation.

Juveniles Prosecuted in Adult Criminal Court tables consist of criminal and traffic cases in county court and criminal cases in district court that reached the point of sentencing in 2015. Cases with multiple charges are counted once per case and reported as the most severe offense. Cases for juveniles ages 13 and below must be filed and stay in juvenile court; however, judges have the authority to allow these cases in criminal court. Therefore, only juveniles ages 14 through 17 at the time of the offense appear in adult criminal court data, with rare exceptions.

	Juveniles Prosecuted in Adult Criminal Court by Case Type District														
			A	All Cases	Traffic		Misdemeanor		Felony						
District	Demographic	Cohort	#	% of Total*	#	% of Cohort	#	% of Cohort	#	% of Cohort					
	14-15		2	9%	1	100%	0	0%	1	10%					
Age Group	16	5	22%	0	0%	2	17%	3	30%						
		17	16	70%	0	0%	10	83%	6	60%					
		Female	3	15%	0	0%	1	9%	2	25%					
D7	Gender	Male	17	85%	1	100%	10	91%	6	75%					
		Unknown	3		0		1		2						
		Hispanic	2	22%	0	0%	2	29%	0	0%					
	Race/Ethnicity	White	7	78%	1	100%	5	71%	1	100%					
	Unknown		14		0		5		9						
	District Total       23       100%       1       100%       12       100%       10       100%														

\*Percent of total cases is calculated using the valid percent within the demographic (cases with unknown gender or unknown race/ethnicity are not included).

134

### Juveniles Prosecuted in Adult Crit District All County Cohort # 16 Cuming 17 14-15 D7 Madison 16 17 14-15 Wayne 17

	Juveniles Prosecuted in Adult Criminal Court by Case Type and Gender County													
rict			All Cases	Traffic	Misdemeanor	Felony								
District	County	Cohort	# Cases	# Cases	# Cases	# Cases								
	Cuming	Female	1	0	1	0								
		Male	1	0	0	1								
		Female	1	0	0	1								
D7	Madison	Male	15	1	10	4								
		Unknown	3	0	1	2								
	Marrie	Female	1	0	0	1								
	Wayne	Male	1	0	0	1								

	Juveniles Prosecuted in Adult Criminal Court by Case Type and Race/Ethnicity County												
rict			All Cases	Traffic	Misdemeanor	Felony							
District	County	Cohort	# Cases	# Cases	# Cases	# Cases							
	Constitute	Hispanic	1	0	1	0							
	Cuming	Unknown	1	0	0	1							
D7		Hispanic	1	0	1	0							
D7	Madison	White	7	1	5	1							
		Unknown	11	0	5	6							
	0	2											

minal Co County	ourt by Case T	ype and Age Gi	coup							
l Cases	Traffic	Misdemeanor	Felony							
Cases	# Cases	# Cases	# Cases							
1	0	1	0							
1	0	0	1							
1	1	0	0							
4	0	1	3							
14	0	10	4							
1	0	0	1							
1	0	0	1							

### Part (b) Juveniles Prosecuted in Adult Criminal Court - Sentence

Nebraska Revised Statute 24-1007 (b) Juveniles prosecuted in adult criminal court for felonies, misdemeanors, and traffic offenses. The information shall include juveniles sentenced to terms in adult jails and prisons and juveniles placed on adult probation.

Juveniles Prosecuted in Adult Criminal Court tables include criminal and traffic cases in county court and criminal cases in district court that reached the point of sentencing in 2015. If multiple sentencing types occur within a case (ex. probation/jail), all sentencing types are included.

	Juveniles Prosecuted in Adult Criminal Court by Sentence District													
			A	all Cases	Probation		Jail		Prison					
District Demographic		Cohort	#	% of Total*	#	% of Cohort	#	% of Cohort	#	% of Cohort				
		14-15	2	8%	1	50%	0	0%	1	50%				
Age Group		16	6	23%	2	33%	2	33%	2	33%				
		17	18	69%	5	28%	12	67%	1	6%				
		Female	5	22%	2	40%	3	60%	0	0%				
D7	Gender	Male	18	78%	5	28%	9	50%	4	22%				
		Unknown	3		1	33%	2	67%	0	0%				
	HispanicRace/EthnicityWhite		2	22%	0	0%	2	100%	0	0%				
			7	78%	2	29%	4	57%	1	14%				
	Unknown				6	35%	8	47%	3	18%				
District 7	Total		26	100%	8	31%	14	54%	4	15%				

\*Percent of total cases is calculated using the valid percent within demographic (cases with unknown gender or unknown race/ethnicity are not included).

	Juveniles Prose	cuted in Adu	lt Criminal Co County	ourt by Sentend	ce and Age Gro	up
District	Country	Cohort	All Cases	Probation	Jail	Prison
District	County	Collort	# Cases	# Cases	# Cases	# Cases
	Cumina	16	1	0	1	0
	Cuming	17	1	0	1	0
		14-15	1	1	0	0
7	Madison	16	5	2	1	2
		17	15	4	10	1
	147	14-15	1	0	0	1
	Wayne	17	2	1	1	0

### Juveniles Prosecuted in Adult Criminal Court by Sentence and Gender County

District	Country	Calcart	All Cases	Probation	Jail	Prison
District	County	Cohort	# Cases	# Cases	# Cases	# Cases
	Cuming	Female	1	0	1	0
	Cuming	Male	1	0	1	0
	Madison	Female	2	1	1	0
D7		Male	16	5	8	3
		Unknown	3	1	2	0
	147	Female	2	1	1	0
	Wayne	Male	1	0	0	1

### Juveniles Prosecuted in Adult Criminal Court by Sentence and Race/Ethnicity County

District	Country	Cohort	All Cases	Probation	Jail	Prison
District	County	Conort	# Cases	# Cases	# Cases	# Cases
Cuming	Hispanic	1	0	1	0	
	Cunning	Unknown	1	0	1	0
D7	Madison	Hispanic	1	0	1	0
D7		White	7	2	4	1
		Unknown	13	5	6	2
	Wayne	Unknown	3	1	1	1

### Part (c) Motions to Transfer Courts and Transfers

Nebraska Revised Statute 24-1007 (c) The number of motions to transfer and the number of cases transferred to adult court from juvenile court and from adult criminal court to juvenile court.

The data for Motions to Transfer Cases and Cases Transferred consists of county court and district court adult criminal cases and county court and separate juvenile court juvenile cases within the same county. Motions to transfer cases and cases transferred that were entered in 2015 were included in the file. Cases may have been filed previously and transferred in 2015. There can be multiple motions to transfer a case and all are reported; transfers occur once per case.

			Motio	ns to Transfe D	er Courts ar Pistrict	nd Transfers					
Distant	Domographic				Court to Court		Adult Court to Juvenile Court				
District	Demographic	Cohort	Motion to	o Transfer	Trans	ferred	Motion to	o Transfer	Trans	ferred	
			#	%	#	%	#	%	#	%	
	Age Group	11-13	1	50%	0	0%	0	0%	0	0%	
		14-15	1	50%	0	0%	0	0%	0	0%	
		16	0	0%	0	0%	1	20%	1	17%	
		17	0	0%	0	0%	4	80%	5	83%	
D7	Gender	Female	1	50%	0	0%	2	40%	2	33%	
	Gender	Male	1	50%	0	0%	3	60%	4	67%	
		Hispanic	0	0%	0	0%	2	50%	2	40%	
	Race/Ethnicity	White	1	100%	0	0%	2	50%	3	60%	
	Unknown				0		1		1		
District T	otal		2	100%	0	100%	5	100%	6	100%	

Motions to Transfer Cou Juve District County Cohort M Ti Antelope 17 17 Cuming 16 D7 17 Madison 11-13 Wayne 14-15

Motions to Transfer Courts and Transfers by Gender County										
			Juvenile Court	to Adult Court	Adult Court to	Juvenile Court				
District	ict County Cohort		Motion to Transfer	Transferred	Motion to Transfer	Transferred				
	Antelope	Female	0	0	1	1				
	Cuming	Male	0	0	3	4				
D7	Madison	Female	0	0	1	1				
	Wayne	Female	1	0	0	0				
		Male	1	0	0	0				

Motions to Transfer Courts and Transfers by Race/Ethnicity County										
			Juvenile Court	to Adult Court	Adult Court to	Juvenile Court				
District County Cohort			Motion to Transfer	Transferred	Motion to Transfer	Transferred				
	Antelope	White	0	0	1	1				
		Hispanic	0	0	2	2				
D7	Cuming	White 0	0	1	2					
D7	Madison	Unknown	0	0	1	1				
	Wayne	White	1	0	0	0				
		Unknown	1	0	0	0				

urts and Transfers by Age Group County										
enile Court to Adult Court Adult Court to Juvenile Court										
Transferred	Motion to Transfer	Transferred								
0	1	1								
0	2	3								
0	1	1								
0	1	1								
0	0	0								
0	0	0								
	to Adult Court Transferred 0 0 0 0 0	to Adult Court Motion to Transferred Motion to Transfer 0 1 0 2 0 1 0 1 0 1 0 1								

### Part (d) Probation - Cases

Nebraska Revised Statute 24-1007 (d) Juveniles placed on juvenile probation, the number of juveniles on probation in out-of-home care, the number of juveniles completing probation, the number of motions to revoke probation and probation revocations, and the average length of time on probation.

Juvenile Probation Activity - <u>Cases</u> tables consist of juvenile probation cases in county court and separate juvenile court that had the following activities during the year: placed on probation, out-of-home placement, motions to revoke, probation revoked, or satisfactory release. Probation cases may have multiple motions to revoke probation and multiple probation revocations. Cases may have been ordered to probation in previous years. All probation types are included.

Juvenile Probation Activity - Cases District												
Dis-	Demo-	Cohort	Placed on Probation		Out-of-home Placement		Motions to Revoke		Probation Revoked		Satisfactory Release	
trict	graphic	Collort	# of Cases	% of Total*	# of Cases	% of Total*	# of Cases	% of Total*	# of Cases	% of Total*	# of Cases	% of Total*
		10 & under	4	2%	0	0%	1	0%	0	0%	1	1%
		11-13	36	16%	9	22%	17	12%	5	9%	26	20%
	Age Group	14-15	83	36%	13	32%	80	54%	42	76%	58	46%
	Group	16	75	33%	14	34%	42	29%	8	15%	26	20%
		17	31	14%	5	12%	7	5%	0	0%	16	13%
	Gender	Female	67	31%	12	33%	43	31%	17	31%	33	32%
D7		Male	148	69%	24	67%	94	69%	37	69%	70	68%
D7		Unknown	14		5		10		1		24	
		Am. Indian	5	3%	3	10%	8	6%	0	0%	0	0%
		Black	11	6%	4	13%	6	5%	0	0%	3	3%
	Race/	Hispanic	45	23%	8	26%	26	21%	5	10%	17	18%
	Ethicity	White	138	69%	15	48%	84	67%	43	90%	71	76%
		Other	1	1%	1	3%	1	1%	0	0%	3	3%
		Unknown	29		10		22		7		33	
	District	Total	229	100%	41	100%	147	100%	55	100%	127	100%

\*Percent of total cases is calculated using the valid percent (cases with unknown gender or unknown race/ethnicity are not included).

		Juve	enile Probation by Age Cou		S		
District	County	Age Group	Placed on Probation	Out-of-home Placement	Motions to Revoke	Probation Revoked	Satisfactory Release
		10 & under	1	0	0	0	1
		11-13	3	0	0	0	1
	Antelope	14-15	4	0	1	0	4
		16	7	0	3	0	1
		17	1	0	0	0	2
		11-13	2	0	0	0	1
	Cumina	14-15	5	0	6	0	1
	Cuming	16	3	0	4	0	4
		17	5	1	0	0	2
	Knox	14-15	0	0	2	0	0
		16	2	0	0	0	0
		17	1	0	0	0	0
	Madison	10 & under	2	0	1	0	0
		11-13	23	9	17	5	18
D7		14-15	50	11	64	42	36
		16	44	13	28	6	14
		17	17	4	6	0	9
		11-13	3	0	0	0	0
	Pierce	14-15	9	1	0	0	1
	Pierce	16	5	1	6	2	4
		17	2	0	1	0	0
		11-13	3	0	0	0	5
	Stanton	14-15	9	1	6	0	11
	Stanton	16	10	0	1	0	1
		17	5	0	0	0	3
		10 & under	1	0	0	0	0
	147	11-13	2	0	0	0	1
	Wayne	14-15	6	0	1	0	5
		16	4	0	0	0	2

Juvenile Probation Activity - Cases by Gender County										
District	County	Gender	Placed on Probation	Out-of-home Placement	Motions to Revoke	Probation Revoked	Satisfactory Release			
	A ( 1 )	Female	2	0	1	0	2			
	Antelope	Male	14	0	3	0	7			
	Coordin a	Female	0	0	0	0	3			
	Cuming	Male	15	1	10	0	5			
	Knox	Male	3	0	2	0	0			
	Madison	Female	50	11	40	17	22			
		Male	73	21	69	35	35			
	Madison	Unknown	13	5	7	1	20			
D7	Pierce	Female	0	0	1	0	0			
		Male	19	2	4	2	4			
		Unknown	0	0	2	0	1			
	Stanton	Female	10	1	1	0	6			
		Male	17	0	5	0	11			
		Unknown	0	0	1	0	3			
		Female	5	0	0	0	0			
	Wayne	Male	7	0	1	0	8			
		Unknown	1	0	0	0	0			

_	County     District   County   Gender   Placed on   Out-of-home   Motions to   Probation   Satisfactory											
District	County	Gender	Probation	Placement	Revoke	Revoked	Release					
	Antelope	Black	0	0	0	0	1					
-	Interope	White	16	0	4	0	8					
	Cuming	Hispanic	8	0	8	0	4					
_	Cunning	White	7	1	2	0	4					
_	Knox	White	3	0	2	0	0					
		Am. Indian	5	3	8	0	0					
		Black	9	4	5	0	2					
	Madison	Hispanic	29	8	18	5	9					
		White	66	12	66	41	39					
		Unknown	27	10	19	7	27					
D7	Pierce	White	19	2	5	2	4					
D7		Unknown	0	0	2	0	1					
		Black	1	0	1	0	0					
		Hispanic	4	0	0	0	4					
	Stanton	White	20	0	4	0	9					
		Other	1	1	1	0	2					
		Unknown	1	0	1	0	5					
-		Black	1	0	0	0	0					
	Wayne	Hispanic	4	0	0	0	0					
		White	7	0	1	0	7					
		Other	0	0	0	0	1					
		Unknown	1	0	0	0	0					

### Juvenile Probation Activity - Cases

### Part (d) Probation - Youth

Nebraska Revised Statute 24-1007 (d) Juveniles placed on juvenile probation, the number of juveniles on probation in out-of-home care, the number of juveniles completing probation, the number of motions to revoke probation and probation revocations, and the average length of time on probation.

The Juvenile Probation Activity - Youth data is provided from the Office of Probation's case management system, Nebraska Probation Application for Community Safety (NPACS). The table reports the number and percent of youth with various activity during the year. Youth are counted once in each category, regardless of the number of out-of-home placements, motions to revoke, or cases they may have in the court system. Age groups report age at the time of arrest, with the exception of the average length of probation, which reports age at the time of exit from probation.

	Juvenile Probation Activity - Youth District													
District	Demo-	Cabart	Placed on Probation		Out-of-home Placement		Motions to Revoke		Probation Revoked		Satisfactory Release		Average Length of Probation*	
Dist	graphic	Cohort	# of Youth	% of Total	# of Youth	% of Total	# of Youth	% of Total	# of Youth	% of Total	# of Youth	% of Total	# of Youth	Months
		10 & Under	3	2%	3	5%	2	3%	0	0%	0	0%	0	0
	11-13		25	17%	24	38%	11	14%	2	22%	24	24%	7	11
	Age	14-15	52	36%	19	30%	36	46%	3	33%	38	38%	29	8
	Group	16	50	34%	13	21%	25	32%	3	33%	23	23%	28	9
		17	16	11%	4	6%	5	6%	1	11%	14	14%	38	9
		18	0	0%	0	0%	0	0%	0	0%	0	0%	31	11
	Candan	Female	51	35%	22	35%	29	37%	1	11%	37	37%	49	10
D7	Gender	Male	95	65%	41	65%	50	63%	8	89%	62	63%	84	9
		Am. Indian	7	5%	4	6%	5	6%	0	0%	3	3%	6	10
	D	Black	10	7%	3	5%	4	5%	2	22%	3	3%	7	9
	Race	White	95	65%	44	70%	50	63%	3	33%	69	70%	88	10
		Other	34	23%	12	19%	20	25%	4	44%	24	24%	32	9
	Etherisity	Hispanic Origin	35	24%	13	21%	21	27%	4	44%	24	24%	32	9
	Ethnicity	Non-His- panic	111	76%	50	79%	58	73%	5	56%	75	76%	101	10
	Distric	t Totals	146	100%	63	100%	79	100%	9	100%	99	100%	133	10

\*Probation is terminated at 19 years of age. The age group for 18 year olds average length of probation includes 18 and 19 year olds.

Youth Level of Service/Case Management Inventory (YLS/CMI) is an assessment tool used to determine the level of risk and appropriate placement for youth on probation. The following table shows the classification results of youth upon entry and exit from probation.

Classification based on Youth Level of Service/ Case Management Inventory Level											
District	Disk Catagory	Initial Cla	ssification	Final Classification							
District	Risk Category	#	%	#	%						
	Juvenile Community-Based Intervention (high risk)	59	40%	46	40%						
D7	Juvenile Community-Based Resource (low risk)	85	58%	87	58%						
	Other*	2	1%		1%						
Total Youth	- - -	146	100%	133	100%						

\*No YLS/CMI assessment completed prior to termination of probation due to a brief probation term or successful completion of pre-adjudicated services.

As a part of the Interstate Compact on the Placement of Children (ICPC), Nebraska monitors youth from out of state. These are notated in county tables as "out of state."

	Juvenile Probation Activity - Youth by Age Group County													
District	County	Cohort	Placed on Probation	Out-of- home Placement	Motions to Revoke	Probation Revoked	Satisfacto- ry Release	Average I Proba						
Ι			# of Youth	# of Youth	# of Youth	# of Youth	# of Youth	# of Youth	Months					
		11-13	2	0	0	0	1	0	0					
		14-15	4	0	2	0	1	0	0					
	Antelope	16	4	3	2	0	1	2	12					
		17	1	0	0	0	2	0	0					
		18	0	0	0	0	0	4	8					
D7		10 & Under	1	0	0	0	0	0	0					
		11-13	0	1	0	0	1	1	12					
		14-15	3	2	4	0	1	0	0					
	Cuming	16	3	1	4	0	3	1	9					
		17	3	0	1	1	2	3	8					
		18	0	0	0	0	0	3	14					

		Juv	venile Proba	tion Activity Coun		Age Group			
District	County	Cohort	Placed on Probation	Out-of- home Placement	Motions to Revoke	Probation Revoked	Satisfacto- ry Release	Average I Proba	
Ι			# of Youth	# of Youth	# of Youth	# of Youth	# of Youth	# of Youth	Month
		14-15	0	1	1	0	0	0	0
	Knox	16	1	1	0	0	0	0	0
	KIIOX	17	0	0	0	0	1	0	0
		18	0	0	0	0	0	1	15
		10 & under	2	3	2	0	0	0	0
		11-13	16	16	9	2	15	3	8
	Madison	14-15	31	11	23	3	23	23	9
	Madison	16	28	8	13	2	13	13	9
		17	10	3	3	0	6	26	10
	Out of State	18	0	0	0	0	0	18	12
		14-15	0	0	0	0	1	0	0
		17	0	0	0	0	0	1	9
		11-13	3	2	0	0	2	0	0
		14-15	5	2	1	0	3	5	6
	Pierce	16	3	0	4	1	5	2	10
		17	2	1	1	0	2	6	8
		18	0	0	0	0	0	2	5
		11-13	2	4	2	0	3	3	13
		14-15	7	3	4	0	8	0	0
	Stanton	16	7	0	2	0	0	9	9
		17	0	0	0	0	1	1	16
		18	0	0	0	0	0	2	10
		11-13	2	1	0	0	2	0	0
		14-15	2	0	1	0	1	1	6
	Wayne	16	4	0	0	0	1	1	6
		17	0	0	0	0	0	1	6
		18	0	0	0	0	0	1	8

	Juvenile Probation Activity - Youth by Gender County													
District	County	Cohort	Placed on Probation	Out-of- home Placement	Motions to Revoke	Probation Revoked	Satisfacto- ry Release	Average I Proba						
Ι			# of Youth	# of Youth	# of Youth	# of Youth	# of Youth	# of Youth	Months					
	A	Female	3	1	1	0	2	3	8					
	Antelope	Male	8	2	3	0	3	3	10					
	Crumina	Female	2	1	2	0	3	3	16					
	Cuming	Male	8	3	7	1	4	5	8					
	Knox	Male	1	2	1	0	1	1	15					
		Female	38	17	22	1	27	36	10					
	Madison	Male	49	24	28	6	30	47	10					
D7	Out of State	Male	0	0	0	0	1	1	9					
	D:	Female	0	0	1	0	1	2	6					
	Pierce	Male	13	5	5	1	11	13	7					
		Female	4	2	3	0	4	5	11					
	Stanton	Male	12	5	5	0	8	10	10					
	TATorre o	Female	4	1	0	0	0	0	0					
	Wayne	Male	4	0	1	0	4	4	7					

Juvenile Probation Activity - Youth by Race County													
District	County	Cohort	Placed on Probation	Out-of- home Placement	Motions to Revoke	Probation Revoked	Satisfacto- ry Release	Average I Proba					
Ι			# of Youth	# of Youth	# of Youth	# of Youth	# of Youth	# of Youth	Months				
	Antelope	White	11	3	4	0	4	5	10				
	Antelope	Other	0	0	0	0	1	1	7				
	Cuming	White	5	3	3	0	4	4	13				
	Cuming	Other	5	1	6	1	3	4	8				
	Knox	White	1	2	1	0	1	1	15				
	Madison	Am. Indian	6	4	5	0	3	6	10				
	Madison	Black	9	2	3	2	3	6	9				
	Madison	White	46	26	29	2	34	47	10				
D7	Madison	Other	26	9	13	3	17	24	10				
	Out of State	White	0	0	0	0	1	1	9				
	Pierce	White	13	5	6	1	12	15	7				
	Stanton	Black	1	1	1	0	0	1	13				
	Stanton	White	13	4	6	0	9	11	11				
	Stanton	Other	2	2	1	0	3	3	6				
	Wayne	Am. Indian	1	0	0	0	0	0	0				
	Wayne	White	6	1	1	0	4	4	7				
	Wayne	Other	1	0	0	0	0	0	0				

148

Juvenile Probation Activity - Youth by Ethnicity															
	County														
District	County	Cohort	Placed on Probation	Out-of- home Placement	Motions to Revoke	Probation Revoked	Satisfactory Release	Average L Probat	0						
Ι			# of Youth	# of Youth	# of Youth	# of Youth	# of Youth	# of Youth	Months						
	Antelope	Hispanic Origin	1	0	1	0	1	1	7						
	Antelope	Non-Hispanic	10	3	3	0	4	5	10						
	Cuming	Hispanic Origin	5	1	6	1	3	4	8						
	Cuming	Non-Hispanic	5	3	3	0	4	4	13						
	Knox	Non-Hispanic	1	2	1	0	1	1	15						
	Madison	Hispanic Origin	26	11	13	3	17	24	10						
D7	Madison	Non-Hispanic	61	30	37	4	40	59	10						
	Out of State	Non-Hispanic	0	0	0	0	1	1	9						
	Pierce	Non-Hispanic	13	5	6	1	12	15	7						
	Stanton	Hispanic Origin	2	1	1	0	3	3	6						
	Stanton	Non-Hispanic	14	6	7	0	9	12	11						
	Wayne	Hispanic Origin	1	0	0	0	0	0	0						
	Wayne	Non-Hispanic	7	1	1	0	4	4	7						

Nebraska Juvenile Justice System Statistical Annual Report: 2015

# Part (e) Juveniles With Access to Counsel

Nebraska Revised Statute 24-1007 (e) juveniles with and without access to counsel in juvenile and adult court, both appointed and retained.

The Juveniles with Access to Counsel table displays the percent of juveniles represented by an attorney in criminal cases from county court and district court and juvenile cases from county court and separate juvenile court. Data includes new cases filed and cases transfered from one county to another during calendar year 2015. Cases filed in 2015 may not have reached the sentencing/adjudication stage of proceedings.

				Juveniles W	Vith Access District	to Counsel	l					
				Criminal C	Court Cases		Juvenile Court Cases					
District	Demo- graphic	Cohort	Total Criminal Court Cases	# Without Counsel	# With Counsel	% With Counsel	Total Juvenile Court Cases	# Without Counsel	# With Counsel	% With Counsel		
		10 & under	0	0	0	0%	12	6	6	50%		
		11-13	1	1	0	0%	35	23	12	34%		
I	Age Group	14-15	4	4	0	0%	87	58	29	33%		
		16	23	20	3	13%	75	53	22	29%		
		17	87	61	26	30%	34	18	16	47%		
		Female	28	23	5	18%	68	52	16	24%		
D7	Gender	Male	85	62	23	27%	165	98	67	41%		
D7		Unknown	2	1	1	50%	10	8	2	20%		
		Am. Indian	0	0	0	0%	6	2	4	67%		
		Black	4	4	0	0%	8	4	4	50%		
	Race/	Hispanic	23	17	6	26%	32	20	12	38%		
	Ethnicity	White	58	52	6	10%	137	92	45	33%		
		Other	0	0	0	0%	1	1	0	0%		
		Unknown	30	13	17	57%	59	39	20	34%		
	District Tot	al	115	86	29	25%	243	158	85	35%		

			Juveniles	With Acce		
				Criminal (		
District	County	Cohort	Total Cases	# Without Counsel		
		10 & under	0	0		
		11-13	0	0		
	Antelope	14-15	0	0		
		16	4	3		
		17	6	6		
		10 & under	0	0		
		11-13	0	0		
	Cuming	14-15	0	0		
		16	2	2		
		17	11	5		
		16	0	0		
	Knox	17	1	1		
		10 & under	0	0		
		11-13	0	0		
	Madison	14-15	1	1		
D7		16	11	9		
		17	56	36		
		11-13	0	0		
	D'	14-15	1	1		
	Pierce	16	1	1		
		17	5	5		
		10 & under	0	0		
		11-13	1	1		
	Stanton	14-15	2	2		
		16	4	4		
		17	6	6		
		10 & under	0	0		
		11-13	0	0		
	Wayne	14-15	0	0		
		16	1	1		
		17	2	2		

#### ess to Counsel by Age Group

County Juvenile Court Cases Court Cases % With # With Total # Without # With % With Counsel Counsel Cases Counsel Counsel Counsel 0 0% 4 2 2 50% 0 0% 3 3 0 0% 0 0% 10 7 3 30% 5 25% 11 6 45% 1 0 0% 1 1 0 0% 0 0% 3 2 33% 1 2 0 0% 2 0 100% 0 0% 2 0 2 100% 0 0% 4 2 2 50% 6 55% 7 2 5 71% 0 0% 2 2 100% 0 0 0% 1 0 1 100% 0 1 0 0% 1 100% 16 0 0% 10 6 38% 0 48 33 15 31% 0% 2 33 8 18% 41 20% 17 20 36% 11 6 35% 0 0% 3 3 0 0% 5 2 3 0 0% 60% 2 0 0% 1 1 50% 0 0% 3 2 1 33% 0 100% 0% 1 0 1 0 0% 5 3 2 40% 0 0% 10 6 4 40% 3 0 0% 11 8 27% 2 0 0% 4 2 50% 0 0% 3 2 1 33% 2 0 0% 6 4 33% 0 0% 12 10 2 17% 0 0% 4 3 1 25% 0 0% 1 0 1 100%

Juveniles With Access to Counsel by Gender County														
					Court Cases			Juvenile Co	urt Cases					
District	County	Cohort	Total Cases	# Without Counsel	# With Counsel	% With Counsel	Total Cases	# Without Counsel	# With Counsel	% With Counsel				
	4 . 1	Female	4	3	1	25%	3	2	1	33%				
	Antelope	Male	6	6	0	0%	26	17	9	35%				
	o :	Female	3	3	0	0%	4	3	1	25%				
	Cuming	Male	10	4	6	60%	14	3	11	79%				
	Knox	Male	1	1	0	0%	3	0	3	100%				
	Madison	Female	16	12	4	25%	45	36	9	20%				
		Male	50	33	17	34%	70	45	25	36%				
D7		Unknown	2	1	1	50%	8	6	2	25%				
	Pierce	Male	7	7	0	0%	13	8	5	38%				
		Female	5	5	0	0%	7	5	2	29%				
	Stanton	Male	8	8	0	0%	23	13	10	43%				
		Unknown	0	0	0	0%	1	1	0	0%				
		Female	0	0	0	0%	9	6	3	33%				
	Wayne	Male	3	3	0	0%	16	12	4	25%				
		Unknown	0	0	0	0%	1	1	0	0%				

					•						
				Criminal (	Court Cases		Juvenile Court Cases				
District	County	Cohort	Total Cases	# Without Counsel	# With Counsel	% With Counsel	Total Cases	# Without Counsel	# With Counsel	% With Counse	
		Am. Indian	0	0	0	0%	2	0	2	100%	
	A t = 1 = =	Hispanic	1	1	0	0%	0	0	0	0%	
	Antelope	White	8	7	1	13%	26	18	8	31%	
-		Unknown	1	1	0	0%	1	1	0	0%	
		Hispanic	5	2	3	60%	5	1	4	80%	
	Cuming	White	4	3	1	25%	8	2	6	75%	
		Unknown	4	2	2	50%	5	3	2	40%	
	Knox	White	1	1	0	0%	3	0	3	100%	
-	Madison	Am. Indian	0	0	0	0%	4	2	2	50%	
		Black	3	3	0	0%	8	4	4	50%	
		Hispanic	14	11	3	21%	20	13	7	35%	
D7		White	31	27	4	13%	52	39	13	25%	
		Unknown	20	5	15	75%	39	29	10	26%	
-	D'	White	4	4	0	0%	13	8	5	38%	
	Pierce	Unknown	3	3	0	0%	0	0	0	0%	
-		Black	1	1	0	0%	0	0	0	0%	
	<u>.</u>	Hispanic	3	3	0	0%	3	3	0	0%	
	Stanton	White	7	7	0	0%	19	13	6	32%	
		Unknown	2	2	0	0%	9	3	6	67%	
		Hispanic	0	0	0	0%	4	3	1	25%	
	147	White	3	3	0	0%	16	12	4	25%	
	Wayne	Other	0	0	0	0%	1	1	0	0%	
		Unknown	0	0	0	0%	5	3	2	40%	

# Juveniles With Access to Counsel by Race/Ethnicity County

# Part (a) Adjudication of Juvenile Petitions

Nebraska Revised Statute 24-1007 (a) Juveniles prosecuted in juvenile court under subdivision (1), (2), (3), or (4) of section 43-247, including the total number of filings and adjudications.

The Juvenile Petitions and Adjudications tables report the number of new juvenile cases and corresponding percent of adjudications by case type and demographic for cases filed in 2015. The data consists of both county court and separate juvenile court cases. Cases with multiple charges, pleas or findings are counted once per case. Supplemental petitions are not included in this data set. Cases filed in November or December of 2015 may not have reached the adjudication stage of proceedings.

	Number of Juvenile Cases and Adjudication by Case Type District														
	Demo-	Tr	affic Offe	nse	Status Offense			М	isdemean	or	Felony				
District	graphic	# Cases	# Admit	% Admit	# Cases	# Admit	% Admit	# Cases	# Admit	% Admit	# Cases	# Admit	% Admit		
	10 & under	0	0	0%	0	0	0%	4	2	50%	0	0	0%		
	11-13	0	0	0%	1	1	100%	5	2	40%	2	2	100%		
	14-15	0	0	0%	3	3	100%	29	20	69%	7	2	29%		
	16	0	0	0%	2	2	100%	17	13	76%	8	7	88%		
	17	0	0	0%	6	5	83%	19	15	79%	1	0	0%		
D8	Female	0	0	0%	5	5	100%	22	12	55%	2	1	50%		
108	Male	0	0	0%	7	6	86%	52	40	77%	16	10	63%		
	Am. Indian	0	0	0%	0	0	0%	3	3	100%	1	1	100%		
	Hispanic	0	0	0%	0	0	0%	4	4	100%	0	0	0%		
	White	0	0	0%	7	6	86%	46	36	78%	11	8	73%		
	Other	0	0	0%	1	1	100%	1	1	100%	0	0	0%		
	Unknown	0	0	0%	4	4	100%	20	8	40%	6	2	33%		
Dist	rict Total	0	0	0%	12	11	92%	74	52	70%	18	11	61%		

#### Juvenile Cases and Adjudication by Case Type and Age Group

						Co	ounty							
ict		1 ~~	Tra	affic Offer	nse	Sta	tus Offer	nse	Mi	isdemear	nor		Felony	
District	County	Age Group	#	#	%	#	#	%	#	#	%	#	#	%
D		Group	Cases	Admit	Admit	Cases	Admit	Admit	Cases	Admit	Admit	Cases	Admit	Admit
	Boyd	16	0	0	0%	0	0	0%	1	1	100%	0	0	0%
	Doyu	17	0	0	0%	1	1	100%	2	2	100%	0	0	0%
	Brown	14-15	0	0	0%	0	0	0%	2	2	100%	0	0	0%
		16	0	0	0%	0	0	0%	4	4	100%	1	1	100%
		17	0	0	0%	0	0	0%	3	3	100%	0	0	0%
	Cherry	10 & under	0	0	0%	0	0	0%	2	2	100%	0	0	0%
		11-13	0	0	0%	0	0	0%	1	1	100%	1	1	100%
		14-15	0	0	0%	0	0	0%	3	3	100%	0	0	0%
		17	0	0	0%	0	0	0%	3	2	67%	0	0	0%
	Custer	10 & under	0	0	0%	0	0	0%	1	0	0%	0	0	0%
		11-13	0	0	0%	1	1	100%	3	1	33%	0	0	0%
		14-15	0	0	0%	0	0	0%	7	2	29%	4	1	25%
		16	0	0	0%	0	0	0%	3	0	0%	4	3	75%
	Custer	17	0	0	0%	2	1	50%	4	2	50%	0	0	0%
	Garfield	14-15	0	0	0%	0	0	0%	1	1	100%	0	0	0%
D8		17	0	0	0%	1	1	100%	1	1	100%	0	0	0%
	Greeley	14-15	0	0	0%	0	0	0%	2	0	0%	0	0	0%
		16	0	0	0%	0	0	0%	2	1	50%	0	0	0%
		17	0	0	0%	0	0	0%	1	0	0%	0	0	0%
	Holt	10 & under	0	0	0%	0	0	0%	1	0	0%	0	0	0%
		11-13	0	0	0%	0	0	0%	1	0	0%	0	0	0%
		14-15	0	0	0%	2	2	100%	11	10	91%	0	0	0%
		16	0	0	0%	2	2	100%	5	5	100%	1	1	100%
		17	0	0	0%	2	2	100%	4	4	100%	1	0	0%
	Howard	14-15	0	0	0%	1	1	100%	1	0	0%	0	0	0%
	Keya Paha	16	0	0	0%	0	0	0%	0	0	0%	2	2	100%
	Rock	14-15	0	0	0%	0	0	0%	1	1	100%	0	0	0%
	Sherman	11-13	0	0	0%	0	0	0%	0	0	0%	1	1	100%
		14-15	0	0	0%	0	0	0%	1	1	100%	3	1	33%
		17	0	0	0%	0	0	0%	1	1	100%	0	0	0%
	Valley	16	0	0	0%	0	0	0%	2	2	100%	0	0	0%

			Juv	enile Ca	ises and		cation by	v Case T	ype and	Gender	•			
ct			Tra	affic Offer	nse		itus Offei	nse	M	isdemear	nor		Felony	
District	County	Gender	# Cases	# Admit	% Admit	# Cases	# Admit	% Admit	# Cases	# Admit	% Admit	# Cases	# Admit	% Admit
	Dorrd	Female	0	0	0%	1	1	100%	1	1	100%	0	0	0%
	Boyd	Male	0	0	0%	0	0	0%	2	2	100%	0	0	0%
	D	Female	0	0	0%	0	0	0%	3	3	100%	0	0	0%
	Brown	Male	0	0	0%	0	0	0%	6	6	100%	1	1	100%
	Cl	Female	0	0	0%	0	0	0%	3	2	67%	1	1	100%
	Cherry	Male	0	0	0%	0	0	0%	6	6	100%	0	0	0%
	Custer -	Female	0	0	0%	0	0	0%	5	0	0%	1	0	0%
		Male	0	0	0%	3	2	67%	13	5	38%	7	4	57%
	Garfield	Female	0	0	0%	1	1	100%	1	1	100%	0	0	0%
D8		Male	0	0	0%	0	0	0%	1	1	100%	0	0	0%
100	Cruster	Female	0	0	0%	0	0	0%	1	0	0%	0	0	0%
	Greeley	Male	0	0	0%	0	0	0%	4	1	25%	0	0	0%
	TT 14	Female	0	0	0%	3	3	100%	8	5	63%	0	0	0%
	Holt	Male	0	0	0%	3	3	100%	14	14	100%	2	1	50%
	Howard	Male	0	0	0%	1	1	100%	1	0	0%	0	0	0%
	Keya Paha	Male	0	0	0%	0	0	0%	0	0	0%	2	2	100%
	Rock	Male	0	0	0%	0	0	0%	1	1	100%	0	0	0%
	Sherman	Male	0	0	0%	0	0	0%	2	2	100%	4	2	50%
	Valley	Male	0	0	0%	0	0	0%	2	2	100%	0	0	0%

District Traffic Offense County Race # # % # Cases Admit Admit Case 0% 0 0 White 0 Boyd 0% 1 Unknown 0 0 Brown White 0 0 0% 0 Am. 0 0 0% 0 Indian Cherry White 0 0 0% 0 Unknown 0% 0 0 0 0% 2 White 0 0 Custer 0% 1 0 0 Unknown White 0 0 0% 0 Garfield Other 0 0 0% 1 D8 0 0% White 0 0 Greeley 0% 0 Unknown 0 0 0 0% Hispanic 0 0 5 Holt White 0 0 0% Unknown 0 0 0% 1 0% Unknown 1 Howard 0 0 0% 0 White Keya Paha 0 0 0 0% 0 Rock Unknown 0 White 0 0 0% 0 Sherman Unknown 0 0 0% 0

Valley

White

0

0

0%

156

Nebraska Juvenile Justice System Statistical Annual Report: 2015

#### Juvenile Cases and Adjudication by Case Type and Race/Ethnicity County

CC	bunty							
Sta	tus Offer	nse	Mi	sdemear	or		Felony	
#	#	%	#	#	%	#	#	%
Cases	Admit	Admit	Cases	Admit	Admit	Cases	Admit	Admit
0	0	0%	1	1	100%	0	0	0%
1	1	100%	2	2	100%	0	0	0%
0	0	0%	9	9	100%	1	1	100%
0	0	0%	3	3	100%	1	1	100%
0	0	0%	5	4	80%	0	0	0%
0	0	0%	1	1	100%	0	0	0%
2	1	50%	7	2	29%	4	2	50%
1	1	100%	11	3	27%	4	2	50%
0	0	0%	1	1	100%	0	0	0%
1	1	100%	1	1	100%	0	0	0%
0	0	0%	4	0	0%	0	0	0%
0	0	0%	1	1	100%	0	0	0%
0	0	0%	4	4	100%	0	0	0%
5	5	100%	15	15	100%	2	1	50%
1	1	100%	3	0	0%	0	0	0%
1	1	100%	1	0	0%	0	0	0%
0	0	0%	0	0	0%	2	2	100%
0	0	0%	1	1	100%	0	0	0%
0	0	0%	2	2	100%	2	2	100%
0	0	0%	0	0	0%	2	0	0%
0	0	0%	2	2	100%	0	0	0%

# Part (b) Juveniles Prosecuted in Adult Criminal Court - Case Type

Nebraska Revised Statute 24-1007 (b) Juveniles prosecuted in adult criminal court for felonies, misdemeanors, and traffic offenses. The information shall include juveniles sentenced to terms in adult jails and prisons and juveniles placed on adult probation.

Juveniles Prosecuted in Adult Criminal Court tables consist of criminal and traffic cases in county court and criminal cases in district court that reached the point of sentencing in 2015. Cases with multiple charges are counted once per case and reported as the most severe offense. Cases for juveniles ages 13 and below must be filed and stay in juvenile court; however, judges have the authority to allow these cases in criminal court. Therefore, only juveniles ages 14 through 17 at the time of the offense appear in adult criminal court data, with rare exceptions.

	Juveniles Prosecuted in Adult Criminal Court by Case Type District													
			A	All Cases	T	raffic	Misde	emeanor	elony					
District	Demographic	Cohort	#	% of Total*	#	% of Cohort	#	% of Cohort	#	% of Cohort				
	Ago Croup	14-15	2	18%	0	0%	1	10%	1	100%				
	Age Group	17	9	82%	0	0%	9	90%	f       #       % of Cohort         0       1       100%         0       0       0%         0       0       0%         0       1       100%					
De	Carla	Female	3	27%	0	0%	3	30%	0	0%				
D8	Gender	Male	8	73%	0	0%	7	70%	1	100%				
	D /D(1 : :/	White	10	100%	0	0%	9	100%	1	100%				
	Race/Ethnicity	Unknown	1		0		1		0					
	District Total		11	100%	0	100%	10	100%	1	100%				

\*Percent of total cases is calculated using the valid percent within the demographic (cases with unknown gender or unknown race/ethnicity are not included).

	Juveniles Prosecuted in Adult Criminal Court by Case Type and Age Group County												
rict			All Cases	Traffic	Misdemeanor	Felony							
District	County	Cohort	# Cases	# Cases	# Cases	# Cases							
	Brown	14-15	1	0	0	1							
		17	3	0	3	0							
	Cherry	17	2	0	2	0							
D8	Custer	17	1	0	1	0							
	Holt	17	1	0	1	0							
	Kara Daha	14-15	1	0	1	0							
	Keya Paha	17	2	0	2	0							

	Juveniles Prosecuted in Adult Criminal Court by Case Type and Gender County												
rict			All Cases	Traffic	Misdemeanor	Felony							
District	County	Cohort	# Cases	# Cases	# Cases	# Cases							
	Brown	Female	1	0	1	0							
		Male	3	0	2	1							
	Cherry	Male	2	0	2	0							
D8	Custer	Male	1	0	1	0							
	Holt	Female	1	0	1	0							
	K DI	Female	1	0	1	0							
	Keya Paha	Male	2	0	2	0							

	Juveniles Prosecuted in Adult Criminal Court by Case Type and Race/Ethnicity County												
rict			All Cases	All Cases Traffic		Felony							
District	County	Cohort	# Cases	# Cases	# Cases	# Cases							
	Brown	White	4	0	3	1							
	Cherry	White	1	0	1	0							
D8		Unknown	1	0	1	0							
108	Custer	White	1	0	1	0							
	Holt	White	1	0	1	0							
	Keya Paha	White	3	0	3	0							

# Part (b) Juveniles Prosecuted in Adult Criminal Court - Sentence

Nebraska Revised Statute 24-1007 (b) Juveniles prosecuted in adult criminal court for felonies, misdemeanors, and traffic offenses. The information shall include juveniles sentenced to terms in adult jails and prisons and juveniles placed on adult probation.

Juveniles Prosecuted in Adult Criminal Court tables include criminal and traffic cases in county court and criminal cases in district court that reached the point of sentencing in 2015. If multiple sentencing types occur within a case (ex. probation/jail), all sentencing types are included.

	Juveniles Prosecuted in Adult Criminal Court by Sentence District													
			A	All Cases	Pro	bation		Jail	Р	rison				
District	Demographic	Cohort	#	% of Total*	#	% of Cohort	#	% of Cohort	#	% of Cohort				
		14-15	2	18%	2	100%	0	0%	0	Cohort 0% 0%				
	Age Group	17	9	82%	7	78%	2	22%	0	Cohort 0%				
De	Condon	Female	3	27%	2	67%	1	33%	0	0%				
D8	Gender	Male	8	73%	7	88%	1	13%	0	0% 0%				
	D (D(1 · · ·	White	10	100%	8	80%	2	20%	0	0%				
	Race/Ethnicity	Unknown	1		1	100%	0	0%	0	0%				
District 7	Total		11	100%	9	82%	2	18%	0	0%				

\*Percent of total cases is calculated using the valid percent within demographic (cases with unknown gender or unknown race/ethnicity are not included).

	Juveniles Prose	cuted in Adu	lt Criminal Co County	ourt by Sentend	ce and Age Gro	oup
District	Country	Cohort	All Cases		Jail	Prison
District	County	Conort	# Cases	# Cases	# Cases	# Cases
	D	14-15	1	1	0	0
	Brown	17	3	3	0	0
	Cherry	17	2	2	0	0
D8	Custer	17	1	0	1	0
	Holt	17	1	0	1	0
	Kawa Daha	14-15	1	1	0	0
	Keya Paha	17	2	2	0	0

	Juveniles Pro	secuted in Ac	lult Criminal ( County	Court by Sente	nce and Gende	er
District	County	Cohort	All Cases	Probation	Jail	Prison
District	County	Conort	# Cases	# Cases	# Cases	# Cases
	Duorum	Female	1	1	0	0
	Brown	Male	3	3	0	0
	Cherry	Male	2	2	0	0
D8	Custer	Male	1	0	1	0
	Holt	Female	1	0	1	0
		Female	1	1	0	0
	Keya Paha	Male	2	2	0	0

#### Juveniles Prosecuted in Adult Criminal Court by Sentence and Race/Ethnicity County

District	County	Cohort	All Cases	Probation	Jail	Prison
District	County	Conort	# Cases	# Cases	# Cases	# Cases
	Brown	White	4	4	0	0
		White	1	1	0	0
D8	Cherry	Unknown	1	1	0	0
108	Custer	White	1	0	1	0
	Holt	White	1	0	1	0
	Keya Paha	White	3	3	0	0

#### Part (c) Motions to Transfer Courts and Transfers

Nebraska Revised Statute 24-1007 (c) The number of motions to transfer and the number of cases transferred to adult court from juvenile court and from adult criminal court to juvenile court.

The data for Motions to Transfer Cases and Cases Transferred consists of county court and district court adult criminal cases and county court and separate juvenile court juvenile cases within the same county. Motions to transfer cases and cases transferred that were entered in 2015 were included in the file. Cases may have been filed previously and transferred in 2015. There can be multiple motions to transfer a case and all are reported; transfers occur once per case.

	Motions to Transfer Courts and Transfers District												
Division				Juvenile Adult				Adult C Juvenilo					
District	Demographic	Cohort	Motion to Transfer Transferred				Motion to	o Transfer	Trans	ferred			
			#	%	#	%	#	%	#	%			
		10 & Under	0	0%	0	0%	0	0%	2	9%			
		11-13	0	0%	0	0%	0	0%	1	4%			
	Age Group	14-15	1	50%	0	0%	1	33%	4	17%			
		16	0	0%	0	0%	0	0%	4	17%			
Da		17	1	50%	0	0%	2	67%	12	52%			
D8	<u> </u>	Female	0	0%	0	0%	1	33%	9	39%			
	Gender	Male	2	100%	0	0%	2	67%	14	61%			
		Am. Indian	0	0%	0	0%	1	50%	1	6%			
	Race/Ethnicity	White	2	100%	0	0%	1	50%	15	94%			
		Unknown	0		0		1		7				
District T	otal		2	100%	0	100%	3	100%	23	100%			

Motions to Transfer Courts and Transfers by Age Group County

County											
			Juvenile Court	to Adult Court	Adult Court to Juvenile Court						
District	County	Cohort	Motion to Transfer	Transferred	Motion to Transfer	Transferred					
	Boyd	17	0	0	0	1					
	Duran	17	0	0	0	1					
	Brown	14-15	0	0	0	1					
	Cherry	10 & Under	0	0	0	2					
		17	0	0	1	3					
		11-13	0	0	0	1					
		14-15	0	0	1	2					
D8	Custer	14-15	0	0	0	1					
		16	0	0	0	1					
		17	0	0	0	3					
	Holt	17	1	0	1	3					
	Keya Paha	16	0	0	0	2					
	01	17	0	0	0	1					
	Sherman	14-15	1	0	0	0					
	Valley	16	0	0	0	1					

Motions to Transfer Co Juve M District County Cohort T Boyd Male Brown Male Female Cherry Male Female Custer D8 Male Female Holt Male Male Keya Paha Sherman Male Valley Male

	Motions to Transfer Courts and Transfers by Race/Ethnicity County											
	Juvenile Court to Adult Court to Juvenile Court											
			Juvenile Court	to Adult Court	Adult Court to	Juvenile Court						
District	County	Cohort	Motion to Transfer	Transferred	Motion to Transfer	Transferred						
	Boyd	White	0	0	0	1						
	Brown	White	0	0	0	2						
	Cherry	Am. Indian	0	0	1	1						
		White	0	0	0	2						
		Unknown	0	0	1	5						
D8	Custer	White	0	0	0	3						
	Custer	Unknown	0	0	0	2						
	Holt	White	1	0	1	3						
	Keya Paha	White	0	0	0	2						
	Sherman	White	1	0	0	1						
	Valley	White	0	0	0	1						

162 Nebraska Juvenile Justice System Statistical Annual Report: 2015

Courts and Transfers by Gender County											
enile Court	to Adult Court	Adult Court to	Juvenile Court								
lotion to Transfer	Transferred	Motion to Transfer	Transferred								
0	0	0	1								
0	0	0	2								
0	0	0	3								
0	0	2	5								
0	0	0	3								
0	0	0	2								
0	0	1	3								
1	0	0	0								
0	0	0	2								
1	0	0	1								
0	0	0	1								

## Part (d) Probation - Cases

Nebraska Revised Statute 24-1007 (d) Juveniles placed on juvenile probation, the number of juveniles on probation in out-of-home care, the number of juveniles completing probation, the number of motions to revoke probation and probation revocations, and the average length of time on probation.

Juvenile Probation Activity - <u>Cases</u> tables consist of juvenile probation cases in county court and separate juvenile court that had the following activities during the year: placed on probation, out-of-home placement, motions to revoke, probation revoked, or satisfactory release. Probation cases may have multiple motions to revoke probation and multiple probation revocations. Cases may have been ordered to probation in previous years. All probation types are included.

	Juvenile Probation Activity - Cases District											
Dis-	Demo-	Cohort	Placed on Probation		Out-of-home Placement			ons to roke	Probation Revoked		Satisfactory Release	
trict	graphic	Conort	# of Cases	% of Total*	# of Cases	% of Total*	# of Cases	% of Total*	# of Cases	% of Total*	# of Cases	% of Total*
	Age Group	10 & under	2	2%	0	0%	0	0%	0	0%	1	4%
		11-13	9	11%	3	30%	1	3%	0	0%	2	8%
		14-15	31	38%	3	30%	15	48%	0	0%	10	40%
		16	20	24%	2	20%	9	29%	4	80%	8	32%
		17	20	24%	2	20%	6	19%	1	20%	4	16%
D8		Female	16	20%	2	20%	9	30%	0	0%	9	36%
108	Gender	Male	64	80%	8	80%	21	70%	5	100%	16	64%
		Unknown	2		0		1		0		0	
		Am. Indian	4	7%	0	0%	3	13%	0	0%	2	10%
	Race/	Hispanic	4	7%	0	0%	0	0%	0	0%	0	0%
	Ethicity	White	53	87%	7	100%	20	87%	5	100%	18	90%
		Unknown	21		3		8		0		5	
	District	Total	82	100%	10	100%	31	100%	5	100%	25	100%

\*Percent of total cases is calculated using the valid percent (cases with unknown gender or unknown race/ethnicity are not included).

	٦		
	1	-	

by Age Group County										
District	County	Age Group	Placed on Probation	Out-of-home Placement	Motions to Revoke	Probation Revoked	Satisfactory Release			
	Boyd	11-13	1	1	0	0	0			
	воуа	16	2	0	0	0	0			
		14-15	1	0	0	0	1			
	Brown	16	5	0	0	0	3			
		17	3	0	0	0	1			
		10 & under	2	0	0	0	1			
		11-13	2	1	0	0	0			
	Cherry	14-15	4	0	3	0	2			
		16	1	1	2	0	0			
		17	4	2	3	0	0			
		11-13	3	1	1	0	1			
	Custer	14-15	11	1	5	0	3			
		16	5	0	4	0	4			
D8		17	9	0	3	0	2			
100	Garfield	17	1	0	0	1	0			
		11-13	1	0	0	0	1			
	Holt	14-15	11	2	5	0	1			
	11010	16	4	1	0	0	0			
		17	2	0	0	0	0			
	Howard	11-13	1	0	0	0	0			
	Howard	14-15	1	0	2	0	2			
	Keya Paha	16	2	0	0	0	0			
	Rock	14-15	1	0	0	0	0			
		11-13	1	0	0	0	0			
	Sherman	14-15	2	0	0	0	0			
		17	1	0	0	0	1			
	Valley	14-15	0	0	0	0	1			
	valley	16	1	0	3	4	1			

Juvenile Probation	Activity Casas
juvenine riobation	ACTIVITY - Cases

		Juve	enile Probation by Ge Cou		S		
District	County	Gender	Placed on Probation	Out-of-home Placement	Motions to Revoke	Probation Revoked	Satisfactory Release
	D 1	Female	1	1	0	0	0
	Boyd	Male	2	0	0	0	0
	D	Female	3	0	0	0	1
	Brown	Male	6	0	0	0	4
		Female	3	1	2	0	2
	Cherry	Male	10	3	6	0	1
	Custer	Female	3	0	1	0	3
		Male	24	2	12	0	7
		Unknown	1	0	0	0	0
D8	Garfield	Male	1	0	0	1	0
		Female	6	0	4	0	2
	Holt	Male	11	3	0	0	0
		Unknown	1	0	1	0	0
	Howard	Male	2	0	2	0	2
	Keya Paha	Male	2	0	0	0	0
	Rock	Male	1	0	0	0	0
	Sherman	Male	4	0	0	0	1
	Vallar	Female	0	0	2	0	1
	Valley	Male	1	0	1	4	1

by Race/Ethnicity County											
District	County	Gender	Placed on Probation	Out-of-home Placement	Motions to Revoke	Probation Revoked	Satisfactory Release				
	Boyd	Unknown	3	1	0	0	0				
	Brown	White	9	0	0	0	5				
		Am. Indian	4	0	3	0	2				
	Cherry	White	8	4	5	0	1				
		Unknown	1	0	0	0	0				
		Hispanic	2	0	0	0	0				
	Custer	White	17	0	10	0	6				
		Unknown	9	2	3	0	4				
D8	Garfield	White	1	0	0	1	0				
108		Hispanic	2	0	0	0	0				
	Holt	White	11	3	0	0	2				
		Unknown	5	0	5	0	0				
	TT 1	White	0	0	2	0	1				
	Howard	Unknown	2	0	0	0	1				
	Keya Paha	White	2	0	0	0	0				
	Rock	Unknown	1	0	0	0	0				
	Sherman	White	4	0	0	0	1				
	Valley	White	1	0	3	4	2				

# District 8

# Juvenile Probation Activity - Cases

### Part (d) Probation - Youth

Nebraska Revised Statute 24-1007 (d) Juveniles placed on juvenile probation, the number of juveniles on probation in out-of-home care, the number of juveniles completing probation, the number of motions to revoke probation and probation revocations, and the average length of time on probation.

The Juvenile Probation Activity - Youth data is provided from the Office of Probation's case management system, Nebraska Probation Application for Community Safety (NPACS). The table reports the number and percent of youth with various activity during the year. Youth are counted once in each category, regardless of the number of out-of-home placements, motions to revoke, or cases they may have in the court system. Age groups report age at the time of arrest, with the exception of the average length of probation, which reports age at the time of exit from probation.

	Juvenile Probation Activity - Youth District													
District	Demo- graphic	Cohort	Place Prob		Out-of Place	-home ment	Motio Rev	ons to oke	Probation Revoked		Satisfactory Release		Average Length of Probation*	
Dist		Conort	# of Youth	% of Total	# of Youth	% of Total	# of Youth	% of Total	# of Youth	% of Total	# of Youth	% of Total	# of Youth	Months
		11-13	10	19%	9	35%	2	15%	1	25%	2	9%	0	0
		14-15	18	35%	8	31%	5	38%	3	75%	10	43%	4	12
	Age Group	16	9	17%	6	23%	3	23%	0	0%	9	39%	8	11
	Group	17	14	27%	3	12%	3	23%	0	0%	2	9%	13	10
		18	1	2%	0	0%	0	0%	0	0%	0	0%	12	14
	Gender	Female	14	27%	10	38%	3	23%	2	50%	9	39%	14	12
~		Male	38	73%	16	62%	10	77%	2	50%	14	61%	23	11
D8		Am. Indian	3	6%	4	15%	2	15%	0	0%	3	13%	3	8
	D	Black	2	4%	2	8%	1	8%	1	25%	0	0%	1	13
	Race	White	44	85%	18	69%	9	69%	3	75%	20	87%	32	12
		Other	3	6%	2	8%	1	8%	0	0%	0	0%	1	8
	Eth i sites	Hispanic Origin	3	6%	2	8%	1	8%	0	0%	0	0%	1	8
	Ethnicity	Non-His- panic	49	94%	24	92%	12	92%	4	100%	23	100%	36	12
	Distric	t Totals	52	100%	26	100%	13	100%	4	100%	23	100%	37	12

\*Probation is terminated at 19 years of age. The age group for 18 year olds average length of probation includes 18 and 19 year olds.

Youth Level of Service/Case Management Inventory (YLS/CMI) is an assessment tool used to determine the level of risk and appropriate placement for youth on probation. The following table shows the classification results of youth upon entry and exit from probation.

Classification based on Youth Level of Service/ Case Management Inventory Level									
District	Disk Catagory	Initial Cla	ssification	Final Cla	ssification				
District	Risk Category	#	%	#	%				
Da	Juvenile Community-Based Intervention (high risk)	18	35%	11	30%				
D8	Juvenile Community-Based Resource (low risk)	34	65%	26	70%				
Total Youth		52	100%	37	100%				

\*No YLS/CMI assessment completed prior to termination of probation due to a brief probation term or successful completion of pre-adjudicated services.

state. These are notated in county tables as "out of state."

	Juvenile Probation Activity - Youth by Age Group County												
District	County	Cohort	Placed on Probation	Out-of- home Placement	Motions to Revoke	Probation Revoked	Satisfacto- ry Release	Average I Proba					
			# of Youth	# of Youth	# of Youth	# of Youth	# of Youth	# of Youth	Months				
	Dorrd	11-13	1	1	0	0	0	0	0				
	Boyd	16	1	1	0	0	0	0	0				
	Brown	14-15	0	0	0	0	1	0	0				
		16	1	0	0	0	2	1	6				
		17	3	1	0	0	0	2	10				
		11-13	2	2	0	0	0	0	0				
		14-15	2	3	2	0	2	1	2				
D8	Cherry	16	1	1	0	0	0	0	0				
		17	2	0	1	0	0	1	12				
		18	0	0	0	0	0	1	6				
		11-13	3	3	1	1	1	0	0				
		14-15	4	1	2	0	3	1	13				
	Custer	16	3	0	2	0	4	3	13				
		17	5	1	2	0	2	5	8				
		18	0	0	0	0	0	6	13				

#### District 8

# As a part of the Interstate Compact on the Placement of Children (ICPC), Nebraska monitors youth from out of

		Juv	enile Proba	tion Activity Coun		Age Group			
District	County	Cohort	Placed on Probation	Out-of- home Placement	Motions to Revoke	Probation Revoked	Satisfacto- ry Release	Average l Proba	
I			# of Youth	# of Youth	# of Youth	# of Youth	# of Youth	# of Youth	Months
	Garfield	17	2	1	0	0	0	0	0
	Garneid	18	0	0	0	0	0	1	6
		11-13	1	0	0	0	1	0	0
		14-15	6	3	1	2	1	1	21
	Holt	16	3	3	1	0	1	4	11
		17	2	0	0	0	0	1	9
		18	1	0	0	0	0	1	13
		11-13		3	1	0	0	0	0
		14-15	1	0	0	0 0 1 1	1	1	11
led	Howard	16	0	0	0	0	1	0	0
linu		17	0	0	0	0	0	2	8
D8 Continued		18	0	0	0	0	0	1	22
D8	Keya Paha	14-15	2	0	0	0	0	0	0
		11-13	1	0	0	0	0	0	0
	Out of State	14-15	0	0	0	0	1	0	0
		17	0	0	0	0	0	1	29
	Rock	14-15	2	0	0	0	0	0	0
	Sherman	14-15	1	0	0	0	0	0	0
		14-15	0	1	0	0	1	0	0
	Vallar	16	0	1	0	0	1	0	0
	Valley	17	0	0	0	0	0	1	7
		18	0	0	0	0	0	2	23

#### Juvenile Probation Activity - Youth by Gender

			,	Cou	inty	1			
District	County	Cohort	Placed on Probation	Out-of- home Placement	Motions to Revoke	Probation Revoked	Satisfacto- ry Release	Average I Proba	
Ι			# of Youth	# of Youth	# of Youth	# of Youth	# of Youth	# of Youth	Months
	Boyd	Female	1	1	0	0	0	0	0
	Doyu	Male	1	1	0	0	0	0	0
	Brown	Female	1	0	0	0	0	0	0
	Drown	Male	3	1	0	0	3	3	9
	Charme	Female	3	3	1	0	2	1	12
	Cherry	Male	4	3	2	0	0	2	4
	Custon	Female	2	0	1	0	3	6	12
	Custer	Male	13	5	6	1	7	9	11
	Garfield	Female	1	1	0	0	0	0	0
		Male	1	0	0	0	0	1	6
D8	Holt	Female	3	2	1	2	3	5	15
Д	Ποιι	Male	10	4	1	0	0	2	7
	Howard	Female	1	2	0	0	0	1	11
	поward	Male	2	1	1	1	2	3	12
	Keya Paha	Male	2	0	0	0	0	0	0
	Out of State	Female	1	0	0	0	0	0	0
	Out of state	Male	0	0	0	0	1	1	29
	D1-	Female	1	0	0	0	0	0	0
	Rock	Male	1	0	0	0	0	0	0
	Sherman	Male	1	0	0	0	0	0	0
	Vallar	Female	0	1	0	0	1	1	7
	Valley	Male	0	1	0	0	1	2	23

		J	uvenile Proł			by Race			
				County	V				
District	County	Cohort	Placed on Probation	Out-of- home Placement	Motions to Revoke	Probation Revoked	Satisfacto- ry Release	Average I Proba	Length of ation*
Ι			# of Youth	# of Youth	# of Youth	# of Youth	# of Youth	# of Youth	Months
	Derel	Black	1	1	0	0	0	0	0
	Boyd	White	1	1	0	0	0	0	0
	Brown	White	4	1	0	0	3	3	9
	Chamme	Am. Indian	2	4	2	0	1	1	2
	Cherry	White	5	2	1	0	1	2	9
		Am. Indian	1	0	0	0	2	2	11
	Custer	Black	1	1	1	1	0	1	13
		White	12	4	6	0	8	11	11
		Other	1	0	0	0	0	1	8
D8	Garfield	White	2	1	0	0	0	1	6
	Holt	White	12	4	1	2	3	7	13
	Holt	Other	1	2	1	0	0	0	0
	Howard	White	3	3	1	1	2	4	12
	Keya Paha	White	2	0	0	0	0	0	0
	Out of State	White	0	0	0	0	1	1	29
	Out of State	Other	1	0	0	0	0	0	0
	Rock	White	2	0	0	0	0	0	0
	Sherman	White	1	0	0	0	0	0	0
	Valley	White	0	2	0	0	2	3	17

				County					
District	County	Cohort	Placed on Probation	Out-of- home Placement	Motions to Revoke	Probation Revoked	Satisfactory Release	Average L Probat	
Η			# of Youth	# of Youth	# of Youth	# of Youth	# of Youth	# of Youth	Months
	Boyd	Non-Hispanic	2	2	0	0	0	0	0
	Brown	Non-Hispanic	4	1	0	0	3	3	9
	Cherry	Non-Hispanic	7	6	3	0	2	3	7
	Custer	Hispanic Origin	1	0	0	0	0	1	8
	Custer	Non-Hispanic	14	5	7	1	10	14	11
	Garfield	Non-Hispanic	2	1	0	0	0	1	6
	Holt	Hispanic Origin	1	2	1	0	0	0	0
D8	поц	Non-Hispanic	12	4	1	2	3	7	13
	Howard	Non-Hispanic	3	3	1	1	2	4	12
	Keya Paha	Non-Hispanic	2	0	0	0	0	0	0
	Out of State	Hispanic Origin	1	0	0	0	0	0	0
	Out of State	Non-Hispanic	0	0	0	0	1	1	29
	Rock	Non-Hispanic	2	0	0	0	0	0	0
	Sherman	Non-Hispanic	1	0	0	0	0	0	0
	Valley	Non-Hispanic	0	2	0	0	2	3	17
	Buffalo	Hispanic Origin	15	5	2	1	8	8	13
	Builaio	Non-Hispanic	60	32	28	3	41	53	13
D9	Hall	Hispanic Origin	117	31	53	5	58	77	10
D	пан	Non-Hispanic	108	41	44	7	85	106	11
	Out of State	Hispanic Origin	1	0	0	0	1	1	4
	Out of State	Non-Hispanic	1	0	0	0	1	0	0

# District 8

### Juvenile Probation Activity - Youth by Ethnicity

# Part (e) Juveniles With Access to Counsel

Nebraska Revised Statute 24-1007 (e) juveniles with and without access to counsel in juvenile and adult court, both appointed and retained.

The Juveniles with Access to Counsel table displays the percent of juveniles represented by an attorney in criminal cases from county court and district court and juvenile cases from county court and separate juvenile court. Data includes new cases filed and cases transfered from one county to another during calendar year 2015. Cases filed in 2015 may not have reached the sentencing/adjudication stage of proceedings.

				Juveniles W	/ith Access District	to Counsel				
				Criminal C	Court Cases			Juvenile C	ourt Cases	
District	Demo- graphic	Cohort	Total Criminal Court Cases	# Without Counsel	# With Counsel	% With Counsel	Total Juvenile Court Cases	# Without Counsel	# With Counsel	% With Counsel
		10 & under	2	0	2	100%	4	4	0	0%
		11-13	1	1	0	0%	10	4	6	60%
	Age Group	14-15	17	13	4	24%	42	25	17	40%
		16	26	24	2	8%	30	14	16	53%
		17	53	40	13	25%	29	17	12	41%
		Female	24	21	3	13%	34	20	14	41%
D8	Gender	Male	73	55	18	25%	81	44	37	46%
		Unknown	2	2	0	0%	0	0	0	0%
		Am. Indian	1	0	1	100%	4	2	2	50%
	D (D.1	Hispanic	3	3	0	0%	5	2	3	60%
	Race/Eth- nicity	White	63	54	9	14%	69	47	22	32%
	menty	Other	0	0	0	0%	2	1	1	50%
		Unknown	32	21	11	34%	35	12	23	66%
	District Tot	al	99	78	21	21%	115	64	51	44%

			Juvenile	s With Acces		el by Age Gi	roup			
					County Court Cases			Juvenile Co	urt Cases	
District	County	Cohort	Total Cases	# Without Counsel	# With Counsel	% With Counsel	Total Cases	# Without Counsel	# With Counsel	% With Counsel
		11-13	0	0	0	0%	1	1	0	0%
	Boyd	16	0	0	0	0%	2	0	2	100%
	•	17	2	2	0	0%	3	1	2	67%
		14-15	1	0	1	100%	3	2	1	33%
	Brown	16	2	2	0	0%	5	4	1	20%
		17	8	4	4	50%	3	3	0	0%
		10 & under	2	0	2	100%	2	2	0	0%
		11-13	0	0	0	0%	2	0	2	100%
	Cherry	14-15	4	1	3	75%	3	0	3	100%
		16	3	2	1	33%	0	0	0	0%
		17	7	4	3	43%	3	0	3	100%
		10 & under	0	0	0	0%	1	1	0	0%
		11-13	0	0	0	0%	4	2	2	50%
	Custer	14-15	4	4	0	0%	13	7	6	46%
		16	5	4	1	20%	8	3	5	63%
		17	7	5	2	29%	8	5	3	38%
		14-15	1	1	0	0%	1	1	0	0%
D8	Garfield	16	1	1	0	0%	0	0	0	0%
		17	4	4	0	0%	2	1	1	50%
		14-15	0	0	0	0%	2	2	0	0%
	Greeley	16	0	0	0	0%	3	1	2	67%
		17	0	0	0	0%	1	1	0	0%
		10 & under	0	0	0	0%	1	1	0	0%
		11-13	0	0	0	0%	1	1	0	0%
	Holt	14-15	2	2	0	0%	13	11	2	15%
		16	5	5	0	0%	8	4	4	50%
		17	14	10	4	29%	8	5	3	38%
		11-13	1	1	0	0%	1	0	1	100%
	1	14-15	3	3	0	0%	2	1	1	50%
	Howard	16	7	7	0	0%	0	0	0	0%
		17	4	4	0	0%	0	0	0	0%
		14-15	2	2	0	0%	0	0	0	0%
	Keya Paha	16	0	0	0	0%	2	0	2	100%
		17	6	6	0	0%	0	0	0	0%
	Loup	16	1	1	0	0%	0	0	0	0%

174

## District 8

175

Nebraska Juvenile Justice System Statistical Annual Report: 2015

			Juveniles		ss to Counse County	el by Age G	roup								
				Criminal (	Court Cases			Juvenile Co	urt Cases						
District	County	Cohort	Total Cases	# Without Counsel	# With Counsel	% With Counsel	Total Cases	# Without Counsel	# With Counsel	% With Counsel					
	Rock	14-15	0	0	0	0%	1	1	0	0%					
	Sherman	11-13	0	0	0	0%	1	0	1	100%					
D8 Cont.		Sherman	Sherman	Sherman	Sherman	Sherman	14-15	0	0	0	0%	4	0	4	100%
Cont.		17	1	1	0	0%	1	1	0	0%					
	Valley	16	2       2       0       0%       2       2       0       0%												

			Juvenil		ess to Coun County	isel by Geno	ler			
					Court Cases			Juvenile Co	urt Cases	
District	County	Cohort	Total Cases	# Without Counsel	# With Counsel	% With Counsel	Total Cases	# Without Counsel	# With Counsel	% With Counsel
	D 1	Female	1	1	0	0%	3	1	2	67%
	Boyd	Male	1	1	0	0%	3	1	2	67%
-	D	Female	1	1	0	0%	3	3	0	0%
	Brown	Male	10	5	5	50%	8	6	2	25%
-	01	Female	3	2	1	33%	4	0	4	100%
	Cherry	Male	13	5	8	62%	6	2	4	67%
-	0.1	Female	4	4	0	0%	8	5	3	38%
	Custer	Male	12	9	3	25%	26	13	13	50%
-	Garfield	Female	1	1	0	0%	2	1	1	50%
		Male	5	5	0	0%	1	1	0	0%
-	Greeley	Female	0	0	0	0%	1	1	0	0%
D8	Greeley	Male	0	0	0	0%	5	3	2	40%
-	TT 1.	Female	7	5	2	29%	12	9	3	25%
	Holt	Male	14	12	2	14%	19	13	6	32%
-		Female	5	5	0	0%	1	0	1	100%
	Howard	Male	8	8	0	0%	2	1	1	50%
		Unknown	2	2	0	0%	0	0	0	0%
-	II DI	Female	1	1	0	0%	0	0	0	0%
	Keya Paha	Male	7	7	0	0%	2	0	2	100%
-	Loup	Female	1	1	0	0%	0	0	0	0%
	Rock	Male	0	0	0	0%	1	1	0	0%
-	Sherman	Male	1	1	0	0%	6	1	5	83%
	Valley	Male	2	2	0	0%	2	2	0	0%

			Juveniles	With Access	to Counsel County	by Race/Eth	nnicity			
				Criminal C	Court Cases			Juvenile Co	urt Cases	
District	County	Cohort	Total Cases	# Without Counsel	# With Counsel	% With Counsel	Total Cases	# Without Counsel	# With Counsel	% With Counsel
	Boyd	White	1	1	0	0%	1	1	0	0%
	воуа	Unknown	1	1	0	0%	5	1	4	80%
	Brown	White	9	6	3	33%	10	9	1	10%
		Unknown	2	0	2	100%	1	0	1	100%
	Cherry	Am. Indian	1	0	1	100%	4	2	2	50%
		White	3	2	1	33%	5	0	5	100%
		Unknown	12	5	7	58%	1	0	1	100%
	Custer	White	7	6	1	14%	18	12	6	33%
		Unknown	9	7	2	22%	16	6	10	63%
	Garfield	White	5	5	0	0%	1	1	0	0%
		Other	0	0	0	0%	2	1	1	50%
		Unknown	1	1	0	0%	0	0	0	0%
	Greeley	White	0	0	0	0%	4	4	0	0%
D8		Unknown	0	0	0	0%	2	0	2	100%
	Holt	Hispanic	2	2	0	0%	5	2	3	60%
		White	19	15	4	21%	22	17	5	23%
		Unknown	0	0	0	0%	4	3	1	25%
	Howard	Hispanic	1	1	0	0%	0	0	0	0%
		White	8	8	0	0%	0	0	0	0%
		Unknown	6	6	0	0%	3	1	2	67%
	Keya Paha	White	7	7	0	0%	2	0	2	100%
		Unknown	1	1	0	0%	0	0	0	0%
	Loup	White	1	1	0	0%	0	0	0	0%
	Rock	Unknown	0	0	0	0%	1	1	0	0%
	Sherman	White	1	1	0	0%	4	1	3	75%
		Unknown	0	0	0	0%	2	0	2	100%
	Valley	White	2	2	0	0%	2	2	0	0%

Nebraska Juvenile Justice System Statistical Annual Report: 2015

# Part (a) Adjudication of Juvenile Petitions

Nebraska Revised Statute 24-1007 (a) Juveniles prosecuted in juvenile court under subdivision (1), (2), (3), or (4) of section 43-247, including the total number of filings and adjudications.

The Juvenile Petitions and Adjudications tables report the number of new juvenile cases and corresponding percent of adjudications by case type and demographic for cases filed in 2015. The data consists of both county court and separate juvenile court cases. Cases with multiple charges, pleas or findings are counted once per case. Supplemental petitions are not included in this data set. Cases filed in November or December of 2015 may not have reached the adjudication stage of proceedings.

			Numl	ber of Ju	venile Ca	ases and Distri	Adjudica ict	ation by	Case Typ	be			
	Demo-	Tr	affic Offer	nse	St	atus Offei	ıse	М	isdemean	or		Felony	
District	graphic	# Cases	# Admit	% Admit	# Cases	# Admit	% Admit	# Cases	# Admit	% Admit	# Cases	# Admit	% Admit
	10 & under	0	0	0%	0	0	0%	6	5	83%	0	0	0%
	11-13	0	0	0%	8	6	75%	51	38	75%	9	7	78%
	14-15	0	0	0%	33	28	85%	152	115	76%	38	33	87%
	16	0	0	0%	7	5	71%	127	95	75%	30	23	77%
	17	0	0	0%	2	1	50%	90	71	79%	17	16	94%
	Female	0	0	0%	26	20	77%	108	82	76%	14	12	86%
D9	Male	0	0	0%	24	20	83%	317	241	76%	79	66	84%
	Unknown	0	0	0%	0	0	0%	1	1	100%	1	1	100%
	Am. Indian	0	0	0%	0	0	0%	2	2	100%	0	0	0%
	Black	0	0	0%	0	0	0%	6	4	67%	1	1	100%
	Hispanic	0	0	0%	3	2	67%	30	26	87%	4	4	100%
	White	0	0	0%	2	1	50%	46	39	85%	17	14	82%
	Unknown	0	0	0%	45	37	82%	342	253	74%	72	60	83%
Dist	rict Total	0	0	0%	50	40	80%	426	324	76%	94	79	84%

#### Juvenile Cases and Adjudication by Case Type and Age Group County

	-						ounty							
ict		1 00	Tra	affic Offe	nse	Sta	tus Offer	nse	Mi	isdemear	nor		Felony	
District	County	Age Group	#	#	%	#	#	%	#	#	%	#	#	%
D		Group	Cases	Admit	Admit	Cases	Admit	Admit	Cases	Admit	Admit	Cases	Admit	Admit
		10 & under	0	0	0%	0	0	0%	1	1	100%	0	0	0%
	D (71	11-13	0	0	0%	2	1	50%	9	7	78%	0	0	0%
	Buffalo	14-15	0	0	0%	3	2	67%	51	37	73%	9	7	78%
		16	0	0	0%	0	0	0%	28	22	79%	16	12	75%
D9		17	0	0	0%	1	1	100%	18	14	78%	2	1	50%
D9		10 & under	0	0	0%	0	0	0%	5	4	80%	0	0	0%
	TT 11	11-13	0	0	0%	6	5	83%	42	31	74%	9	7	78%
	Hall	14-15	0	0	0%	30	26	87%	101	78	77%	29	26	90%
		16	0	0	0%	7	5	71%	99	73	74%	14	11	79%
		17	0	0	0%	1	0	0%	72	57	79%	15	15	100%

			Juv	enile Ca	ises and		cation by ounty	v Case T	ype and	Gender				
Ict			Tra	affic Offer	nse	Sta	tus Offei	nse	Mi	isdemear	nor		Felony	
District	County	Gender	#	#	%	#	#	%	#	#	%	#	#	%
D			Cases	Admit	Admit	Cases	Admit	Admit	Cases	Admit	Admit	Cases	Admit	Admit
	Buffalo	Female	0	0	0%	3	2	67%	22	17	77%	0	0	0%
		Male	0	0	0%	3	2	67%	85	64	75%	27	20	74%
D9	Hall	Female	0	0	0%	23	18	78%	86	65	76%	14	12	86%
		Male	0	0	0%	21	18	86%	232	177	76%	52	46	88%
		Unknown	0	0	0%	0	0	0%	1	1	100%	1	1	100%

	Juvenile Cases and Adjudication by Case Type and Race/Ethnicity County														
ct			Tra	affic Offe	nse	Sta	tus Offer	nse	M	isdemear	nor		Felony		
District	County		# Cases	# Admit	% Admit	# Cases	# Admit	% Admit	# Cases	# Admit	% Admit	# Cases	# Admit	% Admit	
	Buffalo		Am. Indian	0	0	0%	0	0	0%	2	2	100%	0	0	0%
		Black	0	0	0%	0	0	0%	6	4	67%	1	1	100%	
		Hispanic	0	0	0%	3	2	67%	29	25	86%	3	3	100%	
D9		White	0	0	0%	2	1	50%	46	39	85%	16	13	81%	
		Unknown	0	0	0%	1	1	100%	24	11	46%	7	3	43%	
		Hispanic	0	0	0%	0	0	0%	1	1	100%	1	1	100%	
	Hall	White	0	0	0%	0	0	0%	0	0	0%	1	1	100%	
		Unknown	0	0	0%	44	36	82%	318	242	76%	65	57	88%	

## District 9

179

Nebraska Juvenile Justice System Statistical Annual Report: 2015

# Part (b) Juveniles Prosecuted in Adult Criminal Court - Case Type

Nebraska Revised Statute 24-1007 (b) Juveniles prosecuted in adult criminal court for felonies, misdemeanors, and traffic offenses. The information shall include juveniles sentenced to terms in adult jails and prisons and juveniles placed on adult probation.

Juveniles Prosecuted in Adult Criminal Court tables consist of criminal and traffic cases in county court and criminal cases in district court that reached the point of sentencing in 2015. Cases with multiple charges are counted once per case and reported as the most severe offense. Cases for juveniles ages 13 and below must be filed and stay in juvenile court; however, judges have the authority to allow these cases in criminal court. Therefore, only juveniles ages 14 through 17 at the time of the offense appear in adult criminal court data, with rare exceptions.

		Juve	niles Pros	secuted in Adult by Case Type District		al Court				
			A	all Cases	Ti	raffic	Misde	emeanor	Fe	elony
District	Demographic	Cohort	#	% of Total*	#	% of Cohort	#	% of Cohort	#	% of Cohort
	Age Group	16	3	8%	0	0%	1	4%	2	13%
		17	37	93%	1	100%	23	96%	13	87%
	Gender	Female	6	15%	0	0%	5	21%	1	7%
D0		Male	34	85%	1	100%	19	79%	14	93%
D9		Black	3	8%	0	0%	3	13%	0	0%
	D /E(1 * )(	Hispanic	18	47%	1	100%	5	22%	12	86%
	Race/Ethnicity	White	17	45%	0	0%	15	65%	2	14%
	-	Unknown	2		0		1		1	
District 7	Total		40	100%	1	100%	24	100%	15	100%

\*Percent of total cases is calculated using the valid percent within the demographic (cases with unknown gender or unknown race/ethnicity are not included).

	Juveniles Prose	cuted in Adu	lt Criminal Co County	ourt by Case T	ype and Age Gi	coup
rict			All Cases	Traffic	Misdemeanor	Felony
District	County	Cohort	# Cases	# Cases	# Cases	# Cases
	D (% 1	16	2	0	1	1
D9	Buffalo	17	17	0	15	2
D9	Hall	16	1	0	0	1
	Hall	17	20	1	8	11

	Juveniles Prosecuted in Adult Criminal Court by Case Type and Gender County										
District			All Cases	Traffic	Misdemeanor	Felony					
Dist	County	Cohort	# Cases	# Cases	# Cases	# Cases					
	Buffalo	Female	2	0	2	0					
		Male	17	0	14	3					
D9		Female	4	0	3	1					
	Hall	Male	17	1	5	11					

	Juveniles Prosecuted in Adult Criminal Court by Case Type and Race/Ethnicity County										
rict			All Cases	Traffic	Misdemeanor	Felony					
District	County	Cohort	# Cases	# Cases	# Cases	# Cases					
	Buffalo	Black	2	0	2	0					
		Hispanic	1	0	1	0					
		White	14	0	12	2					
D9		Unknown	2	0	1	1					
		Black	1	0	1	0					
	Hall	Hispanic	17	1	4	12					
		White	3	0	3	0					

# Part (b) Juveniles Prosecuted in Adult Criminal Court - Sentence

Nebraska Revised Statute 24-1007 (b) Juveniles prosecuted in adult criminal court for felonies, misdemeanors, and traffic offenses. The information shall include juveniles sentenced to terms in adult jails and prisons and juveniles placed on adult probation.

Juveniles Prosecuted in Adult Criminal Court tables include criminal and traffic cases in county court and criminal cases in district court that reached the point of sentencing in 2015. If multiple sentencing types occur within a case (ex. probation/jail), all sentencing types are included.

		Juve	niles Pros	secuted in Adult by Sentence District	Crimin	al Court				
			A	ll Cases	Pro	bation		Jail	Р	rison
District	Demographic	Cohort	#	% of Total*	#	% of Cohort	#	% of Cohort	#	% of Cohort
	Age Group	16	3	6%	1	33%	0	0%	2	67%
		17	45	94%	29	64%	12	27%	4	9%
	Gender	Female	6	13%	6	100%	0	0%	0	0%
DO		Male	42	88%	24	57%	12	29%	6	14%
D9		Black	5	11%	3	60%	2	40%	0	0%
	D (D(1 ) )	Hispanic	20	43%	11	55%	4	20%	5	25%
	Race/Ethnicity	White	21	46%	15	71%	6	29%	0	0%
		Unknown	2		1	50%	0	0%	1	50%
District T	otal		48	100%	30	63%	12	25%	6	13%

\*Percent of total cases is calculated using the valid percent within demographic (cases with unknown gender or unknown race/ethnicity are not included).

	Juveniles Prosecuted in Adult Criminal Court by Sentence and Age Group County										
District	County	Cohort	All Cases	Probation	Jail	Prison					
District		Collort	# Cases	# Cases	# Cases	# Cases					
	Buffalo	16	2	1	0	1					
Da		17	23	16	7	0					
D9	TT 11	16	1	0	0	1					
	Hall	17	22	13	5	4					

Juveniles Prosecuted in Adult Criminal Court by Sentence and Gender County										
District	County	Cohort	All Cases	Probation	Jail	Prison				
District		Collort	# Cases	# Cases	# Cases	# Cases				
	Buffalo Hall	Female	2	2	0	0				
DO		Male	23	15	7	1				
D9 -		Female	4	4	0	0				
		Male	19	9	5	5				

#### Juveniles Prosecuted in Adult Criminal Court by Sentence and Race/Ethnicity County

District	Country	Cohort	All Cases	Probation	Jail	Prison
District	County	Conort	# Cases	# Cases	# Cases	# Cases
		Black	4	2	2	0
	Buffalo	Hispanic	1	1	0	0
	Bullaio	White	18	13	5	0
D9		Unknown	2	1	0	1
		Black	1	1	0	0
	Hall	Hispanic	19	10	4	5
		White	3	2	1	0

# Part (c) Motions to Transfer Courts and Transfers

Nebraska Revised Statute 24-1007 (c) The number of motions to transfer and the number of cases transferred to adult court from juvenile court and from adult criminal court to juvenile court.

The data for Motions to Transfer Cases and Cases Transferred consists of county court and district court adult criminal cases and county court and separate juvenile court juvenile cases within the same county. Motions to transfer cases and cases transferred that were entered in 2015 were included in the file. Cases may have been filed previously and transferred in 2015. There can be multiple motions to transfer a case and all are reported; transfers occur once per case.

	Motions to Transfer Courts and Transfers District										
D: / /	Domographic				Court to Court		Adult Court to Juvenile Court				
District	Demographic	Cohort	Motion to	o Transfer	Trans	ferred	Motion to	o Transfer	Trans	ferred	
			#	%	#	%	#	%	#	%	
	Age Group	14-15	0	0%	0	0%	1	4%	1	5%	
		16	7	64%	2	100%	2	9%	4	21%	
		17	4	36%	0	0%	20	87%	14	74%	
	Gender	Female	1	9%	1	50%	3	13%	2	11%	
D9	Gender	Male	10	91%	1	50%	20	87%	17	89%	
		Asian/P. I.	0	0%	0	0%	0	0%	1	6%	
	De ee/Etherieitre	Hispanic	0	0%	0	0%	12	60%	9	53%	
	Race/Ethnicity	White	4	100%	1	100%	8	40%	7	41%	
	-	Unknown	7		1		3		2		
District T	otal		11	100%	2	100%	23	100%	19	100%	

	Motions to Transfer Courts and Transfers by Gender County									
			Juvenile Court	to Adult Court	Adult Court to	Juvenile Court				
District	County	Cohort	Motion to Transfer	Transferred	Motion to Transfer	Transferred				
	Buffalo	Male	10	1	9	6				
Do		Female	0	0	1	1				
D9	TT-11	Male	0	0	11	11				
	Hall	Female	1	1	2	1				

	Mot	ions to Transfer (	Courts and Tra County	nsfers by Race/	Ethnicity	
		Cohort	Juvenile Court	to Adult Court	Adult Court to	Juvenile Court
District	County		Motion to Transfer	Transferred	Motion to Transfer	Transferred
	Buffalo	Hispanic	0	0	2	2
		White	4	1	5	3
		Unknown	6	0	3	2
D9		Asian/P. I.	0	0	0	1
	TT 11	Hispanic	0	0	10	7
	Hall	White	0	0	3	4
		Unknown	1	1	0	0

ourts and Ta County	ransfers by Age	e Group									
enile Court	to Adult Court	Adult Court to	Juvenile Court								
Action to TransferTransferredMotion to TransferTransferred											
0	0	1	1								
6	1	2	1								
4	0	7	5								
0	0	13	9								
1	1	0	3								

## Part (d) Probation - Case Count

Nebraska Revised Statute 24-1007 (d) Juveniles placed on juvenile probation, the number of juveniles on probation in out-of-home care, the number of juveniles completing probation, the number of motions to revoke probation and probation revocations, and the average length of time on probation.

Juvenile Probation Activity - <u>Cases</u> tables consist of juvenile probation cases in county court and separate juvenile court that had the following activities during the year: placed on probation, out-of-home placement, motions to revoke, probation revoked, or satisfactory release. Probation cases may have multiple motions to revoke probation and multiple probation revocations. Cases may have been ordered to probation in previous years. All probation types are included.

	Juvenile Probation Activity - Cases District												
Dis-	Demo-	Cohort	Placed on Probation			f-home ment		ons to oke		ation oked	Satisfactory Release		
trict	graphic	Conort	# of Cases	% of Total*	# of Cases	% of Total*	# of Cases	% of Total*	# of Cases	% of Total*	# of Cases	% of Total*	
		10 & under	5	1%	0	0%	2	1%	0	0%	2	1%	
		11-13	121	17%	8	17%	65	23%	6	6%	48	16%	
	Age Group	14-15	284	41%	18	39%	131	46%	47	49%	117	40%	
	Group	16	161	23%	16	35%	47	17%	22	23%	97	33%	
		17	121	17%	4	9%	37	13%	21	22%	28	10%	
		Female	169	25%	8	18%	56	20%	13	14%	84	29%	
D9	Gender	Male	511	75%	37	82%	219	80%	82	86%	201	71%	
		Unknown	12		1		7		1		7		
		Am. Indian	2	1%	0	0%	0	0%	0	0%	0	0%	
		Black	10	7%	1	4%	2	4%	0	0%	1	1%	
	Race/ Ethicity	Hispanic	37	24%	3	13%	7	15%	3	9%	15	22%	
	Luncity	White	103	68%	20	83%	39	81%	29	91%	52	76%	
	Unl		540		22		234		64		224		
	District	Total	692	100%	46	100%	282	100%	96	100%	292	100%	

\*Percent of total cases is calculated using the valid percent (cases with unknown gender or unknown race/ethnicity are not included).

		Juve	enile Probation by Age Cou		s		
District	County	Age Group	Placed on Probation	Out-of-home Placement	Motions to Revoke	Probation Revoked	Satisfactory Release
		10 & under	1	0	0	0	0
	Buffalo	11-13	16	3	11	0	10
		14-15	74	7	24	11	32
		16	44	12	6	19	18
DO		17	18	2	3	0	2
D9		10 & under	4	0	2	0	2
		11-13	105	5	54	6	38
	Hall	14-15	210	11	107	36	85
		16	117	4	41	3	79
		17	103	2	34	21	26

#### Nebraska Juvenile Justice System Statistical Annual Report: 2015

		Juve	enile Probation by Ge Cour		\$							
District	CountyGenderPlaced on ProbationOut-of-home PlacementMotions to RevokeProbationSatisfactory Release											
	Buffalo	Female	32	5	3	0	21					
		Male	121	19	41	30	41					
D9		Female	137	3	53	13	63					
	Hall	Male	390	18	178	52	160					
		7	1	7								

		Juve	nile Probation by Race/E Cour		S		
District	County	Gender	Placed on Probation	Out-of-home Placement	Motions to Revoke	Probation Revoked	Satisfactory Release
		Am. Indian	2	0	0	0	0
		Black	10	1	2	0	0
	Buffalo	Hispanic	35	3	4	2	13
		White	99	20	38	28	47
D9		Unknown	7	0	0	0	2
		Black	0	0	0	0	1
	TT-11	Hispanic	2	0	3	1	2
	Hall	White	4	0	1	1	5
		Unknown	533	22	234	64	222

## Part (d) Probation - Juvenile Count

Nebraska Revised Statute 24-1007 (d) Juveniles placed on juvenile probation, the number of juveniles on probation in out-of-home care, the number of juveniles completing probation, the number of motions to revoke probation and probation revocations, and the average length of time on probation.

The Juvenile Probation Activity - Youth data is provided from the Office of Probation's case management system, Nebraska Probation Application for Community Safety (NPACS). The table reports the number and percent of youth with various activity during the year. Youth are counted once in each category, regardless of the number of out-of-home placements, motions to revoke, or cases they may have in the court system. Age groups report age at the time of arrest, with the exception of the average length of probation, which reports age at the time of exit from probation.

					Juvenile		ion Activ istrict	rity - You	ıth					
District	Demo-	Cohort	Place Prob		Out-of Place		Motio Rev		Prob Revo			actory ease		e Length bation*
Dist	graphic	Conort	# of Youth	% of Total	# of Youth	% of Total	# of Youth	% of Total	# of Youth	% of Total	# of Youth	% of Total	# of Youth	Months
		10 & Under	2	1%	2	2%	0	0%	0	0%	1	1%	0	0
		11-13	52	17%	41	38%	32	25%	6	38%	32	16%	9	7
	Age	14-15	125	41%	49	45%	63	50%	9	56%	80	41%	35	10
	Group	16	73	24%	10	9%	21	17%	1	6%	64	33%	49	13
		17	48	16%	7	6%	11	9%	0	0%	16	8%	73	11
		18	2	1%	0	0%	0	0%	0	0%	1	1%	79	12
	Cardan	Female	91	30%	28	26%	35	28%	2	13%	66	34%	72	12
6	Gender	Male	211	70%	81	74%	92	72%	14	88%	128	66%	173	11
D9		Am. Indian	3	1%	3	3%	0	0%	0	0%	3	2%	4	19
		Asian/P. I.	2	1%	0	0%	0	0%	0	0%	3	2%	3	8
	Race	Black	16	5%	7	6%	3	2%	0	0%	11	6%	11	11
		White	158	52%	68	62%	74	58%	10	63%	110	57%	141	12
		Other	123	41%	31	28%	50	39%	6	38%	67	35%	86	10
	Tel i .: i	Hispanic Origin	133	44%	36	33%	55	43%	6	38%	67	35%	86	10
	Ethnicity	Non-His- panic	169	56%	73	67%	72	57%	10	63%	127	65%	159	12
		t Totals	302	100%	109	100%	127	100%	16	100%	194	100%	245	11

\*Probation is terminated at 19 years of age. The age group for 18 year olds average length of probation includes 18 and 19 year olds.

Youth Level of Service/Case Management Inventory (YLS/CMI) is an assessment tool used to determine the level of risk and appropriate placement for youth on probation. The following table shows the classification results of youth upon entry and exit from probation.

	Classification based on Youth Level of Service/ Case Management Inventory Level										
District Risk Category Initial Classification Final Classification											
District	Risk Category	#	%	Final Classif # 86 159 245	%						
DO	Juvenile Community-Based Intervention (high risk)	126	42%	86	35%						
D9	Juvenile Community-Based Resource (low risk)	176	58%	159	65%						
Total Youth		302	100%	245	100%						

\*No YLS/CMI assessment completed prior to termination of probation due to a brief probation term or successful completion of pre-adjudicated services.

As a part of the Interstate Compact on the Placement of Children (ICPC), Nebraska monitors youth from out of state. These are notated in county tables as "out of state."

	Juvenile Probation Activity - Youth by Age Group County											
District	County	Cohort	Placed on Probation	Out-of- home Placement	Motions to Revoke	Probation Revoked	Satisfacto- ry Release	Average l Proba				
н			# of Youth	# of Youth	# of Youth	# of Youth	# of Youth	# of Youth	Months			
		10 & Under	1	0	0	0	0	0	0			
		11-13	15	14	8	1	10	2	5			
	D (1	14-15	33	19	16	3	24	7	10			
	Buffalo	16	17	3	3	0	12	20	15			
		17	9	1	3	0	3	16	13			
		18	0	0	0	0	0	16	15			
		10 & under	1	2	0	0	1	0	0			
D9		11-13	37	27	24	5	22	7	7			
	TT 11	14-15	91	30	47	6	55	28	10			
	Hall	16	55	7	18	1	51	29	11			
		17	39	6	8	0	13	57	11			
		18	2	0	0	0	1	62	11			
		14-15	1	0	0	0	1	0	0			
	Out of State	16	1	0	0	0	1	0	0			
		18	0	0	0	0	0	1	4			

	Juvenile Probation Activity - Youth by Gender County											
District	County	Cohort	Placed on Probation	Out-of- home Placement	Motions to Revoke	Probation Revoked	Satisfacto- ry Release	Average l Proba				
П			# of Youth	# of Youth	# of Youth	# of Youth	# of Youth	# of Youth	Months			
	Buffalo	Female	20	7	8	1	17	17	13			
	Buffalo	Male	55	30	22	3	32	44	13			
D9	Hall	Female	71	21	27	1	49	55	11			
	Hall Male		154	51	70	11	94	128	11			
	Out of State	Male	2	0	0	0	2	1	4			

	Juvenile Probation Activity - Youth by Race County											
District	County	Cohort	Placed on Probation	Out-of- home Placement	Motions to Revoke	Probation Revoked	Satisfacto- ry Release	Average I Proba				
П			# of Youth	# of Youth	# of Youth	# of Youth	# of Youth	# of Youth	Months			
		Am. Indian	2	2	0	0	1	2	22			
	D (1	Black	4	3	1	0	1	1	12			
	Buffalo	White	64	28	28	3	40	51	13			
		Other	5	4	1	1	7	7	14			
		Am. Indian	1	1	0	0	2	2	17			
D9		Asian/P. I.	2	0	0	0	3	3	8			
	Hall	Black	12	4	2	0	10	10	11			
		White	93	40	46	7	69	90	12			
		Other	117	27	49	5	59	78	10			
		White	1	0	0	0	1	0	0			
	Out of State	Other	1	0	0	0	1	1	4			

# Part (e) Juveniles With Access to Counsel

Nebraska Revised Statute 24-1007 (e) juveniles with and without access to counsel in juvenile and adult court, both appointed and retained.

The Juveniles with Access to Counsel table displays the percent of juveniles represented by an attorney in criminal cases from county court and district court and juvenile cases from county court and separate juvenile court. Data includes new cases filed and cases transfered from one county to another during calendar year 2015. Cases filed in 2015 may not have reached the sentencing/adjudication stage of proceedings.

				Juveniles W	7ith Access District	to Counsel				
				Criminal C	ourt Cases		Juvenile Court Cases			
District	Demo- graphic	Cohort	Total Criminal Court Cases	# Without Counsel	# With Counsel	% With Counsel	Total Juvenile Court Cases	# Without Counsel	# With Counsel	% With Counsel
		10 & under	0	0	0	0%	8	6	2	25%
		11-13	0	0	0	0%	92	39	53	58%
	Age Group	14-15	12	10	2	17%	257	141	116	45%
		16	57	51	6	11%	189	99	90	48%
		17	135	74	61	45%	138	71	67	49%
	Gender	Female	33	28	5	15%	170	110	60	35%
		Male	167	103	64	38%	512	245	267	52%
D9		Unknown	4	4	0	0%	2	1	1	50%
		Am. Indian	1	1	0	0%	2	0	2	100%
		Asian/P. I.	2	1	1	50%	1	1	0	0%
		Black	5	2	3	60%	8	3	5	63%
	Race/ Ethnicity	Hispanic	87	50	37	43%	39	18	21	54%
		White	97	71	26	27%	75	25	50	67%
		Other	1	1	0	0%	0	0	0	0%
		Unknown	11	9	2	18%	559	309	250	45%
	District Tot	al	204	135	69	34%	684	356	328	48%

			Juveniles	With Acces	ss to Counse	el by Age Gi	roup				
					County						
				Criminal (	Court Cases		Juvenile Court Cases				
District	County	Cohort	Total Cases	# Without Counsel	# With Counsel	% With Counsel	Total Cases	# Without Counsel	# With Counsel	% With Counsel	
		10 & under	0	0	0	0%	1	1	0	0%	
	Buffalo	11-13	0	0	0	0%	14	2	12	86%	
		14-15	2	1	1	50%	72	30	42	58%	
			16	17	14	3	18%	50	15	35	70%
D9		17	45	27	18	40%	24	14	10	42%	
D9		10 & under	0	0	0	0%	7	5	2	29%	
		11-13	0	0	0	0%	78	37	41	53%	
	Hall	14-15	10	9	1	10%	185	111	74	40%	
		16	40	37	3	8%	139	84	55	40%	
		17	90	47	43	48%	114	57	57	50%	

			Juvenil		cess to Coun County	sel by Geno	ler					
				Criminal (	Court Cases			Juvenile Co	urt Cases			
District County Cohort Total #Without #With %With Total #Without #With %With												
Image: Columbular line       Cases       Counsel       Counsel       Cases       Counsel       Counsel												
	D	Female	7	5	2	29%	30	16	14	47%		
	Buffalo	Male	57	37	20	35%	131	46	85	65%		
D9		Female	26	23	3	12%	140	94	46	33%		
	Hall	Male	110	66	44	40%	381	199	182	48%		
	Unknown       4       0       0%       2       1       1       50%											

					County					
				Criminal (	Court Cases			Juvenile Co	urt Cases	
District	County	Cohort	Total Cases	# Without Counsel	# With Counsel	% With Counsel	Total Cases	# Without Counsel	# With Counsel	% W Cour
		Am. Indian	0	0	0	0%	2	0	2	100
		Black	2	0	2	100%	8	3	5	639
	D	Hispanic	13	6	7	54%	37	17	20	549
	Buffalo	White	43	32	11	26%	74	25	49	669
		Other	1	1	0	0%	0	0	0	0%
D9 -		Unknown	5	3	2	40%	40	17	23	589
D9		Am. Indian	1	1	0	0%	0	0	0	0%
		Asian/P. I.	2	1	1	50%	1	1	0	0%
	Hall	Black	3	2	1	33%	0	0	0	0%
	nall	Hispanic	74	44	30	41%	2	1	1	509
	_	White	54	39	15	28%	1	0	1	100
		Unknown	6	6	0	0%	519	292	227	449

Nebraska Juvenile Justice System Statistical Annual Report: 2015

# Part (a) Adjudication of Juvenile Petitions

#### Nebraska Revised Statute 24-1007 (a) Juveniles prosecuted in juvenile court under subdivision (1), (2), (3), or (4) of section 43-247, including the total number of filings and adjudications.

The Juvenile Petitions and Adjudications tables report the number of new juvenile cases and corresponding percent of adjudications by case type and demographic for cases filed in 2015. The data consists of both county court and separate juvenile court cases. Cases with multiple charges, pleas or findings are counted once per case. Supplemental petitions are not included in this data set. Cases filed in November or December of 2015 may not have reached the adjudication stage of proceedings.

			Numl	per of Juv	venile Ca	ases and Distri		ation by	Case Typ	e			
	Demo-	Tr	affic Offer	nse	Sta	atus Offer	ise	М	isdemean	or		Felony	
District	graphic	# Cases	# Admit	% Admit	# Cases	# Admit	% Admit	# Cases	# Admit	% Admit	# Cases	# Admit	% Admit
	10 & under	0	0	0%	1	1	100%	4	3	75%	0	0	0%
	11-13	0	0	0%	6	3	50%	22	19	86%	3	0	0%
	14-15	7	7	100%	2	2	100%	49	43	88%	3	3	100%
	16	9	9	100%	5	4	80%	47	33	70%	5	5	100%
	17	18	15	83%	5	4	80%	53	34	64%	1	1	100%
	Female	15	14	93%	8	5	63%	53	45	85%	3	3	100%
D10	Male	18	16	89%	9	8	89%	113	80	71%	9	6	67%
D10	Unknown	1	1	100%	2	1	50%	9	7	78%	0	0	0%
	Asian/P. I.	0	0	0%	0	0	0%	2	1	50%	0	0	0%
	Black	0	0	0%	0	0	0%	2	2	100%	0	0	0%
	Hispanic	4	3	75%	3	3	100%	18	15	83%	1	1	100%
-	White	27	25	93%	6	4	67%	111	85	77%	6	4	67%
	Other	0	0	0%	0	0	0%	1	0	0%	0	0	0%
	Unknown	3	3	100%	10	7	70%	41	29	71%	5	4	80%
Distr	rict Total	34	31	91%	19	14	74%	175	132	75%	12	9	75%

			Juven	ile Case	s and A	•	ion by C ounty	Case Typ	e and A	ge Grou	p			
ct			Tra	affic Offe	nse	Sta	tus Offei	nse	Mi	isdemear	nor		Felony	
District	County	Age Group	# Cases	# Admit	% Admit	# Cases	# Admit	% Admit	# Cases	# Admit	% Admit	# Cases	# Admit	% Admit
		10 & under	0	0	0%	1	1	100%	4	3	75%	0	0	0%
		11-13	0	0	0%	3	2	67%	14	13	93%	0	0	0%
	Adams	14-15	2	2	100%	2	2	100%	28	26	93%	3	3	100%
		16	7	7	100%	3	2	67%	34	24	71%	5	5	100%
		17	10	7	70%	4	3	75%	39	29	74%	0	0	0%
		11-13	0	0	0%	0	0	0%	1	1	100%	0	0	0%
	Class	14-15	4	4	100%	0	0	0%	4	4	100%	0	0	0%
	Clay	16	0	0	0%	0	0	0%	2	2	100%	0	0	0%
		17	4	4	100%	0	0	0%	2	1	50%	0	0	0%
		11-13	0	0	0%	2	1	50%	0	0	0%	0	0	0%
	Fillmore	16	2	2	100%	0	0	0%	2	1	50%	0	0	0%
		17	2	2	100%	0	0	0%	1	0	0%	0	0	0%
		11-13	0	0	0%	0	0	0%	3	2	67%	0	0	0%
D10	Franklin Harlan	14-15	0	0	0%	0	0	0%	2	1	50%	0	0	0%
		16	0	0	0%	0	0	0%	2	1	50%	0	0	0%
		17	1	1	100%	0	0	0%	0	0	0%	0	0	0%
		14-15	0	0	0%	0	0	0%	3	2	67%	0	0	0%
		16	0	0	0%	0	0	0%	2	2	100%	0	0	0%
		17	0	0	0%	0	0	0%	4	2	50%	0	0	0%
-		11-13	0	0	0%	0	0	0%	1	0	0%	0	0	0%
		14-15	0	0	0%	0	0	0%	5	4	80%	0	0	0%
	Kearney	16	0	0	0%	0	0	0%	2	2	100%	0	0	0%
		17	1	1	100%	0	0	0%	2	1	50%	0	0	0%
		14-15	1	1	100%	0	0	0%	0	0	0%	0	0	0%
	Nuckolls	16	0	0	0%	0	0	0%	3	1	33%	0	0	0%
		17	0	0	0%	0	0	0%	1	0	0%	0	0	0%
		11-13	0	0	0%	0	0	0%	2	2	100%	3	0	0%
	D1 1	14-15	0	0	0%	0	0	0%	6	5	83%	0	0	0%
	Phelps	16	0	0	0%	2	2	100%	0	0	0%	0	0	0%
		17	0	0	0%	0	0	0%	2	1	50%	1	1	100%
		11-13	0	0	0%	1	0	0%	1	1	100%	0	0	0%
	Webster	14-15	0	0	0%	0	0	0%	1	1	100%	0	0	0%
		17	0	0	0%	1	1	100%	2	0	0%	0	0	0%

						Ċ	ounty							
ict			Tra	affic Offer	nse	Sta	tus Offei	nse	Mi	isdemear	nor		Felony	
District	County	Gender	# Cases	# Admit	% Admit	# Cases	# Admit	% Admit	# Cases	# Admit	% Admit	# Cases	# Admit	% Admit
		Female	9	8	89%	6	3	50%	37	31	84%	3	3	100%
	Adams	Male	10	8	80%	6	6	100%	79	62	78%	5	5	100%
		Unknown	0	0	0%	1	1	100%	3	2	67%	0	0	0%
		Female	3	3	100%	0	0	0%	2	2	100%	0	0	0%
	Clay	Male	5	5	100%	0	0	0%	5	5	100%	0	0	0%
		Unknown	0	0	0%	0	0	0%	2	1	50%	0	0	0%
	Fillmore	Female	2	2	100%	1	1	100%	0	0	0%	0	0	0%
		Male	2	2	100%	1	0	0%	3	1	33%	0	0	0%
	Franklin	Female	1	1	100%	0	0	0%	3	3	100%	0	0	0%
	Franklin	Male	0	0	0%	0	0	0%	4	1	25%	0	0	0%
	Harlan	Female	0	0	0%	0	0	0%	3	3	100%	0	0	0%
D10		Male	0	0	0%	0	0	0%	6	3	50%	0	0	0%
		Female	0	0	0%	0	0	0%	1	1	100%	0	0	0%
	Kearney	Male	0	0	0%	0	0	0%	7	4	57%	0	0	0%
		Unknown	1	1	100%	0	0	0%	2	2	100%	0	0	0%
	Nuckolls	Female	0	0	0%	0	0	0%	2	1	50%	0	0	0%
	NUCKOIIS	Male	1	1	100%	0	0	0%	2	0	0%	0	0	0%
		Female	0	0	0%	0	0	0%	4	3	75%	0	0	0%
	Phelps	Male	0	0	0%	2	2	100%	4	3	75%	4	1	25%
		Unknown	0	0	0%	0	0	0%	2	2	100%	0	0	0%
		Female	0	0	0%	1	1	100%	1	1	100%	0	0	0%
	Webster	Male	0	0	0%	0	0	0%	3	1	33%	0	0	0%
		Unknown	0	0	0%	1	0	0%	0	0	0%	0	0	0%

# District 10

#### Juvenile Cases and Adjudication by Case Type and Gender

		-	Juvenile	e Cases a	ınd Adjı		n by Cas ounty	se Type a	and Rac	e/Ethnic	city			
til itility CountyCountyRaceTraffic Offer #CountyRace##						Sta	tus Offer	nse	M	isdemear	nor		Felony	
Distri	County	Race	# Cases	# Admit	% Admit	# Cases	# Admit	% Admit	# Cases	# Admit	% Admit	# Cases	# Admit	% Admit
		Asian/P. I.	0	0	0%	0	0	0%	1	1	100%	0	0	0%
		Black	0	0	0%	0	0	0%	1	1	100%	0	0	0%
	Adams	Hispanic	3	2	67%	3	3	100%	14	13	93%	1	1	100%
	Adams	White	14	12	86%	4	2	50%	73	59	81%	4	4	100%
		Other	0	0	0%	0	0	0%	1	0	0%	0	0	0%
		Unknown	2	2	100%	6	5	83%	29	21	72%	3	3	100%
		Hispanic	1	1	100%	0	0	0%	1	0	0%	0	0	0%
	Clay	White	7	7	100%	0	0	0%	6	6	100%	0	0	0%
		Unknown	0	0	0%	0	0	0%	2	2	100%	0	0	0%
	Fillmore	White	4	4	100%	0	0	0%	3	1	33%	0	0	0%
	Finnore	Unknown	0	0	0%	2	1	50%	0	0	0%	0	0	0%
	Franklin	White	0	0	0%	0	0	0%	4	3	75%	0	0	0%
	гіанкіш	Unknown	1	1	100%	0	0	0%	3	1	33%	0	0	0%
D10		Black	0	0	0%	0	0	0%	1	1	100%	0	0	0%
	Harlan	White	0	0	0%	0	0	0%	5	2	40%	0	0	0%
		Unknown	0	0	0%	0	0	0%	3	3	100%	0	0	0%
		Hispanic	0	0	0%	0	0	0%	1	1	100%	0	0	0%
	Kearney	White	1	1	100%	0	0	0%	8	6	75%	0	0	0%
		Unknown	0	0	0%	0	0	0%	1	0	0%	0	0	0%
	Nuckolls	White	1	1	100%	0	0	0%	3	0	0%	0	0	0%
	INUCKOIIS	Unknown	0	0	0%	0	0	0%	1	1	100%	0	0	0%
		Hispanic	0	0	0%	0	0	0%	2	1	50%	0	0	0%
	Phelps	White	0	0	0%	2	2	100%	6	6	100%	2	0	0%
		Unknown	0	0	0%	0	0	0%	2	1	50%	2	1	50%
		Asian/P. I.	0	0	0%	0	0	0%	1	0	0%	0	0	0%
	Webster	White	0	0	0%	0	0	0%	3	2	67%	0	0	0%
		Unknown	0	0	0%	2	1	50%	0	0	0%	0	0	0%

# Part (b) Juveniles Prosecuted in Adult Criminal Court - Case Type

Nebraska Revised Statute 24-1007 (b) Juveniles prosecuted in adult criminal court for felonies, misdemeanors, and traffic offenses. The information shall include juveniles sentenced to terms in adult jails and prisons and juveniles placed on adult probation.

Juveniles Prosecuted in Adult Criminal Court tables consist of criminal and traffic cases in county court and criminal cases in district court that reached the point of sentencing in 2015. Cases with multiple charges are counted once per case and reported as the most severe offense. Cases for juveniles ages 13 and below must be filed and stay in juvenile court; however, judges have the authority to allow these cases in criminal court. Therefore, only juveniles ages 14 through 17 at the time of the offense appear in adult criminal court data, with rare exceptions.

		Juve	niles Pros	secuted in Adult by Case Type District		al Court						
			A	ll Cases	Ti	raffic	Misde	emeanor	Fe	elony		
District	Demographic	Cohort	#	% of Total*	#	% of Cohort	#	% of Cohort	#	% of Cohort		
	Age Group       11-13       1       10%       0       0%       0       0%       1       17%											
Age Group       17       9       90%       0       0%       4       100%       5       83%												
		Female	1	11%	0	0%	1	33%	0	0%		
	Gender	Male	8	89%	0	0%	2	67%	6	100%		
D10		Unknown	1		0		1		0			
		Black	1	13%	0	0%	0	0%	1	20%		
	D /D(1 · · ·	Hispanic	2	25%	0	0%	1	33%	1	20%		
	Race/Ethnicity	White	5	63%	0	0%	2	67%	3	60%		
		Unknown	2		0		1		1			
District 7	Total		10	100%	0	100%	4	100%	6	100%		

\*Percent of total cases is calculated using the valid percent within the demographic (cases with unknown gender or unknown race/ethnicity are not included).

	Juveniles Prosecuted in Adult Criminal Court by Case Type and Age Group County												
rict	0		All Cases	Traffic	Misdemeanor	Felony							
District	County	Cohort	# Cases	# Cases	# Cases	# Cases							
	Adams	11-13	1	0	0	1							
	Adams	17	6	0	3	3							
D10	Clay	17	1	0	1	0							
	Fillmore	17	1	0	0	1							
	Webster	17	1	0	0	1							

	Juveniles P	Prosecuted in A	dult Criminal C. County	Court by Case T	ype and Gender	
rict		01.4	All Cases	Traffic	Misdemeanor	Felony
District	County	Cohort	# Cases	# Cases	# Cases	# Cases
	Adams	Female	1	0	1	0
	Adams	Male	6	0	2	4
D10	Clay	Unknown	1	0	1	0
	Fillmore	Male	1	0	0	1
	Webster	Male	1	0	0	1

	Juveniles Prose	ecuted in Adult	Criminal Cour County	t by Case Type	and Race/Ethnio	city
rict			All Cases	Traffic	Misdemeanor	Felony
District	County	Cohort	# Cases	# Cases	# Cases	# Cases
		Black	1	0	0	1
	Adams	Hispanic	2	0	1	1
D10		White	4	0	2	2
D10	Clay	Unknown	1	0	1	0
	Fillmore	White	1	0	0	1
	Webster	Unknown	1	0	0	1

# Part (b) Juveniles Prosecuted in Adult Criminal Court - Sentence

Nebraska Revised Statute 24-1007 (b) Juveniles prosecuted in adult criminal court for felonies, misdemeanors, and traffic offenses. The information shall include juveniles sentenced to terms in adult jails and prisons and juveniles placed on adult probation.

Juveniles Prosecuted in Adult Criminal Court tables include criminal and traffic cases in county court and criminal cases in district court that reached the point of sentencing in 2015. If multiple sentencing types occur within a case (ex. probation/jail), all sentencing types are included.

		Juve	niles Pros	secuted in Adult by Sentence District	Crimin	al Court						
			А	ll Cases	Pro	bation	•	Jail	Р	rison		
District	Demographic	Cohort	#	% of Total*	#	% of Cohort	#	% of Cohort	#	% of Cohort		
	Age Group       11-13       1       10%       0       0%       0       0%       1       100%											
Age Group       17       9       90%       4       44%       4       44%       1       11%												
		Female	1	11%	0	0%	1	100%	0	0%		
	Gender	Male	8	89%	3	38%	3	38%	2	25%		
D10		Unknown	1		1	100%	0	0%	0	0%		
		Black	1	13%	1	100%	0	0%	0	0%		
	D /E(1 · · ·	Hispanic	2	25%	0	0%	1	50%	1	50%		
	Race/Ethnicity	White	5	63%	2	40%	2	40%	1	20%		
		Unknown	2		1	50%	1	50%	0	0%		
District T	District Total       10       100%       4       40%       4       40%       2       20%											

\*Percent of total cases is calculated using the valid percent (cases with unknown gender or unknown race/ethnicity are not included).

	Juveniles Prose	cuted in Adu	lt Criminal Co County	ourt by Senten	ce and Age Gro	oup								
District	District County Cohort All Cases Probation Jail Prison													
District	# Cases # Cases # Cases # Cases													
Adams 11-13 1 0 0 1														
	Adams	17	6	3	2	1								
D10	Clay	17	1	1	0	0								
	Fillmore 17 1 0 1 0													
	Webster       17       1       0       1       0													

	Juveniles Pro	secuted in Ad	lult Criminal ( County	Court by Sente	nce and Gende	r
District	County	Cohort	All Cases	Probation	Jail	Prison
District	County	Conort	# Cases	# Cases	# Cases	# Cases
	Adams	Female	1	0	1	0
	Adams	Male	6	3	1	2
D10	Clay	Unknown	1	1	0	0
	Fillmore	Male	1	0	1	0
	Webster	Male	1	0	1	0

	Juveniles Prosecu	ited in Adult	Criminal Cou County	rt by Sentence	and Race/Ethr	nicity
District	County	Cohort	All Cases	Probation	Jail	Prison
District	County	Colloit	# Cases	# Cases	# Cases	# Cases
		Black	1	1	0	0
	Adams	Hispanic	2	0	1	1
D10		White	4	2	1	1
D10	Clay	Unknown	1	1	0	0
	Fillmore	White	1	0	1	0
	Webster	Unknown	1	0	1	0

# Part (c) Motions to Transfer Courts and Transfers

Nebraska Revised Statute 24-1007 (c) The number of motions to transfer and the number of cases transferred to adult court from juvenile court and from adult criminal court to juvenile court.

The data for Motions to Transfer Cases and Cases Transferred consists of county court and district court adult criminal cases and county court and separate juvenile court juvenile cases within the same county. Motions to transfer cases and cases transferred that were entered in 2015 were included in the file. Cases may have been filed previously and transferred in 2015. There can be multiple motions to transfer a case and all are reported; transfers occur once per case.

D

			Motion	ns to Transfe D	er Courts an Pistrict	nd Transfers				
DIAL				•	Court to Court				Court to e Court	
District	Demographic	Cohort	Motion to	o Transfer	Trans	ferred	Motion to	o Transfer	Trans	sferred
			#	%	#	%	#	%	#	%
		14-15	1	20%	0	0%	1	50%	7	13%
	Age Group	16	1	20%	0	0%	1	50%	16	30%
		17	3	60%	1	100%	0	0%	30	57%
		Female	1	20%	0	0%	1	50%	20	38%
DIA	Gender	Male	4	80%	1	100%	1	50%	32	62%
D10		Unknown	0		0		0		1	
		Asian/P. I.	0	0%	0	0%	0	0%	1	2%
	De es /Etherisites	Hispanic	0	0%	0	0%	0	0%	2	4%
	Race/Ethnicity	White	3	100%	0	0%	1	100%	44	94%
		Unknown	2		1		2		6	
District T	otal		5	100%	1	100%	3	100%	53	100%

A	ounty	Cohort	County Juvenile Court	to Adult Court		
A	ounty	Cohort		to Adult Court	Adult Court to	Juvenile Court
	County		Motion to Transfer	Transferred	Motion to Transfer	Transferred
		17	3	1	0	19
	dams	16	1	0	0	11
		14-15	1	0	0	4
Fil	Clay	14-15	0	0	1	1
F1	Fillmore	16	0	0	0	2
		17	0	0	1	2
	Franklin	17	0	0	0	1
D10 Fra		16	0	0	0	1
		14-15	0	0	0	2
Ke	earney	17	0	0	0	6
		16	0	0	0	1
	1 11	17	0	0	0	1
Nu	ıckolls	16	0	0	1	1
W	ebster	17	0	0	0	1

200

#### District 10

201

Nebraska Juvenile Justice System Statistical Annual Report: 2015

	Motions to Transfer Courts and Transfers by Gender County											
				to Adult Court	Adult Court to	Juvenile Court						
District	County	Cohort	Motion to Transfer	Transferred	Motion to Transfer	Transferred						
		Female	1	0	0	13						
	Adams	Male	4	1	0	20						
		Unknown	0	0	0	1						
	Clay	Female	0	0	1	1						
	Fillmore	Unknown	0	0	1	0						
D10		Female	0	0	0	2						
D10		Male	0	0	0	2						
	Franklin	Female	0	0	0	2						
	17	Male	0	0	0	7						
	Kearney	Female	0	0	0	2						
	Nuckolls	Male	0	0	1	2						
	Webster	Male	0	0	0	1						

	Mot	tions to Transfer	Courts and Tra County	nsfers by Race/	'Ethnicity	
			· ·	to Adult Court	Adult Court to	Juvenile Court
District	County	Cohort	Motion to Transfer	Transferred	Motion to Transfer	Transferred
		Hispanic	0	0	0	1
	Adams	White	3	0	0	31
		Unknown	2	1	0	2
	Clay	White	0	0	1	1
	Fillmore	White	0	0	0	4
		Unknown	0	0	1	0
- Dia	r. 11:	White	0	0	0	1
D10	Franklin	Unknown	0	0	0	1
		Hispanic	0	0	0	1
	Kearney	White	0	0	0	6
		Unknown	0	0	0	2
	NY 1 11	White	0	0	0	1
	Nuckolls	Unknown	0	0	1	1
	Webster	Asian/P. I.	0	0	0	1

# Part (d) Probation - Cases

revoke probation and probation revocations, and the average length of time on probation.

Juvenile Probation Activity - <u>Cases</u> tables consist of juvenile probation cases in county court and separate juvenile court that had the following activities during the year: placed on probation, out-of-home placement, motions to revoke, probation revoked, or satisfactory release. Probation cases may have multiple motions to revoke probation and multiple probation revocations. Cases may have been ordered to probation in previous years. All probation types are included.

	Juvenile Probation Activity - Cases District											
Dis-	Demo-	Cohort		Placed on Probation		Out-of-home Placement		Motions to Revoke		ation oked	Satisfactory Release	
trict	graphic	Collort	# of Cases	% of Total*	# of Cases	% of Total*	# of Cases	% of Total*	# of Cases	% of Total*	# of Cases	% of Total*
		10 & under	1	1%	1	3%	0	0%	0	0%	0	0%
		11-13	26	16%	11	31%	38	15%	25	14%	7	12%
	Age Group	14-15	45	28%	13	36%	58	23%	26	14%	18	30%
		16	54	34%	4	11%	81	32%	59	33%	22	37%
		17	34	21%	7	19%	74	29%	70	39%	13	22%
		Female	55	38%	13	37%	57	24%	35	20%	17	30%
D10	Gender	Male	90	62%	22	63%	182	76%	140	80%	39	70%
		Unknown	15		1		12		5		4	
		Asian/P. I.	1	1%	0	0%	0	0%	0	0%	1	2%
		Black	16	12%	11	33%	28	12%	25	15%	1	2%
	Race/ Ethicity	Hispanic	14	10%	0	0%	24	10%	16	9%	4	7%
		White	105	77%	22	67%	179	77%	131	76%	49	89%
		Unknown	24		3		20		8		5	
	District	Total	160	100%	36	100%	251	100%	180	100%	60	100%

\*Percent of total cases is calculated using the valid percent (cases with unknown gender or unknown race/ethnicity are not included).

### District 10

## Nebraska Revised Statute 24-1007 (d) Juveniles placed on juvenile probation, the number of juveniles on probation in out-of-home care, the number of juveniles completing probation, the number of motions to

		Juve	enile Probation by Age Cou		S		
District	County	Age Group	Placed on Probation	Out-of-home Placement	Motions to Revoke	Probation Revoked	Satisfactory Release
		10 & under	1	1	0	0	0
		11-13	18	11	35	25	0
	Adams	14-15	35	12	54	23	6
		16	38	4	77	58	12
		17	22	7	63	64	8
		11-13	2	0	0	0	0
	Clay	14-15	1	0	0	0	2
		16	2	0	0	0	1
		11-13	1	0	0	0	3
	<b>D</b> '11	14-15	0	0	1	0	1
	Fillmore	16	1	0	1	1	1
		17	0	0	0	0	1
	<b>D</b> 11:	14-15	3	1	1	0	0
	Franklin	16	1	1 0 0	0	0	0
	Harlan	11-13	0	0	1	0	0
D10		16	4	0	0	0	2
D10		17	2	0	0	0	1
		11-13	0	0	0	0	1
	17	14-15	2	0	0	0	3
	Kearney	16	2	0	0	0	3
		17	6	0	10	6	2
		11-13	1	0	0	0	1
	Nuckolls	14-15	0	0	0	0	2
		16	1	0	0	0	0
		11-13	3	0	2	0	2
	Dh clui	14-15	2	0	0	3	3
	Phelps	16	3	0	0	0	1
		17	3	0	1	0	1
		11-13	1	0	0	0	0
	JAZ-L (	14-15	2	0	2	0	1
	Webster	16	2	0	3	0	2
		17	1	0	0	0	0

	Juvenile Probation Activity - Cases by Gender County											
District	County	Gender	Placed on Probation	Out-of-home Placement	Motions to Revoke	Probation Revoked	Satisfactory Release					
		Female	41	13	56	32	5					
	Adams	Male	61	21	167	137	19					
		Unknown	12	1	6	1	2					
		Female	2	0	0	0	0					
	Clay	Male	2	0	0	0	3					
		Unknown	1	0	0	0	0					
		Female	1	0	0	0	3					
	Fillmore	Male	1	0	2	0	3					
		Unknown	0	0	0	1	0					
	Franklin	Female	3	0	1	0	0					
		Male	1	1	0	0	0					
D10	Harlan	Female	5	0	0	0	1					
	Harlan	Male	1	0	1	0	2					
		Female	0	0	0	0	3					
	Kearney	Male	10	0	6	3	6					
		Unknown	0	0	4	3	0					
	Nuckolls	Female	1	0	0	0	2					
	INUCKOIIS	Unknown	1	0	0	0	1					
	Dh alaa	Female	1	0	0	3	1					
	Phelps	Male	10	0	3	0	6					
		Female	1	0	0	0	2					
	Webster	Male	4	0	3	0	0					
		Unknown	1	0	2	0	1					

	Juvenile Probation Activity - Cases by Race/Ethnicity County Placed on Out-of-home Motions to Probation Satisfactory											
District	County	Gender	Placed on Probation	Placed on Out-of-home Motions to Probation Satisfact			Satisfactory Release					
		Asian/P. I.	1	0	0	0	1					
		Black	15	11	28	25	0					
	Adams	Hispanic	11	0	20	13	2					
		White	72	21	169	131	21					
		Unknown	15	3	12	1	2					
		Hispanic	0	0	0	0	1					
	Clay	White	3	0	0	0	2					
		Unknown	2	0	0	0	0					
	Fillmore	White	1	0	1	0	5					
		Unknown	1	0	1	1	1					
-	Franklin	White	4	1	1	0	0					
D10	TT 1	Black	1	0	0	0	1					
	Harlan	White	5	0	1	0	2					
		Hispanic	3	0	4	3	0					
	Kearney	White	7	0	2	0	9					
		Unknown	0	0	4	3	0					
-	NT 1 11	White	0	0	0	0	2					
	Nuckolls	Unknown	2	0	0	0	1					
		Hispanic	0	0	0	0	1					
	Phelps	White	8	0	2	0	6					
		Unknown	3	0	1	3	0					
-	<b>TAT 1</b>	White	5	0	3	0	2					
	Webster	Unknown	1	0	2	0	1					

# Part (d) Probation - Youth

Nebraska Revised Statute 24-1007 (d) Juveniles placed on juvenile probation, the number of juveniles on probation in out-of-home care, the number of juveniles completing probation, the number of motions to revoke probation and probation revocations, and the average length of time on probation.

The Juvenile Probation Activity - <u>Youth</u> data is provided from the Office of Probation's case management system, Nebraska Probation Application for Community Safety (NPACS). The table reports the number and percent of youth with various activity during the year. Youth are counted once in each category, regardless of the number of out-of-home placements, motions to revoke, or cases they may have in the court system. Age groups report age at the time of arrest, with the exception of the average length of probation, which reports age at the time of exit from probation.

					Juvenil	e Probati Di	on Activ strict	rity - You	ıth					
District	Demo-	Cohort	Place Prob			Out-of-home Placement		ons to oke	Probation Revoked		Satisfactory Release		Average Length of Probation*	
Dist	graphic	Conort	# of Youth	% of Total	# of Youth	% of Total	# of Youth	% of Total	# of Youth	% of Total	# of Youth	% of Total	# of Youth	Months
		10 & under	1	1%	2	3%	0	0%	0	0%	0	0%	0	0
		11-13	7	9%	15	23%	10	22%	0	0%	3	6%	0	0
	Age	14-15	22	29%	24	37%	20	43%	1	20%	14	29%	6	13
	Group	16	26	34%	15	23%	11	24%	1	20%	23	47%	13	12
		17	19	25%	9	14%	5	11%	3	60%	9	18%	18	11
		18	1	1%	0	0%	0	0%	0	0%	0	0%	47	14
	Gender	Female	22	29%	20	31%	13	28%	1	20%	13	27%	19	14
0	Gender	Male	54	71%	45	69%	33	72%	4	80%	36	73%	65	13
D10		Am. Indian	2	3%	3	5%	0	0%	0	0%	0	0%	0	0
		Asian/P. I.	0	0%	0	0%	0	0%	0	0%	1	2%	1	18
	Race	Black	6	8%	5	8%	4	9%	0	0%	1	2%	4	14
		White	64	84%	50	77%	33	72%	5	100%	45	92%	73	13
		Other	4	5%	7	11%	9	20%	0	0%	2	4%	6	14
	Ethnicity	Hispanic Origin	9	12%	11	17%	10	22%	1	20%	2	4%	9	13
	Lumenty	Non-His- panic	67	88%	54	83%	36	78%	4	80%	47	96%	75	13
	Distric	t Totals	76	100%	65	100%	46	100%	5	100%	49	100%	84	13

\*Probation is terminated at 19 years of age. The age group for 18 year olds average length of probation includes 18 and 19 year olds.

Youth Level of Service/Case Management Inventory (YLS/CMI) is an assessment tool used to determine the level of risk and appropriate placement for youth on probation. The following table shows the classification results of youth upon entry and exit from probation.

	Classification based on Youth L Case Management Invent		rice/			
District	Diale Catagory	Initial Cla	ssification	Final Classification		
District	Risk Category	#	%	#	%	
	Juvenile Community-Based Intervention (high risk)	41	54%	40	48%	
D10	Juvenile Community-Based Resource (low risk)	34	45%	44	52%	
	Other*	1	1%		0%	
Total Youth		76	100%	84	100%	

\*No YLS/CMI assessment completed prior to termination of probation due to a brief probation term or successful completion of pre-adjudicated services.

As a part of the Interstate Compact on the Placement of Children (ICPC), Nebraska monitors youth from out of state. These are notated in county tables as "out of state."

Juvenile Probation Activity - Youth by Age Group County												
District	County	Cohort	Placed on Probation	Out-of- home Placement	Motions to Revoke	Probation Revoked	Satisfacto- ry Release					
Ι			# of Youth	# of Youth	# of Youth	# of Youth	# of Youth	# of Youth	Months			
		10 & under	1	1	0	0	0	0	0			
		11-13	4	13	7	0	0	0	0			
	. 1	14-15	16	16	16	1	6	3	11			
	Adams	16	18	11	10	1	17	6	14			
		17	15	8	4	3	4	7	12			
		18	0	0	0	0	0	39	14			
		10 & under	0	1	0	0	0	0	0			
[0		14-15	1	2	1	0	0	0	0			
D10	Franklin	16	2	4	1	0	1	0	0			
		17	0	0	0	0	0	1	7			
		18	0	0	0	0	0	1	0   0     0   0     0   0     11   14     12   14     12   14     0   0     0   0     0   0     0   0     0   0     0   0     0   0     0   0     0   0     0   0     13   0     0   0     12   10			
		11-13	1	1	2	0	0	0	0			
		14-15	0	0	0	0	1	0	0			
	Harlan	16	1	0	0	0	1	2	12			
		17	1	1	0	0	1	1	10			
		18	0	0	0	0	0	1	12			

Nebraska Juvenile Justice System Statistical Annual Report: 2015

#### Juvenile Probation Activity - Youth by Age Group County

	County												
District	County	Cohort	Placed on Probation	Out-of- home Placement	Motions to Revoke	Probation Revoked	Satisfacto- ry Release	Average Length of Probation*					
Ι			# of Youth	# of Youth	# of Youth	# of Youth	# of Youth	# of Youth	Months				
		11-13	0	0	0	0	1	0	0				
		14-15	2	1	1	0	3	1	23				
	Kearney	16	2	0	0	0	3	3	12				
		17	1	0	1	0	2	4	9				
		18	0	0	0	0	0	4	15				
q	Out of State	17	0	0	0	0	0	1	10				
D10 Continued		11-13	2	1	1	0	2	0	0				
Conti		14-15	1	2	1	0	3	2	11				
10 C	Phelps	16	2	0	0	0	0	2	9				
D		17	1	0	0	0	2	3	10				
		18	1	0	0	0	0	0	0				
		14-15	2	3	1	0	1	0	0				
	X47.1 /	16	1	0	0	0	1	0	0				
	Webster	17	1	0	0	0	0	1	19				
		18	0	0	0	0	0	2	8				

County												
District	County	Cohort	Placed on Probation	Out-of- home Placement	Motions to Revoke	Probation Revoked	Satisfacto- ry Release	Average Length of Probation*				
			# of Youth	# of Youth	# of Youth	# of Youth	# of Youth	# of Youth	Months			
	A. J	Female	19	14	9	1	8	13	13			
	Adams	Male	35	35	28	4	19	42	14			
	Franklin	Female	2	3	2	0	0	0	0			
	FTallKill	Male	1	4	0	0	1	2	10			
	Harlan	Female	1	1	0	0	0	0	0			
		Male	2	1	2	0	3	4	11			
D10	V	Female	0	1	1	0	2	4	13			
	Kearney	Male	5	0	1	0	7	8	13			
	Out of State	Male	0	0	0	0	0	1	10			
	Dl l	Female	0	1	1	0	1	1	15			
	Phelps	Male	7	2	1	0	6	6	9			
	Wahatar	Female	0	0	0	0	2	1	19			
	Webster	Male	4	3	1	0	0	2	8			

## District 10

#### Juvenile Probation Activity - Youth by Gender

#### County

Nebraska Juvenile Justice System Statistical Annual Report: 2015

Juvenile Probation Activity - Youth by Race County													
District	County	Cohort	Placed on Probation	Out-of- home Placement	Motions to Revoke	Probation Revoked	Satisfacto- ry Release	Average I Proba					
			# of Youth	# of Youth	# of Youth	# of Youth	# of Youth	# of Youth	Months				
		Am. Indian	2	3	0	0	0	0	0				
		Asian/P. I.	0	0	0	0	1	1	18				
	Adams	Black	6	5	4	0	$\begin{array}{c ccccccccccccccccccccccccccccccccccc$	4	14				
		White	42	35	25	5							
		Other	4	6	8	0	1	5	16				
D10	Franklin	White	3	7	2	0	1	2	10				
D	Harlan	White	3	2	2	0	3	4	11				
	Kearney	White	5	1	2	0	9	12	13				
	Out of State	White	0	0	0	0	0	1	10				
	D1 1	White	7	2	1	0	6	6	10				
	Phelps	Other	0	1	1	0	1	1	6				
	Webster	White	4	3	1	0	2	3	11				

	Juvenile Probation Activity - Youth by Ethnicity County													
District	County	Cohort	Placed on Probation	Out-of- home Placement	Motions to Revoke	Probation Revoked	Satisfactory Release	Average L Probat	0					
Ц			# of Youth	# of Youth	# of Youth	# of Youth	# of Youth	# of Youth	Months					
	Adams	Hispanic Origin	9	10	9	1	1	7	14					
	Adams	Non-Hispanic	45	39	28	4	26	48	14					
	Franklin	Non-Hispanic	3	7	2	0	1	2	10					
	Harlan	Non-Hispanic	3	2	2	0	3	4	11					
D10	Kearney	Non-Hispanic	5	1	2	0	9	12	13					
	Out of State	Hispanic Origin	0	0	0	0	0	1	10					
	Dhalma	Hispanic Origin	0	1	1	0	1	1	6					
	Phelps	Non-Hispanic	7	2	1	0	6	6	10					
	Webster	Non-Hispanic	4	3	1	0	2	3	11					

# Part (e) Juveniles With Access to Counsel

court, both appointed and retained.

The Juveniles with Access to Counsel table displays the percent of juveniles represented by an attorney in criminal cases from county court and district court and juvenile cases from county court and separate juvenile court. Data includes new cases filed and cases transfered from one county to another during calendar year 2015. Cases filed in 2015 may not have reached the sentencing/adjudication stage of proceedings.

Juveniles With Access to Counsel District												
				Criminal C	Court Cases			Juvenile C	ourt Cases			
District	Demo- graphic	Cohort	Total Criminal Court Cases	# Without Counsel	# With Counsel	% With Counsel	Total Juvenile Court Cases	# Without Counsel	# With Counsel	% With Counsel		
		10 & under	0	0	0	0%	7	2	5	71%		
		11-13	2	0	2	100%	44	26	18	41%		
	Age Group	14-15	4	2	2	50%	91	59	32	35%		
		16	16	13	3	19%	100	63	37	37%		
		17	48	27	21	44%	119	86	33	28%		
		Female	18	14	4	22%	108	78	30	28%		
D10	Gender	Male	48	26	22	46%	238	148	90	38%		
		Unknown	4	2	2	50%	15	10	5	33%		
		Asian/P. I.	1	0	1	100%	2	1	1	50%		
		Black	1	0	1	100%	10	4	6	60%		
	Race/	Hispanic	6	2	4	67%	31	26	5	16%		
	Ethnicity	White	47	34	13	28%	242	162	80	33%		
		Other	0	0	0	0%	1	0	1	100%		
		Unknown	15	6	9	60%	75	43	32	43%		
	District Tot	al	70	42	28	40%	361	236	125	35%		

#### Nebraska Revised Statute 24-1007 (e) juveniles with and without access to counsel in juvenile and adult

				Di	strict 1	0				
			Juvenile	s With Acces			oup			
					Court Cases			Juvenile Co	urt Cases	
District	County	Cohort	Total Cases	# Without Counsel	# With Counsel	% With Counsel	Total Cases	# Without Counsel	# With Counsel	
		10 & under	0	0	0	0%	6	2	4	67%
		11-13	2	0	2	100%	24	13	11	46%
	Adams	14-15	2	2	0	0%	53	33	20	38%
		16	9	8	1	11%	66	38	28	42%
		17	25	17	8	32%	77	62	15	19%
		11-13	0	0	0	0%	2	2	0	0%
		14-15	0	0	0	0%	12	10	nselCounselCounsel24 $67\%$ 311 $46\%$ 320 $38\%$ 828 $42\%$ 215 $19\%$ 20 $0\%$ 20 $0\%$ 21 $5\%$ 50 $0\%$ 50 $0\%$ 61 $50\%$ 50 $0\%$ 61 $33\%$ 62132 $40\%$ 21 $33\%$ 40 $0\%$ 50 $0\%$ 61 $25\%$ 72 $50\%$ 63 $33\%$ 62 $50\%$ 72 $25\%$ 63 $33\%$ 62 $0\%$ 63 $33\%$ 72 $25\%$ 72 $25\%$ 72 $25\%$ 72 $25\%$ 72 $25\%$ 72 $25\%$ 72 $25\%$ 72 $25\%$ 72 $25\%$ 72 $25\%$ 72 $25\%$ 72 $25\%$ 91 $100\%$ 92 $0\%$ 92 $100\%$	17%
	Clay	16	0	0	0	0%	4	3		25%
	17 1 0	0	1	100%	6	6	0	0%		
		11-13	0	0	0	0%	2	1	1	50%
	Fillmore	16	0	0	0	0%	5	5	0	0%
		17	2	1	1	50%	3	2	1	33%
		11-13	0	0	0	0%	4	4	0	0 0%
		14-15	0	0	0	0%	5	3	2	40%
	Franklin	16	0	0	0	0%	3	2	1	% With Counsel         67%         46%         38%         42%         19%         25%         0%         50%         0%         33%         0%         33%         0%         33%         0%         33%         0%         100%         33%         0%         33%         0%         33%         0%         33%         0%         33%         0%         33%         0%         33%         0%         33%         0%         33%         0%         33%         0%         33%         0%         33%         0%         33%         0%         33%         0%         33%         0%         33%         0%
		17	0	0	0	0%	2	2	0	
	Harlan	14-15	0	0	0	0%	4	2	2	50%
		16	0	0	0	0%	4	3	1	25%
D10		17	0	0	0	0%	4	2	2	50%
		11-13	0	0	0	0%	1	0	1	100%
		14-15	2	0	2	100%	6	4	2	33%
	Kearney	16	2	2	0	0%	2	2	0	0%
		17	8	6	2	25%	9	6	3	33%
		11-13	0	0	0	0%	1	1	0	0%
		14-15	0	0	0	0%	1	1	0	0%
	Nuckolls	16	1	0	1	100%	5	3	2	40%
		17	1	1	0	0%	3	3	0	0%
-		11-13	0	0	0	0%	8	3	5	63%
		14-15	0	0	0	0%	8	6	2	25%
	Phelps	16	4	3	1	25%	9	7	2	22%
		17	3	2	1	33%	10	2	8	80%
		10 & under	0	0	0	0%	1	0	1	100%
		11-13	0	0	0	0%	2	2	0	0%
	Webster	14-15	0	0	0	0%	2	0	2	100%
		16	0	0	0	0%	2	0	2	100%
		17	8	0	8	100%	5	1		80%

							-			
			Juvenil	es With Acc	ess to Cour County	isel by Geno	ler			
					Court Cases			Juvenile Co	urt Cases	
District	County	Cohort	Total Cases	# Without Counsel	# With Counsel	% With Counsel	Total Cases	# Without Counsel	# With Counsel	% With Counsel
		Female	11	10	1	9%	70	48	22	31%
	Adams	Male	26	16	10	38%	153	97	56	37%
		Unknown	1	1	0	0%	3	3	0	0%
	Clay	Female	0	0	0	0%	6	6	0	0%
		Male	0	0	0	0%	16	13	3	19%
		Unknown	1	0	1	100%	2	2	0	0%
	Fillmore	Female	0	0	0	0%	3	3	0	0%
		Male	2	1	1	50%	7	5	2	29%
	Franklin	Female	0	0	0	0%	7	5	2	29%
		Male	0	0	0	0%	7	6	1	14%
	TT 1	Female	0	0	0	0%	4	3	1	25%
D10	Harlan	Male	0	0	0	0%	8	4	4	50%
		Female	4	2	2	50%	5	3	2	40%
	Kearney	Male	8	6	2	25%	9	7	2	22%
		Unknown	0	0	0	0%	4	2	2	50%
	NT 1 11	Female	0	0	0	0%	5	5	0	0%
	Nuckolls	Male	2	1	1	50%	5	3	2	40%
		Female	3	2	1	33%	5	3	2	40%
	Phelps	Male	3	2	1	33%	28	13	15	54%
		Unknown	1	1	0	0%	2	2	0	0%
		Female	0	0	0	0%	3	2	1	33%
	Webster	Male	7	0	7	100%	5	0	5	100%
		Unknown	1	0	1	100%	4	1	3	75%

212

Nebraska Juvenile Justice System Statistical Annual Report: 2015

			Juveniles V		to Counsel County	by Race/Etl	nnicity			
				Criminal (	Court Cases		Juvenile Co	urt Cases		
District	County	Cohort	Total Cases	# Without Counsel	# With Counsel	% With Counsel	Total Cases	# Without Counsel	# With Counsel	% With Counsel
		Asian/P. I.	0	0	0	0%	1	1	0	0%
		Black	1	0	1	100%	9	3	6	67%
	A 1	Hispanic	5	1	4	80%	25	22	3	12%
	Adams	White	28	23	5	18%	142	95	47	33%
		Other	0	0	0	0%	1	0	1	100%
		Unknown	4	3	1	25%	48	27	21	44%
-		Hispanic	0	0	0	0%	2	2	0	0%
	Clay	White	0	0	0	0%	18	16	2	11%
		Unknown	1	0	1	100%	4	3	1	25%
-	Fillmore	White	0	0	0	0%	8	7	1	13%
	Fillmore	Unknown	2	1	1	50%	2	1	1	50%
-	Franklin	White	0	0	0	0%	10	8	2	20%
		Unknown	0	0	0	0%	4	3	1	25%
D10		Black	0	0	0	0%	1	1	0	0%
	Harlan	White	0	0	0	0%	8	4	4	50%
		Unknown	0	0	0	0%	3	2	1	33%
-		Hispanic	1	1	0	0%	1	1	0	0%
	Kearney	White	9	7	2	22%	15	10	5	33%
		Unknown	2	0	2	100%	2	1	1	50%
-	NT 1 11	White	1	1	0	0%	9	7	2	22%
	Nuckolls	Unknown	1	0	1	100%	1	1	0	0%
		Hispanic	0	0	0	0%	3	1	2	67%
	Phelps	White	3	3	0	0%	24	14	10	42%
		Unknown	4	2	2	50%	8	3	5	63%
		Asian/P. I.	1	0	1	100%	1	0	1	100%
	Webster	White	6	0	6	100%	8	1	7	88%
		Unknown	1	0	1	100%	3	2	1	33%

# Part (a) Adjudication of Juvenile Petitions

#### Nebraska Revised Statute 24-1007 (a) Juveniles prosecuted in juvenile court under subdivision (1), (2), (3), or (4) of section 43-247, including the total number of filings and adjudications.

The Juvenile Petitions and Adjudications tables report the number of new juvenile cases and corresponding percent of adjudications by case type and demographic for cases filed in 2015. The data consists of both county court and separate juvenile court cases. Cases with multiple charges, pleas or findings are counted once per case. Supplemental petitions are not included in this data set. Cases filed in November or December of 2015 may not have reached the adjudication stage of proceedings.

			Numl	oer of Juv	venile Ca	ases and Distri	Adjudica .ct	ation by	Case Typ	e			
	Demo-	Traffic Offense			Status Offense			Misdemeanor			Felony		
District	graphic	# Cases	# Admit	% Admit	# Cases	# Admit	% Admit	# Cases	# Admit	% Admit	# Cases	# Admit	% Admit
	10 & under	0	0	0%	2	1	50%	3	2	67%	0	0	0%
	11-13	0	0	0%	17	12	71%	44	34	77%	4	2	50%
	14-15	3	2	67%	18	11	61%	139	111	80%	18	12	67%
	16	0	0	0%	18	10	56%	99	80	81%	7	5	71%
	17	0	0	0%	8	6	75%	91	75	82%	9	8	89%
	Female	2	1	50%	27	20	74%	109	91	83%	6	4	67%
D11	Male	1	1	100%	32	18	56%	257	204	79%	28	19	68%
	Unknown	0	0	0%	4	2	50%	10	7	70%	4	4	100%
	Am. Indian	0	0	0%	0	0	0%	1	1	100%	2	1	50%
	Black	0	0	0%	4	2	50%	6	5	83%	0	0	0%
	Hispanic	1	0	0%	7	5	71%	28	22	79%	4	4	100%
	White	2	2	100%	48	31	65%	167	117	70%	21	15	71%
	Unknown	0	0	0%	4	2	50%	174	157	90%	11	7	64%
Distr	rict Total	3	2	67%	63	40	63%	376	302	80%	38	27	71%

			Juven	ile Case	s and A		ion by C ounty	Case Typ	e and A	ge Grou	ıp			
ict		1 ~	Tra	affic Offe	nse	Sta	atus Offer	nse	M	isdemear	nor		Felony	
District	County	Age Group	# Cases	# Admit	% Admit	# Cases	# Admit	% Admit	# Cases	# Admit	% Admit	# Cases	# Admit	% Admit
	Chase	14-15	1	0	0%	0	0	0%	4	3	75%	1	1	100%
	Chase	16	0	0	0%	0	0	0%	4	2	50%	0	0	0%
		10 & under	0	0	0%	0	0	0%	2	2	100%	0	0	0%
	D	11-13	0	0	0%	1	1	100%	23	23	100%	0	0	0%
	Dawson	14-15	0	0	0%	1	1	100%	55	50	91%	5	3	60%
		16	0	0	0%	0	0	0%	39	37	95%	3	2	67%
		17	0	0	0%	0	0	0%	57	52	91%	2	2	100%
	Dundy	17	0	0	0%	0	0	0%	0	0	0%	2	2	100%
		14-15	0	0	0%	0	0	0%	2	1	50%	0	0	0%
	Frontier	16	0	0	0%	0	0	0%	2	2	100%	0	0	0%
		11-13	0	0	0%	0	0	0%	3	3	100%	0	0	0%
		14-15	0	0	0%	1	1	100%	5	4	80%	0	0	0%
	Furnas	16	0	0	0%	0	0	0%	1	0	0%	0	0	0%
		17	0	0	0%	1	1	100%	2	2	100%	0	0	0%
	Gosper	14-15	0	0	0%	0	0	0%	3	2	67%	0	0	0%
	Hayes	11-13	0	0	0%	1	0	0%	0	0	0%	0	0	0%
	Hitchcock	14-15	0	0	0%	1	0	0%	0	0	0%	0	0	0%
D11	Hitchcock	11-13	0	0	0%	0	0	0%	3	1	33%	0	0	0%
	77.1.1	14-15	0	0	0%	0	0	0%	6	5	83%	3	2	67%
	Keith	16	0	0	0%	0	0	0%	3	3	100%	0	0	0%
		17	0	0	0%	0	0	0%	1	1	100%	1	1	100%
		10 & under	0	0	0%	1	1	100%	0	0	0%	0	0	0%
	T· 1	11-13	0	0	0%	12	8	67%	8	4	50%	4	2	50%
	Lincoln	14-15	2	2	100%	14	8	57%	44	31	70%	8	5	63%
		16	0	0	0%	12	5	42%	36	27	75%	4	3	75%
		17	0	0	0%	4	3	75%	16	11	69%	2	1	50%
	McPherson	17	0	0	0%	0	0	0%	1	0	0%	0	0	0%
	Deuleine	14-15	0	0	0%	0	0	0%	1	1	100%	0	0	0%
	Perkins	17	0	0	0%	1	0	0%	4	2	50%	0	0	0%
		10 & under	0	0	0%	1	0	0%	1	0	0%	0	0	0%
	Red	11-13	0	0	0%	3	3	100%	7	3	43%	0	0	0%
	Willow	14-15	0	0	0%	1	1	100%	19	14	74%	1	1	100%
		16	0	0	0%	6	5	83%	14	9	64%	0	0	0%
		17	0	0	0%	2	2	100%	10	7	70%	2	2	100%

			Juv	enile Ca	ises and		cation by	v Case T	ype and	Gender				
t			Tra	affic Offe	nse		itus Offei	ıse	Mi	isdemean	or		Felony	
District	County	Gender	# Cases	# Admit	% Admit									
	Chase	Female	1	0	0%	0	0	0%	1	1	100%	0	0	0%
		Male	0	0	0%	0	0	0%	7	4	57%	1	1	100%
	Dawson	Female	0	0	0%	0	0	0%	49	46	94%	2	1	50%
		Male	0	0	0%	1	1	100%	120	111	93%	6	4	67%
		Unknown	0	0	0%	1	1	100%	7	7	100%	2	2	100%
	Dundy	Unknown	0	0	0%	0	0	0%	0	0	0%	2	2	100%
	Frontier	Male	0	0	0%	0	0	0%	4	3	75%	0	0	0%
	Furnas	Female	0	0	0%	2	2	100%	3	2	67%	0	0	0%
		Male	0	0	0%	0	0	0%	8	7	88%	0	0	0%
	Gosper	Female	0	0	0%	0	0	0%	2	2	100%	0	0	0%
		Male	0	0	0%	0	0	0%	1	0	0%	0	0	0%
	Hayes	Unknown	0	0	0%	1	0	0%	0	0	0%	0	0	0%
D11	Hitch- cock	Male	0	0	0%	1	0	0%	0	0	0%	0	0	0%
	Keith	Female	0	0	0%	0	0	0%	6	4	67%	0	0	0%
		Male	0	0	0%	0	0	0%	7	6	86%	4	3	75%
	Lincoln	Female	1	1	100%	19	12	63%	27	22	81%	3	2	67%
		Male	1	1	100%	22	12	55%	77	51	66%	15	9	60%
		Unknown	0	0	0%	2	1	50%	0	0	0%	0	0	0%
	McPher- son	Unknown	0	0	0%	0	0	0%	1	0	0%	0	0	0%
-	Perkins	Female	0	0	0%	0	0	0%	2	2	100%	0	0	0%
-		Male	0	0	0%	1	0	0%	3	1	33%	0	0	0%
-	Red Willow	Female	0	0	0%	6	6	100%	19	12	63%	1	1	100%
		Male	0	0	0%	7	5	71%	30	21	70%	2	2	100%
		Unknown	0	0	0%	0	0	0%	2	0	0%	0	0	0%

Nebraska Juvenile Justice System Statistical Annual Report: 2015

# District 11

## ad Adjudication by Casa Type and Condo

			Juvenile	e Cases a	ınd Adjı		n by Cas ounty	e Type a	and Rac	e/Ethnio	city			
t			Tra	affic Offe	nse		atus Offei	ıse	M	sdemear	nor		Felony	
District	County	Race	# Cases	# Admit	% Admit	# Cases	# Admit	% Admit	# Cases	# Admit	% Admit	# Cases	# Admit	% Admit
	Chase	Hispanic	1	0	0%	0	0	0%	6	4	67%	1	1	100%
	Cliase	White	0	0	0%	0	0	0%	2	1	50%	0	0	0%
		Hispanic	0	0	0%	0	0	0%	7	7	100%	1	1	100%
	Dawson	White	0	0	0%	0	0	0%	2	2	100%	0	0	0%
		Unknown	0	0	0%	2	2	100%	167	155	93%	9	6	67%
	Dundu	Hispanic	0	0	0%	0	0	0%	0	0	0%	1	1	100%
	Dundy	White	0	0	0%	0	0	0%	0	0	0%	1	1	100%
	Frontier	White	0	0	0%	0	0	0%	3	3	100%	0	0	0%
	FIOIItiei	Unknown	0	0	0%	0	0	0%	1	0	0%	0	0	0%
	Furnas	Hispanic	0	0	0%	0	0	0%	2	2	100%	0	0	0%
	ruinas	White	0	0	0%	2	2	100%	9	7	78%	0	0	0%
	Gosper	Hispanic	0	0	0%	0	0	0%	1	0	0%	0	0	0%
	Gosper	White	0	0	0%	0	0	0%	2	2	100%	0	0	0%
	Hayes	Unknown	0	0	0%	1	0	0%	0	0	0%	0	0	0%
	Hitchcock	Unknown	0	0	0%	1	0	0%	0	0	0%	0	0	0%
D11		Hispanic	0	0	0%	0	0	0%	1	1	100%	0	0	0%
	Keith	White	0	0	0%	0	0	0%	11	9	82%	3	2	67%
		Unknown	0	0	0%	0	0	0%	1	0	0%	1	1	100%
		Am. Indian	0	0	0%	0	0	0%	1	1	100%	2	1	50%
	<b>T</b> . 1	Black	0	0	0%	3	2	67%	5	4	80%	0	0	0%
	Lincoln	Hispanic	0	0	0%	7	5	71%	9	7	78%	1	1	100%
		White	2	2	100%	33	18	55%	89	61	69%	14	9	64%
		Unknown	0	0	0%	0	0	0%	0	0	0%	1	0	0%
	McPherson	Unknown	0	0	0%	0	0	0%	1	0	0%	0	0	0%
	Perkins	White	0	0	0%	1	0	0%	4	2	50%	0	0	0%
	Perkins	Unknown	0	0	0%	0	0	0%	1	1	100%	0	0	0%
		Black	0	0	0%	1	0	0%	1	1	100%	0	0	0%
	Red	Hispanic	0	0	0%	0	0	0%	2	1	50%	0	0	0%
	Willow	White	0	0	0%	12	11	92%	45	30	67%	3	3	100%
		Unknown	0	0	0%	0	0	0%	3	1	33%	0	0	0%

## Part (b) Juveniles Prosecuted in Adult Criminal Court - Case Type

Nebraska Revised Statute 24-1007 (b) Juveniles prosecuted in adult criminal court for felonies, misdemeanors, and traffic offenses. The information shall include juveniles sentenced to terms in adult jails and prisons and juveniles placed on adult probation.

Juveniles Prosecuted in Adult Criminal Court tables consist of criminal and traffic cases in county court and criminal cases in district court that reached the point of sentencing in 2015. Cases with multiple charges are counted once per case and reported as the most severe offense. Cases for juveniles ages 13 and below must be filed and stay in juvenile court; however, judges have the authority to allow these cases in criminal court. Therefore, only juveniles ages 14 through 17 at the time of the offense appear in adult criminal court data, with rare exceptions.

		Juve	niles Pros	secuted in Adult by Case Type District		al Court							
			A	All Cases	T	raffic	Misde	emeanor	F	elony			
District	Demographic	Cohort	#	% of Total*	#	% of Cohort	#	% of Cohort	#	% of Cohort			
	<u>14-15 6 30% 3 60% 2 22% 1 17%</u>												
	Age Group	16	1	5%	1	20%	0	0%	0	0%			
		17	13	65%	1	20%	7	78%	5	83%			
	Condon	Female	4	20%	1	20%	2	22%	1	17%			
D11	Gender	Male	16	80%	4	80%	7	78%	5	83%			
		Black	1	6%	0	0%	0	0%	1	17%			
	D /D(1 · · ·	Hispanic	3	19%	2	40%	0	0%	1	17%			
	Race/Ethnicity	White	12	75%	3	60%	5	100%	4	67%			
		Unknown	4		0		4		0				
District 7	Total		20	100%	5	100%	9	100%	6	100%			

\*Percent of total cases is calculated using the valid percent within the demographic (cases with unknown gender or unknown race/ethnicity are not included).

	Juveniles Prosecuted in Adult Criminal Court by Case Type and Age Group County											
rict			All Cases	Traffic	Misdemeanor	Felony						
District	County	Cohort	# Cases	# Cases	# Cases	# Cases						
	Chase	17	2	0	2	0						
		14-15	5	3	2	0						
	Dawson	16	1	1	0	0						
D11		17	2	1	0	1						
	Furnas	17	1	0	1	0						
	Lincoln	14-15	1	0	0	1						
	Lincoln	17	8	0	4	4						

	Juveniles P	rosecuted in A	dult Criminal C. County	Court by Case T	ype and Gender	
rict			All Cases	Traffic	Misdemeanor	Felony
District	County	Cohort	# Cases	# Cases	# Cases	# Cases
	Chase	Male	2	0	2	0
	Duran	Female	2	1	1	0
DII	Dawson	Male	6	4	1	1
D11	Furnas	Female	1	0	1	0
	Lincoln	Female	1	0	0	1
	Lincoln	Male	8	0	4	4

	Juveniles Prose	ecuted in Adult	Criminal Cour County	t by Case Type	and Race/Ethnic	city
rict			All Cases	Traffic	Misdemeanor	Felony
District	County	Cohort	# Cases	# Cases	# Cases	# Cases
	Chase	White	1	0	1	0
	Chase	Unknown	1	0	1	0
		Hispanic	3	2	0	1
D11	Dawson	White	3	3	0	0
D11		Unknown	2	0	2	0
	Furnas	Unknown	1	0	1	0
	T in solu	Black	1	0	0	1
	Lincoln	White	8	0	4	4

Nebraska Revised Statute 24-1007 (b) Juveniles prosecuted in adult criminal court for felonies, misdemeanors, and traffic offenses. The information shall include juveniles sentenced to terms in adult jails and prisons and juveniles placed on adult probation.

Juveniles Prosecuted in Adult Criminal Court tables include criminal and traffic cases in county court and criminal cases in district court that reached the point of sentencing in 2015. If multiple sentencing types occur within a case (ex. probation/jail), all sentencing types are included.

		Juve	niles Pros	ecuted in Adult by Sentence District	Crimin	al Court				
			A	ll Cases	Pro	bation	-	lail	Р	rison
District	Demographic	Cohort	#	% of Total*	#	% of Cohort	#	% of Cohort	#	% of Cohort
		14-15	6	29%	5	83%	1	17%	0	0%
	Age Group	16	1	5%	1	100%	0	0%	0	0%
		17	14	67%	8	57%	6	43%	0	0%
	Carlan	Female	4	19%	3	75%	1	25%	0	0%
D11	Gender	Male	17	81%	11	65%	6	35%	0	0%
		Black	1	6%	0	0%	1	100%	0	0%
	D /E(1 : :(	Hispanic	4	24%	3	75%	1	25%	0	0%
	Race/Ethnicity	White	12	71%	7	58%	5	42%	0	0%
		Unknown	4		4	100%	0	0%	0	0%
District 7	Total		21	100%	14	67%	7	33%	0	0%

\*Percent of total cases is calculated using the valid percent within demographic (cases with unknown gender or unknown race/ethnicity are not included).

# Part (b) Juveniles Prosecuted in Adult Criminal Court - Sentence

	Juveniles Prose	cuted in Adu	lt Criminal Co County	ourt by Senten	ce and Age Gro	oup
District	County	Cohort	All Cases	Probation	Jail	Prison
District	County	Colloit	# Cases	# Cases	# Cases	# Cases
	Chase	17	2	2	0	0
		14-15	5	5	0	0
	Dawson	16	1	1	0	0
D11		17	3	2	1	0
	Furnas	17	1	1	0	0
	Lincoln	14-15	1	0	1	0
	Lincoln	17	8	3	5	0

	Juveniles Pro	secuted in Ad	ult Criminal C County	Court by Sente	nce and Gende	r
District	County	Cohort	All Cases	Probation	Jail	Prison
District	County	Colloit	# Cases	# Cases	# Cases	# Cases
	Chase	Male	2	2	0	0
	Dawson	Female	2	2	0	0
D11	Dawson	Male	7	6	1	0
	Furnas	Female	1	1	0	0
	Lincoln	Female	1	0	1	0
	Lincoln	Male	8	3	5	0

	Juveniles Prosect	uted in Adult	Criminal Cou County	rt by Sentence	and Race/Ethr	nicity
District	County	Cohort	All Cases	Probation	Jail	Prison
District	County	Conort	# Cases	# Cases	# Cases	# Cases
	Chase	White	1	1	0	0
	Chase	Unknown	1	1	0	0
		Hispanic	4	3	1	0
D11	Dawson	White	3	3	0	0
DII		Unknown	2	2	0	0
	Furnas	Unknown	1	1	0	0
	T in sala	Black	1	0	1	0
	Lincoln	White	8	3	5	0

# Part (c) Motions to Transfer Courts and Transfers

The data for Motions to Transfer Cases and Cases Transferred consists of county court and district court adult criminal cases and county court and separate juvenile court juvenile cases within the same county. Motions to transfer cases and cases transferred that were entered in 2015 were included in the file. Cases may have been filed previously and transferred in 2015. There can be multiple motions to transfer a case and all are reported; transfers occur once per case.

			Motior	ns to Transfe D	er Courts ar istrict	nd Transfers						
D: / . /			Juvenile Court to Adult Court				Adult Court to Juvenile Court					
District	Demographic	Cohort	Motion to	o Transfer	Trans	ferred	Motion to	o Transfer	Trans	ferred		
			#	%	#	%	#	%	#	%		
		11-13	0	0%	0	0%	1	5%	5	12%		
Age Group       14-15       0       0%       0       0%       2       9%       6       14%												
	Age Group	16	0	0%	0	0%	5	23%	12	28%		
		17       1       100%       1       100%       14       64%       20	20	47%								
		Female	1	100%	1	100%	3	15%	12	30%		
DU	Gender	Male	0	0%	0	0%	17	85%	28	70%		
D11		Unknown	0		0		2		3			
		Am. Indian	1	100%	1	100%	0	0%	0	0%		
		Black	0	0%	0	0%	0	0%	1	3%		
	Race/Ethnicity	Hispanic	0	0%	0	0%	2	11%	8	22%		
		White	0	0%	0	0%	17	89%	28	76%		
		Unknown	0		0		3		6			
District T	otal		1	100%	1	100%	22	100%	43	100%		

## Motions to Transfer Courts and Transfers by Age Group County

		1	County			
			Juvenile Court	to Adult Court	Adult Court to	Juvenile Court
District	County	Cohort	Motion to Transfer	Transferred	Motion to Transfer	Transferred
		11-13	0	0	0	4
	Damag	14-15	0	0	0	4
	Dawson	16	0	0	0	2
_		17	0	0	1	2
	Frontier	16	0	0	1	1
	Furnas	17	0	0	1	2
D11	Hayes	11-13	0	0	1	1
	Keith	17	0	0	0	1
		17	1	1	9	12
	Lincoln	14-15	0	0	2	2
		16	0	0	4	9
	Perkins	17	0	0	1	1
	Red Willow	17	0	0	2	2
			223			

## District 11

Nebraska Revised Statute 24-1007 (c) The number of motions to transfer and the number of cases transferred to adult court from juvenile court and from adult criminal court to juvenile court.

223

	Motions to Transfer Courts and Transfers by Gender County									
			•	to Adult Court	Adult Court to	Juvenile Court				
District	County	Cohort	Motion to Transfer	Transferred	Motion to Transfer	Transferred				
		Female	0	0	0	2				
	Dawson	Male	0	0	1	9				
		Unknown	own 0 0		0	1				
-	Frontier	Male	0	0	1	1				
	Furnas	Female	0	0	1	2				
DII	Hayes	Unknown	0	0	1	1				
D11	Keith	Male	0	0	0	1				
		Male	0	0	12	14				
	Lincoln	Unknown	0	0	1	1				
		Female	1	1	2	8				
	Perkins	Male	0	0	1	1				
	Red Willow	ed Willow Male		0	2	2				

	Motions to Transfer Courts and Transfers by Race/Ethnicity									
			County		[					
			Juvenile Court	to Adult Court	Adult Court to	Juvenile Court				
District	County	Cohort	Motion to Transfer	Transferred	t Adult Court to Ju	Transferred				
		Black	0	0	0	1				
	Decement	Hispanic	0	0	1	6				
	Dawson	White	0	0	0	1				
		Unknown	0	0	0	4				
	Frontier	White	0	0	1	1				
	Furnas	White	0	0	1	2				
DII	Hayes	Unknown	0	0	1	1				
D11	Keith	White	0	0	0	1				
		Am. Indian	1	1	0	0				
	т. 1	Hispanic	0	0	1	2				
	Lincoln	White	0	0	12	20				
		Unknown	0	0	2	1				
	Perkins	White	0	0	1	1				
	Red Willow	White	0	0	2	2				

Nebraska Juvenile Justice System Statistical Annual Report: 2015

## Part (d) Probation - Cases

Nebraska Revised Statute 24-1007 (d) Juveniles placed on juvenile probation, the number of juveniles on probation in out-of-home care, the number of juveniles completing probation, the number of motions to revoke probation and probation revocations, and the average length of time on probation.

Juvenile Probation Activity - Cases tables consist of juvenile probation cases in county court and separate juvenile court that had the following activities during the year: placed on probation, out-of-home placement, motions to revoke, probation revoked, or satisfactory release. Probation cases may have multiple motions to revoke probation and multiple probation revocations. Cases may have been ordered to probation in previous years. All probation types are included.

				Ju	venile Prol	Dation Act District	ivity - Case	es				
Dis-	Demo-	Cohort		ed on ation		f-home ment		ons to voke		ation oked		actory ease
trict	graphic	Collort	# of Cases	% of Total*	# of Cases	% of Total*	# of Cases	% of Total*	# of Cases	% of Total*	# of Cases	% of Total*
		10 & under	3	1%	0	0%	3	1%	0	0%	3	1%
		11-13	74	14%	5	18%	29	11%	3	9%	49	18%
	Age Group	14-15	210	41%	16	57%	137	50%	10	29%	97	36%
	Group	16	129	25%	3	11%	56	21%	5	S       Total*       Cases       Tender         0%       3       1         9%       49       1         29%       97       3         14%       79       3         49%       38       1         37%       92       3         63%       169       6         0%       0       1	30%	
		17	97	19%	4	14%	48	18%	17	49%	38	14%
		Female	144	29%	9	32%	78	29%	13	37%	92	35%
	Gender	Male	354	71%	19	68%	189	71%	22	63%	169	65%
D11		Unknown	15		0		6		0		5	
		Am. Indian	2	1%	0	0%	0	0%	0	0%	0	0%
		Black	6	2%	0	0%	2	1%	0	0%	7	4%
	Race/	Hispanic	58	19%	2	8%	37	23%	3	11%	28	16%
	Ethicity	White	233	78%	23	92%	120	75%	24	89%	135	79%
		Other	0	0%	0	0%	0	0%	0	0%	1	1%
		Unknown	214		3		114		8		95	
	District	Total	513	100%	28	100%	273	100%	35	100%	266	100%

\*Percent of total cases is calculated using the valid percent (cases with unknown gender or unknown race/ethnicity are not included).

	Juvenile Probation Activity - Cases by Age Group County									
District	CountyAge GroupPlaced on ProbationOut-of-home PlacementMotions to RevokeProbationSatisfactory Release									
	Chase	11-13	0	0	0	0	1			
		14-15	4	0	0	0	2			
		16	2	0	0	0	0			
	Dawson	10 & under	1	0	0	0	0			
D11		11-13	31	1	14	0	19			
		14-15	97	2	68	0	37			
		16	51	0	21	3	25			
		17	55	0	26	7	24			
	Dundy	17	2	0	0	0	0			

225

	Juvenile Probation Activity - Cases by Age Group County									
District	County	Age Group	Placed on Probation	Out-of-home Placement	Motions to Revoke	Probation Revoked	Satisfactory Release			
		14-15	3	0	1	0	0			
		16	2	0	0	Revoked       Release         0       0         0       1         0       1         0       1         0       1         0       1         0       1         0       1         0       1         0       1         0       2         0       2         0       1         0       1         0       1         0       1         0       1         0       1         0       1         0       3         0       2         0       1         0       2         0       1         10       1         10       1         0       1         0       1         0       1         0       1         0       1         0       1         0       1         0       1         0	1			
		10 & under	0	0	0	0	1			
	Frontier	11-13	5	1	2	Revoked       Release         0       0         0       1         0       1         0       1         0       1         0       1         0       1         0       1         0       1         0       1         0       2         0       2         0       1         0       1         0       2         0       1         0       1         0       1         0       1         0       3         0       3         0       2         0       1         0       2         0       1         10       3         10       3         10       1         0       1         0       1         0       1         0       1         0       1         0       1         0	1			
		14-15	4	0	9		1			
		16	0	0	2	0	2			
		17	3	0	1	0	2			
		14-15	1	0	0	0	1			
	Gosper	16	1	0	1	0	2			
		17	1	0	1	0	1			
		14-15	1	1	2	0	0			
-	Hitchcock	16	1	0	0	0	0			
		10 & under	0	0	0	0	1			
		11-13	under       0         13       1         15       8         6       3	0	0	0	3			
	Keith	14-15	8	2	11	0	8			
		16	3	0	2	0	2			
		17	2	0	1	0	2			
D11 Cont.		10 & under	1	0	1	0	1			
Cont.		11-13	27	1	8	2	15			
	Lincoln	14-15	74	8	39	0       1         0       0         0       0         0       1         0       3         0       8         0       2         0       1         2       15         10       31         2       36         10       7         0       1				
		16	54	2	21	2	36			
		17	23	1	16	10	7			
	Logan	11-13	0	0	0	0	1			
		11-13	0	0	0	0	1			
	McPherson	14-15	0	0	0	0	2			
		14-15	2	0	1	0	2			
	Perkins	16	1	0	0	0	0			
		17	1	0	0	0       1         0       2         0       2         0       2         0       0	1			
-		10 & under	1	0	2	0	0			
		11-13	10	2	5	1	8			
	Red Willow	14-15	16	3	6	0	12			
		16	14	1	9	0202010201000000010303030202012151031236107010202010101010101012012010010010010010010010010010010010	10			
		17	10	3	3	0	1			
	т	14-15	0	0	0	0	1			
	Thomas	16	0	0	0	0	1			

	Juvenile Probation Activity - Cases by Gender County									
District	County	Gender	Placed on Probation	Out-of-home Placement	Motions to Revoke	Probation Revoked	Satisfactory Release			
	Chase	Female	1	0	0	0	0			
	Chase	Male	5	0	0	0	3			
		Female	55	0	29	0	31			
	Dawson	Male	168	3	96	10	71			
		Unknown	12	0	4	0	3			
	Dundy	Unknown	2	0	0	0	0			
	Frontier	Male	5	0	1	0	1			
	Furnas	Female	4	0	3	0	5			
	Fullias	Male	8	1	11	0	2			
	Common	Female	1	0	0	0	2			
	Gosper	Male	2	0	2	0	2			
	Hitchcock	Female	1	1	2	0	0			
D11	писисоск	Male	1	0	0	0	0			
DII	Keith	Female	3	0	8	0	8			
	Kelth	Male	11	2	6	0	8			
		Female	56	5	25	12	29			
	Lincoln	Male	122	7	60	12	61			
		Unknown	1	0	0	0	0			
	Logan	Unknown	0	0	0	0	1			
	McPherson	Male	0	0	0	0	3			
	Perkins	Female	2	0	1	0	0			
	PEIKIIIS	Male	2	0	0	0	3			
		Female	21	3	10	1	15			
	Red Willow	Male	30	6	13	0	15			
		Unknown	0	0	2	0	1			
	Thomas	Female	0	0	0	0	2			

	Juvenile Probation Activity - Cases by Race/Ethnicity										
	County										
District	County	CountyGenderPlaced on ProbationOut-of-home PlacementMotions to RevokeProbationSatisfactory 									
	Chase	Hispanic	5	0	0	0	1				
	Chase	White	1	0	0	0	2				
D11		Black	0	0		1					
DII	Dawson	Hispanic	21	0	14	2	9				
	Dawson	White	8	1	RevokeRevokedRelease001002001						
		Unknown	206	2	108	8	91				

# District 11

227

		Juve	by Race/I		S		
District	County	Gender	Placed on Probation	Out-of-home Placement	Motions to Revoke	Probation Revoked	Satisfactory Release
	Dundy	Unknown	2	0	0	0	0
-	Frontier	White	5	0	1	0	1
-	P	Hispanic	2	0	0	0	0
	Furnas	White	10	1	14	0	7
-	6	Hispanic	GenderProbationIJnknown2IUhite5IHispanic2IWhite10IHispanic2IWhite1IWhite1IWhite1IWhite1IBlack0IUhite12IUhite12IIspanic26IUhite26IBlack0IBlack0IUhite144IUhite0IJnknown2IJnknown2IUhite0IUhite0IJnknown3IJnknown3IJnknown3IBlack0IJnknown3IJnknown3IJnknown3IJnknown3IJnknown3IJnknown3IJnknown3IJnknown3IJnknown3IJnknown3IJnknown3IJnknown3IJnknown3IJnknown3IJnknown3IJnknown3IJnknown3IJnknown3IJnknown3<	0	2	0	3
	Gosper	White	1	0	0	0	1
-	Hitchcock	White	2	1	2	0	0
		Black	0	0	1	0	0
_	17 11	Hispanic	1	0	0	0	Revoked       Release         0       0         0       1         0       0         0       7         0       3         0       1         0       0         0       0         0       3         0       0         0       0         0       0
	Keith	White	12	2	13	0	16
		Unknown	1	0	0	0	1       0     0       0     0       0     0       0     0       0     16       0     0       0     0       0     0       0     0       0     0       0     0       0     3       1     10       3     75       0     1
		Am. Indian	2	0	0	0	0
		Black	5	0	1	0	3
D11 Cont.		Hispanic	26	2	20	1	10
Contr	Lincoln	White	144	9	63	23	75
		Other	0	0	0	0	1
		Unknown	2	1	1	0	1
-	Logan	Unknown	0	0	0	0	1
-		Black	0	0	0	0	2
	McPherson	White	0	0	0	0	7       3       1       0       0       0       16       0       16       0       13       10       75       1       1       1       1       1       1       1       1       1       1       1       1       1       1       2       1       3       0       1       3       0       1       3       0       1       3       0       1       5       23       2        1
-	D 1:	White	3	0	1	0	3
	Perkins	Unknown	1	0	0	0	0
-		Black	1	0	0	0	1
	D 1	Hispanic	1	0	1	0	0     0       0     7       0     3       0     1       0     0       0     0       0     0       0     0       0     0       0     0       0     0       0     0       0     0       0     16       0     0       0     3       1     10       3     75       0     1       0     1       0     1       0     3       0     1       0     1       0     1       0     3       0     1       0     5       1     23       0     2
	Red Willow	White	47	9	19	1	23
		Unknown	2	0	5	0	2
_	Thomas	White	0	0	0	0	2

## Part (d) Probation - Youth

Nebraska Revised Statute 24-1007 (d) Juveniles placed on juvenile probation, the number of juveniles on probation in out-of-home care, the number of juveniles completing probation, the number of motions to revoke probation and probation revocations, and the average length of time on probation.

The Juvenile Probation Activity - <u>Youth</u> data is provided from the Office of Probation's case management system, Nebraska Probation Application for Community Safety (NPACS). The table reports the number and percent of youth with various activity during the year. Youth are counted once in each category, regardless of the number of out-of-home placements, motions to revoke, or cases they may have in the court system. Age groups report age at the time of arrest, with the exception of the average length of probation, which reports age at the time of exit from probation.

	Juvenile Probation Activity - Youth District													
District	Demo-		Place Prob		Out-of Place	-home		ons to roke	Prob Revo			actory ease		e Length bation*
Dist	graphic	Cohort	# of Youth	% of Total	# of Youth	% of Total	# of Youth	% of Total	# of Youth	% of Total	# of Youth	% of Total	# of Youth	Months
		10 & under	2	1%	7	7%	1	1%	0	0%	3	1%	1	4
		11-13	45	15%	35	35%	22	19%	1	17%	46	19%	22	8
	Age	14-15	118	39%	45	45%	58	49%	4	67%	90	37%	71	9
	Group	16	78	26%	9	9%	19	16%	0	0%	69	28%	75	8
		17	61	20%	3	3%	17	14%	1	17%	36	15%	81	10
		18	0	0%	0	0%	1	1%	0	0%	0	0%	65	11
	Gender	Female	106	35%	34	34%	40	34%	4	67%	88	36%	111	9
	Gender	Male	198	65%	65	66%	78	66%	2	33%	156	64%	204	10
D11		Am. Indian	1	0%	3	3%	1	1%	0	0%	2	1%	2	8
		Asian/P. I.	1	0%	1	1%	1	1%	0	0%	1	0%	2	14
	Race	Black	12	4%	1	1%	6	5%	1	17%	12	5%	17	9
		White	200	66%	75	76%	71	60%	4	67%	158	65%	205	10
		Other	90	30%	19	19%	39	33%	1	17%	71	29%	89	9
	Eth ai 'i	Hispanic Origin	110	36%	25	25%	49	42%	1	17%	84	34%	110	9
	Ethnicity	Non-His- panic	194	64%	74	75%	69	58%	5	83%	160	66%	205	10
	Distric	t Totals	304	100%	99	100%	118	100%	6	100%	244	100%	315	9

\*Probation is terminated at 19 years of age. The age group for 18 year olds average length of probation includes 18 and 19 year olds.

Youth Level of Service/Case Management Inventory (YLS/CMI) is an assessment tool used to determine the level of risk and appropriate placement for youth on probation. The following table shows the classification results of youth upon entry and exit from probation.

	Classification based on Youth L Case Management Invent		ice/			
Distail at	Dish Catagoria	Initial Cla	ssification	Final Classification		
District	Risk Category	#	%	#	%	
	Juvenile Community-Based Intervention (high risk)	90	30%	98	31%	
D11	Juvenile Community-Based Resource (low risk)	166	55%	172	55%	
	Other*	48	16%	45	14%	
Total Youth		304	100%	315	100%	

\*No YLS/CMI assessment completed prior to termination of probation due to a brief probation term or successful completion of pre-adjudicated services.

As a part of the Interstate Compact on the Placement of Children (ICPC), Nebraska monitors youth from out of state. These are notated in county tables as "out of state."

	Juvenile Probation Activity - Youth by Age Group County											
District	County	Cohort	Placed on Probation	Out-of- home Placement	Motions to Revoke	Probation Revoked	Satisfacto- ry Release	Average I Proba				
П			# of Youth	# of Youth	# of Youth	# of Youth	# of Youth	# of Youth	Months			
		11-13	0	0	0	0	1	0	0			
		14-15	4	0	0	0	2	1	7			
	Chase	16	2	0	0	0	0	1	6			
		17	0	0	0	0	0	1	7			
		10 & under	0	2	0	0	0	0	0			
		11-13	14	10	9	0	15	8	6			
=	D	14-15	35	15	24	1	30	1   7     1   6     1   7     0   0     8   6     26   9     23   7     27   9				
D11	Dawson	16	27	1	6	0	24	23	7			
		17	31	0	9	1	23	27	9			
		18	0	0	0	0	0	27	9			
	Dundy	17	1	0	0	0	0	0	0			
		14-15	1	2	0	0	0	0	0			
	Frontier	16	2	0	0	0	1	1	5			
		17	0	0	0	0	0	1	5			

District	County	Cohort	Placed on Probation	Coun Out-of- home Placement	Motions to Revoke	Probation Revoked	Satisfacto- ry Release	Average I Proba	
D			# of Youth	# of Youth	# of Youth	# of Youth	# of Youth	# of Youth	Month
		10 & under	0	2	0	0	1	0	0
		11-13	3	3	1	0	1	1	20
		14-15	3	2	2	0	1	3	3
	Furnas	16	0	0	1	0	2	0	0
		17	2	0	1	0	1	2	9
		18	0	0	0	0	0	3	15
		14-15	0	0	0	0	1	0	0
	Gosper	16	1	0	0	0	2	3	4
		17	0	0	1	0	1	0	0
		14-15	1	1	1	1	0	0	0
	Hitchcock	17	0	0	0	0	0	1	5
	-	10 & under	0	0	0	0	1	1	4
		11-13	1	2	1	0	4	2	11
	Keith	14-15	6	2	3	0	7	7	9
	Keith	16	2	0	0	0	2	4	6
ued		17	2	0	0	0	2	3	8
D11 Continued		18	0	0	0	0	0	1	6
Õ		10 & under	1	2	0	0	1	0	0
D11		11-13	19	14	5	0	15	8	8
	T· 1	14-15	50	17	20	2	28	18	8
	Lincoln	16	34	6	7	0	29	27	10
		17	16	2	4	0	6	39	11
		18	0	0	1	0	0	23	11
		11-13	0	0	0	0	1	0	0
	T	14-15	0	0	0	0	0	1	17
	Logan	16	0	0	0	0	1	0	0
		18	0	0	0	0	0	1	10
		11-13	0	0	0	0	1	0	0
	McPherson	14-15	0	0	0	0	2	2	11
-		16	0	0	0	0	0	1	11
		14-15	0	1	1	0	2	0	0
	Out of State	16	0	0	0	0	0	1	11
	Out of State	17	0	0	0	0	1	0	0
		18	0	0	0	0	0	2	24

## District 11

		Juv	enile Proba	tion Activity Coun	•	Age Group			
District	County	Cohort	Placed on Probation	Out-of- home Placement	Motions to Revoke	Probation Revoked	Satisfacto- ry Release	Average I Proba	Length of ation*
П			# of Youth	# of Youth	# of Youth	# of Youth	# of Youth	# of Youth	Months
		14-15	2	0	2	0	4	1	8
	D 1.	16	0	0	0	0	0	3	9
	Perkins	17	2	0	0	0	1	0	0
		18	0	0	0	0	0	2	16
ned		10 & under	1	1	1	0	0	0	0
D11 Continued		11-13	8	6	6	1	8	3	6
Coi	D 1 1 4 7 11	14-15	16	5	5	0	12	11	12
D11	Red Willow	16	10	2	5	0	7	10	7
		17	7	1	2	0	1	7	12
		18	0	0	0	0	0	6	13
	т	14-15	0	0	0	0	1	1	5
	Thomas	16	0	0	0	0	1	1	5

			Juvenile Pro	obation Acti Cou	vity - Youth nty	by Gender			
District	County	Cohort	Placed on Probation	Out-of- home Placement	Motions to Revoke	Probation Revoked	Satisfacto- ry Release	Average I Proba	
Ι			# of Youth	# of Youth	# of Youth	# of Youth	# of Youth	# of Youth	Months
	Chase	Female	1	0	0	0	0	0	0
	Chlase	Male	5	0	0	0	3	3	7
	Dawson	Female	33	6	14	1	29	34	8
	Dawson	Male	74	22	34	1	63	77	8
	Dundy	Female	1	0	0	0	0	0	0
	Frontier	Male	3	2	0	0	1	2	5
	Furnas	Female	3	2	2	0	4	5	6
	Furnas	Male	5	5	3	0	2	4	15
	Coomen	Female	0	0	0	0	2	2	3
	Gosper	Male	1	0	1	0	2	1	5
	Hitchcock	Female	1	1	1	1	0	1	5
11	Keith	Female	3	1	1	0	7	7	7
D11	Keith	Male	8	3	3	0	9	11	9
	T · 1	Female	44	18	13	1	30	41	9
	Lincoln	Male	76	23	24	1	49	74	11
	T	Female	0	0	0	0	1	1	17
	Logan	Male	0	0	0	0	1	1	10
	McPherson	Male	0	0	0	0	3	3	11
	Out of State	Male	0	1	1	0	3	3	20
	D 1:	Female	2	0	1	0	0	0	0
	Perkins	Male	2	0	1	0	5	6	11
	D 1 147'11	Female	18	6	8	1	13	18	12
	Red Willow	Male	24	9	11	0	15	19	9
	Thomas	Female	0	0	0	0	2	2	5

		)	uvenile Prol	Count		sy made			
District	County	Cohort	Placed on Probation	Out-of- home Placement	Motions to Revoke	Probation Revoked	Satisfacto- ry Release	Average I Proba	
Π			# of Youth	# of Youth	# of Youth	# of Youth	# of Youth	# of Youth	Months
	Chase	White	1	0	0	0	2	2	7
	Chase	Other	5	0	0	0	1	1	6
		Asian/P. I.	1	1	1	0	0	1	18
	Dawson	Black	7	1	4	1	5	6	10
	Dawson	White	31	11	11	0	35	37	7
		Other	68	15	32	1	52	67	9
	Dundy	White	1	0	0	0	0	0	0
	Frontier	White	3	2	0	0	1	2	5
	Г	White	6	6	5	0	6	9	10
	Furnas	Other	2	1	0	0	0	0	0
		White	0	0	0	0	1	1	5
	Gosper	Other	1	0	1	0	3	2	3
	Hitchcock	White	1	1	1	1	0	1	5
		Am. Indian	0	0	0	0	1	1	10
		Black	0	0	1	0	1	1	4
	Keith	White	9	4	3	0	11	13	8
1		Other	2	0	0	0	3	3	8
D11		Am. Indian	1	3	1	0	1	1	6
	=	Asian/P. I.	0	0	0	0	1	1	10
	Lincoln	Black	4	0	0	0	2	5	8
		White	107	36	31	2	67	97	10
		Other	8	2	5	0	8	11	13
	Logan	White	0	0	0	0	2	2	14
		Black	0	0	0	0	2	2	11
	McPherson	White	0	0	0	0	1	1	11
		Black	0	0	0	0	1	1	12
	Out of State	White	0	1	1	0	1	1	36
		Other	0	0	0	0	1	1	11
		White	3	0	2	0	5	6	11
_	Perkins	Other	1	0	0	0	0	0	0
		Black	1	0	1	0	1	2	9
	Red Willow	White	38	14	17	1	24	31	11
		Other	3	1	1	0	3	4	10
	Thomas	White	0	0	0	0	2	2	5
	monius		U	0	5	0	2	2	5

Nebraska Juvenile Justice System Statistical Annual Report: 2015

## Juvenile Probation A

District	County	Cohort	Placed on Probation	Out-of- home Placement	Motions to Revoke	Probation Revoked	Satisfactory Release	Average Lo Probat	
D			# of Youth	# of Youth	# of Youth	# of Youth	# of Youth	# of Youth	Months
		Hispanic Origin	5	0	0	0	1	1	6
	Chase	Non-Hispanic	1	0	0	0	2	2	7
	Durran	Hispanic Origin	74	16	34	1	59	74	8
	Dawson	Non-Hispanic	33	12	14	1	33	37	8
	Dundy	Non-Hispanic	1	0	0	0	0	0	0
	Frontier	Non-Hispanic	3	2	0	0	1	2	5
	Europea	Hispanic Origin	1	0	0	0	0	0	0
	Furnas	Non-Hispanic	7	7	5	0	6	9	10
	Common	Hispanic Origin	1	0	1	0	3	2	3
	Gosper	Non-Hispanic	0	0	0	0	1	1	5
	Hitchcock	Non-Hispanic	1	1	1	1	0	1	5
D11	Keith	Hispanic Origin	3	1	0	0	5	5	7
D	Kenn	Non-Hispanic	8	3	4	0	11	13	8
	Lincoln	Hispanic Origin	22	7	12	0	11	21	10
	Lincoin	Non-Hispanic	98	34	25	2	68	94	10
	Logan	Non-Hispanic	0	0	0	0	2	2	14
	McPherson	Non-Hispanic	0	0	0	0	3	3	11
	Out of State	Hispanic Origin	0	0	0	0	1	1	11
	Out of State	Non-Hispanic	0	1	1	0	2	2	24
	Perkins	Hispanic Origin	1	0	0	0	0	0	0
	Perkins	Non-Hispanic	3	0	2	0	5	6	11
	D - 1 147:11	Hispanic Origin	3	1	2	0	4	6	11
	Red Willow	Non-Hispanic	39	14	17	1	24	31	10
	Thomas	Non-Hispanic	0	0	0	0	2	2	5

# District 11

Activity -	Youth by Ethnicity
------------	--------------------

. County

## Part (e) Juveniles With Access to Counsel

Nebraska Revised Statute 24-1007 (e) juveniles with and without access to counsel in juvenile and adult court, both appointed and retained.

The Juveniles with Access to Counsel table displays the percent of juveniles represented by an attorney in criminal cases from county court and district court and juvenile cases from county court and separate juvenile court. Data includes new cases filed and cases transfered from one county to another during calendar year 2015. Cases filed in 2015 may not have reached the sentencing/adjudication stage of proceedings.

				Juveniles W	/ith Access District	to Counsel						
				Criminal C	Court Cases			Juvenile Court Cases				
District	Demo- graphic	Cohort	Total Criminal Court Cases	# Without Counsel	# With Counsel	% With Counsel	Total Juvenile Court Cases	# Without Counsel	# With Counsel	% With Counsel		
		10 & under	1	1	0	0%	8	3	5	63%		
		11-13	12	12	0	0%	71	39	32	45%		
	Age Group	14-15	45	43	2	4%	192	110	82	43%		
		16	68	59	9	13%	140	89	51	36%		
		17	130	84	46	35%	131	77	54	41%		
		Female	90	74	16	18%	162	109	53	33%		
	Gender	Male	159	121	38	24%	365	199	166	45%		
D11		Unknown	7	4	3	43%	15	10	5	33%		
		Am. Indian	0	0	0	0%	3	0	3	100%		
		Asian/P. I.	1	0	1	100%	0	0	0	0%		
		Black	7	5	2	29%	10	7	3	30%		
	Race/ Ethnicity	Hispanic	33	27	6	18%	46	19	27	59%		
	Lumency	White	175	138	37	21%	267	142	125	47%		
		Other	1	0	1	100%	0	0	0	0%		
		Unknown	39	29	10	26%	216	150	66	31%		
	District Tot	al	256	199	57	22%	542	318	224	41%		

	$\mathcal{D}$

			Juveniles		ss to Counse County	el by Age Gi	roup			
				Criminal C	Court Cases			Juvenile Co	urt Cases	
District	County	Cohort	Total Cases	# Without Counsel	# With Counsel	% With Counsel	Total Cases	# Without Counsel	# With Counsel	% With Counsel
		14-15	0	0	0	0%	10	7	3	30%
	Chase	16	2	2	0	0%	5	4	1	20%
		17	6	4	2	33%	3	1	2	67%
		10 & under	0	0	0	0%	2	2	0	0%
		11-13	5	5	0	0%	27	21	6	22%
	Dawson	14-15	17	16	1	6%	62	42	20	32%
		16	22	20	2	9%	51	34	17	33%
		17	11	7	4	36%	65	49	16	25%
	D 1	16	1	1	0	0%	0	0	0	0%
	Dundy	17	0	0	0	0%	2	0	2	100%
		14-15	4	4	0	0%	2	1	1	50%
	Frontier	16	2	1	1	50%	3	2	1	33%
		17	3	3	0	0%	0	0	0	0%
		11-13	0	0	0	0%	3	2	1	33%
DII		14-15	0	0	0	0%	7	5	2	29%
D11	Furnas	16	0	0	0	0%	1	1	0	0%
		17	6	3	3	50%	3	2	1	33%
		10 & under	0	0	0	0%	2	0	2	100%
		14-15	0	0	0	0%	3	3	0	0%
	Gosper	16	1	1	0	0%	0	0	0	0%
		17	3	3	0	0%	0	0	0	0%
	TT	11-13	0	0	0	0%	2	1	1	50%
	Hayes	17	2	2	0	0%	0	0	0	0%
	TT: 1 1	14-15	0	0	0	0%	1	1	0	0%
	Hitchcock	16	1	0	1	100%	0	0	0	0%
		10 & under	0	0	0	0%	1	0	1	100%
		11-13	0	0	0	0%	4	2	2	50%
	Keith	14-15	1	1	0	0%	12	7	5	42%
		16	4	4	0	0%	3	2	1	33%
		17	5	3	2	40%	11	5	6	55%

			Juveniles	With Acces	ss to Counse County	el by Age G	roup			
				Criminal (	Court Cases		Juvenile Court Cases			
District	County	Cohort	Total Cases	# Without Counsel	# With Counsel	% With Counsel	Total Cases	# Without Counsel	# With Counsel	% With Counsel
		10 & under	1	1	0	0%	1	0	1	100%
		11-13	7	7	0	0%	25	6	19	76%
	Lincoln	14-15	22	21	1	5%	73	27	46	63%
		16	29	24	5	17%	55	29	26	47%
		17	88	56	32	36%	25	13	12	48%
	McPher- son	17	0	0	0	0%	1	1	0	0%
D11		14-15	0	0	0	0%	1	0	1	100%
Cont.	Perkins	16	0	0	0	0%	2	1	1	50%
		17	1	1	0	0%	5	1	4	80%
		10 & under	0	0	0	0%	2	1	1	50%
		11-13	0	0	0	0%	10	7	3	30%
	Red Willow	14-15	1	1	0	0%	21	17	4	19%
	** 1110 **	16	6	6	0	0%	20	16	4	20%
		17	5	2	3	60%	16	5	11	69%

Ι

			Juvenin		County	iser by Gen				
				Criminal C	Court Cases			Juvenile Co	urt Cases	
District	County	Cohort	Total Cases	# Without Counsel	# With Counsel	% With Counsel	Total Cases	# Without Counsel	# With Counsel	% With Counsel
	Chara	Female	1	1	0	0%	5	4	1	20%
	Chase	Male	7	5	2	29%	13	8	5	38%
	Duran	Female	14	12	2	14%	59	46	13	22%
	Dawson	Male	38	34	4	11%	139	94	45	32%
	Dawson	Unknown	3	2	1	33%	9	8	1	11%
-	Duri	Male	1	1	0	0%	0	0	0	0%
	Dundy	Unknown	0	0	0	0%	2	0	2	100%
	Frontier	Female	3	3	0	0%	0	0	0	0%
	Frontier	Male	6	5	1	17%	5	3	2	40%
	Furnas	Female	4	1	3	75%	5	4	1	20%
	Furnas	Male	2	2	0	0%	9	6	3	33%
	Gosper	Female	2	2	0	0%	3	2	1	33%
		Male	2	2	0	0%	2	1	1	50%
D11	11	Male	2	2	0	0%	1	1	0	0%
	Hayes	Unknown	0	0	0	0%	1	0	1	100%
	Hitchcock	Male	1	0	1	100%	1	1	0	0%
	Keith	Female	4	4	0	0%	8	6	2	25%
	Keith	Male	6	4	2	33%	23	10	13	57%
		Female	56	45	11	20%	53	25	28	53%
	Lincoln	Male	87	62	25	29%	124	49	75	60%
		Unknown	4	2	2	50%	2	1	1	50%
	McPherson	Female	0	0	0	0%	1	1	0	0%
	Perkins	Female	0	0	0	0%	2	1	1	50%
		Male	1	1	0	0%	6	1	5	83%
		Female	6	6	0	0%	26	20	6	23%
	Red Willow	Male	6	3	3	50%	42	25	17	40%
		Unknown	0	0	0	0%	1	1	0	0%

# District 11

## Juveniles With Access to Counsel by Gender

					County					
				Criminal (	Court Cases			Juvenile Court Cases		
District	County	Cohort	Total Cases	# Without Counsel	# With Counsel	% With Counsel	Total Cases	# Without Counsel	# With Counsel	% With Counse
		Hispanic	0	0	0	0%	10	7	3	30%
	Chase	White	7	6	1	14%	8	5	3	38%
		Unknown	1	0	1	100%	0	0	0	0%
		Black	3	3	0	0%	0	0	0	0%
	D	Hispanic	26	24	2	8%	8	5	3	38%
	Dawson	White	5	3	2	40%	2	2	0	0%
		Unknown	21	18	3	14%	197	141	56	28%
	D 1	Hispanic	0	0	0	0%	1	0	1	100%
	Dundy	White	1	1	0	0%	1	0	1	100%
	D. II	White	5	4	1	20%	4	3	1	25%
	Frontier	Unknown	4	4	0	0%	1	0	1	100%
		Hispanic	0	0	0	0%	2	0	2	100%
	Furnas	White	5	2	3	60%	12	10	2	17%
_		Unknown	1	1	0	0%	0	0	0	0%
	-	Hispanic	0	0	0	0%	2	1	1	50%
	Gosper	White	4	4	0	0%	3	2	1	33%
		White	1	1	0	0%	0	0	0	0%
	Hayes	Unknown	1	1	0	0%	2	1	1	50%
D11	Hitchcock	Unknown	1	0	1	100%	1	1	0	0%
	Theneoek	Black	1	1	0	0%	0	0	0	0%
		Hispanic	0	0	0	0%	1	0	1	100%
	Keith	White	9	7	2	22%	23	14	9	39%
		Unknown	0	0	0	0%	7	2	5	71%
		Am. Indian	0	0	0	0%	3	0	3	100%
		Asian/P. I.	1	0	1	100%	0	0	0	0%
		Black	3	1	2	67%	8	5	3	38%
	Lincoln	Hispanic	7	3	4	57%	20	6	14	70%
		White	128	102	26	20%	146	64	82	56%
		Other	1	0	1	100%	0	0	0	0%
		Unknown	7	3	4	57%	2	0	2	100%
	McPherson	Unknown	0	0	0	0%	1	1	0	0%
		White	1	1	0	0%	7	1	6	86%
	Perkins	Unknown	0	0	0	0%	1	1	0	0%
		Black	0	0	0	0%	2	2	0	0%
		Hispanic	0	0	0	0%	2	0	2	100%
	Red Willow	White	9	7	2	22%	61	41	20	33%
		Unknown	3	2	1	33%	4	3	1	25%

## Part (a) Adjudication of Juvenile Petitions - District 12

## Nebraska Revised Statute 24-1007 (a) Juveniles prosecuted in juvenile court under subdivision (1), (2), (3), or (4) of section 43-247, including the total number of filings and adjudications.

The Juvenile Petitions and Adjudications tables report the number of new juvenile cases and corresponding percent of adjudications by case type and demographic for cases filed in 2015. The data consists of both county court and separate juvenile court cases. Cases with multiple charges, pleas or findings are counted once per case. Supplemental petitions are not included in this data set. Cases filed in November or December of 2015 may not have reached the adjudication stage of proceedings.

## Number of Juvenile Cases and Adjudication by Case Type District

						Distri	ct						
	Demo-	Tr	affic Offe	nse	St	atus Offer	ise	М	isdemean	or		Felony	
District	graphic	# Cases	# Admit	% Admit									
	10 & under	0	0	0%	7	4	57%	2	0	0%	2	2	100%
	11-13	0	0	0%	24	15	63%	45	34	76%	6	2	33%
	14-15	8	7	88%	15	13	87%	95	71	75%	12	8	67%
	16	2	1	50%	14	7	50%	75	55	73%	6	2	33%
	17	2	1	50%	19	16	84%	71	55	77%	8	7	88%
	Female	0	0	0%	32	24	75%	98	75	77%	5	3	60%
D12	Male	12	9	75%	38	28	74%	178	131	74%	27	16	59%
	Unknown	0	0	0%	9	3	33%	12	9	75%	2	2	100%
	Am. Indian	0	0	0%	3	3	100%	28	16	57%	1	1	100%
	Black	0	0	0%	1	1	100%	1	0	0%	0	0	0%
	Hispanic	3	3	100%	9	9	100%	49	35	71%	7	5	71%
	White	6	5	83%	14	13	93%	140	117	84%	14	9	64%
	Other	0	0	0%	2	2	100%	0	0	0%	1	1	100%
	Unknown	3	1	33%	50	27	54%	70	47	67%	11	5	45%
Dist	rict Total	12	9	75%	79	55	70%	288	215	75%	34	21	62%

			Juven	ile Case	s and A		ion by C ounty	Case Typ	e and A	ge Grou	р			
ict		Age	Tra	affic Offe	nse	Sta	tus Offer	nse	Mi	isdemear	nor		Felony	
District	County	Group	# Cases	# Admit	% Admit	# Cases	# Admit	% Admit	# Cases	# Admit	% Admit	# Cases	# Admit	% Admit
	Banner	14-15	0	0	0%	0	0	0%	1	0	0%	0	0	0%
		10 & under	0	0	0%	3	0	0%	0	0	0%	0	0	0%
	<b>D D</b> (4	11-13	0	0	0%	6	0	0%	5	3	60%	0	0	0%
	Box Butte	14-15	0	0	0%	0	0	0%	7	6	86%	1	1	100%
		16	0	0	0%	2	0	0%	6	3	50%	0	0	0%
		17	0	0	0%	1	0	0%	5	4	80%	1	1	100%
		11-13	0	0	0%	0	0	0%	1	1	100%	2	1	50%
	Chamman	14-15	1	0	0%	1	0	0%	5	0	0%	0	0	0%
	Cheyenne	16	0	0	0%	2	1	50%	9	2	22%	0	0	0%
		17	1	0	0%	0	0	0%	10	8	80%	1	1	100%
		10 & under	0	0	0%	3	3	100%	0	0	0%	1	1	100%
		11-13	0	0	0%	1	1	100%	3	2	67%	0	0	0%
	Dawes	14-15	0	0	0%	0	0	0%	4	3	75%	2	0	0%
		16	0	0	0%	0	0	0%	10	9	90%	0	0	0%
		17	1	1	100%	0	0	0%	10	8	80%	0	0	0%
	Deuel	16	0	0	0%	0	0	0%	2	0	0%	0	0	0%
DIA		11-13	0	0	0%	0	0	0%	0	0	0%	2	0	0%
D12		14-15	0	0	0%	0	0	0%	3	3	100%	1	1	100%
	Garden	16	0	0	0%	1	1	100%	1	1	100%	0	0	0%
		17	0	0	0%	0	0	0%	1	1	100%	0	0	0%
		10 & under	0	0	0%	0	0	0%	1	0	0%	1	1	100%
		11-13	0	0	0%	0	0	0%	3	2	67%	0	0	0%
	Kimball	14-15	0	0	0%	0	0	0%	2	2	100%	0	0	0%
		16	0	0	0%	0	0	0%	2	2	100%	0	0	0%
		17	0	0	0%	0	0	0%	6	6	100%	1	1	100%
		11-13	0	0	0%	0	0	0%	5	5	100%	1	1	100%
	M. 11	14-15	0	0	0%	0	0	0%	5	5	100%	0	0	0%
	Morrill	16	0	0	0%	0	0	0%	2	2	100%	0	0	0%
		17	0	0	0%	0	0	0%	2	2	100%	0	0	0%
		10 & under	0	0	0%	1	1	100%	1	0	0%	0	0	0%
		11-13	0	0	0%	17	14	82%	23	17	74%	1	0	0%
	Scotts Bluff	14-15	7	7	100%	14	13	93%	62	48	77%	5	5	100%
		16	2	1	50%	9	5	56%	37	32	86%	5	2	40%
		17	0	0	0%	18	16	89%	30	21	70%	5	4	80%

							ounty							
lict		1.00	Traffic Offense			Status Offense			Misdemeanor			Felony		
District	County	Age Group	#	#	%	#	#	%	#	#	%	#	#	%
D		Group	Cases	Admit	Admit	Cases	Admit	Admit	Cases	Admit	Admit	Cases	Admit	Admit
		11-13	0	0	0%	0	0	0%	5	4	80%	0	0	0%
Cont.	Sheridan	14-15	0	0	0%	0	0	0%	6	4	67%	3	1	33%
5 Cc	Sheridan	16	0	0	0%	0	0	0%	6	4	67%	1	0	0%
DI		17	0	0	0%	0	0	0%	6	4	67%	0	0	0%
	Sioux	17	0	0	0%	0	0	0%	1	1	100%	0	0	0%

# Juvenile Cases and Adjudication by Case Type and Gender County

				<i>m cm</i>						. 1			<b>P</b> 1	
rict		0.1		affic Offer			itus Offei			isdemear			Felony	
District	County	Gender	# Cases	# Admit	% Admit	# Cases	# Admit	% Admit	# Cases	# Admit	% Admit	# Cases	# Admit	% Admit
	Banner	Male	0	0	0%	0	0	0%	1	0	0%	0	0	0%
	Daimer	Female	0	0	0%	1	0	0%	10	8	80%	0	0	0%
						_				-			-	
	Box Butte	Male	0	0	0%	5	0	0%	8	5	63%	2	2	100%
		Unknown	0	0	0%	6	0	0%	5	3	60%	0	0	0%
	Chey-	Female	0	0	0%	0	0	0%	11	5	45%	0	0	0%
	enne	Male	2	0	0%	3	1	33%	14	6	43%	2	1	50%
		Unknown	0	0	0%	0	0	0%	0	0	0%	1	1	100%
		Female	0	0	0%	2	2	100%	4	3	75%	0	0	0%
	Dawes	Male	1	1	100%	1	1	100%	23	19	83%	3	1	33%
		Unknown	0	0	0%	1	1	100%	0	0	0%	0	0	0%
	Deuel	Female	0	0	0%	0	0	0%	1	0	0%	0	0	0%
	Deuel	Male	0	0	0%	0	0	0%	1	0	0%	0	0	0%
D12	0 1	Female	0	0	0%	0	0	0%	1	1	100%	0	0	0%
	Garden	Male	0	0	0%	1	1	100%	4	4	100%	3	1	33%
	Kimball	Female	0	0	0%	0	0	0%	4	4	100%	1	1	100%
	Kimban	Male	0	0	0%	0	0	0%	10	8	80%	1	1	100%
		Female	0	0	0%	0	0	0%	5	5	100%	0	0	0%
	Morrill	Male	0	0	0%	0	0	0%	9	9	100%	0	0	0%
		Unknown	0	0	0%	0	0	0%	0	0	0%	1	1	100%
	_	Female	0	0	0%	29	22	76%	48	39	81%	3	2	67%
	Scotts Bluff	Male	9	8	89%	28	25	89%	98	73	74%	13	9	69%
	Diuli	Unknown	0	0	0%	2	2	100%	7	6	86%	0	0	0%
	Sheridan	Female	0	0	0%	0	0	0%	13	9	69%	1	0	0%
	Sneridan	Male	0	0	0%	0	0	0%	10	7	70%	3	1	33%
	Sioux	Female	0	0	0%	0	0	0%	1	1	100%	0	0	0%

242

Nebraska Juvenile Justice System Statistical Annual Report: 2015

# District 12

# Juvenile Cases and Adjudication by Case Type and Age Group County

			Juvenile	e Cases a	and Adjı		n by Cas ounty	se Type :	and Rac	e/Ethnio	city			
ict			Tra	affic Offe	nse	Sta	tus Offer	ise	M	isdemear	nor		Felony	
District	County	Race	# Cases	# Admit	% Admit	# Cases	# Admit	% Admit	# Cases	# Admit	% Admit	# Cases	# Admit	% Admit
	Banner	Unknown	0	0	0%	0	0	0%	1	0	0%	0	0	0%
		Am. Indian	0	0	0%	0	0	0%	3	2	67%	0	0	0%
	Box Butte	Hispanic	0	0	0%	0	0	0%	2	1	50%	0	0	0%
		White	0	0	0%	0	0	0%	9	8	89%	2	2	100%
		Unknown	0	0	0%	12	0	0%	9	5	56%	0	0	0%
		Hispanic	0	0	0%	0	0	0%	0	0	0%	1	1	100%
	Cheyenne	White	1	0	0%	1	0	0%	19	11	58%	1	1	100%
	-	Unknown	1	0	0%	2	1	50%	6	0	0%	1	0	0%
		Am. Indian	0	0	0%	2	2	100%	8	5	63%	0	0	0%
	Dawes	Hispanic	0	0	0%	1	1	100%	1	1	100%	0	0	0%
		White	1	1	100%	1	1	100%	17	15	88%	2	1	50%
		Unknown	0	0	0%	0	0	0%	1	1	100%	1	0	0%
	Deuel	Hispanic	0	0	0%	0	0	0%	1	0	0%	0	0	0%
		Unknown	0	0	0%	0	0	0%	1	0	0%	0	0	0%
	Garden	White	0	0	0%	1	1	100%	4	4	100%	3	1	33%
		Unknown	0	0	0%	0	0	0%	1	1	100%	0	0	0%
D12		Hispanic	0	0	0%	0	0	0%	3	2	67%	1	1	100%
	Kimball	White	0	0	0%	0	0	0%	10	10	100%	1	1	100%
		Unknown	0	0	0%	0	0	0%	1	0	0%	0	0	0%
		Hispanic	0	0	0%	0	0	0%	2	2	100%	0	0	0%
	Morrill	White	0	0	0%	0	0	0%	10	10	100%	1	1	100%
		Unknown	0	0	0%	0	0	0%	2	2	100%	0	0	0%
		Am. Indian	0	0	0%	1	1	100%	6	2	33%	1	1	100%
		Black	0	0	0%	1	1	100%	1	0	0%	0	0	0%
	Scotts Bluff	Hispanic	3	3	100%	8	8	100%	40	29	73%	5	3	60%
		White	4	4	100%	11	11	100%	60	50	83%	2	2	100%
		Other	0	0	0%	2	2	100%	0	0	0%	1	1	100%
		Unknown	2	1	50%	36	26	72%	46	37	80%	7	4	57%
-		Am. Indian	0	0	0%	0	0	0%	11	7	64%	0	0	0%
	Sheridan	White	0	0	0%	0	0	0%	10	8	80%	2	0	0%
		Unknown	0	0	0%	0	0	0%	2	1	50%	2	1	50%
	Sioux	White	0	0	0%	0	0	0%	1	1	100%	0	0	0%

# Part (b) Juveniles Prosecuted in Adult Criminal Court - Case Type

Nebraska Revised Statute 24-1007 (b) Juveniles prosecuted in adult criminal court for felonies, misdemeanors, and traffic offenses. The information shall include juveniles sentenced to terms in adult jails and prisons and juveniles placed on adult probation.

Juveniles Prosecuted in Adult Criminal Court tables consist of criminal and traffic cases in county court and criminal cases in district court that reached the point of sentencing in 2015. Cases with multiple charges are counted once per case and reported as the most severe offense. Cases for juveniles ages 13 and below must be filed and stay in juvenile court; however, judges have the authority to allow these cases in criminal court. Therefore, only juveniles ages 14 through 17 at the time of the offense appear in adult criminal court data, with rare exceptions.

	Juveniles Prosecuted in Adult Criminal Court by Case Type District												
			A	ll Cases	Т	raffic	Misde	emeanor	Fe	elony			
District	Demographic	Cohort	#	% of Total*	#	% of Cohort	#	% of Cohort	#	% of Cohort			
		14-15	1	3%	0	0%	0	0%	1	10%			
	Age Group	16	7	24%	0	0%	4	21%	3	30%			
		17	21	72%	0	0%	15	79%	6	60%			
		Female	3	11%	0	0%	3	17%	0	0%			
D12	Gender	Male	24	89%	0	0%	15	83%	9	100%			
DIZ		Unknown	2		0		1		1				
		Am. Indian	6	24%	0	0%	3	18%	3	38%			
	Deco/Ethreisiter	Hispanic	9	36%	0	0%	7	41%	2	25%			
	Race/Ethnicity	White	10	40%	0	0%	7	41%	3	38%			
		Unknown	4				2		2				
District 7	District Total 29 0 19 10												

\*Percent of total cases is calculated using the valid percent within the demographic (does not include cases with unknown gender or unknown race/ethnicity).

	Juveniles Prosecuted in Adult Criminal Court by Case Type and Age Group County											
rict			All Cases	Traffic	Misdemeanor	Felony						
District	County	Cohort	# Cases	# Cases	# Cases	# Cases						
	Box Butte	17	2	0	2	0						
	Dawes	17	1	0	1	0						
	Morrill	16	1	0	1	0						
D12		14-15	1	0	0	1						
	Scotts Bluff	16	4	0	1	3						
		17	18	0	12	6						
	Sheridan	16	2	0	2	0						

	Juveniles Prosecuted in Adult Criminal Court by Case Type and Gender County										
rict			All Cases	Traffic	Misdemeanor	Felony					
District	County	Cohort	# Cases	# Cases	# Cases	# Cases					
	Box Butte	Male	1	0	1	0					
	box butte	Unknown	1	0	1	0					
	Dawes	Male	1	0	1	0					
	Morrill	Male	1	0	1	0					
D12		Female	2	0	2	0					
	Scotts Bluff	Male	20	0	11	9					
		Unknown	1	0	0	1					
	Sheridan	Female	1	0	1	0					
	Sheridan	Male	1	0	1	0					

	Juveniles Prosecuted in Adult Criminal Court by Case Type and Race/Ethnicity County										
rict			All Cases	Traffic	Misdemeanor	Felony					
District	County	Cohort	# Cases	# Cases	# Cases	# Cases					
	Box Butte	Indian	1	0	1	0					
	box butte	Hispanic	1	0	1	0					
	Dawes	White	1	0	1	0					
	Morrill	White	1	0	1	0					
D12		Indian	4	0	1	3					
D12	Scotts Bluff	Hispanic	8	0	6	2					
	Scous Bluii	White	7	0	4	3					
		Unknown	4	0	2	2					
	Sheridan	Indian	1	0	1	0					
	Sheridan	White	1	0	1	0					

## D

# Part (b) Juveniles Prosecuted in Adult Criminal Court - Sentence

Nebraska Revised Statute 24-1007 (b) Juveniles prosecuted in adult criminal court for felonies, misdemeanors, and traffic offenses. The information shall include juveniles sentenced to terms in adult jails and prisons and juveniles placed on adult probation.

Juveniles Prosecuted in Adult Criminal Court tables include criminal and traffic cases in county court and criminal cases in district court that reached the point of sentencing in 2015. If multiple sentencing types occur within a case (ex. probation/jail), all sentencing types are included.

		Juve	niles Pros	secuted in Adult by Sentence District	Crimin	nal Court				
			A	All Cases	Pro	bation		Jail	Р	rison
District	Demographic	Cohort	#	% of Total*	#	% of Cohort	#	% of Cohort	#	% of Cohort
		14-15	1	3%	0	0%	0	0%	1	100%
	Age Group	16	7	22%	3	43%	2	29%	2	29%
		17	24	75%	9	38%	15	63%	0	0%
		Female	3	10%	1	33%	2	67%	0	0%
D12	Gender	Male	26	90%	9	35%	14	54%	3	12%
		Unknown	3		2	67%	1	33%	0	0%
		Am. Indian	7	26%	2	29%	4	57%	1	14%
	Deee/Etherisity	Hispanic	9	33%	2	22%	6	67%	1	11%
	Race/Ethnicity	White	11	41%	5	45%	5	45%	1	9%
		Unknown	5		3	60%	2	40%	0	0%
District 7	District Total       32       100%       12       38%       17       53%       3       9%									

\*Percent of total cases is calculated using the valid percent within demographic (does not include cases with unknown gender or unknown race/ethnicity).

246	
-----	--

Juveniles Prosecuted in Adult Criminal Court by Sentence and Age Group County											
District	County	Cohort	All Cases	Probation	Jail	Prison					
District	County	Conort	# Cases	# Cases	# Cases	# Cases					
	Box Butte	17	2	2	0	0					
	Dawes	17	1	0	1	0					
	Morrill	16	1	1	0	0					
D12		14-15	1	0	0	1					
	Scotts Bluff	16	4	1	1	2					
		17	21	7	14	0					
	Sheridan	16	2	1	1	0					

	Juveniles Pro	secuted in Ad	lult Criminal ( County	Court by Sente	nce and Gende	er
District	Country	Cohort	All Cases	Probation	Jail	Prison
District	County	Conort	# Cases	# Cases	# Cases	# Cases
	Box Butte	Male	1	1	0	0
	box butte	Unknown	1	1	0	0
	Dawes	Male	1	0	1	0
	Morrill	Male	1	1	0	0
D12		Female	2	0	2	0
	Scotts Bluff	Male	22	7	12	3
		Unknown	2	1	1	0
	Sheridan	Female	1	1	0	0
	Sheridan	Male	1	0	1	0

Juveniles Prosecuted in Adult Criminal Court by Sentence and Race/Ethnicity County

District	County	Cohort	All Cases	Probation	Jail	Prison
D12	County	Conort	# Cases	# Cases	# Cases	# Cases
	Dara Dartta	Am. Indian	1	1	0	0
	Box Butte	Hispanic	1	1	0	0
	Dawes	White	1	0	1	0
	Morrill	White	1	1	0	0
D12		Am. Indian	5	1	3	1
D12	Scotts Bluff	Hispanic	8	1	6	1
	Scous Blull	White	8	3	4	1
		Unknown	5	3	2	0
-	Sh ani dan	Am. Indian	1	0	1	0
	Sheridan	White	1	1	0	0

Nebraska Revised Statute 24-1007 (c) The number of motions to transfer and the number of cases transferred to adult court from juvenile court and from adult criminal court to juvenile court.

The data for Motions to Transfer Cases and Cases Transferred consists of county court and district court adult criminal cases and county court and separate juvenile court juvenile cases within the same county. Motions to transfer cases and cases transferred that were entered in 2015 were included in the file. Cases may have been filed previously and transferred in 2015. There can be multiple motions to transfer a case and all are reported; transfers occur once per case.

			Motio	ns to Transfe D	er Courts an istrict	nd Transfers				
		Cohort		Juvenile Adult			Adult Court to Juvenile Court			
District	Demographic	Cohort	Motion to	o Transfer	Trans	sferred	Motion t	o Transfer	Trans	ferred
			#	%	#	%	#	%	#	%
		14-15	1	33%	0	0%	1	17%	7	18%
	Age Group	16	0	0%	0	0%	2	33%	14	37%
		17	2	67%	1	100%	3	50%	17	45%
		Female	1	33%	0	0%	1	17%	9	29%
D12	Gender	Male	2	67%	1	100%	5	83%	22	71%
		Unknown	0		0		0		7	
		Am. Indian	1	50%	0	0%	0	0%	3	11%
	Dese /Etherisiter	Hispanic	0	0%	0	0%	2	33%	5	18%
	Race/Ethnicity	White	1	50%	0	0%	4	67%	20	71%
		Unknown	1		1		0		10	
	District Total		3	100%	1	100%	6	100%	38	100%

	Motions to Transfer Courts and Transfers by Age Group County											
				to Adult Court	Adult Court to Juvenile Court							
District	County	Cohort	Motion to Transfer	Ironstorrod		Transferred						
		14-15	0	0	0	2						
	Box Butte	16	0	0	0	1						
		17	0	0	0	3						
	Cheyenne	14-15	0	0	1	0						
		17	0	0	0	2						
	Dawes	17	1	0	0	0						
DIA	Garden	17	0	0	1	1						
D12	Morrill	17	0	0	0	2						
		17	1	1	1	8						
	Scotts Bluff	14-15	0	0	0	5						
		16	0	0	2	10						
		17	0	0	1	1						
	Sheridan	14-15	1	0	0	0						
		16	0	0	0	3						
			249									

248

Nebraska Juvenile Justice System Statistical Annual Report: 2015

## District 12

249

	Motions to Transfer Courts and Transfers by Gender County											
			· · ·	to Adult Court	Adult Court to	Juvenile Court						
District	County	Cohort	Motion to Transfer	Transferred	Motion to Transfer	Transferred						
		Unknown	0	0	0	4						
	Box Butte	Male	0	0	0	1						
		Female	0	0	0	1						
	Cheyenne	Male	0	0	1	0						
		Unknown	0	0	0	2						
	Dawes	Male	1	0	0	0						
D12	Garden	Male	0	0	1	1						
	Morrill	Female	0	0	0	2						
	C ++ - D1 #	Male	1	1	2	18						
	Scotts Bluff	Female	0	0	1	5						
		Female	1	0	0	1						
	Sheridan	Male	0	0	1	2						
		Unknown	0	0	0	1						

	Motions to Transfer Courts and Transfers by Race/Ethnicity County										
			· ·	to Adult Court	Adult Court to	Juvenile Court					
District	County	Cohort	Motion to Transfer	Transferred	Motion to Transfer	Transferred					
	D D++ -	White	0	0	0	1					
	Box Butte	Unknown	0	0	0	5					
	Cheyenne	White	0	0	1	2					
	Dawes	Am. Indian	1	0	0	0					
	Garden	White	0	0	1	1					
	Morrill	Unknown	0	0	0	2					
D12		Am. Indian	0	0	0	2					
	Cootto Dlaff	Hispanic	0	0	2	5					
	Scotts Bluff	White	0	0	1	15					
		Unknown	1	1	0	1					
		Am. Indian	0	0	0	1					
	Sheridan	White	1	0	1	1					
		Unknown	0	0	0	2					

# Part (d) Probation - Cases

revoke probation and probation revocations, and the average length of time on probation.

Juvenile Probation Activity - Cases tables consist of juvenile probation cases in county court and separate juvenile court that had the following activities during the year: placed on probation, out-of-home placement, motions to revoke, probation revoked, or satisfactory release. Probation cases may have multiple motions to revoke probation and multiple probation revocations. Cases may have been ordered to probation in previous years. All probation types are included.

	Juvenile Probation Activity - Cases District											
Dis-	Demo-	Cohort	Placed on Probation		Out-of-home Placement		Motions to Revoke		Probation Revoked		Satisfactory Release	
trict	graphic	Collort	# of Cases	% of Total*	# of Cases	% of Total*	# of Cases	% of Total*	# of Cases	% of Total*	# of Cases	% of Total*
		10 & under	8	2%	0	0%	0	0%	0	0%	7	4%
		11-13	74	19%	2	20%	29	27%	0	0%	32	16%
	Age Group	14-15	147	37%	5	50%	47	43%	0	0%	77	39%
	Gloup	16	81	21%	1	10%	23	21%	2	25%	41	21%
		17	84	21%	2	20%	10	9%	6	75%	38	19%
		Female	122	33%	2	20%	32	32%	2	25%	63	34%
D12	Gender	Male	251	67%	8	80%	68	68%	6	75%	123	66%
D12		Unknown	21		0		9		0		9	
		Am. Indian	31	11%	3	38%	6	10%	0	0%	11	7%
		Black	2	1%	0	0%	0	0%	0	0%	0	0%
	Race/	Hispanic	74	25%	0	0%	28	45%	1	25%	31	18%
	Ethicity	White	179	62%	5	63%	26	42%	3	75%	125	74%
		Other	5	2%	0	0%	2	3%	0	0%	1	1%
		Unknown	103		2		47		4		27	
	District	Total	394	100%	10	100%	109	100%	8	100%	195	100%

\*Percent of total cases is calculated using the valid percent (cases with unknown gender or unknown race/ethnicity are not included).

## District 12

## Nebraska Revised Statute 24-1007 (d) Juveniles placed on juvenile probation, the number of juveniles on probation in out-of-home care, the number of juveniles completing probation, the number of motions to

		Juve	nile Probation by Age Cou		S		
District	County	Age Group	Placed on Probation	Out-of-home Placement	Motions to Revoke	Probation Revoked	Satisfactory Release
		11-13	3	0	1	0	4
	Deer Deette	14-15	6	1	0	0	10
	Box Butte	16	3	0	0	0	7
		17	5	0	2	0	6
		11-13	2	0	2	0	1
	Chamman	14-15	2	0	0	0	5
	Cheyenne	16	3	0	0	0	4
		17	10	2	0	0	4
		10 & under	4	0	0	0	3
		11-13	3	0	1	0	0
	Dawes	14-15	5	1	0	0	6
		16	10	0	1	0	6
		17	10	0	0	0	9
		14-15	5	0	0	0	1
	Garden	16	2	0	0 0	0	1
		17	1	0	0	0	0
		10 & under	0	0	0	0	1
	Kimball	11-13	3	1	0	0	1
Dia		14-15	2	0	1	0	4
D12		16	3	0	1	2	2
		17	8	0	0	0	0
		10 & under	0	0	0	0	1
		11-13	5	0	0	0	4
	Morrill	14-15	5	0	0	0	8
		16	2	0	0	0	1
		17	2	0	0	0	1
		10 & under	3	0	0	0	2
		11-13	54	1	25	0	18
	Scotts Bluff	14-15	116	3	46	0	28
		16	53	0	21	0	18
		17	43	0	8	6	18
		10 & under	1	0	0	0	0
		11-13	4	0	0	0	4
	Sheridan	14-15	5	0	0	0	14
		16	5	1	0	0	2
		17	4	0	0	0	0
		14-15	1	0	0	0	1
	Sioux	17	1	0	0	0	0

	Juvenile Probation Activity - Cases by Gender County										
District	County	Gender	Placed on Probation	Out-of-home Placement	Motions to Revoke	Probation Revoked	Satisfactory Release				
		Female	5	0	0	0	10				
	Box Butte	Male	10	1	1	0	15				
		Unknown	2	0	2	0	2				
		Female	5	0	0	0	4				
	Cheyenne Male 10	10	2	2	0	9					
		Unknown	2	0	0	0	1				
	Dawes	Female	5	0	0	0	8				
		Male	26	1	1	0	16				
		Unknown	1	0	1	0	0				
	Garden	Female	1	0	0	0	0				
		Male	7	0	0	0	2				
D12	Kimball	Female	6	0	0	0	2				
	Kimbali	Male	10	1	2	2	6				
		Female	5	0	0	0	4				
	Morrill	Male	8	0	0	0	9				
		Unknown	1	0	0	0	2				
		Female	85	1	32	2	31				
	Scotts Bluff	Male	169	3	62	4	50				
		Unknown	15	0	6	0	3				
		Female	8	1	0	0	3				
	Sheridan	Male	11	0	0	0	16				
		Unknown	0	0	0	0	1				
	Sioux	Female	2	0	0	0	1				

Nebraska Juvenile Justice System Statistical Annual Report: 2015

		Juve	nile Probation by Race/I Cou		S		
District	County	Gender	Placed on Probation	Out-of-home Placement	Motions to Revoke	Probation Revoked	Satisfactory Release
		Am. Indian	3	0	0	0	4
	Box Butte	Hispanic	2	0	0	0	4
	Dox Dutte	White	9	0	1	0	16
		Unknown	3	1	2	0	3
		Hispanic	2	0	0	0	1
	Cheyenne	White	13	2	2	0	12
		Unknown	2	0	0	0	1
		Am. Indian	7	1	0	0	1
	Darres	Hispanic	3	0	0	0	3
	Dawes	White	20	0	1	0	20
-		Unknown	2	0	1	0	0
	Garden	White	7	0	0	0	2
_	Garden	Unknown	1	0	0	0	0
	Kimball	Hispanic	2	0	0	0	0
		White	14	1	2	2	7
D12		Unknown	0	0	0	0	1
-		Hispanic	2	0	0	0	2
	Morrill	White	10	0	0	0	11
		Unknown	2	0	0	0	2
-		Am. Indian	14	1	6	0	2
		Black	1	0	0	0	0
	Scotts Bluff	Hispanic	63	0	28	1	21
	Scous Bluff	White	94	2	20	1	42
		Other	5	0	2	0	1
		Unknown	92	1	44	4	18
		Am. Indian	7	1	0	0	4
	Sheridan	White	11	0	0	0	15
_		Unknown	1	0	0	0	1
		Black	1	0	0	0	0
	Sioux	White	1	0	0	0	0
		Unknown	0	0	0	0	1

## Part (d) Probation - Youth

Nebraska Revised Statute 24-1007 (d) Juveniles placed on juvenile probation, the number of juveniles on probation in out-of-home care, the number of juveniles completing probation, the number of motions to revoke probation and probation revocations, and the average length of time on probation.

The Juvenile Probation Activity - Youth data is provided from the Office of Probation's case management system, Nebraska Probation Application for Community Safety (NPACS). The table reports the number and percent of youth with various activity during the year. Youth are counted once in each category, regardless of the number of out-of-home placements, motions to revoke, or cases they may have in the court system. Age groups report age at the time of arrest, with the exception of the average length of probation, which reports age at the time of exit from probation.

	Juvenile Probation Activity - Youth District													
District	Demo-	Cohort	Place Prob		Out-of Place	f-home ment	Motions to Revoke		Probation Revoked		Satisfactory Release		Average Length of Probation*	
Dist	graphic	Conort	# of Youth	% of Total	# of Youth	% of Total	# of Youth	% of Total	# of Youth	% of Total	# of Youth	% of Total	# of Youth	Months
		10 & under	4	2%	1	1%	1	2%	0	0%	1	1%	1	8
		11-13	31	16%	36	42%	14	30%	0	0%	16	17%	6	8
	Age	14-15	73	37%	32	37%	14	30%	0	0%	36	38%	25	8
	Group	16	42	21%	12	14%	7	15%	1	100%	27	28%	28	12
		17	47	24%	5	6%	10	22%	0	0%	14	15%	41	13
		18	3	2%	0	0%	0	0%	0	0%	2	2%	47	12
	Gender	Female	62	31%	24	28%	12	26%	0	0%	34	35%	50	10
D12	Gender	Male	138	69%	62	72%	34	74%	1	100%	62	65%	98	12
		Am. Indian	23	12%	18	21%	7	15%	0	0%	10	10%	22	15
	D	Black	1	1%	3	3%	0	0%	0	0%	3	3%	3	17
	Race	White	111	56%	38	44%	22	48%	1	100%	58	60%	78	11
		Other	65	33%	27	31%	17	37%	0	0%	25	26%	45	11
	Ethnicity	Hispanic Origin	68	34%	28	33%	20	43%	0	0%	28	29%	49	11
	Ethnicity	Non-His- panic	132	66%	58	67%	26	57%	1	100%	68	71%	99	12
Dis	trict Totals		200	100%	86	100%	46	100%	1	100%	96	100%	148	12

\*Probation is terminated at 19 years of age. The age group for 18 year olds average length of probation includes 18 and 19 year olds.

Youth Level of Service/Case Management Inventory (YLS/CMI) is an assessment tool used to determine the level of risk and appropriate placement for youth on probation. The following table shows the classification results of youth upon entry and exit from probation.

	Classification based on Youth L Case Management Invent		rice/		
District	Diale Catagory	Initial Cla	ssification	Final Clas	ssification
District	Risk Category	#	%	#	%
	Juvenile Community-Based Intervention (high risk)	55	28%	53	36%
D12	Juvenile Community-Based Resource (low risk)	138	69%	88	59%
	Other*	7	4%	7	5%
Total Youth		200	100%	148	100%

\*No YLS/CMI assessment completed prior to termination of probation due to a brief probation term or successful completion of pre-adjudicated services.

As a part of the Interstate Compact on the Placement of Children (ICPC), Nebraska monitors youth from out of state. These are notated in county tables as "out of state."

				Coun	ty				
District	County	Cohort	Placed on Probation	Out-of- home Placement	Motions to Revoke	Probation Revoked	Satisfacto- ry Release	Average I Proba	
П			# of Youth	# of Youth	# of Youth	# of Youth	# of Youth	# of Youth	Months
		11-13	0	2	0	0	2	1	11
		14-15	4	0	0	0	4	0	0
	Box Butte	16	0	2	0	0	1	3	18
		17	3	1	1	0	1	2	18
		18	0	0	0	0	0	4	18
		10 & under	0	1	1	0	0	0	0
	Cheyenne	11-13	1	1	1	0	1	0	0
		14-15	3	2	2	0	4	3	18
D12		16	4	2	1	0	4	4	12
		17	6	1	0	0	2	4	12
		18	2	0	0	0	2	9	12
		10 & Under	1	0	0	0	0	0	0
		11-13	2	2	0	0	0	0	0
	D	14-15	1	0	0	0	1	0	0
	Dawes	16	1	0	0	0	0	0	0
		17	0	0	0	0	1	2	14
		18	0	0	0	0	0	1	11

# Juvenile Probation Activity - Youth by Age Group County

				Coun	ty				
District	County	Cohort	Placed on Probation	Out-of- home Placement	Motions to Revoke	Probation Revoked	Satisfacto- ry Release	Average I Proba	
Ц			# of Youth	# of Youth	# of Youth	# of Youth	# of Youth	# of Youth	Months
		16	0	0	0	0	1	0	0
	Deuel	14-15	3	0	0	0	1	1	0
	Deuel	16	3	1	0	0	1	1	19
		17	1	0	0	0	0	1	4
		10 & Under	0	0	0	0	1	1	8
		11-13	3	2	0	0	1	1	6
	77: 1 11	14-15	2	4	2	0	3	1	3
	Kimball	16	1	0	1	0	2	2	11
		17	8	0	0	0	0	4	16
		18	1	0	0	0	0	0	0
		11-13	1	0	0	0	1	0	0
		14-15	1	1	0	0	1	1	9
	Morrill	16	1	2	0	0	0	0	0
		17	1	0	0	0	0	0	0
ned		11-13	0	2	0	0	0	0	0
D12 Continued	Out of State	14-15	1	0	0	0	0	0	0
Co		16	3	0	0	0	1	0	0
D12		17	1	0	0	0	0	2	6
		10 & Under	2	0	0	0	0	0	0
		11-13	24	26	13	0	11	4	7
		14-15	56	23	10	0	18	19	7
	Scotts Bluff	16	28	5	5	1	16	14	11
		17	26	3	9	0	10	26	13
		18	0	0	0	0	0	32	11
		10 & Under	1	0	0	0	0	0	0
		11-13	0	1	0	0	0	0	0
	Sheridan	14-15	1	1	0	0	2	0	0
		16	1	0	0	0	1	3	6
		17	1	0	0	0	0	0	0
		14-15	1	1	0	0	2	0	0
	Sioux	16	0	0	0	0	0	1	24
		18	0	0	0	0	0	1	16

256

Nebraska Juvenile Justice System Statistical Annual Report: 2015

			Juvenile Pr	obation Act Cou	ivity - Youth inty	by Gender			
District	County	Cohort	Placed on Probation	Out-of- home Placement	Motions to Revoke	Probation Revoked	Satisfacto- ry Release	Average I Proba	
I			# of Youth	# of Youth	# of Youth	# of Youth	# of Youth	# of Youth	Months
	Box Butte	Female	0	2	0	0	2	2	17
	box butte	Male	7	3	1	0	6	8	18
	Chavanna	Female	6	0	0	0	5	6	12
	Cheyenne	Male	10	7	5	0	8	14	13
	Dawes	Female	0	0	0	0	1	1	19
	Dawes	Male	5	2	0	0	1	2	10
	Deuel	Female	0	0	0	0	1	0	0
	Garden	Female	1	0	0	0	0	0	0
		Male	6	1	0	0	2	3	8
12	77: 1 11	Female	5	1	0	0	2	2	8
D12	Kimball	Male	10	5	3	0	5	7	13
	A ( 11)	Female	1	2	0	0	0	0	0
	Morrill	Male	3	1	0	0	2	1	9
		Female	0	1	0	0	1	1	9
	Out of State	Male	5	1	0	0	0	1	2
		Female	48	16	12	0	18	34	9
	Scotts Bluff	Male	88	41	25	1	37	61	12
	c1 · 1	Female	0	1	0	0	2	2	7
	Sheridan	Male	4	1	0	0	1	1	5
	Sioux	Female	1	1	0	0	2	2	20

		J	uvenile Proł	oation Activ County	•	by Race			
District	County	Cohort	Placed on Probation	Out-of- home Placement	Motions to Revoke	Probation Revoked	Satisfacto- ry Release	Average I Proba	
Ι			# of Youth	# of Youth	# of Youth	# of Youth	# of Youth	# of Youth	Months
	Box Butte	Am. Indian	2	2	0	0	1	2	20
	DOX Dutte	White	5	3	1	0	7	8	17
		Black	0	0	0	0	0	1	11
	Cheyenne	White	14	6	4	0	11	16	12
		Other	2	1	1	0	2	3	20
		Am. Indian	2	1	0	0	0	0	0
	Dawes	Black	0	1	0	0	0	0	0
		White	3	0	0	0	2	3	13
	Deuel	Black	0	0	0	0	1	0	0
	Garden	Am. Indian	1	0	0	0	1	1	4
		White	6	1	0	0	1	2	10
	Kimball	Am. Indian	0	1	0	0	1	1	15
D12		White	13	5	3	0	6	8	11
		Other	2	0	0	0	0	0	0
	Morrill	White	3	1	0	0	2	1	9
	Morrill	Other	1	2	0	0	0	0	0
	Out of State	White	5	1	0	0	1	2	6
	Out of State	Other	0	1	0	0	0	0	0
		Am. Indian	16	13	7	0	7	18	15
	Scotts Bluff	White	60	21	14	1	25	35	10
		Other	60	23	16	0	23	42	10
		Am. Indian	2	1	0	0	0	0	0
	Sheridan	Black	0	1	0	0	0	0	0
		White	2	0	0	0	3	3	6
	Sioux	Black	1	1	0	0	2	2	20

# District 12

## Iuvenile Probation Activity - Youth by Race

		Juven	ile Probatio	n Activity - County	Youth by E	thnicity			
District	County	Cohort	Placed on Probation	Out-of- home Placement	Motions to Revoke	Probation Revoked	Satisfactory Release	Average Lo Probat	
П			# of Youth	# of Youth	# of Youth	# of Youth	# of Youth	# of Youth	Months
	Box Butte	Non-Hispanic	7	5	1	0	8	10	18
	Chavanna	Hispanic Origin	3	1	1	0	3	4	19
	Cheyenne	Non-Hispanic	13	6	4	0	10	16	11
	Dawes	Non-Hispanic	5	2	0	0	2	3	13
	Deuel	Non-Hispanic	0	0	0	0	1	0	0
	Garden	Hispanic Origin	1	0	0	0	0	1	0
	Garden	Non-Hispanic	6	1	0	0	2	2	12
	Kimball	Hispanic Origin	3	0	0	0	0	0	0
D12	KIIIDali	Non-Hispanic	12	6	3	0	7	9	12
	Morrill	Hispanic Origin	0	2	0	0	1	0	0
	Morrin	Non-Hispanic	4	1	0	0	1	1	9
	Out of State	Hispanic Origin	1	1	0	0	0	0	0
	Out of State	Non-Hispanic	4	1	0	0	1	2	6
	Scotte Pluff	Hispanic Origin	60	24	19	0	24	44	10
	Scotts Bluff	Non-Hispanic	76	33	18	1	31	51	11
	Sheridan	Non-Hispanic	4	2	0	0	3	3	6
	Sioux	Non-Hispanic	1	1	0	0	2	2	20

## Part (e) Juveniles With Access to Counsel

Nebraska Revised Statute 24-1007 (e) juveniles with and without access to counsel in juvenile and adult court, both appointed and retained.

The Juveniles with Access to Counsel table displays the percent of juveniles represented by an attorney in criminal cases from county court and district court and juvenile cases from county court and separate juvenile court. Data includes new cases filed and cases transfered from one county to another during calendar year 2015. Cases filed in 2015 may not have reached the sentencing/adjudication stage of proceedings.

				Juveniles W	District	to Counsel					
				Criminal C	Court Cases		Juvenile Court Cases				
District	Demo- graphic	Cohort	Total Criminal Court Cases	# Without Counsel	# With Counsel	% With Counsel	Total Juvenile Court Cases	# Without Counsel	# With Counsel	% With Counse	
		10 & under	0	0	0	0%	17	10	7	41%	
		11-13	0	0	0	0%	92	59	33	36%	
	Age Group	14-15	16	12	4	25%	162	91	71	44%	
		16	43	27	16	37%	118	62	56	47%	
		17	125	78	47	38%	116	60	56	48%	
	Gender	Female	51	38	13	25%	161	98	63	39%	
		Male	121	71	50	41%	317	168	149	47%	
D12		Unknown	12	8	4	33%	27	16	11	41%	
		Am. Indian	9	4	5	56%	44	26	18	41%	
		Asian/P. I.	0	0	0	0%	1	0	1	100%	
		Black	0	0	0	0%	3	1	2	67%	
	Race/ Ethnicity	Hispanic	34	23	11	32%	74	48	26	35%	
		White	93	57	36	39%	207	101	106	51%	
		Other	0	0	0	0%	3	2	1	33%	
		Unknown	48	33	15	31%	173	104	69	40%	
District '	Total		184	117	67	36%	505	282	223	44%	

y Cohort 14-15	Total Cases	Criminal C # Without Counsel	Court Cases # With Counsel	% With Counsel	Total	Juvenile Co # Without	urt Cases # With	% With
14-15						# Without	# With	% With
	Cases	Counsel	Counsel	Councel				
	1			Coulisei	Cases	Counsel	Counsel	Counsel
r	1	1	0	0%	1	1	0	0%
17	1	1	0	0%	0	0	0	0%
10 & under	0	0	0	0%	4	4	0	0%
11-13	0	0	0	0%	16	10	6	38%
te 14-15	4	4	0	0%	12	6	6	50%
16	7	5	2	29%	12	6	6	50%
17	23	17	6	26%	9	3	6	67%
Lt	11-13 14-15 16	$\begin{array}{c ccccccccccccccccccccccccccccccccccc$	$\begin{array}{c ccccccccccccccccccccccccccccccccccc$	$\begin{array}{c ccccccccccccccccccccccccccccccccccc$	11-130000%14-154400%1675229%	11-13   0   0   0   0%   16     14-15   4   4   0   0%   12     16   7   5   2   29%   12	11-130000%161014-154400%1261675229%126	11-13   0   0   0   0%   16   10   6     14-15   4   4   0   0%   12   6   6     16   7   5   2   29%   12   6   6

## District 12

## Juveniles With Access to Counsel by Age Group County

261

					County Court Cases			Juvenile Co	urt Cases	
District	County	Cohort	Total Cases	# Without Counsel	# With Counsel	% With Counsel	Total Cases	# Without Counsel	# With Counsel	% With Counsel
		11-13	0	0	0	0%	4	0	4	100%
	Chavanna	14-15	0	0	0	0%	11	4	7	64%
	Cheyenne	16	2	1	1	50%	15	5	10	67%
		17	6	3	3	50%	13	1	12	92%
		10 & under	0	0	0	0%	4	4	0	0%
		11-13	0	0	0	0%	9	2	7	78%
	Dawes	14-15	2	2	0	0%	8	3	5	63%
		16	3	3	0	0%	13	8	5	38%
	-	17	4	2	2	50%	13	7	6	46%
		16	2	1	1	50%	2	1	1	50%
	Deuel	17	1	1	0	0%	0	0	0	0%
		11-13	0	0	0	0%	2	1	1	50%
		14-15	0	0	0	0%	6	0	6	100%
	Garden	16	0	0	0	0%	2	0	2	100%
-		17	1	0	1	100%	1	0	1	100%
		10 & under	0	0	0	0%	4	0	4	100%
		11-13	0	0	0	0%	3	0	3	100%
	Kimball	14-15	0	0	0	0%	2	1	1	50%
D12	_	16	3	3	0	0%	2	2	0	0%
		17	0	0	0	0%	9	6	3	33%
		10 & under	0	0	0	0%	1	0	1	100%
		11-13	0	0	0	0%	7	4	3	43%
	Morrill	14-15	1	1	0	0%	7	2	5	71%
		16	1	1	0	0%	2	1	1	50%
		17	6	5	1	17%	2	2	0	0%
		10 & under	0	0	0	0%	3	2	1	33%
		11-13	0	0	0	0%	46	38	8	17%
	Scotts Bluff	14-15	8	4	4	50%	104	66	38	37%
	-	16	23	11	12	52%	61	36	25	41%
		17	77	46	31	40%	62	37	25	40%
		10 & under	0	0	0	0%	1	0	1	100%
		11-13	0	0	0	0%	5	4	1	20%
	Sheridan	14-15	0	0	0	0%	11	8	3	27%
		16	2	2	0	0%	9	3	6	67%
		17	6	3	3	50%	6	3	3	50%
	Sioux	17	0	0	0	0%	1	1	0	0%

			T	les With Acc	ana ta Caur	a al brz C am	1			
			Juvenin		County	iser by Gend	ler			
					Court Cases			Juvenile Co	urt Cases	
District	County	Cohort	Total Cases	# Without Counsel	# With Counsel	% With Counsel	Total Cases	# Without Counsel	# With Counsel	% With Counsel
		Female	1	1	0	0%	0	0	0	0%
	Banner	Male	0	0	0	0%	1	1	0	0%
		Unknown	1	1	0	0%	0	0	0	0%
		Female	8	6	2	25%	15	8	7	47%
	Box Butte	Male	22	18	4	18%	23	11	12	52%
		Unknown	4	2	2	50%	15	10	5	33%
	Cheyenne	Female	3	2	1	33%	14	2	12	86%
		Male	2	0	2	100%	28	8	20	71%
		Unknown	3	2	1	33%	1	0	1	100%
	Dawes	Female	3	3	0	0%	6	5	1	17%
		Male	6	4	2	33%	40	18	22	55%
		Unknown	0	0	0	0%	1	1	0	0%
	Deuel	Female	1	0	1	100%	1	1	0	0%
		Male	1	1	0	0%	1	0	1	100%
D12		Unknown	1	1	0	0%	0	0	0	0%
		Female	0	0	0	0%	2	0	2	100%
	Garden	Male	1	0	1	100%	9	1	8	89%
	*** 1 11	Female	0	0	0	0%	9	3	6	67%
	Kimball	Male	3	3	0	0%	11	6	5	45%
		Female	4	3	1	25%	6	5	1	17%
	Morrill	Male	4	4	0	0%	11	4	7	64%
		Unknown	0	0	0	0%	2	0	2	100%
		Female	28	21	7	25%	93	62	31	33%
	Scotts Bluff	Male	78	38	40	51%	175	112	63	36%
		Unknown	2	2	0	0%	8	5	3	38%
		Female	3	2	1	33%	14	11	3	21%
	Sheridan	Male	4	3	1	25%	18	7	11	61%
		Unknown	1	0	1	100%	0	0	0	0%
	Sioux	Female	0	0	0	0%	1	1	0	0%

				Di	strict 1	2					
		J	uveniles `	With Access	to Counsel County	by Race/Eth	nnicity				
				Criminal C	Court Cases		Juvenile Court Cases				
District	County	Cohort	Total Cases	# Without Counsel	# With Counsel	% With Counsel	Total Cases	# Without Counsel	# With Counsel	% Wit Couns	
	Dennen	Hispanic	1	1	0	0%	0	0	0	0%	
	Banner	Unknown	1	1	0	0%	1	1	0	0%	
		Am. Indian	0	0	0	0%	4	3	1	25%	
	D D ()	Hispanic	5	3	2	40%	2	1	1	50%	
	Box Butte	White	14	12	2	14%	13	6	7	54%	
		Unknown	15	11	4	27%	34	19	15	44%	
		Hispanic	0	0	0	0%	2	0	2	100%	
	Cheyenne	White	3	1	2	67%	28	4	24	86%	
		Unknown	5	3	2	40%	13	6	7	54%	
		Am. Indian	0	0	0	0%	15	8	7	47%	
		Asian/P. I.	0	0	0	0%	1	0	1	100%	
	_	Black	0	0	0	0%	1	0	1	100%	
	Dawes	Hispanic	1	1	0	0%	2	1	1	50%	
		White	5	3	2	40%	24	15	9	38%	
		Unknown	3	3	0	0%	4	0	4	100%	
		Hispanic	0	0	0	0%	1	1	0	0%	
	Deuel	White	1	1	0	0%	0	0	0	0%	
		Unknown	2	1	1	50%	1	0	1	100%	
D12	Garden	White	1	0	1	100%	10	1	9	90%	
		Unknown	0	0	0	0%	1	0	1	100%	
		Hispanic	0	0	0	0%	4	1	3	75%	
	Kimball	White	1	1	0	0%	14	8	6	43%	
		Unknown	2	2	0	0%	2	0	2	100%	
		Hispanic	0	0	0	0%	2	2	0	0%	
	Morrill	White	5	4	1	20%	14	6	8	57%	
		Unknown	3	3	0	0%	3	1	2	67%	
		Am. Indian	8	3	5	63%	13	6	7	54%	
		Black	0	0	0	0%	2	1	1	50%	
		Hispanic	27	18	9	33%	61	42	19	31%	
	Scotts Bluff	White	58	32	26	45%	89	55	34	38%	
		Other	0	0	0	0%	3	2	1	33%	
		Unknown	15	8	7	47%	108	73	35	32%	
		Am. Indian	1	1	0	0%	12	9	3	25%	
	Sheridan	White	5	3	2	40%	14	5	9	64%	
		Unknown	2	1	1	50%	6	4	2	33%	
	Sioux	White	0	0	0	0%	1	1	0	0%	

Nebraska Juvenile Justice System Statistical Annual Report: 2015

## **Appendix** Nebraska Revised Statute 24-1007

24-1007. State Court Administrator; compile judicial workload statistics; how; juveniles in Nebraska's justice system; annual report; contents.

(1) The State Court Administrator shall compile uniform and accurate statistics which will assist in the evaluation of judicial workloads. The judicial workload statistics shall be based on caseload numbers weighted by category of case. The judicial workload statistics shall be compiled annually for each district, county, and separate juvenile court judicial district in the state.

(2) The State Court Administrator shall develop and provide an annual report to the Legislature and the Governor on juveniles in Nebraska's justice system. The report to the Legislature shall be provided electronically. For purposes of this section, juvenile has the same meaning as in section 43-245. The report shall include, but not be limited to, geographic and demographic information on the following:

(a) Juveniles prosecuted in juvenile court under subdivision (1), (2), (3)(b), or (4) of section 43-247, including the total number of filings and adjudications;

(b) Juveniles prosecuted in adult criminal court for felonies, misdemeanors, and traffic offenses. The information shall include juveniles sentenced to terms in adult jails and prisons and juveniles placed on adult probation;

(c) The number of motions to transfer and the number of cases transferred to adult court from juvenile court and from adult criminal court to juvenile court;

(d) Juveniles placed on juvenile probation, the number of juveniles on probation in out-of-home care, the number of juveniles completing probation, the number of motions to revoke probation and probation revocations, and the average length of time on probation;

(e) Juveniles with and without access to counsel in juvenile and adult court, both appointed and retained; and

(f) Rates of recidivism.

Source

Laws 1995, LB 189, § 5; Laws 2014, LB464, § 3.

Revised Statutes » Chapter 24 » 24-1007