

January 1, 2016 to December 31, 2016






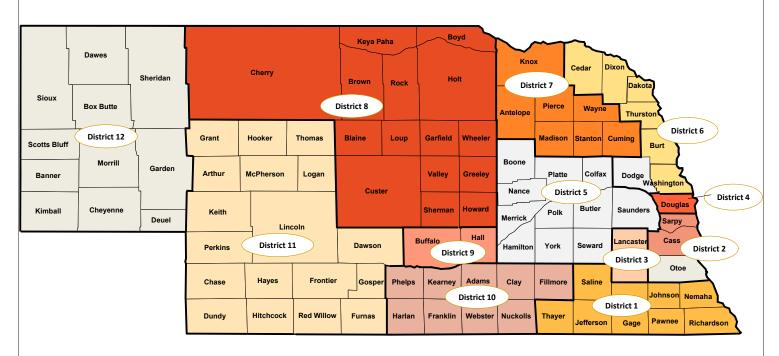
Table of Contents

ntroduction	7
Statewide Results	8
Part (a) Juvenile Petitions and Adjudications	8
Part (b) Juveniles Prosecuted in Adult Criminal Court - Case Type	
Part (b) Juveniles Prosecuted In Adult Criminal Court - Sentence	12
Part (c) Motions to Transfer Cases and Cases Transferred	14
Part (d) Juvenile Probation Activity - Cases	16
Part (d) Juvenile Probation Activity - Youth	18
Part (d) Juvenile Probation Activity - Youth Risk Levels and	20
Length of Probation	
Part (e) Juveniles Access to Counsel	22
Part (f) Rates of Recidivism	24
District 1	25
Part (a) Adjudication of Juvenile Petitions	25
Part (b) Juveniles Prosecuted in Adult Criminal Court - Case Type	29
Part (b) Juveniles Prosecuted in Adult Criminal Court - Sentence	31
Part (c) Motions to Transfer Courts and Transfers	33
Part (d) Juvenile Probation Activity - Cases	35
Part (d) Juvenile Probation Activity - Youth	39
Part (e) Juveniles Access to Counsel	45
District 2	50
Part (a) Adjudication of Juvenile Petitions	
Part (b) Juveniles Prosecuted in Adult Criminal Court - Case Type	53
Part (b) Juveniles Prosecuted in Adult Criminal Court - Sentence	55
Part (c) Motions to Transfer Courts and Transfers	57
Part (d) Probation - <u>Cases</u>	59
Part (d) Probation - <u>Youth</u>	61
Part (e) Juveniles Access to Counsel	64
District 3	67
Part (a) Adjudication of Juvenile Petitions	67
Part (b) Juveniles Prosecuted in Adult Criminal Court Case Type	
Part (b) Juveniles Prosecuted in Adult Criminal Court - Sentence	
Part (c) Motions to Transfer Courts and Transfers	
Part (d) Probation - <u>Cases</u>	71
Part (d) Probation - <u>Youth</u>	72
Part (e) Juveniles Access to Counsel	75

District 4	76
Part (a) Adjudication of Juvenile Petitions	76
Part (b) Juveniles Prosecuted in Adult Criminal Court - Case Type	77
Part (b) Juveniles Prosecuted in Adult Criminal Court - Sentence	78
Part (c) Motions to Transfer Courts and Transfers	79
Part (d) Probation - Cases	80
Part (d) Probation - Youth	81
Part (e) Juveniles Access to Counsel	84
District 5	85
Part (a) Adjudication of Juvenile Petitions	
Part (b) Juveniles Prosecuted in Adult Criminal Court - Case Type	90
Part (b) Juveniles Prosecuted in Adult Criminal Court - Sentence	92
Part (c) Motions to Transfer Courts and Transfers	94
Part (d) Probation - Cases	96
Part (d) Probation - Youth	101
Part (e) Juveniles Access to Counsel	108
District 6	114
Part (a) Adjudication of Juvenile Petitions	114
Part (b) Juveniles Prosecuted in Adult Criminal Court - Case Type	118
Part (b) Juveniles Prosecuted in Adult Criminal Court - Sentence	120
Part (c) Motions to Transfer Courts and Transfers	122
Part (d) Probation - <u>Cases</u>	124
Part (d) Probation - Youth	
Part (e) Juveniles Access to Counsel	134
District 7	138
Part (a) Adjudication of Juvenile Petitions	138
Part (b) Juveniles Prosecuted in Adult Criminal Court - Case Type	142
Part (b) Juveniles Prosecuted in Adult Criminal Court - Sentence	144
Part (c) Motions to Transfer Courts and Transfers	146
Part (d) Probation - <u>Cases</u>	148
Part (d) Probation - Youth	152
Part (e) Juveniles Access to Counsel	158
District 8	162
Part (a) Adjudication of Juvenile Petitions	162
Part (b) Juveniles Prosecuted in Adult Criminal Court - Case Type	166
Part (b) Juveniles Prosecuted in Adult Criminal Court - Sentence	
Part (c) Motions to Transfer Courts and Transfers	170
Part (d) Probation - Cases	172
Part (d) Probation - Youth	176
Part (e) Juveniles Access to Counsel	182

District 9	186
Part (a) Adjudication of Juvenile Petitions	186
Part (b) Juveniles Prosecuted in Adult Criminal Court - Case Type	
Part (b) Juveniles Prosecuted in Adult Criminal Court - Sentence	190
Part (c) Motions to Transfer Courts and Transfers	192
Part (d) Probation - Cases	194
Part (d) Probation - Youth	196
Part (e) Juveniles Access to Counsel	199
District 10	
Part (a) Adjudication of Juvenile Petitions	
Part (b) Juveniles Prosecuted in Adult Criminal Court - Case Type	
Part (b) Juveniles Prosecuted in Adult Criminal Court - Sentence	
Part (c) Motions to Transfer Courts and Transfers	
Part (d) Probation - <u>Cases</u>	
Part (d) Probation - <u>Youth</u>	
Part (e) Juveniles Access to Counsel	221
District 11	
Part (a) Adjudication of Juvenile Petitions	
Part (b) Juveniles Prosecuted in Adult Criminal Court - Case Type	
Part (b) Juveniles Prosecuted in Adult Criminal Court - Sentence	
Part (c) Motions to Transfer Courts and Transfers	
Part (d) Probation - <u>Cases</u>	
Part (d) Probation - <u>Youth</u>	
Part (e) Juveniles Access to Counsel	248
District 12	
Part (a) Adjudication of Juvenile Petitions - District 12	
Part (b) Juveniles Prosecuted in Adult Criminal Court - Case Type	
Part (b) Juveniles Prosecuted in Adult Criminal Court - Sentence	
Part (c) Motions to Transfer Courts and Transfers	
Part (d) Probation - <u>Cases</u>	
Part (d) Probation - <u>Youth</u>	
Part (e) Juveniles Access to Counsel	275
Appendix	
Appendix i, Nebraska Revised Statute 24-1007	
Annendix ii Probation Definitions	281

Nebraska County Court Districts



Introduction

The Nebraska Juvenile Justice System 2016 Statistical Annual Report meets the requirements of Nebraska Revised Statute § 24-1007 (2014). This report is compiled by the Administrative Office of the Courts (AOC) and Probation (AOP). The report contains statistics on Juvenile Justice (status offense and juvenile delinquency) cases and on juveniles prosecuted in the adult court system. A status offense is an act that is punishable because of the juvenile status of the person, but that is not punishable if committed by an adult.¹ Juvenile delinquency cases involve a violation of a law applicable regardless of age. This report provides statistical information on juveniles in the justice system. The data presented show caseload statistics by case type, geography and demographics.

The data in this report was extracted from the Supreme Court's Judicial User System to Improve Court Efficiency (JUSTICE), a case-based data storage system comprised of clerk entries of information from relevant court documents. Each table reports statistics on cases for youth ages 17 and under at the time of the offense. The Part (d) Juvenile Probation Activity - Youth tables are provided from the Administrative Office of Probation's (AOP) case management system, Nebraska Probation Application for Community Safety (NPACS), and report activity for juveniles receiving probation services in the year.

The report contains a statewide section and 12 judicial district sections. Each district section has district summary tables followed by county data for that judicial district. If there is no data for a county, that county is not included in the table. All geographic tables include demographic statistics by age, gender and race/ethnicity if there is data for that group. If not expressly written on trial court forms, age, gender and/or race/ethnicity may be unknown to court personnel responsible for JUSTICE data entry and will be included as "Unknown" in this report.

For the majority of the report, age demographic groupings are based on the age of the juvenile at the time of the offense. Exceptions are noted in the report. Age groups used in this report are: 10 & Under; 11-13; 14-15; 16; and 17 and are based on Nebraska Revised Statute 43-246.01 regarding critical ages:

- Ages 13 and below must be filed and stay in juvenile court.
- Cases for juveniles who were 14 or 15 at the time of the offense:
 - Class I III felonies can be filed in either adult or juvenile court
 - Class IIIA & IV felonies at the time of the offense must originate in juvenile court, but can be transferred to adult court
 - All misdemeanors must be filed in and heard in juvenile court
- Cases involving juveniles who were 16 or 17 at the time of the offense:
 - Class I- III felonies can be filed in either adult or juvenile court
 - Class IIIA & IV felonies must be filed in juvenile court, but can be transferred to adult court.
 - Misdemeanors 16 year olds must start in juvenile court, but can be transferred to adult court.
 - Misdemeanors 17 year olds can be filed either in juvenile or adult court until January 1, 2017.
 - Starting in 2017 all misdemeanors must be filed in juvenile court, but for youth 16 or 17 years of age the prosecutor can move to transfer cases to adult court.

This report does not contain information on recidivism. This information has previously been unavailable due to the time and resource intensive nature of collecting and analyzing required data. In 2016, the Administrative Office of Courts and Probation invested staff and financial resources in a project to produce rates of recidivism. Recidivism rates and analysis will be available in the 2017 Juvenile Justice legislative report.

¹Nebraska Crime Commission, Juvenile Court Reports, Minor or Status Offenses, https://ncc.nebraska.gov/juvenile-court-reports (January 20, 2017)

Statewide Results

Part (a) Juvenile Petitions and Adjudications

Nebraska Revised Statute 24-1007 (a) Juveniles prosecuted in juvenile court under subdivision (1), (2), (3)(b), or (4) of section 43-247, including the total number of filings and adjudications.

The Juvenile Petitions and Adjudications tables report the number of new juvenile cases and corresponding percent of adjudications by case type and demographic group for cases filed in 2016. The data consists of both county court and separate juvenile court cases. Only the most serious offense is counted for cases with multiple charges, pleas or

Out of
4,831 Juvenile cases
statewide,
3,124 (65%) were
adjudicated as
"Admit" in 2016.

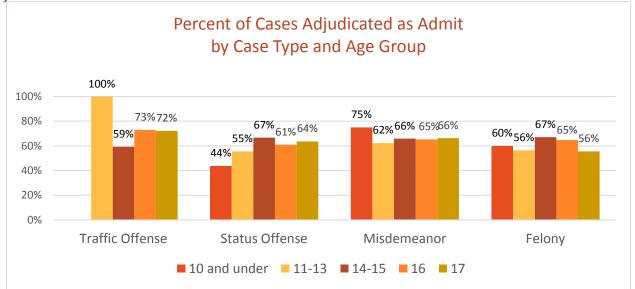
findings. Cases are counted in the Admit column if at least one charge was admitted to in court. Supplemental petitions are not included in this data set. Cases filed in November or December of 2016 may not have reached the adjudication stage of proceedings. Juvenile cases where the age is unknown are included in the report.

Juven	All Case		_	ation
Demo- graphic	Cohort	# Cases	# Admit	% Admit
	10 & under	37	22	59%
	11-13	613	368	60%
Age	14-15	1,656	1,092	66%
Group	16	1,296	840	65%
	17	1,227	800	65%
	Unknown	2	2	100%
	Female	1,501	948	63%
Gender	Male	3,258	2,123	65%
	Unknown	72	53	74%
	Am. Indian	97	66	68%
	Asian/P. I.	24	10	42%
	Black	597	311	52%
Race/ Ethnicity	Hispanic	613	400	65%
Lamilotty	White	1,907	1,333	70%
	Other	25	14	56%
	Unknown	1,568	990	63%
Total Cas	es	4,831	3,124	65%

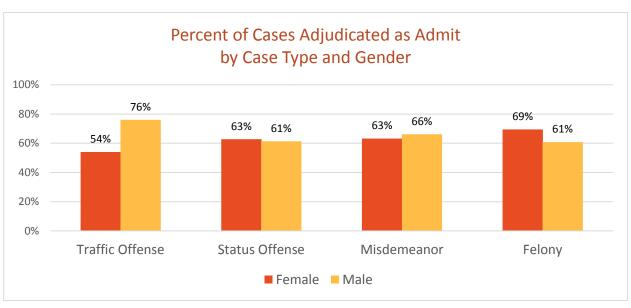
	Juvenile Petitions and Adjudication by Case Type Statewide													
Domo		Traffic Offense			Status Offense			Misdemeanor				Felony		
Demo- graphic	Cohort	# Cases	# Admit	% Admit	# Cases	# Admit	% Admit	# Cases	# Admit	% Admit	# Cases	# Admit	% Admit	
	10 and under	0	0	0%	16	7	44%	16	12	75%	5	3	60%	
	11-13	2	2	100%	164	91	55%	385	240	62%	62	35	56%	
Age Group	14-15	59	35	59%	300	200	67%	1,112	733	66%	185	124	67%	
Group	16	48	35	73%	218	133	61%	894	584	65%	136	88	65%	
	17	43	31	72%	143	91	64%	933	618	66%	108	60	56%	
	Unknown	0	0	0%	0	0	0%	2	2	100%	0	0	0%	
	Female	50	27	54%	392	246	63%	974	616	63%	85	59	69%	
Gender	Male	100	76	76%	440	270	61%	2,312	1,530	66%	406	247	61%	
	Unknown	2	0	0%	9	6	67%	56	43	77%	5	4	80%	
	Am. Indian	0	0	0%	14	6	43%	75	54	72%	8	6	75%	
	Asian/P. I.	1	1	100%	4	1	25%	12	6	50%	7	2	29%	
Race/	Black	3	1	33%	43	15	35%	468	252	54%	83	43	52%	
Ethnic-	Hispanic	48	31	65%	79	48	61%	441	288	65%	45	33	73%	
ity	White	89	63	71%	248	160	65%	1,357	964	71%	213	146	69%	
	Other	0	0	0%	3	2	67%	21	11	52%	1	1	100%	
	Unknown	11	7	64%	450	290	64%	968	614	63%	139	79	57%	
Total	Cases	152	103	68%	841	522	62%	3,342	2,189	65%	496	310	63%	

Overall 65% of cases were adjudicated as admit (not shown), with no real difference in the overall case subtypes. Significantly fewer 17 year olds were adjudicated as admit for felony cases (56%) than for misdemeanor cases (66%). Of Felony cases, a significant difference is found in the 52% of black juveniles, 69% of white juveniles and 73% of Hispanic juveniles adjudicated as admit. No real difference was found in felony cases adjudicated as admit between genders. At 76%, males are more likely to admit to traffic offenses than females (54%).

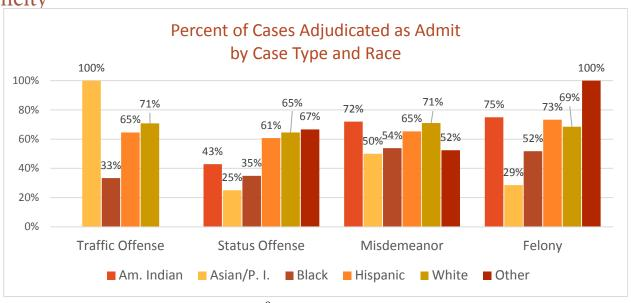
8 Nebraska Juvenile Justice System Statistical Annual Report: 2016



Gender



Race/Ethnicity



Part (b) Juveniles Prosecuted in Adult Criminal Court - Case Type

Nebraska Revised Statute 24-1007 (b) Juveniles prosecuted in adult criminal court for felonies, misdemeanors, and traffic offenses. The information shall include juveniles sentenced to terms in adult jails and prisons and juveniles placed on adult probation.

Juveniles Prosecuted in Adult Criminal Court tables consist of criminal and traffic cases in county court and criminal cases in district court that reached the point of sentencing in 2016. Cases with multiple charges are counted once per case and reported as the most severe offense. Cases for juveniles ages 13 and below must be filed and stay in juvenile court; however, judges have the authority to allow these cases in criminal court. Therefore, only juveniles ages 14 through 17 at the time of the offense appear in adult criminal court data, with rare exceptions.

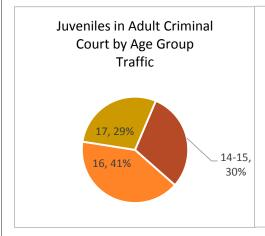
Of the 310 cases of juveniles prosecuted in adult criminal court, 27% were traffic cases, 45% were misdemeanor cases, and 29% were felony cases.

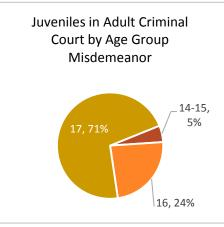
	Juveniles Prosecuted in Adult Criminal Court by Case Type Statewide												
Domographia	Cohort		All Cases		Traffic	Mi	sdemeanor	Felony					
Demographic	Conort	#	% of Total*	#	% of Total*	#	% of Total*	#	% of Total*				
	14-15	41	13%	25	30%	7	5%	9	10%				
Age Group	16	77	25%	34	41%	33	24%	10	11%				
	17	192	62%	24	29%	99	71%	69	78%				
	Female	75	26%	31	37%	36	27%	8	10%				
Gender	Male	219	74%	52	63%	98	73%	69	90%				
	Unknown	16		0		5		11					
	Am. Indian	6	0%	0	0%	6	0%	0	0%				
	Asian/P. I.	2	1%	1	1%	1	1%	0	0%				
	Black	46	18%	7	10%	14	12%	25	39%				
Race/ Ethnicity	Hispanic	87	34%	42	58%	31	26%	14	22%				
Lamiony	White	109	43%	20	27%	65	55%	24	38%				
	Other	4	2%	3	4%	1	1%	0	0%				
	Unknown	56		10		21		25					
Total Cases		310	100%	83	27%	139	45%	88	29%				

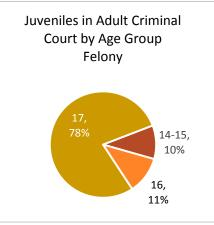
^{*}The percent of total cases by demographic is calculated using the valid percent (does not include cases with unknown gender or unknown race/ethnicity).

Of the 310 juvenile cases prosecuted in adult criminal court in 2016, 27% were traffic cases, 45% were misdemeanor cases, and 29% were felony cases.

Overall, the demographic groups most likely to be prosecuted in adult criminal courts were 17 year olds (62%), males (74%) and whites (43%). Among traffic cases in adult criminal court, the most likely to be prosecuted were 16-year-old juveniles (41%), males (63%) and Hispanics (58%). Of misdemeanors 17 year olds were most likely to be prosecuted (71%), males (73%) and whites (55%). The most likely to be prosecuted in adult court for felonies were 17 year olds (78%), males (90%) and whites (38%).

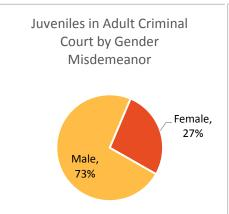


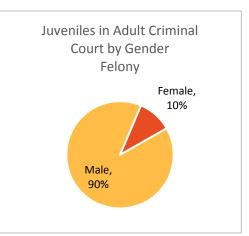




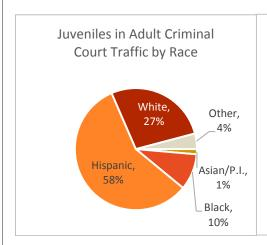
Gender

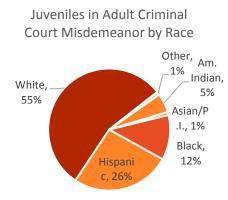


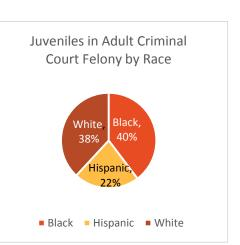




Race/Ethnicity







Part (b) Juveniles Prosecuted In Adult Criminal Court - Sentence

Nebraska Revised Statute 24-1007 (b) Juveniles prosecuted in adult criminal court for felonies, misdemeanors, and traffic offenses. The information shall include juveniles sentenced to terms in adult jails and prisons and juveniles placed on adult probation.

Juveniles Prosecuted in Adult Criminal Court tables include criminal and traffic cases in county court and criminal cases in district court that reached the point of sentencing in 2016. If multiple sentencing types occur within a case (ex. probation/jail), all sentencing types are included.

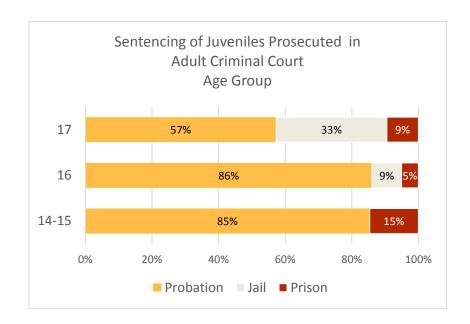
Of the 331 cases prosecuted in adult criminal court, 68% were sentenced to probation, 23% to jail and 9% to prison.

	Juveniles Prosecuted in Adult Criminal Court by Sentencing Statewide												
		Total	Cases	Prob	ation	Ja	ıil	Prison					
Demographic	Cohort	#	% of Total*	#	% of Cohort	#	% of Cohort	#	% of Cohort				
	14-15	41	12%	35	85%	0	0%	6	15%				
Age Group	16	79	24%	68	86%	7	9%	4	5%				
	17	211	64%	121	57%	70	33%	20	9%				
	Female	77	25%	62	81%	13	17%	2	3%				
Gender	Male	237	75%	156	66%	56	24%	25	11%				
	Unknown	17		6		8		3					
	Am. Indian	6	2%	1	17%	5	83%	0	0%				
	Asian/P. I.	2	1%	2	100%	0	0%	0	0%				
	Black	46	17%	23	50%	9	20%	14	30%				
Race/ Ethnicity	Hispanic	90	34%	67	74%	18	20%	5	6%				
Etimicity	White	117	44%	85	73%	26	22%	6	5%				
	Other	4	2%	4	100%	0	0%	0	0%				
	Unknown	66		42	64%	19	29%	5	8%				
Total Cases		331	100%	224	68%	77	23%	30	9%				

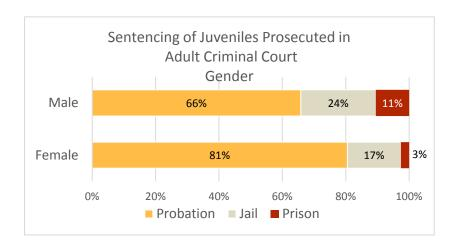
^{*}The percent of total cases by demographic is calculated using the valid percent (does not include cases with unknown gender or unknown race/ethnicity).

Overall, 68% of juvenile cases prosecuted in adult criminal court were sentenced to probation, 23% to jail and 9% to prison.

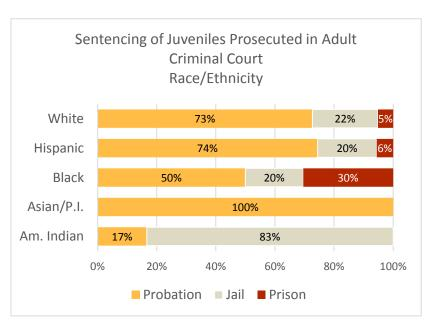
In adult criminal court overall two thirds (64%) of the cases were for 17 year olds, three fourths (75%) for males and 44% for whites. The most likely to be sentenced to probation were 16 year olds (86%), female (81%) and Asian/P.I. and other (100%), followed by Hispanic (74%). Most likely to receive jail sentences were 17 year olds (33%), males (24%) and American Indian (83%) followed by whites (22%). Prison sentences were most likley to be given to 14-15 year olds (at the time of offense) (15%), male (11%) and blacks (30%).



Gender



Race/Ethnicity



Part (c) Motions to Transfer Cases and Cases Transferred

Nebraska Revised Statute 24-1007 (c) The number of motions to transfer and the number of cases transferred to adult court from juvenile court and from adult criminal court to juvenile court.

The data for Motions to Transfer Cases and Cases Transferred consists of county court and district court adult criminal cases and county court and separate juvenile court juvenile cases within the same county. Motions to transfer cases and cases transferred that were entered in 2016 were included in the file. Cases may have been filed previously and transferred in 2016. There can be multiple motions to transfer a case and all are reported; transfers occur once per case.

	Motions to Transfer Cases and Cases Transferred Statewide											
		Juveni	le Court	to Adult Court	Adul	t Court to	Juvenile Cour	t				
Demographic	Cohort	Motion to Transfer	% of Total*	Cases Transferred	% of Total*	Motion to Transfer	% of Total*	Cases Transferred	% of Total*			
	10 & Under	0	0%	0	0%	1	1%	3	1%			
	11-13	1	2%	0	0%	2	2%	7	3%			
Age Group	14-15	3	5%	1	6%	11	12%	32	15%			
	16	21	36%	4	24%	23	25%	59	27%			
	17	34	58%	12	71%	55	60%	119	54%			
	Female	4	7%	1	6%	13	15%	56	26%			
Gender	Male	53	93%	15	94%	76	85%	157	74%			
	Unknown	2		1		3		7				
	Am. Indian	0	0%	0	0%	0	0%	0	0%			
	Asian/P. I.	2	4%	2	14%	3	4%	3	2%			
	Black	4	9%	0	0%	29	37%	17	9%			
Race/ Ethnicity	Hispanic	5	11%	2	14%	14	18%	39	20%			
Limitity	White	33	73%	10	71%	32	41%	134	69%			
	Other	1	2%	0	0%	0	0%	0	0%			
	Unknown	14	0	3		14		27				
Total Cases		59		17		92		220				

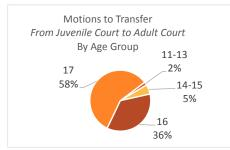
^{*}The percent of total cases by demographic is calculated using the valid percent within demographic (does not include cases with unknown gender or unknown race/ethnicity).

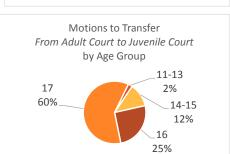
There were 59 motions to transfer from juvenile court to adult court filed in 2016, with 17 cases transferred. Among age groups, 58% of motions to transfer were for 17 year olds as well as 71% of cases transferred. Males comprised 93% of motions to transfer and 94% of transfers. Almost three fourths (73%) of motions to transfer were for whites as were 71% of transfers.

There were 92 motions to transfer from adult court to juvenile court filed in 2016, with 220 cases transferred during the year. Of the motions to transfer, 60% were for 17 year olds, 85% were for males, and 41% were for whites. Of cases transferred, 54% were for 17 year olds, 74% were for males, and 69% were for whites.

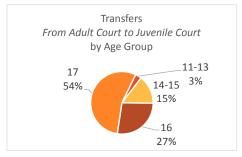
Juvenile court had 59 motions to transfer to adult court filed in 2016, and 17 cases transferred to adult court.

Adult court had 92 motions to transfer to juvenile court filed, and 220 cases transferred to juvenile court in the year.

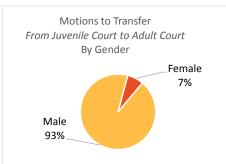


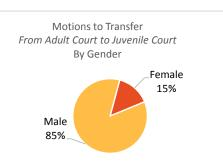


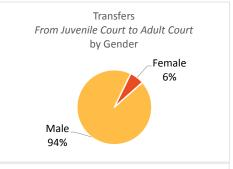
Transfers From Juvenile Court to Adult Court by Age Group 14-15 6% 17 71% 16 24%

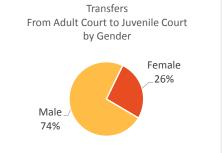


Gender

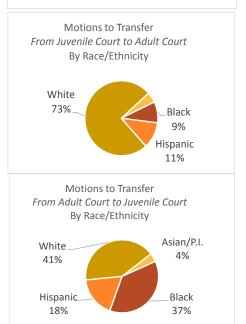


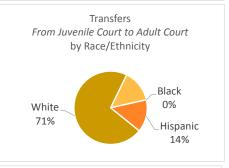


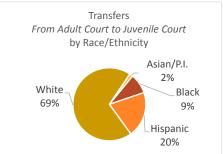




Race/Ethnicity







Nebraska Juvenile Justice System Statistical Annual Report: 2016

Part (d) Juvenile Probation Activity - Cases

Nebraska Revised Statute 24-1007 (d) Juveniles placed on juvenile probation, the number of juveniles

on probation in out-of-home care, the number of juveniles completing probation, the number of motions to revoke probation and probation revocations, and the average length of time on probation.

Juvenile Probation Activity - <u>Cases</u> tables consist of juvenile probation cases in county court and separate juvenile court that had the following activities during the year: placed on probation, out-of-home placement, motions to revoke, probation revoked, or satisfactory release. Juvenile cases may have multiple motions to revoke probation and multiple probation revocations. Therefore, the same case may be counted multiple times in the data. Cases may have been ordered to probation in previous years. All probation types are included.

Juvenile Probation Cases by Type of Probation									
Probation Types	# Cases	% of Total Cases							
Probation to the Court	331	7%							
Probation	3,590	77%							
Intensive Supervised Probation	285	6%							
Indefinite Probation	462	10%							
Total Probation Cases	4,668	100%							

	Juvenile Probation Activity Statewide Cases												
		Place Prob		Out-of-home Placement			ons to oke	Probation Revoked		Satisfactory Release			
Demographic	Cohort	# of Cases	% of Total*	# of Cases	% of Total*	# of Cases	% of Total*	# of Cases	% of Total*	# of Cases	% of Total*		
	10 & under	28	1%	2	0%	11	0%	0	0%	23	1%		
	11-13	729	16%	154	19%	407	18%	67	16%	410	15%		
A wa Chaum	14-15	1,818	39%	369	45%	1,052	46%	186	44%	1,059	38%		
Age Group	16	1,201	26%	197	24%	538	24%	104	25%	723	26%		
	17	891	19%	94	12%	276	12%	61	15%	578	21%		
	Unknown	1		0		0		0		0			
	F	1,395	31%	209	26%	608	27%	85	21%	943	35%		
Gender	M	3,170	69%	595	74%	1,619	73%	327	79%	1,774	65%		
	Unknown	103		12		57		6		76			
	Am. Indian	104	3%	20	3%	55	3%	7	2%	39	2%		
	Asian/P. I.	25	1%	7	1%	16	1%			12	1%		
	Black	696	21%	253	37%	439	27%	149	48%	334	17%		
Race/ Ethnicity	Hispanic	559	17%	83	12%	255	16%	48	16%	364	18%		
Etimicity	White	1,882	57%	309	46%	859	52%	105	34%	1,213	61%		
	Other	24	1%	6	1%	13	1%	0	0%	14	1%		
	Unknown	1,378		138		647		109		817			
Total Cases		4,668	100%	816	100%	2,284	100%	418	100%	2,793	100%		

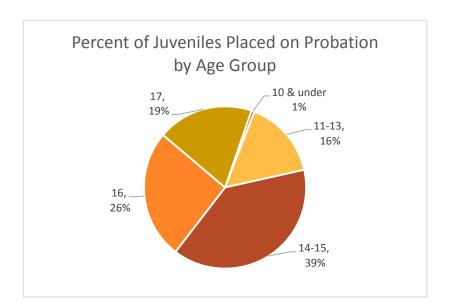
^{*}Percent of total cases is calculated using the valid percent within demographic. (Cases with an unknown demographic are not included).

In 2016, there were 4,668 cases with a juvenile placed on probation. Four out of ten (39%) cases were for juveniles age

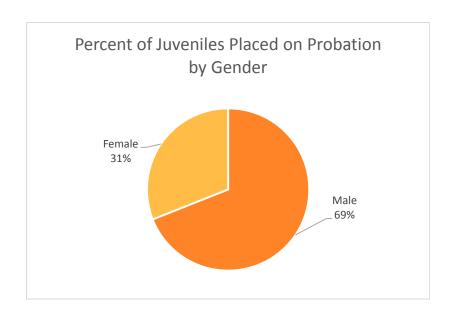
14-15, 69% of cases were for males, and 57% of cases were for whites. Of the out-of-home placements, 45% were for children ages 14-15, 74% of cases were for males, and 46% of cases were for whites. Of the 2,284 motions to revoke probation, 46% of cases were for 14-15 year olds, 73% of cases were for males, and 52% of cases were for white juveniles. Probation was revoked for 418 cases, of which 44% were ages 14-15, 79% of cases were for males, and 48% of cases were for black juveniles. There were 2,793 cases with a satisfactory release from probation. Of these, 38% were for juveniles ages 14-15, 65% were for males and 61% of cases were for whites.

During the year, 4,668 cases were given probation and 418 cases had probation revoked.

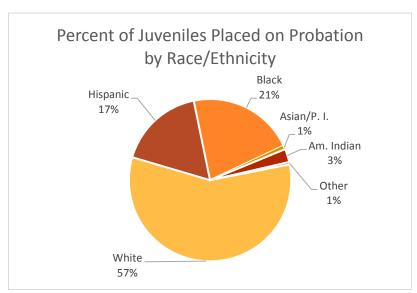
Source: JUSTICE



Gender



Race/Ethnicity



Part (d) Juvenile Probation Activity - Youth

Nebraska Revised Statute 24-1007 (d) Juveniles placed on juvenile probation, the number of juveniles on probation in out-of-home care, the number of juveniles completing probation, the number of motions to revoke probation and probation revocations, and the average length of time on probation.

The Juvenile Probation Activity - <u>Youth</u> data is provided from the Administrative Office of Probation's case management system, Nebraska Probation Application for Community Safety (NPACS). The table reports the number and percent of youth with various activity during the year. Youth are counted once in each category, regardless of the number of out-of-home placements, motions to revoke, or cases they may have in the court system. Age groups are calculated specific to the category.

outeger y.			Juvenil	e Probatio Statewido	on Activit e Juvenile	•					
Demo- graphic	Cohort	Place Proba			Out-of-home Placement ²		Motions to Revoke ³		Probation Revoked ⁴		actory ease ⁵
	Colloit	# of Youth	% of Total	# of Youth	% of Total	# of Youth	% of Total	# of Youth	% of Total	# of Youth	% of Total
	10 & under	5	0%	3	0%	1	0%	0	0%	4	0%
	11-13	816	29%	136	8%	49	4%	4	2%	112	4%
Age	14-15	235	8%	451	26%	269	21%	22	13%	458	16%
Group	16	720	25%	425	24%	318	25%	36	22%	464	16%
	17	837	30%	509	29%	400	32%	50	31%	816	29%
	18	217	8%	226	13%	224	18%	51	31%	991	35%
Gender	Female	947	33%	540	31%	382	30%	47	29%	977	34%
Gender	Male	1,883	67%	1,210	69%	879	70%	116	71%	1,868	66%
	Am. Indian	113	4%	85	5%	53	4%	3	2%	99	3%
	Asian/P.I.	20	1%	13	1%	11	1%	1	1%	25	1%
Race	Black	490	17%	454	26%	261	21%	46	28%	413	15%
	White	1,696	60%	920	53%	688	55%	79	48%	1,607	56%
	Other	511	18%	278	16%	248	20%	34	21%	701	25%
Eth mi nit-	Hispanic Origin	637	23%	336	19%	296	23%	44	27%	794	28%
Ethnicity	Not of Hispanic Origin	2,193	77%	1,414	81%	965	77%	119	73%	2,051	72%
Total Youth	1	2,830	100%	1,750	100%	1,261	100%	163	100%	2,845	100%

¹ Age at which the probation term began. ² Age at the first admission to out-of-home placement.

2016 saw 2,830 youth placed on probation. Three out of ten (30%) were 17 years of age, two thirds (67%) were male and six out of ten (60%) were white. Of the 1,750 youth with an out-of-home placement within the year, 29% were 17 year olds, 69% were male, and 53% were white. There were 1,261 motions to revoke probation, 32% of which were for 17 year olds, seven out of ten (70%) for males, and half (55%) for whites. 163 youth had their probation revoked in the year. Of these youth, both 17

In 2016, 2,830 youth were placed on probation, 2,845 had a satisfactory release, and 163 had probation revoked.

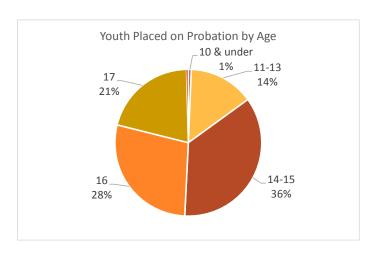
and 18 year olds comprised 31%. 71% of this group were male, and 48% were white. A total of 2,845 youth had a satisfactory release from probation. Over a third (35%) were 18 years old, 66% were male and 56% were white. Hispanic origin comprised close to a quarter of the population, ranging from 19% in out-of-home placement to 28% of those with a satisfactory release.

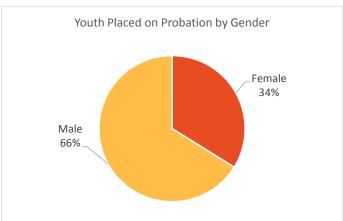
Age groups for the Probation - Youth tables are now calculated as stated in the table footnotes. This is in alignment with how the Administrative Office of Probation reports the age of its population.

³ Age as of the file date for motion to revoke. ⁴ Age as of the disposition date for motion to revoke.

⁵ Age as of the disposition date for discharge from probation.

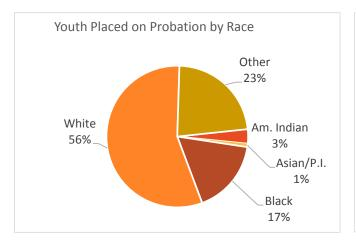
Gender

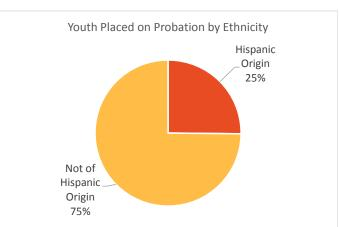




Race

Ethnicity





The out-of-home placement (OHP) is a listing of all youth who were placed in an out-of-home placement at some point during the year. This information represents the number of youth that were out-of-home, not the number of placements. For example, one youth may be out-of-home in detention, move to a shelter and eventually transition home. The youth would be counted once even though they had two different OHP.

Part (d) Juvenile Probation Activity - Youth Risk Levels and Length of Probation

Youth Level of Service/Case Management Inventory (YLS/CMI) is an assessment tool used to determine the level of risk and appropriate placement for youth on probation. The following table shows the classification results of youth upon entry and exit from probation. Youth that are determined to be low or moderate low risk go through Juvenile Community-Based Resource (JCBR/Low/Moderate Low), those determined to be high or moderate high risk go through Juvenile Community-Based Intervention (JCBI/High/Moderate HighRisk)

		Juvenile Proba	tion Activ	vity - Youth Risk Statewide Juve		nd Length of Prob	ation			
Demo-	Cohort	Initial Risk Level ¹ (# of Youth)				Final Risk Lev (# of Youth		Length of Probation ³		
graphic	Conort	JCBR/Low/ Moderate Low	JCBI/ High	No Assessment**	JCBR/ Low	JCBI/High/ Moderate High	No Assessment**	# of Youth	Average in Months	
	10 & under	3	2	0	5	0	0	5	11.3	
	11-13	484	316	16	94	26	5	125	9.1	
A C	14-15	125	101	9	376	136	15	527	9.5	
Age Group	16	383	312	25	342	198	18	558	12.5	
	17	472	342	23	600	395	25	1,020	12.9	
	18*	130	82	5	880	822	9	1,711	14.8	
Gender	Female	557	354	36	814	431	25	1,270	12.4	
Gender	Male	1,040	801	42	1,483	1,146	47	2,676	13.5	
	Am. Indian	57	53	3	67	87	2	156	16.1	
	Asian/P.I.	17	3	0	21	9	0	30	15.4	
Race	Black	247	234	9	339	309	5	653	14.7	
	White	989	669	38	1,335	776	35	2,146	12.4	
	Other	287	196	28	535	396	30	961	13.3	
	Hispanic Origin	358	245	34	608	426	31	1,065	12.9	
Ethnicity	Not of Hispanic Origin	1,239	910	44	1,689	1,151	41	2,881	13.2	
Total Youth		1,597	1,155	78	2,297	1,577	72	3,946	13.1	

^{*}The Juvenile Court's jurisdicition terminates at the age of majority. The age group for 18 year olds average length of probation includes 18 and 19 year olds.

**No YLS/CMI assessment completed prior to termination of probation due to a brief probation term or successful completion of pre-dispositional services.

Of the 2,830 youth placed on probation in 2016 56% were initially assessed at a low level of risk, with 41% at a high level. Of youth released from probation, 58% were low risk, while 40% were high risk.

The average length of probation was 13.1 months. Among demographics, the groups with the highest average length of propation were youth 18 years of age with an average of 4.8 months, males 13.5 months and American Indians 16.1 months. Youth not of Hispanic origin had an average of 13.2 months of probation.

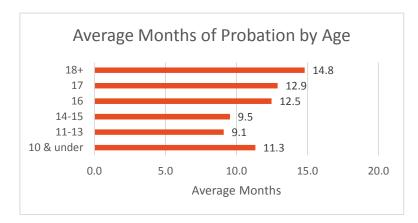
Age groups for the Probation - Youth tables are now calculated as stated in the table footnotes. This is in alignment with how the Administrative Office of Probation reports the age of its population.

Source: NPACS

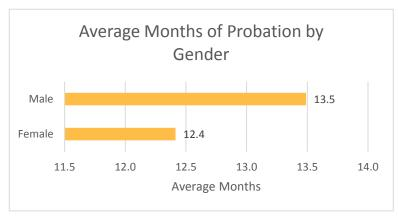
¹ Age at which probation term began.

² Age as of the disposition date for discharge from probation

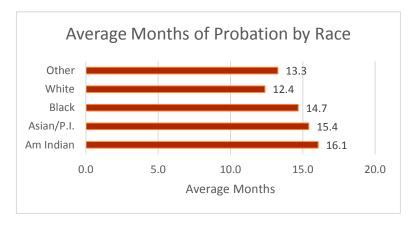
³ Age as of the disposition date for discharge from probation



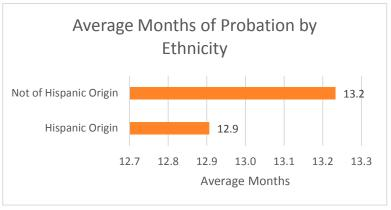
Gender



Race



Ethnicity



Part (e) Juveniles Access to Counsel

Nebraska Revised Statute 24-1007 (e) juveniles with and without access to counsel in juvenile and adult court, both appointed and retained.

The Juveniles Access to Counsel table displays the percent of juveniles represented by an attorney in criminal cases from county court and district court and juvenile cases from county court and separate juvenile court. Data includes new cases filed and cases transfered from one county to another during calendar year 2016. Cases filed in 2016 may not have reached the sentencing/adjudication stage of proceedings.

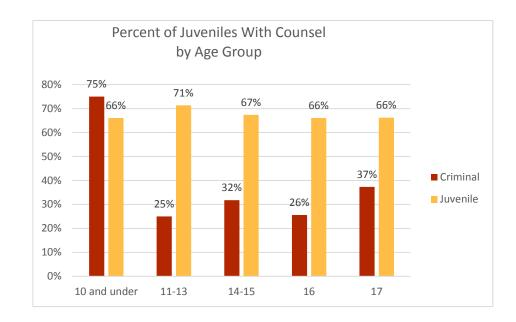
One third (34%) of juvenile cases in criminal court had access to counsel, while two thirds (67%) of cases in juvenile court had access to counsel.

	Juveniles Access to Counsel Statewide												
			Criminal (Court Cases			Juvenile C	Court Cases					
Demographic	Cohort	Total Criminal Court Cases	# Without Counsel	# With Counsel	% With Counsel	Total Juvenile Court Cases	# Without Counsel	# With Counsel	% With Counsel				
	10 & under	4	1	3	75%	53	18	35	66%				
	11-13	16	12	4	25%	778	223	555	71%				
	14-15	126	86	40	32%	2,143	699	1,444	67%				
Age Group	16	446	332	114	26%	1,714	582	1,132	66%				
	17	1,121	703	418	37%	1,644	556	1,088	66%				
	Unknown	0	0	0	0%	3	0	3	100%				
	Female	498	385	113	23%	1,991	673	1,318	66%				
Gender	Male	1,165	732	433	37%	4,254	1,369	2,885	68%				
	Unknown	50	17	33	66%	89	36	53	60%				
	Am. Indian	39	30	9	23%	121	35	86	71%				
	Asian/P. I.	17	12	5	29%	33	5	28	85%				
	Black	224	104	120	54%	972	53	919	95%				
Race/ Ethnicity	Hispanic	258	169	89	34%	754	244	510	68%				
Limitity	White	952	699	253	27%	2,436	853	1,583	65%				
	Other	3	2	1	33%	40	6	34	85%				
	Unknown	220	118	102	46%	1,979	882	1,097	55%				
Total Cases		1,713	1,134	579	34%	6,335	2,078	4,257	67%				

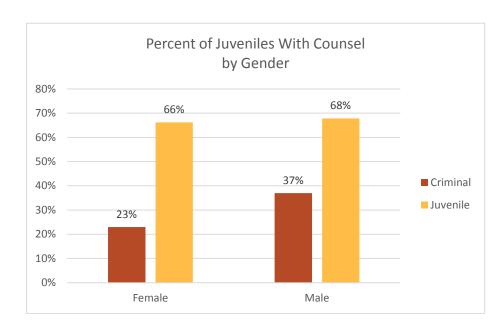
Cases for juveniles ages 13 and below must be filed and stay in juvenile court; however, judges have the authority to allow these cases to be filed in criminal court. Cases for juveniles below age 13 heard in criminal court are typically transferred to juvenile court, dismissed, or the juvenile is fined.

Overall, of the 1,713 juvenile cases filed in criminal court, one third (34%) had access to counsel. Of the 6,335 juvenile court cases, over two thirds (67%) of total cases had access to counsel.

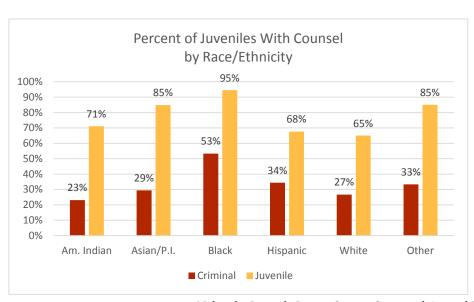
Demographic groups most likely to have counsel in criminal court were age 10 & under (75%), followed by 37 % of 17 year olds, 37% of males, and 54% of blacks. In juvenile court 11-31 year olds (71%) were most likely to have access to counsel, as were males (68%), and blacks (95%).



Gender



Race/Ethnicity



Nebraska Juvenile Justice System Statistical Annual Report: 2016

Part (f) Rates of Recidivism

Nebraska Revised Statute 24-1007 (f) Rates of recidivism.

This report does not contain information on recidivism. This information has previously been unavailable due to the time and resource intensive nature of collecting and analyzing required data. In 2016, the Administrative Office of Courts and Probation invested staff and financial resources in a project to produce rates of recidivism. Recidivism rates and analysis will be available in the 2017 Juvenile Justice legislative report.

Part (a) Adjudication of Juvenile Petitions

Nebraska Revised Statute 24-1007 (a) Juveniles prosecuted in juvenile court under subdivision (1), (2), (3), or (4) of section 43-247, including the total number of filings and adjudications.

The Juvenile Petitions and Adjudications tables report the number of new juvenile cases and corresponding percent of adjudications by case type and demographic for cases filed in 2016. The data consists of both county court and separate juvenile court cases. Cases with multiple charges, pleas or findings are counted once per case. Supplemental petitions are not included in this data set. Cases filed in November or December of 2016 may not have reached the adjudication stage of proceedings.

	Number of Juvenile Cases and Adjudication by Case Type District												
Dis-	Demo-	Ti	raffic Offe	nse	Status Offense			M	isdemean	or		Felony	
trict	graphic	# Cases	# Admit	% Admit	# Cases	# Admit	% Admit	# Cases	# Admit	% Admit	# Cases	# Admit	% Admit
	10 and under	0	0	0%	4	1	25%	2	2	100%	0	0	0%
	11-13	0	0	0%	9	5	56%	28	23	82%	2	2	100%
	14-15	4	3	75%	22	17	77%	68	45	66%	7	7	100%
	16	2	2	100%	13	10	77%	63	43	68%	9	3	33%
	17	3	3	100%	19	11	58%	59	38	64%	3	1	33%
D1	Female	3	2	67%	31	22	71%	59	30	51%	4	3	75%
	Male	6	6	100%	36	22	61%	146	109	75%	17	10	59%
	Unknown	0	0	0%	0	0	0%	15	12	80%	0	0	0%
	Black	0	0	0%	0	0	0%	2	1	50%	1	1	100%
	Hispanic	2	2	100%	2	1	50%	6	5	83%	1	1	100%
	White	5	4	80%	4	4	100%	39	32	82%	4	3	75%
	Unknown	2	2	100%	61	39	64%	173	113	65%	15	8	53%
Dis	trict Total	9	8	89%	67	44	66%	220	151	69%	21	13	62%

			Juv	enile Ca	ses and A		ion by C ounty	ase Type	and Age	Group				
ict		Λαο	Tra	affic Offer	nse	Sta	tus Offer	nse	Mi	isdemear	nor		Felony	
District	County	Age Group	# Cases	# Admit	% Admit	# Cases	# Admit	% Admit	# Cases	# Admit	% Admit	# Cases	# Admit	% Admit
		10 and under	0	0	0%	4	1	25%	0	0	0%	0	0	0%
		11-13	0	0	0%	7	4	57%	6	4	67%	0	0	0%
	Gage	14-15	0	0	0%	17	12	71%	24	11	46%	2	2	100%
		16	0	0	0%	9	7	78%	26	10	38%	3	1	33%
		17	0	0	0%	17	9	53%	22	10	45%	1	0	0%
		10 and under	0	0	0%	0	0	0%	1	1	100%	0	0	0%
	T 00	11-13	0	0	0%	0	0	0%	4	4	100%	1	1	100%
	Jefferson	14-15	0	0	0%	3	3	100%	9	7	78%	1	1	100%
		16	0	0	0%	0	0	0%	7	7	100%	3	1	33%
		17	0	0	0%	0	0	0%	17	15	88%	2	1	50%
	T - 1	14-15	0	0	0%	0	0	0%	1	0	0%	0	0	0%
	Johnson	16	0	0	0%	0	0	0%	1	0	0%	0	0	0%
	Nemaha	11-13	0	0	0%	1	1	100%	0	0	0%	0	0	0%
		14-15	0	0	0%	1	1	100%	2	2	100%	1	1	100%
		16	0	0	0%	1	0	0%	1	1	100%	0	0	0%
D1		17	0	0	0%	0	0	0%	2	2	100%	0	0	0%
		10 and under	0	0	0%	0	0	0%	1	1	100%	0	0	0%
	Pawnee	16	0	0	0%	2	2	100%	1	1	100%	0	0	0%
		17	0	0	0%	0	0	0%	1	1	100%	0	0	0%
		11-13	0	0	0%	1	0	0%	2	1	50%	0	0	0%
	D: 1 1	14-15	0	0	0%	1	1	100%	9	5	56%	1	1	100%
	Richardson	16	0	0	0%	1	1	100%	6	5	83%	2	1	50%
		17	0	0	0%	2	2	100%	1	1	100%	0	0	0%
		11-13	0	0	0%	0	0	0%	4	3	75%	1	1	100%
	C-1:	14-15	4	3	75%	0	0	0%	18	16	89%	1	1	100%
	Saline	16	2	2	100%	0	0	0%	15	14	93%	0	0	0%
		17	3	3	100%	0	0	0%	12	5	42%	0	0	0%
		11-13	0	0	0%	0	0	0%	12	11	92%	0	0	0%
	Ть	14-15	0	0	0%	0	0	0%	5	4	80%	1	1	100%
	Thayer	16	0	0	0%	0	0	0%	6	5	83%	1	0	0%
		17	0	0	0%	0	0	0%	4	4	100%	0	0	0%

			Juv	enile Ca	ses and		cation by ounty	7 Case T	ype and	Gender				
ict			Tra	affic Offe	nse	Sta	itus Offei	nse	M	isdemear	nor		Felony	
District	County	Gender	# Cases	# Admit	% Admit	# Cases	# Admit	% Admit	# Cases	# Admit	% Admit	# Cases	# Admit	% Admit
		Female	0	0	0%	29	21	72%	33	12	36%	3	2	67%
	Gage	Male	0	0	0%	25	12	48%	43	21	49%	3	1	33%
		Unknown	0	0	0%	0	0	0%	2	2	100%	0	0	0%
		Female	0	0	0%	0	0	0%	7	6	86%	0	0	0%
	Jefferson	Male	0	0	0%	3	3	100%	26	24	92%	7	4	57%
		Unknown	0	0	0%	0	0	0%	5	4	80%	0	0	0%
	Johnson	Male	0	0	0%	0	0	0%	2	0	0%	0	0	0%
	Nemaha	Female	0	0	0%	2	1	50%	0	0	0%	0	0	0%
	Nemana	Male	0	0	0%	1	1	100%	5	5	100%	1	1	100%
D1	Pawnee	Male	0	0	0%	2	2	100%	3	3	100%	0	0	0%
		Female	0	0	0%	0	0	0%	2	0	0%	0	0	0%
	Richard- son	Male	0	0	0%	5	4	80%	13	10	77%	3	2	67%
	5011	Unknown	0	0	0%	0	0	0%	3	2	67%	0	0	0%
		Female	3	2	67%	0	0	0%	13	8	62%	0	0	0%
	Saline	Male	6	6	100%	0	0	0%	33	27	82%	2	2	100%
		Unknown	0	0	0%	0	0	0%	3	3	100%	0	0	0%
		Female	0	0	0%	0	0	0%	4	4	100%	1	1	100%
	Thayer	Male	0	0	0%	0	0	0%	21	19	90%	1	0	0%
		Unknown	0	0	0%	0	0	0%	2	1	50%	0	0	0%

	Juvenile Cases and Adjudication by Case Type and Race/Ethnicity County													
ict			Tra	affic Offe	nse	Sta	itus Offei	nse	M	isdemear	nor		Felony	
District	County	Race	# Cases	# Admit	% Admit									
		Hispanic	0	0	0%	2	1	50%	1	1	100%	0	0	0%
	Gage	White	0	0	0%	1	1	100%	2	2	100%	0	0	0%
		Unknown	0	0	0%	51	31	61%	75	32	43%	6	3	50%
		Hispanic	0	0	0%	0	0	0%	1	1	100%	1	1	100%
	Jefferson	White	0	0	0%	0	0	0%	8	8	100%	0	0	0%
		Unknown	0	0	0%	3	3	100%	29	25	86%	6	3	50%
	Johnson	Unknown	0	0	0%	0	0	0%	2	0	0%	0	0	0%
	Nemaha	White	0	0	0%	0	0	0%	1	1	100%	1	1	100%
	Nemana	Unknown	0	0	0%	3	2	67%	4	4	100%	0	0	0%
D1	D	White	0	0	0%	2	2	100%	2	2	100%	0	0	0%
	Pawnee	Unknown	0	0	0%	0	0	0%	1	1	100%	0	0	0%
		Black	0	0	0%	0	0	0%	0	0	0%	1	1	100%
	Richard- son	White	0	0	0%	1	1	100%	13	8	62%	2	1	50%
	8011	Unknown	0	0	0%	4	3	75%	5	4	80%	0	0	0%
		Black	0	0	0%	0	0	0%	2	1	50%	0	0	0%
	Saline	Hispanic	2	2	100%	0	0	0%	4	3	75%	0	0	0%
	Sanne	White	5	4	80%	0	0	0%	13	11	85%	1	1	100%
		Unknown	2	2	100%	0	0	0%	30	23	77%	1	1	100%
	Thayer	Unknown	0	0	0%	0	0	0%	27	24	89%	2	1	50%

Part (b) Juveniles Prosecuted in Adult Criminal Court - Case Type

Nebraska Revised Statute 24-1007 (b) Juveniles prosecuted in adult criminal court for felonies, misdemeanors, and traffic offenses. The information shall include juveniles sentenced to terms in adult jails and prisons and juveniles placed on adult probation.

Juveniles Prosecuted in Adult Criminal Court tables consist of criminal and traffic cases in county court and criminal cases in district court that reached the point of sentencing in 2016. Cases with multiple charges are counted once per case and reported as the most severe offense. Cases for juveniles ages 13 and below must be filed and stay in juvenile court; however, judges have the authority to allow these cases in criminal court. Therefore, only juveniles ages 14 through 17 at the time of the offense appear in adult criminal court data, with rare exceptions.

	Juveniles Prosecuted in Adult Criminal Court by Case Type District												
	All Cases Traffic Misdemeanor Felony												
District	Demographic	Cohort	#	% of Total*	#	% of Cohort	#	% of Cohort	#	% of Cohort			
	A C	16	1	13%		0%	1	17%		0%			
	Age Group	17	7	88%		0%	5	83%	2	100%			
	C	Male	6	100%	0	0%	5	100%	1	100%			
D1	Gender	Unknown	2		0		1		1				
	Race/Ethnicity	Hispanic	1	50%	0	0%	1	50%	0	0%			
		White	1	50%	0	0%	1	50%	0	0%			
	Unknown 6 0 4 2												
Dis	District Total 8 100% 0 100% 6 100% 2 0%												

^{*}Percent of total cases is calculated using the valid percent within the demographic (cases with unknown gender or unknown race/ethnicity are not included).

Jı	Juveniles Prosecuted in Adult Criminal Court by Case Type and Age Group County											
rict	All Cases Traffic Misdemeanor Felony											
District	County	Cohort	# Cases	# Cases	# Cases	# Cases						
	Fillmore	17	1	0	0	1						
Di	Jefferson	17	3	0	2	1						
DI	D1 Saline 16 1 0 1 0											
	Saime	17	3	0	3	0						

	Juveniles Prosecuted in Adult Criminal Court by Case Type and Gender County											
County Cohort # Cases # Cases # Cases # Cases # Cases												
Dist	County	Cohort	# Cases	# Cases	# Cases	# Cases						
	Fillmore	Unknown	1	0	0	1						
Di	Iofforcon	Male	2	0	1	1						
DI	D1 Jefferson Unknown 1 0 1 0											
Saline Male 4 0 4 0												

Juveniles Prosecuted in Adult Criminal Court by Case Type and Race/Ethnicity County											
rict			All Cases	Traffic	Misdemeanor	Felony					
District	County	Cohort	# Cases	# Cases	# Cases	# Cases					
	Fillmore	Unknown	1	0	0	1					
	Jefferson	Unknown	3	0	2	1					
D1		Hispanic	1	0	1	0					
	Saline	White	1	0	1	0					
		Unknown	2	0	2	0					

Part (b) Juveniles Prosecuted in Adult Criminal Court - Sentence

Nebraska Revised Statute 24-1007 (b) Juveniles prosecuted in adult criminal court for felonies, misdemeanors, and traffic offenses. The information shall include juveniles sentenced to terms in adult jails and prisons and juveniles placed on adult probation.

Juveniles Prosecuted in Adult Criminal Court tables include criminal and traffic cases in county court and criminal cases in district court that reached the point of sentencing in 2016. If multiple sentencing types occur within a case (ex. probation/jail), all sentencing types are included.

	Juveniles Prosecuted in Adult Criminal Court by Sentence District												
			A	all Cases	Pro	bation		Jail	P	rison			
District													
	16 2 22% 1 50% 1 50% 0 0%												
Age Group 17 7 78% 6 86% 1 14% 0 0%													
	Gender	Male	7	100%	5	71%	2	29%	0	0%			
D1	Gender	Unknown	2		1	50%	0	0%	1	50%			
		Hispanic	1	50%	1	100%	0	0%	0	0%			
	Race/Ethnicity White 1 50% 1 100% 0 0% 0 0%												
	Unknown 7 4 57% 2 29% 1 14%												
Dis	District Total 9 100% 6 78% 2 22% 1 0%												

^{*}Percent of total cases is calculated using the valid percent within the demographic (cases with unknown gender or unknown race/ethnicity are not included).

	Juveniles Prosecuted in Adult Criminal Court by Sentence and Age Group County											
District	Country	Cohort	All Cases	Probation	Jail	Prison						
District	County	Colloit	# Cases	# Cases	# Cases	# Cases						
	Fillmore	17	1	0	0	1						
Di	Jefferson	17	4	2	2	0						
D1	Saline	16	1	1	0	0						
	Saline	17	3	3	0	0						

	Juveniles Prosecuted in Adult Criminal Court by Sentence and Gender County											
District	Country	Cohort	All Cases	Probation	Jail	Prison						
District	County	Conort	# Cases	# Cases	# Cases	# Cases						
	Fillmore	Unknown	1	0	0	1						
Di	1.0	Male	3	1	2	0						
וע	D1 Jefferson Unknown 1 1 0 0											
	Saline Male 4 4 0 0											

Juveniles Prosecuted in Adult Criminal Court by Sentence and Race/Ethnicity County										
District	Country	Cohort	All Cases	Probation	Jail	Prison				
District	County	Colloit	# Cases	# Cases	# Cases	# Cases				
	Fillmore	Unknown	1	0	0	1				
	Jefferson	Unknown	4	2	2	0				
D1		Hispanic	1	1	0	0				
	Saline	White	1	1	0	0				
		Unknown	2	2	0	0				

Part (c) Motions to Transfer Courts and Transfers

Nebraska Revised Statute 24-1007 (c) The number of motions to transfer and the number of cases transferred to adult court from juvenile court and from adult criminal court to juvenile court.

The data for Motions to Transfer Cases and Cases Transferred consists of county court and district court adult criminal cases and county court and separate juvenile court juvenile cases within the same county. Motions to transfer cases and cases transferred that were entered in 2016 were included in the file. Cases may have been filed previously and transferred in 2016. There can be multiple motions to transfer a case and all are reported; transfers occur once per case.

Motions to Transfer Courts and Transfers District											
				•	Court to Court		Adult Court to Juvenile Court				
District	Demographic	Cohort	Motion to	Transfer	Trans	ferred	Motion to Transfer Transferred				
			#	%	#	%	#	%	#	%	
		14-15	0	0%	0	0%		0%	2	33%	
	Age Group	16	0	0%	0	0%	0	0%	1	17%	
		17	6	100%	1	100%	1	50%	3	50%	
D1	Gender	Male	6	100%	1	100%	2	100%	5	83%	
	Gender	Unknown	0	0%	0	0%	0	0%	1	17%	
		Hispanic	0	0%	0	0%	0	0%	1	33%	
	Race/Ethnicity	White	0	0%	0	0%	1	100%	2	67%	
		Unknown	6	0%	1	0%	1	0%	3	0%	
Dis	strict Total		6	100%	1	100%	2	100%	6	100%	

Motions to Transfer Courts and Transfers by Age Group County										
			Juvenile Court	to Adult Court	Adult Court to Juvenile Court					
District	County	Cohort	Motion to Transfer	Transferred	Motion to Transfer	Transferred				
	Gage	17	1	0	0	0				
	Jefferson	17	5	1	1	2				
D1	Saline	14-15	0	0	1	2				
		16	0	0	0	1				
	Thayer	17	0	0	0	1				

Motions to Transfer Courts and Transfers by Gender County										
			Juvenile Court	to Adult Court	Adult Court to Juvenile Court					
District	County Cohort		Motion to Transfer	Transferred	Motion to Transfer	Transferred				
	Gage	Male	1	0	0	0				
	Jefferson	Male	5	1	1	1				
D1		Unknown	0	0	0	1				
-	Saline	Male	0	0	1	3				
	Thayer	Male	0	0	0	1				

Motions to Transfer Courts and Transfers by Race/Ethnicity County									
			Juvenile Court	to Adult Court	Adult Court to Juvenile Court				
District	County	Cohort	Motion to Transfer	Transferred	Motion to Transfer	Transferred			
	Gage	Unknown	1	0	0	0			
	Jefferson	Unknown	5 1		1	2			
D1	Saline	Hispanic	0	0	0	1			
		White	0	0	1	2			
	Thayer	Unknown	0	0	0	1			

Part (d) Juvenile Probation Activity - Cases

Nebraska Revised Statute 24-1007 (d) Juveniles placed on juvenile probation, the number of juveniles on probation in out-of-home care, the number of juveniles completing probation, the number of motions to revoke probation and probation revocations, and the average length of time on probation.

Juvenile Probation Activity - <u>Cases</u> tables consist of juvenile probation cases in county court and separate juvenile court that had the following activities during the year: placed on probation, out-of-home placement, motions to revoke, probation revoked, or satisfactory release. Probation cases may have multiple motions to revoke probation and multiple probation revocations. Cases may have been ordered to probation in previous years. All probation types are included.

	Juvenile Probation Activity - Cases District											
Dis-	Demo-	Cohort	Placed on Probation		Out-of-home Placement		Motions to Revoke		Probation Revoked		Satisfactory Release	
trict	graphic	Conort	# of Cases	% of Total*	# of Cases	% of Total*	# of Cases	% of Total*	# of Cases	% of Total*	# of Cases	% of Total*
		10 & under	0	0%	0	0%	0	0%	0	0%	1	1%
		11-13	21	11%	2	7%	4	9%	0	0%	28	23%
	Age Group	14-15	64	34%	8	30%	18	40%	2	50%	37	31%
	Group	16	53	28%	8	30%	15	33%	1	25%	33	27%
		17	50	27%	9	33%	8	18%	1	25%	22	18%
		F	52	29%	0	0%	12	27%	0	0%	40	34%
D1	Gender	M	125	71%	25	100%	32	73%	4	100%	78	66%
		Unknown	11		2		1		0		3	
		Black	1	2%	0	0%	1	9%	0	0%	5	9%
	Race/	Hispanic	9	18%	1	13%	2	18%	0	0%	14	25%
	Ethnic- ity	White	41	80%	7	88%	8	73%	2	100%	36	65%
		Unknown	137		19		34		2		66	
	Dist	rict Total	188	100%	27	100%	45	100%	4	100%	121	100%

^{*}Percent of total cases is calculated using the valid percent (cases with unknown gender or unknown race/ethnicity are not included).

Juvenile Probation Activity - Cases by Age Group County											
District	County	Age Group	Placed on Probation	Out-of-home Placement	Motions to Revoke	Probation Revoked	Satisfactory Release				
		11-13	8	1	4	0	10				
	Gage	14-15	27	5	11	0	14				
	Gage	16	17	2	8	0	9				
		17	13	4	3	0	7				
		11-13	2	0	0	0	6				
	Jefferson	14-15	4	0	0	0	2				
	jenerson	16	12	1	2	0	4				
		17	16	5	5	1	4				
	Johnson	14-15	1	0	0	0	3				
		16	1	0	0	0	2				
	Nemaha	11-13	1	0	0	0	0				
		14-15	7	0	0	0	3				
		16	3	0	0	0	4				
D1		17	3	0	0	0	2				
	Pawnee	11-13	0	0	0	0	1				
	Richardson	11-13	1	0	0	0	1				
		14-15	5	0	1	0	0				
		16	5	2	2	0	2				
		17	5	0	0	0	1				
		11-13	2	0	0	0	9				
	Saline	14-15	13	2	4	0	13				
	Same	16	10	2	2	1	10				
		17	10	0	0	0	6				
		10 & under	0	0	0	0	1				
		11-13	7	1	0	0	1				
	Thayer	14-15	7	1	2	2	2				
		16	5	1	1	0	2				
		17	3	0	0	0	2				

Juvenile Probation Activity - Cases by Gender County										
District	County	Gender	Placed on Probation	Out-of-home Placement	Motions to Revoke	Probation Revoked	Satisfactory Release			
		Female	32	0	11	0	20			
	Gage	Male	31	10	15	0	20			
		Unknown	2	2	0	0	0			
		Female	8	0	0	0	5			
	Jefferson	Male	25	6	7	1	11			
		Unknown	1	0	0	0	0			
	Johnson	Male	2	0	0	0	5			
	Nemaha	Female	2	0	0	0	0			
	Nemana	Male	12	0	0	0	9			
D1	Pawnee	Male	0	0	0	0	1			
		Female	0	0	0	0	1			
	Richardson	Male	13	2	3	0	2			
		Unknown	3	0	0	0	1			
		Female	6	0	1	0	11			
	Saline	Male	25	4	4	1	27			
		Unknown	4	0	1	0	0			
		Female	4	0	0	0	3			
	Thayer	Male	17	3	3	2	3			
		Unknown	1	0	0	0	2			

Juvenile Probation Activity - Cases by Race/Ethnicity County									
District	County	Race/Ethnicity	Placed on Probation	Out-of-home Placement	Motions to Revoke	Probation Revoked	Satisfactory Release		
		Black	0	0	0	0	1		
	C	Hispanic	2	0	0	0	1		
	Gage	White	2	0	1	0	1		
		Unknown	61	12	25	0	37		
		Hispanic	1	0	0	0	0		
	Jefferson	White	9	5	4	0	6		
		Unknown	24	1	3	1	10		
	Johnson	White	1	0	0	0	4		
		Unknown	1	0	0	0	1		
	Nemaha	White	6	0	0	0	7		
D1	Nemana	Unknown	8	0	0	0	2		
	Pawnee	White	0	0	0	0	1		
		Black	1	0	1	0	0		
	Richardson	White	9	1	1	0	2		
		Unknown	6	1	1	0	2		
		Black	0	0	0	0	4		
	Calina	Hispanic	6	1	2	0	13		
	Saline	White	13	1	1	1	14		
		Unknown	16	2	3	0	7		
	Т	White	1	0	1	1	1		
	Thayer	Unknown	21	3	2	1	7		

Part (d) Juvenile Probation Activity - Youth

Nebraska Revised Statute 24-1007 (d) Juveniles placed on juvenile probation, the number of juveniles on probation in out-of-home care, the number of juveniles completing probation, the number of motions to revoke probation and probation revocations, and the average length of time on probation.

The Juvenile Probation Activity - <u>Youth</u> data is provided from the Administrative Office of Probation's case management system, Nebraska Probation Application for Community Safety (NPACS). The table reports the number and percent of youth with various activity during the year. Youth are counted once in each category, regardless of the number of out-of-home placements, motions to revoke, or cases they may have in the court system. Age groups report age at the time of arrest, with the exception of the average length of probation, which reports age at the time of exit from probation.

				•	Juvenile		ion Activ	vity - Yo	uth					
District	Demo-	Calaant	Place Proba		Out-of Places	f-home ment ²	Motio Revo	7110 00	Prob Revo		Satisfa Rele	actory ase ⁵		e Length bation*
Dist	graphic	Cohort	# of Youth	% of Total	# of Youth	% of Total	# of Youth	% of Total	# of Youth	% of Total	# of Youth	% of Total	# of Youth	Months
		11-13	13	11%	6	10%	3	10%	1	25%	5	5%	7	15.2
		14-15	39	32%	13	22%	7	23%	0	0%	31	32%	35	10.5
	Age Group	16	27	22%	12	21%	4	13%	1	25%	13	13%	18	12.3
		17	34	28%	16	28%	14	45%	2	50%	27	28%	39	12.1
		18	10	8%	11	19%	3	10%	0	0%	22	22%	62	12.4
	Gender	Female	45	37%	13	22%	10	32%	1	25%	36	37%	49	11.0
	Gender	Male	78	63%	45	78%	21	68%	3	75%	62	63%	112	12.5
D1		Am. Indian	2	2%	1	2%	1	3%	0	0%	0	0%	1	2.0
		Asian/P.I.	0	0%	0	0%	0	0%	0	0%	1	1%	1	11.0
	Race	Black	6	5%	2	3%	2	6%	0	0%	8	8%	8	12.1
		White	99	80%	41	71%	25	81%	4	100%	71	72%	116	12.0
		Other	16	13%	14	24%	3	10%	0	0%	18	18%	35	12.5
	Ethnicity	Hispanic Origin	18	15%	13	22%	6	19%	0	0%	17	17%	36	11.8
	Elimenty	Non-His- panic	105	85%	45	78%	25	81%	4	100%	81	83%	125	12.1
	District 7	Total	123	100%	58	100%	31	100%	4	100%	98	100%	161	12.1

^{*}The Juvenile Court's jurisdicition terminates at the age of majority. The age group for 18 year olds average length of probation includes 18 and 19 year olds.

Age at which the probation term began. ² Age at the first admission to out-of-home placement.

³ Age as of the file date for motion to revoke. ⁴ Age as of the disposition date for motion to revoke.

⁵ Age as of the disposition date for discharge from probation.

Youth Level of Service/Case Management Inventory (YLS/CMI) is an assessment tool used to determine the level of risk and appropriate placement for youth on probation. The following table shows the classification results of youth upon entry and exit from probation.

	Classification based on Youth Level of Service/ Case Management Inventory Level											
District	Risk Category	Initial Cla	ssification	Final Clas	ssification							
District	Tubic Gutegory	#	%	#	%							
	Juvenile Community-Based Resource (Low, Moderate Low Risk)	71	58%	102	63%							
Di	Juvenile Community-Based Intervention (High, Moderate High Risk)	51	41%	58	36%							
D1	No Assessment	1	1%	1	1%							
	Total Youth	123	100%	161	100%							

^{*}No YLS/CMI assessment completed prior to termination of probation due to a brief probation term or successful completion of pre-adjudicated services.

As a part of the Interstate Compact on the Placement of Children (ICPC), Nebraska monitors youth from out of state. These are notated in county tables as "out of state."

	Juvenile Probation Activity - Youth by Age Group County												
Dis- trict	County	Cohort	Placed on Probation ¹	Out-of- home Placement ²	Motions to Revoke ³	Probation Revoked ⁴	Satisfactory Release ⁵	Average l Proba	Length of ation*				
			# of Youth	# of Youth	# of Youth	# of Youth	# of Youth	# of Youth	Months				
		14-15	3	0	0	0	1	1	6.0				
	Clay	16	2	0	1	0	0	0	0.0				
	City	17	0	0	0	0	1	1	10.0				
		18	0	2	1	0	1	2	11.5				
		14-15	0	0	0	0	1	1	16.0				
	Fillmore	16	0	0	0	0	1	2	12.0				
		17	0	1	0	0	1	3	23.0				
		18	0	0	0	0	0	2	18.0				
D1		11-13	7	0	3	1	5	5	11.6				
		14-15	20	4	6	0	13	13	7.5				
	Gage	16	12	3	1	1	5	7	10.1				
		17	15	6	5	0	9	10	6.3				
		18	1	4	1	0	8	19	9.6				
		11-13	0	0	0	0	0	1	0.0				
		14-15	3	3	0	0	5	5	13.5				
	Jefferson	16	4	3	0	0	0	0	0.0				
		17	9	3	3	1	1	6	20.3				
		18	3	1	0	0	2	4	6.5				

Juvenile Probation Activity - Youth by Age Group County											
Dis- trict	County	Cohort	Placed on Probation ¹	Out-of- home Placement ²	Motions to Revoke ³	Probation Revoked ⁴	Satisfactory Release ⁵	Average l Proba			
			# of Youth	# of Youth	# of Youth	# of Youth	# of Youth	# of Youth	Months		
		14-15	1	0	0	0	2	2	6.0		
	Johnson	17	1	0	0	0	3	3	11.3		
		18	0	0	0	0	0	1	10.0		
		11-13	1	0	0	0	0	0	0.0		
		14-15	2	1	0	0	1	1	7.0		
	Nemaha	16	1	0	0	0	0	0	0.0		
		17	1	1	1	0	2	2	12.5		
		18	2	0	0	0	2	7	22.3		
	Nuckolls	17	1	1	1	0	0	0	0.0		
	Nuckons	18	0	1	0	0	0	0	0.0		
	Out of State	17	0	0	0	0	1	1	12.0		
		18	0	0	0	0	1	1	10.0		
	Pawnee	14-15	0	0	0	0	1	1	18.0		
D1		11-13	1	0	0	0	0	0	0.0		
Cont.		14-15	3	1	1	0	2	2	13.0		
	Richardson	16	2	0	1	0	0	0	0.0		
		17	1	1	1	0	2	2	6.5		
		18	3	1	0	0	2	8	12.8		
		11-13	1	3	0	0	0	0	0.0		
		14-15	4	3	0	0	5	7	16.0		
	Saline	16	3	5	0	0	6	8	15.8		
		17	6	2	2	0	7	10	13.9		
		18	1	2	1	0	6	17	11.4		
		11-13	3	3	0	0	0	1	33.0		
		14-15	3	1	0	0	0	2	0.0		
	Thayer	16	3	1	1	0	1	1	7.0		
		17	0	1	1	1	0	1	2.0		
		18	0	0	0	0	0	1	28.0		

¹ Age at which the probation term began. ² Age at the first admission to out-of-home placement. ³ Age as of the file date for motion to revoke. ⁴ Age as of the disposition date for motion to revoke.

⁵ Age as of the disposition date for discharge from probation.

^{*}The Juvenile Court's jurisdicition terminates at the age of majority. The age group for 18 year olds average length of probation includes 18 and 19 year olds.

	Juvenile Probation Activity - Youth by Gender County											
District	County	Cohort	Placed on Probation	Out-of- home Placement	Motions to Revoke	Probation Revoked	Satisfacto- ry Release	Average I Proba				
			# of Youth	# of Youth	# of Youth	# of Youth	# of Youth	# of Youth	Months			
	Clay	Female	1	0	0	0	1	1	10.0			
	City	Male	4	2	2	0	2	3	9.7			
	Fillmore	Female	0	0	0	0	1	4	17.3			
	Fillillore	Male	0	1	0	0	2	4	20.3			
	Gage	Female	29	5	7	0	20	24	7.9			
	Gage	Male	26	12	9	2	20	30	9.4			
	Jefferson	Female	7	2	2	1	5	8	17.7			
		Male	12	8	1	0	3	8	7.4			
	Johnson	Male	2	0	0	0	5	6	9.3			
D1	Nemaha	Female	2	0	0	0	0	0	0.0			
	INCIIIalia	Male	5	2	1	0	5	10	18.8			
	Nuckolls	Male	1	2	1	0	0	0	0.0			
	Out of State	Male	0	0	0	0	2	2	11.0			
	Pawnee	Male	0	0	0	0	1	1	18.0			
	Richardson	Female	0	1	0	0	2	2	14.5			
	Kicharusoli	Male	10	2	3	0	4	10	11.2			
	Saline	Female	4	4	1	0	7	10	11.1			
	Same	Male	11	11	2	0	17	32	14.1			
	Thorrow	Female	2	1	0	0	0	0	0.0			
	Thayer		7	5	2	1	1	6	17.5			

	Juvenile Probation Activity - Youth by Race County												
District	County	Cohort	Placed on Probation	Out-of- home Placement	Motions to Revoke	Probation Revoked	Satisfacto- ry Release	Average l Proba	Length of ation*				
			# of Youth	# of Youth	# of Youth	# of Youth	# of Youth	# of Youth	Months				
		Black	0	0	0	0	1	1	20.0				
	Clay	White	4	1	1	0	1	1	6.0				
		Other	1	1	1	0	1	2	6.5				
	Fillmore	White	0	1	0	0	2	7	19.5				
	Fillmore	Other	0	0	0	0	1	1	16.0				
		Asian/P.I.	0	0	0	0	1	1	11.0				
	Cara	Black	0	0	0	0	1	1	9.0				
	Gage	White	51	17	16	2	36	49	9.0				
		Other	4	0	0	0	2	3	4.0				
	Jefferson	Black	1	0	0	0	0	0	0.0				
		White	17	7	3	1	5	13	13.4				
		Other	1	3	0	0	3	3	13.3				
D1	Johnson	White	2	0	0	0	5	6	9.3				
	Nemaha	White	7	2	1	0	5	10	18.8				
	Nuckolls	White	1	2	1	0	0	0	0.0				
	Out of State	White	0	0	0	0	2	2	11.0				
	Pawnee	White	0	0	0	0	1	1	18.0				
	Richardson	Black	3	1	1	0	0	0	0.0				
	Richardson	White	7	2	2	0	6	12	11.8				
		Am. Indian	1	0	0	0	0	0	0.0				
	Saline	Black	2	1	1	0	6	6	11.3				
	Same	White	4	6	0	0	7	12	13.3				
		Other	8	8	2	0	11	24	14.0				
		Am. Indian	1	1	1	0	0	1	2.0				
	Thayer	White	6	3	1	1	1	3	22.7				
		Other	2	2	0	0	0	2	0.0				

		Juven	ile Probatio	n Activity - County	Youth by E	thnicity			
District	County	Cohort	Placed on Probation	Out-of- home Placement	Motions to Revoke	Probation Revoked	Satisfactory Release	Average L Probat	_
			# of Youth	# of Youth	# of Youth	# of Youth	# of Youth	# of Youth	Months
	Clay	Hispanic Origin	1	1	1	0	1	2	6.50
	City	Non-Hispanic	4	1	1	0	2	2	13.00
	Fillmore	Hispanic Origin	0	0	0	0	1	1	16.00
	Fillinore	Non-Hispanic	0	1	0	0	2	7	19.50
	Gage	Hispanic Origin	8	0	2	0	4	7	6.14
		Non-Hispanic	47	17	14	2	36	47	9.13
	Jefferson	Hispanic Origin	1	4	1	0	0	0	0
	Jenerson	Non-Hispanic	18	6	2	1	8	16	13.42
D1	Johnson	Non-Hispanic	2	0	0	0	5	6	9.33
	Nemaha	Non-Hispanic	7	2	1	0	5	10	18.80
	Nuckolls	Non-Hispanic	1	2	1	0	0	0	0
	Out of State	Non-Hispanic	0	0	0	0	2	2	11.00
	Pawnee	Non-Hispanic	0	0	0	0	1	1	18.00
	Richardson	Non-Hispanic	10	3	3	0	6	12	11.75
	Saline	Hispanic Origin	8	8	2	0	11	24	13.95
	Same	Non-Hispanic	7	7	1	0	13	18	12.56
	Thayer	Hispanic Origin	0	0	0	0	0	2	0
	inayei	Non-Hispanic	9	6	2	1	1	4	17.50

Part (e) Juveniles Access to Counsel

Nebraska Revised Statute 24-1007 (e) juveniles with and without access to counsel in juvenile and adult court, both appointed and retained.

The Juveniles Access to Counsel table displays the percent of juveniles represented by an attorney in criminal cases from county court and district court and juvenile cases from county court and separate juvenile court. Data includes new cases filed and cases transfered from one county to another during calendar year 2016. Cases filed in 2016 may not have reached the sentencing/adjudication stage of proceedings.

				Juveniles	Access to District	Counsel					
				Criminal C	Court Cases		Juvenile Court Cases				
District	Demo- graphic	Cohort	Total Criminal Court Cases	# Without Counsel	# With Counsel	% With Counsel	Total Juvenile Court Cases	# Without Counsel	# With Counsel	% With Counsel	
		10 and under	0	0	0	0%	7	3	4	57%	
		11-13	0	0	0	0%	44	22	22	50%	
Age Group	14-15	5	3	2	40%	109	68	41	38%		
		16	13	12	1	8%	94	45	49	52%	
		17	35	20	15	43%	96	58	38	40%	
Di		Unknown	0	0	0	0%	1	0	1	100%	
D1		Female	8	5	3	38%	102	61	41	40%	
	Gender	Male	33	26	7	21%	232	125	107	46%	
		Unknown	12	4	8	67%	16	10	6	38%	
		Black	0	0	0	0%	3	1	2	67%	
	Race/Eth-	Hispanic	5	3	2	40%	11	3	8	73%	
	nicity	White	26	22	4	15%	58	39	19	33%	
		Unknown	22	10	12	55%	279	153	126	45%	
Distr	rict Total		53	35	18	34%	351	196	155	44%	

			Juveni	iles Access t	o Counsel b County	y Age Grou	ıp			
				Criminal (Court Cases			Juvenile Co	urt Cases	
District	County	Cohort	Total Cases	# Without Counsel	# With Counsel	% With Counsel	Total Cases	# Without Counsel	# With Counsel	% With Counsel
	Fillmore	17	1	0	1	100%	0	0	0	0%
		10 and under	0	0	0	0%	4	1	3	75%
		11-13	0	0	0	0%	14	7	7	50%
	Gage	14-15	0	0	0	0%	46	31	15	33%
		16	1	1	0	0%	41	19	22	54%
		17	8	2	6	75%	47	27	20	43%
		10 and under	0	0	0	0%	1	1	0	0%
		11-13	0	0	0	0%	5	5	0	0%
	Jefferson	14-15	0	0	0	0%	15	10	5	33%
		16	1	1	0	0%	11	4	7	64%
D1		17	8	3	5	63%	21	6	15	71%
		Unknown	0	0	0	0%	1	0	1	100%
		14-15	0	0	0	0%	1	0	1	100%
	Johnson	16	2	2	0	0%	1	1	0	0%
		17	1	1	0	0%	0	0	0	0%
		11-13	0	0	0	0%	1	0	1	100%
	Nemaha	14-15	0	0	0	0%	4	1	3	75%
	Nemana	16	2	2	0	0%	3	3	0	0%
		17	1	0	1	100%	4	1	3	75%
		10 and under	0	0	0	0%	1	1	0	0%
	Pawnee	16	0	0	0	0%	3	3	0	0%
		17	0	0	0	0%	1	1	0	0%

			Juveni		o Counsel b County	y Age Grou	ıp			
				Criminal (Court Cases			Juvenile Co	urt Cases	
District	County	Cohort	Total Cases	# Without Counsel	# With Counsel	% With Counsel	Total Cases	# Without Counsel	# With Counsel	% With Counsel
		10 and under	0	0	0	0%	1	0	1	100%
	Richard-	11-13	0	0	0	0%	3	3	0	0%
	son	14-15	0	0	0	0%	11	8	3	27%
		16	2	2	0	0%	8	6	2	25%
ned		17	2	1	1	50%	4	4	0	0%
ıtinı		11-13	0	0	0	0%	5	0	5	100%
Continued	C-1:	14-15	5	3	2	40%	25	17	8	32%
D1 (Saline	16	3	2	1	33%	20	7	13	65%
		17	11	10	1	9%	15	15	0	0%
		11-13	0	0	0	0%	16	7	9	56%
	Th arran	14-15	0	0	0	0%	7	1	6	86%
	Thayer	16	2	2	0	0%	7	2	5	71%
		17	3	3	0	0%	4	4	0	0%

			Juven		to Counse County	l by Gendo	er			
				Criminal (Court Cases			Juvenile Co	urt Cases	
District	County	Cohort	Total Cases	# Without Counsel	# With Counsel	% With Counsel	Total Cases	# Without Counsel	# With Counsel	% With Counsel
	Fillmore	Unknown	1	0	1	100%	0	0	0	0%
		Female	0	0	0	0%	69	39	30	43%
	Gage	Male	5	3	2	40%	81	46	35	43%
		Unknown	4	0	4	100%	2	0	2	100%
		Female	2	0	2	100%	7	5	2	29%
	Jefferson	Male	3	3	0	0%	41	17	24	59%
		Unknown	4	1	3	75%	5	4	1	20%
	r 1	Female	1	1	0	0%	0	0	0	0%
	Johnson	Male	2	2	0	0%	2	1	1	50%
	NT 1	Female	1	1	0	0%	2	1	1	50%
D1	Nemaha	Male	2	1	1	50%	10	4	6	60%
	Pawnee	Male	0	0	0	0%	5	5	0	0%
		Female	1	0	1	100%	3	2	1	33%
	Richardson	Male	0	0	0	0%	21	17	4	19%
		Unknown	3	3	0	0%	3	2	1	33%
		Female	1	1	0	0%	16	11	5	31%
	Saline	Male	18	14	4	22%	46	26	20	43%
		Unknown	0	0	0	0%	3	2	1	33%
		Female	2	2	0	0%	5	3	2	40%
	Thayer	Male	3	3	0	0%	26	9	17	65%
		Unknown	0	0	0	0%	3	2	1	33%

			Juveni	les Access to	Counsel by I County	Race/Ethnici	ty			
				Criminal (Court Cases			Juvenile Co	urt Cases	
District	County	Cohort	Total Cases	# Without Counsel	# With Counsel	% With Counsel	Total Cases	# Without Counsel	# With Counsel	% With Counsel
	Fillmore	Unknown	1	0	1	100%	0	0	0	0%
		Hispanic	0	0	0	0%	3	1	2	67%
	Gage	White	5	3	2	40%	3	1	2	67%
		Unknown	4	0	4	100%	146	83	63	43%
		Hispanic	0	0	0	0%	2	1	1	50%
	Jefferson	White	2	2	0	0%	8	3	5	63%
		Unknown	7	2	5	71%	44	22	22	50%
	т 1	White	3	3	0	0%	0	0	0	0%
	Johnson	Unknown	0	0	0	0%	2	1	1	50%
	NT 1	White	3	2	1	33%	4	2	2	50%
D1	Nemaha	Unknown	0	0	0	0%	8	3	5	63%
DI	D	White	0	0	0	0%	4	4	0	0%
	Pawnee	Unknown	0	0	0	0%	1	1	0	0%
		Black	0	0	0	0%	1	0	1	100%
	Richardson	White	1	0	1	100%	16	13	3	19%
		Unknown	3	3	0	0%	10	8	2	20%
		Black	0	0	0	0%	2	1	1	50%
	Saline	Hispanic	5	3	2	40%	6	1	5	83%
	Saline	White	9	9	0	0%	23	16	7	30%
		Unknown	5	3	2	40%	34	21	13	38%
	Ть а	White	3	3	0	0%	0	0	0	0%
	Thayer	Unknown	2	2	0	0%	34	14	20	59%

Part (a) Adjudication of Juvenile Petitions

Nebraska Revised Statute 24-1007 (a) Juveniles prosecuted in juvenile court under subdivision (1), (2), (3), or (4) of section 43-247, including the total number of filings and adjudications.

The Juvenile Petitions and Adjudications tables report the number of new juvenile cases and corresponding percent of adjudications by case type and demographic for cases filed in 2016. The data consists of both county court and separate juvenile court cases. Cases with multiple charges, pleas or findings are counted once per case. Supplemental petitions are not included in this data set. Cases filed in November or December of 2016 may not have reached the adjudication stage of proceedings.

	Number of Juvenile Cases and Adjudication by Case Type District														
Dis-	Demo-	Tı	affic Offe	nse	Sta	atus Offer	ıse	M	isdemean	or		Felony			
trict	graphic	# Cases	# Admit	% Admit											
	11-13	0	0	0%	10	5	50%	24	8	33%	3	0	0%		
	14-15 0 0 0% 13 6 46% 91 48 53% 14 10 71%														
	16 0 0 0% 18 10 56% 77 49 64% 7 5 71%												71%		
	17	0	0	0%	22	7	32%	92	53	58%	11	7	64%		
	Female	0	0	0%	30	15	50%	85	47	55%	6	6	100%		
	Male	0	0	0%	32	12	38%	196	110	56%	29	16	55%		
D2	Unknown	0	0	0%	1	1	100%	3	1	33%	0	0	0%		
	Asian/P. I.	0	0	0%	0	0	0%	1	0	0%	0	0	0		
	Black	0	0	0%	2	1	50%	26	15	58%	4	3	75%		
	Hispanic	0	0	0%	1	0	0%	3	1	33%	0	0	0		
	White	0	0	0%	25	17	68%	134	94	70%	22	17	77%		
	Other	0	0	0%	1	0	0%	15	7	47%	1	1	100%		
	Unknown	0	0	0%	34	10	29%	105	41	39%	8	1	13%		
Dis	District Total 0 0 0% 63 28 44% 284 158 56% 35 22 63%														

			Juv	enile Ca	ses and A		ion by C ounty	ase Type	and Age	Group				
t		Λ	Tra	affic Offer	nse	Sta	itus Offei	nse	M	isdemear	or		Felony	
District	County	Age Group	# Cases	# Admit	% Admit	# Cases	# Admit	% Admit	# Cases	# Admit	% Admit	# Cases	# Admit	% Admit
		11-13	0	0	0%	1	1	100%	5	2	40%	1	0	0%
	Cass	14-15	0	0	0%	3	1	33%	26	16	62%	3	2	67%
		16	0	0	0%	4	2	50%	16	12	75%	0	0	0%
		17	0	0	0%	1	1	100%	16	13	81%	2	2	100%
		11-13	0	0	0%	2	1	50%	9	2	22%	0	0	0%
D2	Otoe	14-15	0	0	0%	0	0	0%	17	5	29%	0	0	0%
	Otoe	16	0	0	0%	3	0	0%	14	1	7%	1	0	0%
		17	0	0	0%	5	0	0%	17	2	12%	2	0	0%
		11-13	0	0	0%	7	3	43%	10	4	40%	2	0	0%
	Commer	14-15	0	0	0%	10	5	50%	48	27	56%	11	8	73%
	Sarpy	16	0	0	0%	11	8	73%	47	36	77%	6	5	83%
		17	0	0	0%	16	6	38%	59	38	64%	7	5	71%

	Juvenile Cases and Adjudication by Case Type and Gender County													
ict			Tra	affic Offer	nse	Sta	tus Offer	nse	M	isdemear	or		Felony	
District	County	Gender	# Cases	# Admit	% Admit	# Cases	# Admit	% Admit	# Cases	# Admit	% Admit	# Cases	# Admit	% Admit
		Female	0	0	0%	4	2	50%	11	7	64%	1	1	100%
	Cass	Male	0	0	0%	4	2	50%	50	35	70%	5	3	60%
		Unknown	0	0	0%	1	1	100%	2	1	50%	0	0	0%
Da		Female	0	0	0%	4	0	0%	14	4	29%	0	0	0%
D2	Otoe	Male	0	0	0%	6	1	17%	42	6	14%	3	0	0%
		Unknown	0	0	0%	0	0	0%	1	0	0%	0	0	0%
	C	Female	0	0	0%	22	13	59%	60	36	60%	5	5	100%
	Sarpy	Male	0	0	0%	22	9	41%	104	69	66%	21	13	62%

	Juvenile Cases and Adjudication by Case Type and Race/Ethnicity County													
ict			Tra	affic Offe	nse	Sta	itus Offei	nse	Mi	isdemear	nor		Felony	
District	County	Race	# Cases	# Admit	% Admit									
		Black	0	0	0%	0	0	0%	2	2	100%	0	0	0%
		Hispanic	0	0	0%	0	0	0%	3	1	33%	0	0	0%
	Cass	White	0	0	0%	3	2	67%	29	20	69%	5	4	80%
		Unknown	0	0	0%	6	3	50%	29	20	69%	1	0	0%
	Otoe	Hispanic	0	0	0%	1	0	0%	0	0	0%	0	0	0%
D2	Otoe	Unknown	0	0	0%	9	1	11%	57	10	18%	3	0	0%
		Asian/P. I.	0	0	0%	0	0	0%	1	0	0%	0	0	0%
		Black	0	0	0%	2	1	50%	24	13	54%	4	3	75%
	Sarpy	White	0	0	0%	22	15	68%	105	74	70%	17	13	76%
		Other	0	0	0%	1	0	0%	15	7	47%	1	1	100%
		Unknown	0	0	0%	19	6	32%	19	11	58%	4	1	25%

Part (b) Juveniles Prosecuted in Adult Criminal Court - Case Type

Nebraska Revised Statute 24-1007 (b) Juveniles prosecuted in adult criminal court for felonies, misdemeanors, and traffic offenses. The information shall include juveniles sentenced to terms in adult jails and prisons and juveniles placed on adult probation.

Juveniles Prosecuted in Adult Criminal Court tables consist of criminal and traffic cases in county court and criminal cases in district court that reached the point of sentencing in 2016. Cases with multiple charges are counted once per case and reported as the most severe offense. Cases for juveniles ages 13 and below must be filed and stay in juvenile court; however, judges have the authority to allow these cases in criminal court. Therefore, only juveniles ages 14 through 17 at the time of the offense appear in adult criminal court data, with rare exceptions.

		Juver	niles Pros	secuted in Adu by Case Type District		inal Court						
			A	all Cases	Ti	raffic	Misde	emeanor	Fe	elony		
District	# Total* # Cohort # Cohort Cohort											
	Age Group 17 8 1000% 0 0% 5 100% 3 100%											
	Gender	Female	1	13%	0	0%	0	0%	1	33%		
D2	Gender	Male	7	88%	0	0%	5	100%	2	67%		
D2		Black	1	14%	0	0%	1	20%	0	0%		
	Race/Ethnicity White 6 86% 0 0% 4 80% 2 100%											
	Unknown 1 0 0 1											
Dis	District Total 8 100% 0 100% 5 100% 3 100%											

^{*}Percent of total cases is calculated using the valid percent within the demographic (cases with unknown gender or unknown race/ethnicity are not included).

Jı	ıveniles Prosecı	ıted in Adul	t Criminal County	ourt by Case	Type and Age	Group						
rict	0 1	0.1	All Cases	Traffic	Misdemeanor	Felony						
District	County	Cohort	# Cases	# Cases	# Cases	# Cases						
	Cass	17	1	0	1	0						
D2	D2 Otoe 17 1 0 0 1											
	Sarpy 17 6 0 4 2											

	Juveniles P	rosecuted in A	dult Criminal C County	Court by Case T	ype and Gender						
rict			All Cases	Traffic	Misdemeanor	Felony					
District	County	Cohort	# Cases	# Cases	# Cases	# Cases					
	Cass	Male	1	0	1	0					
D2	D2 Otoe Female 1 0 0 1										
	Sarpy	Male	6	0	4	2					

	Juveniles Prose	ecuted in Adul	t Criminal Cour County	rt by Case Type	and Race/Ethnic	ity
rict	0 1	0.1.	All Cases	Traffic	Misdemeanor	Felony
District	County	Cohort	# Cases	# Cases	# Cases	# Cases
	Cass	Black	1	0	1	0
D2	Otoe	Unknown	1	0	0	1
	Sarpy	White	6	0	4	2

Part (b) Juveniles Prosecuted in Adult Criminal Court - Sentence

Nebraska Revised Statute 24-1007 (b) Juveniles prosecuted in adult criminal court for felonies, misdemeanors, and traffic offenses. The information shall include juveniles sentenced to terms in adult jails and prisons and juveniles placed on adult probation.

Juveniles Prosecuted in Adult Criminal Court tables include criminal and traffic cases in county court and criminal cases in district court that reached the point of sentencing in 2016. If multiple sentencing types occur within a case (ex. probation/jail), all sentencing types are included.

		Juver	niles Pros	secuted in Adu by Sentence District		inal Court					
			A	all Cases	Pro	bation		Jail	P	rison	
District Demographic Cohort # % of Cohort # % of Cohort # Cohort # Cohort # Cohort # Cohort # Cohort											
16 2 11% 0 0% 0 0% 2 100%											
	Age Group	17	16	89%	8	50%	4	25%	4	25%	
	C 1	Female	1	13%	0	0%	0	0%	1	100%	
D2	Gender	Male	7	88%	0	0%	6	86%	1	14%	
		Black	1	14%	0	0%	1	100%	0	0%	
	Race/Ethnicity White 6 86% 0 0% 5 83% 1 17%										
		Unknown	1		0	0%	0	0%	1	100%	
Dis	District Total 8 100% 0 0% 6 0% 2 0%										

^{*}Percent of total cases is calculated using the valid percent within demographic(cases with unknown gender or unknown race/ethnicity are not included).

Juveniles Prosecuted in Adult Criminal Court by Sentence and Age Group County												
District	County	Cohort	All Cases	Probation	Jail	Prison						
District	County	Conort	# Cases	# Cases	# Cases	# Cases						
	Cass	17	1	0	1	0						
D2	D2 Otoe 17 1 0 0 1											
	Sarpy 17 6 0 5 1											

Juveniles Prosecuted in Adult Criminal Court by Sentence and Gender County											
District	Country	Cohort	All Cases	Probation	Jail	Prison					
District	County	Conort	# Cases	# Cases	# Cases	# Cases					
	Cass	Male	1	0	1	0					
D2	Otoe	Female	1	0	0	1					
	Sarpy	Male	6	0	5	1					

Juveniles Prosecuted in Adult Criminal Court by Sentence and Race/Ethnicity County										
District	County	Cohort	All Cases	Probation	Jail	Prison				
District	County	Colloit	# Cases	# Cases	# Cases					
	Cass	Black	1	0	1	0				
D2	Otoe	Unknown	1	0	0	1				
	Sarpy	White	6	0	5	1				

Part (c) Motions to Transfer Courts and Transfers

Nebraska Revised Statute 24-1007 (c) The number of motions to transfer and the number of cases transferred to adult court from juvenile court and from adult criminal court to juvenile court.

The data for Motions to Transfer Cases and Cases Transferred consists of county court and district court adult criminal cases and county court and separate juvenile court juvenile cases within the same county. Motions to transfer cases and cases transferred that were entered in 2016 were included in the file. Cases may have been filed previously and transferred in 2016. There can be multiple motions to transfer a case and all are reported; transfers occur once per case.

			Motions	to Transfe D	r Courts ai istrict	nd Transfe	rs				
D	D 1.			*	Court to Court			Adult Court to Juvenile Court			
District	Demographic	Cohort	Motion to	Transfer	Trans	ferred	Motion to	Transfer	Trans	ferred	
			#	%	#	%	#	%	#	%	
Age Group		16	0	0%	0	0%	1	11%	1	17%	
	Age Gloup	17	2	100%	0	0%	8	89%	5	83%	
		Female	0	0%	0	0%	1	13%	2	33%	
	Gender	Male	2	100%	0	0%	7	88%	4	67%	
D2		Unknown	0	0%	0	0%	1	0%	0	0%	
		Black	0	0%	0	0%	3	38%	0	0%	
	Dogo/Ethminity	Hispanic	0	0%	0	0%	0	0%	1	17%	
	Race/Ethnicity	White	0	0%	0	0%	5	63%	5	83%	
		Unknown	2	0%	0	0%	1	0%	0	0%	
Dis	strict Total	District Total 2 100% 0 100% 9 100							6	100%	

	Motions to Transfer Courts and Transfers by Age Group County											
			Juvenile Court	to Adult Court	Adult Court to	Juvenile Court						
District	County	Cohort	Motion to Transfer	Transferred	Motion to Transfer	Transferred						
	Cass	17	0	0	1	2						
Da	Otoe	17	2	0	2	0						
D2	C	17	0	0	5	3						
	Sarpy	16	0	0	1	1						

Motions to Transfer Courts and Transfers by Gender County											
			Juvenile Court	to Adult Court	Adult Court to	Juvenile Court					
District	County	Cohort	Motion to Transfer	Transferred	Motion to Transfer	Transferred					
	6	Female	0	0	0	1					
	Cass	Cass Male 0 0	0	1	1						
Da	Otas	Male	2	0	1	0					
D2	Otoe	Unknown	0	0	1	0					
	C	Female	0	0	1	1					
	Sarpy	Male	0	0	5	3					

Motions to Transfer Courts and Transfers by Race/Ethnicity County											
			Juvenile Court	to Adult Court	Adult Court to	Juvenile Court					
District	County	Cohort	Motion to Transfer	Transferred	Motion to Transfer	Transferred					
	Cass	Black	0	0	1	0					
		Hispanic	0	0	0	1					
		White	0	0	0	1					
D2	Otoe	White	0	0	1	0					
		Unknown	2	0	1	0					
	Sarpy	Black	0	0	2	0					
		White	0	0	4	4					

Part (d) Probation - Cases

Nebraska Revised Statute 24-1007 (d) Juveniles placed on juvenile probation, the number of juveniles on probation in out-of-home care, the number of juveniles completing probation, the number of motions to revoke probation and probation revocations, and the average length of time on probation.

Juvenile Probation Activity - <u>Cases</u> tables consist of juvenile probation cases in county court and separate juvenile court that had the following activities during the year: placed on probation, out-of-home placement, motions to revoke, probation revoked, or satisfactory release. Probation cases may have multiple motions to revoke probation and multiple probation revocations. Cases may have been ordered to probation in previous years. All probation types are included.

				Juv	enile Prob	oation Act District	ivity - Cas	ses				
Dis-	Demo-	Cohort		Placed on Probation		Out-of-home Placement		ons to voke		ation oked	Satisfactory Release	
trict	graphic	Colloit	# of Cases	% of Total*	# of Cases	% of Total*	# of Cases	% of Total*	# of Cases	% of Total*	# of Cases	% of Total*
		11-13	14	7%	2	5%	5	7%	0	0%	11	5%
	Age	14-15	70	33%	13	33%	21	31%	0	0%	77	36%
	Group	16	76	36%	14	35%	28	41%	0	0%	70	33%
		17	52	25%	11	28%	14	21%	0	0%	56	26%
	Gender	F	69	33%	11	28%	20	30%	0	0%	75	37%
		M	141	67%	28	72%	47	70%	0	0%	128	63%
Da		Unknown	2		1		1		0		11	
D2		Am. Indian	0	0%	0	0%	3	5%	0	0%	0	0%
		Black	11	7%	2	7%	1	2%	0	0%	9	6%
	Race/	Hispanic	0	0%	0	0%	1	2%	0	0%	2	1%
	Ethnic- ity	White	133	86%	24	86%	46	84%	0	0%	127	86%
	10,	Other	11	7%	2	7%	4	7%	0	0%	9	6%
		Unknown	57		12		13		0		67	
	Dist	rict Total	212	100%	40	100%	68	100%	0	100%	214	100%

^{*}Percent of total cases is calculated using the valid percent (cases with unknown gender or unknown race/ethnicity are not included).

Juvenile Probation Activity - Cases by Age Group County											
District	County	Age Group	Placed on Probation	Out-of-home Placement	Motions to Revoke	Probation Revoked	Satisfactory Release				
		11-13	2	0	0	0	3				
	Cass	14-15	11	4	2	0	7				
		16	11	1	2	0	5				
		17	9	2	0	0	5				
		11-13	4	0	1	0	1				
D2	Otoe	14-15	8	0	2	0	11				
D2	Otoe	16	5	0	2	0	9				
		17	5	1	0	0	6				
		11-13	8	2	4	0	7				
	Compy	14-15	51	9	17	0	59				
	Sarpy	16	60	13	24	0	56				
		17	38	8	14	0	45				

	Juvenile Probation Activity - Cases by Gender County												
District	County	Gender	Placed on Probation	Out-of-home Placement	Motions to Revoke	Probation Revoked	Satisfactory Release						
		Female	8	1	1	0	7						
	Cass	Male	24	5	3	0	11						
		Unknown	1	1	0	0	2						
		Female	11	0	2	0	9						
D2	Otoe	Male	11	1	3	0	12						
		Unknown	0	0	0	0	6						
		Female	50	10	17	0	59						
	Sarpy	Male	106	22	41	0	105						
		Unknown	1	0	1	0	3						

Juvenile Probation Activity - Cases by Race/Ethnicity County												
District	County	Race/Ethnicity	Placed on Probation	Out-of-home Placement	Motions to Revoke	Probation Revoked	Satisfactory Release					
		Hispanic	0	0	1	0	1					
	Cass	White	26	3	3	0	16					
		Unknown	7	4	0	0	3					
	Otoe	Hispanic	0	0	0	0	1					
		White	0	0	0	0	2					
D2		Unknown	22	1	5	0	24					
		Am. Indian	0	0	3	0	0					
		Black	11	2	1	0	9					
	Sarpy	White	107	21	43	0	109					
		Other	11	2	4	0	9					
		Unknown	28	7	8	0	40					

Part (d) Probation - Youth

Nebraska Revised Statute 24-1007 (d) Juveniles placed on juvenile probation, the number of juveniles on probation in out-of-home care, the number of juveniles completing probation, the number of motions to revoke probation and probation revocations, and the average length of time on probation.

The Juvenile Probation Activity - <u>Youth</u> data is provided from the Administrative Office of Probation's case management system, Nebraska Probation Application for Community Safety (NPACS). The table reports the number and percent of youth with various activity during the year. Youth are counted once in each category, regardless of the number of out-of-home placements, motions to revoke, or cases they may have in the court system. Age groups report age at the time of arrest, with the exception of the average length of probation, which reports age at the time of exit from probation.

				,	Juvenile		ion Activ	vity - Yo	outh					
District	Demo-		Place Proba		Out-of Places	F-home ment ²	Motio Revo		Probation Revoked ⁴			actory ase ⁵	Average Length of Probation*	
Dist	graphic	Cohort	# of Youth	% of Total	# of Youth	% of Total	# of Youth	% of Total	# of Youth	% of Total	# of Youth	% of Total	# of Youth	Months
		11-13	5	2%	4	3%	0	0%	0	0%	3	1%	5	7.5
		14-15	39	19%	28	20%	14	23%	0	0%	25	10%	28	10.0
	Age Group	16	62	30%	39	28%	12	19%	0	0%	44	18%	49	9.1
		17	84	41%	46	33%	22	35%	2	67%	89	37%	101	10.6
		18	14	7%	22	16%	14	23%	1	33%	81	33%	123	12.8
	Gender	Female	69	34%	47	34%	20	32%	0	0%	82	34%	97	10.3
		Male	135	66%	92	66%	42	68%	3	100%	160	66%	209	11.6
->		Am. Indian	2	1%	1	1%	2	3%	0	0%	3	1%	3	8.3
D2		Asian/P.I.	1	0%	0	0%	0	0%	0	0%	1	0%	1	3.0
	Race	Black	14	7%	14	10%	2	3%	0	0%	10	4%	15	13.3
		White	153	75%	103	74%	42	68%	3	100%	185	76%	231	11.5
		Other	34	17%	21	15%	16	26%	0	0%	43	18%	56	9.8
	Ethnicity	Hispanic Origin	35	17%	26	19%	17	27%	0	0%	43	18%	53	9.9
	Ethnicity	Non- Hispanic	169	83%	113	81%	45	73%	3	100%	199	82%	253	11.5
	Distric	ct Total	204	100%	139	100%	62	100%	3	100%	242	100%	306	11.2

^{*}The Juvenile Court's jurisdicition terminates at the age of majority. The age group for 18 year olds average length of probation includes 18 and 19 year olds.

¹ Age at which the probation term began. ² Age at the first admission to out-of-home placement.

³ Age as of the file date for motion to revoke. ⁴ Age as of the disposition date for motion to revoke.

⁵ Age as of the disposition date for discharge from probation.

Youth Level of Service/Case Management Inventory (YLS/CMI) is an assessment tool used to determine the level of risk and appropriate placement for youth on probation. The following table shows the classification results of youth upon entry and exit from probation.

	Classification based on Youth Level of Ser Case Management Inventory Level	vice/				
District	Risk Category	Initial Cla	ssification	Final Classification		
District	Tidok Gutegory	#	%	#	%	
	Juvenile Community-Based Resource (Low, Moderate Low Risk)	117	57%	179	58%	
Da	Juvenile Community-Based Intervention (High, Moderate High Risk)	86	42%	124	41%	
D2	No Assessment	1	0%	3	1%	
	Total Youth	204	100%	306	100%	

^{*}No YLS/CMI assessment completed prior to termination of probation due to a brief probation term or successful completion of preadjudicated services.

As a part of the Interstate Compact on the Placement of Children (ICPC), Nebraska monitors youth from out of state. These are notated in county tables as "out of state."

		J	Juvenile Pro	bation Activi Cou		y Age Grou	р		
Dis- trict	County	Cohort	Placed on Probation ¹	Out-of- home Placement ²	Motions to Revoke ³	Probation Revoked ⁴	Satisfactory Release ⁵	Average l Proba	
			# of Youth	# of Youth	# of Youth	# of Youth	# of Youth	# of Youth	Months
		11-13	1	0	0	0	1	1	6.0
		14-15	6	6	2	0	5	5	15.8
	Cass	16	6	9	0	0	5	7	19.7
	Cass	17	11	10	2	0	13	14	17.5
		18	6	9	1	0	14	33	15.4
		19	0	0	0	0	2	0	0.0
	19 0 0 0 0 11-13 1 0 0 0 14-15 3 1 1 0	0	0	1	0.0				
		14-15	3	1	1	0	0	0	0.0
	Otoe	16	8	3	2	0	6	6	10.3
D2		17	5	0	0	0	12	14	15.9
		18	1	1	0	0	11	13	14.1
	Out of State	11-13	0	0	0	0	1	1	9.0
	Out of State	17	1	0	0	0	0	1	5.0
		11-13	3	4	0	0	1	2	0.0
		14-15	30	21	11	0	20	23	8.8
	Sarpy	16	48	27	10	0	33	36	6.6
	Sarpy	17	67	36	20	2	64	72	8.5
		18	7	12	13	1	49	77	11.5
		19	0	0	0	0	5	0	0.0

¹ Age at which the probation term began. ² Age at the first admission to out-of-home placement.

³ Age as of the file date for motion to revoke. ⁴ Age as of the disposition date for motion to revoke.

⁵ Age as of the disposition date for discharge from probation.

^{*}The Juvenile Court's jurisdicition terminates at the age of majority. The age group for 18 year olds average length of probation includes 18 and 19 year olds.

			Juvenile Pro	obation Acti Cou		by Gender			
District	County	Cohort	Placed on Probation	Out-of- home Placement	Motions to Revoke	Probation Revoked	Satisfacto- ry Release	Average I Proba	Length of ation*
			# of Youth	# of Youth	# of Youth	# of Youth	# of Youth	# of Youth	Months
	C	Female	9	14	1	0	9	16	12.9
	Cass	Male	21	20	4	0	31	44	17.6
	Otala	Female	8	0	2	0	14	17	11.5
Da	Otoe	Male	10	5	1	0	15	17	16.7
D2	Out of State	Female	0	0	0	0	1	1	9.0
	Out of State	Male	1	0	0	0	0	1	5.0
	Commer	Female	52	33	17	0	58	63	9.3
	Sarpy	Male	103	67	37	3	114	147	9.3

		Jı	uvenile Prol	oation Activ County		y Race			
District	County	Cohort	Placed on Probation	Out-of- home Placement	Motions to Revoke	Probation Revoked	Satisfacto- ry Release		Length of ation*
			# of Youth	# of Youth	# of Youth	# of Youth	# of Youth	# of Youth	Months
		Black	0	1	0	0	0	2	20.0
	Cass	White	29	29	4	0	39	57	16.2
		Other	1	4	1	0	1	1	11.0
	Otoe	White	16	4	3	0	27	32	14.6
	Otoe	Other	2	1	0	0	2	2	7.0
D2	Out of State	White	1	0	0	0	1	2	7.0
		Am. Indian	2	1	2	0	3	3	8.3
		Asian/P.I.	1	0	0	0	1	1	3.0
	Sarpy	Black	14	13	2	0	10	13	12.1
		White	107	70	35	3	118	140	8.9
		Other	31	16	15	0	40	53	9.9

		Juven	ile Probatio	n Activity - County	Youth by E	thnicity			
District	County	Cohort	Placed on Probation	Out-of- home Placement	Motions to Revoke	Probation Revoked	Satisfactory Release	Average L Probat	_
			# of Youth	# of Youth	# of Youth	# of Youth	# of Youth	# of Youth	Months
	Cass	Hispanic Origin	1	4	1	0	1	1	11.00
	Cass	Non-Hispanic	29	30	4	0	39	59	16.33
	Otoe	Hispanic Origin	2	1	0	0	3	3	10.67
D2	Otoe	Non-Hispanic	16	4	3	0	26	31	14.53
	Out of State	Non-Hispanic	1	0	0	0	1	2	7.00
	Compar	Hispanic Origin	32	21	16	0	39	49	9.80
	Sarpy	Non-Hispanic	123	79	38	3	133	161	9.15

Part (e) Juveniles Access to Counsel

Nebraska Revised Statute 24-1007 (e) juveniles with and without access to counsel in juvenile and adult court, both appointed and retained.

The Juveniles Access to Counsel table displays the percent of juveniles represented by an attorney in criminal cases from county court and district court and juvenile cases from county court and separate juvenile court. Data includes new cases filed and cases transfered from one county to another during calendar year 2016. Cases filed in 2016 may not have reached the sentencing/adjudication stage of proceedings.

				Juveniles	Access to District	Counsel				
				Criminal C	Court Cases			Juvenile C	ourt Cases	
District	Demo- graphic	Cohort	Total Criminal Court Cases	# Without Counsel	# With Counsel	% With Counsel	Total Juvenile Court Cases	# Without Counsel	# With Counsel	% With Counsel
		10 and under	0	0	0	0%	2	1	1	50%
		11-13	1	1	0	0%	52	8	44	85%
	Age Group	14-15	5	2	3	60%	174	24	150	86%
		16	36	27	9	25%	147	13	134	91%
		17	119	75	44	37%	192	10	182	95%
		Female	49	36	13	27%	180	11	169	94%
Da	Gender	Male	110	69	41	37%	378	44	334	88%
D2		Unknown	2	0	2	100%	7	0	7	100%
		Am. Indian	2	0	2	100%	2	0	2	100%
		Asian/P.I.	2	2	0	0%	1	0	1	100%
	D /E/1	Black	19	11	8	42%	68	2	66	97%
	Race/Eth- nicity	Hispanic	8	8	0	0%	8	4	4	50%
	Inchey	White	125	83	42	34%	270	20	250	93%
		Other	1	0	1	100%	26	0	26	100%
		Unknown	4	1	3	75%	190	29	161	85%
Distr	rict Total		161	105	56	35%	565	55	510	90%

			Juveni		o Counsel b County	y Age Grou	P			
				Criminal (Court Cases			Juvenile Co	urt Cases	
District	County	Cohort	Total Cases	# Without Counsel	# With Counsel	% With Counsel	Total Cases	# Without Counsel	# With Counsel	% With Counsel
		11-13	0	0	0	0%	8	5	3	38%
	0	14-15	0	0	0	0%	37	22	15	41%
	Cass	16	3	3	0	0%	28	10	18	64%
		17	4	4	0	0%	24	6	18	75%
		11-13	0	0	0	0%	11	3	8	73%
Da	04	14-15	0	0	0	0%	17	2	15	88%
D2	Otoe	16	3	3	0	0%	18	3	15	83%
		17	14	10	4	29%	24	2	22	92%
		11-13	1	1	0	0%	33	0	33	100%
	C	14-15	5	2	3	60%	120	0	120	100%
	Sarpy	16	30	21	9	30%	101	0	101	100%
		17	101	61	40	40%	144	2	142	99%

			Juven		s to Counse County	el by Gendo	er			
				Criminal (Court Cases			Juvenile Co	urt Cases	
District	County	Cohort	Total Cases	# Without Counsel	# With Counsel	% With Counsel	Total Cases	# Without Counsel	# With Counsel	% With Counsel
		D 1								
		Female	1	1	0	0%	24	7	17	71%
	Cass	Male	6	6	0	0%	69	36	33	48%
		Unknown	0	0	0	0%	4	0	4	100%
		Female	5	4	1	20%	18	4	14	78%
D2	Otoe	Male	10	9	1	10%	51	6	45	88%
		Unknown	2	0	2	100%	1	0	1	100%
		Female	43	31	12	28%	138	0	138	100%
	Sarpy	Male	94	54	40	43%	258	2	256	99%
		Unknown	0	0	0	0%	2	0	2	100%

Juveniles Access to Counsel by Race/Ethnicity County Criminal Court Cases Juvenile Court Cases District County Cohort # With Total # Without % With Total # Without # With % With Cases Counsel Counsel Counsel Cases Counsel Counsel Counsel 2 2 Black 0 0% 2 1 1 50% Hispanic 1 0 0% 5 3 2 40% 1 Cass White 0 0% 20 50% 4 4 40 20 Unknown 0 0 0% 50 19 31 62% 0 Black 0% 0 0 0% 1 1 0 0 Hispanic 2 2 0 0% 1 1 0 0% Otoe White 10 9% 0 0 0% 11 1 0 D2 Unknown 3 0 3 100% 69 9 60 87% Am. Indian 2 2 100% 2 2 100% 0 0 Asian/P.I. 2 2 0 0% 1 0 1 100% Black 16 8 8 50% 65 98% 66 1 5 Sarpy Hispanic 5 0 0% 2 0 2 100% White 110 37% 230 230 100%69 41 0 Other 1 0 100% 26 0 26 100% 1 1 1 0 0% 71 70 99% Unknown 1

Part (a) Adjudication of Juvenile Petitions

Nebraska Revised Statute 24-1007 (a) Juveniles prosecuted in juvenile court under subdivision (1), (2), (3), or (4) of section 43-247, including the total number of filings and adjudications.

The Juvenile Petitions and Adjudications tables report the number of new juvenile cases and corresponding percent of adjudications by case type and demographic for cases filed in 2016. The data consists of both county court and separate juvenile court cases. Cases with multiple charges, pleas or findings are counted once per case. Supplemental petitions are not included in this data set. Cases filed in November or December of 2016 may not have reached the adjudication stage of proceedings.

		Nı	umber	of Juve	nile Ca	ses and Distr		lication	by Cas	е Туре			
Dis-	Demo-	Tı	affic Offe	nse	St	atus Offer	ise	M	isdemean	or		Felony	
trict	graphic	# Cases	# Admit	% Admit	# Cases	# Admit	% Admit	# Cases	# Admit	% Admit	# Cases	# Admit	% Admit
	10 and under	0	0	0%	1	0	0%	1	0	0%	0	0	0%
	11-13	0	0	0%	65	20	31%	62	27	44%	13	7	54%
	14-15	0	0	0%	87	38	44%	125	76	61%	28	12	43%
	16	0	0	0%	64	36	56%	90	43	48%	9	2	22%
	17	0	0	0%	10	5	50%	85	56	66%	11	4	36%
	Female	0	0	0%	116	52	45%	119	70	59%	17	7	41%
D3	Male	0	0	0%	110	46	42%	244	132	54%	44	18	41%
	Unknown	0	0	0%	1	1	100%	0	0	0%	0	0	0%
	Am. Indian	0	0	0%	11	3	27%	12	6	50%	2	1	50%
	Asian/P. I.	0	0	0%	3	0	0%	6	2	33%	3	0	0%
	Black	0	0	0%	34	12	35%	72	38	53%	17	4	24%
	Hispanic	0	0	0%	50	25	50%	44	21	48%	6	3	50%
	White	0	0	0%	104	51	49%	213	125	59%	28	15	53%
	Unknown	0	0	0%	25	8	32%	16	10	63%	5	2	40%
Dis	trict Total	0	0	0%	227	99	44%	363	202	56%	61	25	41%

Part (b) Juveniles Prosecuted in Adult Criminal Court Case Type

Nebraska Revised Statute 24-1007 (b) Juveniles prosecuted in adult criminal court for felonies, misdemeanors, and traffic offenses. The information shall include juveniles sentenced to terms in adult jails and prisons and juveniles placed on adult probation.

Juveniles Prosecuted in Adult Criminal Court tables consist of criminal and traffic cases in county court and criminal cases in district court that reached the point of sentencing in 2016. Cases with multiple charges are counted once per case and reported as the most severe offense. Cases for juveniles ages 13 and below must be filed and stay in juvenile court; however, judges have the authority to allow these cases in criminal court. Therefore, only juveniles ages 14 through 17 at the time of the offense appear in adult criminal court data, with rare exceptions.

		Juver	niles Pros	secuted in Adu by Case Typo District		inal Court						
			A	All Cases	T	raffic	Misde	emeanor	Fe	elony		
District	Demographic	Cohort	#	% of Total*	#	% of Cohort	#	% of Cohort	#	% of Cohort		
	14-15 2 14% 0 0% 0 0% 2 20%											
	Age Group	16	3	21%	0	0%	0	0%	3	30%		
		17	9	64%	0	0%	4	0%	5	50%		
Da	C 1	Female	1	7%	0	0%	0	0%	1	10%		
D3	Gender	Male	13	93%	0	0%	4	100%	9	90%		
		Black	4	29%	0	0%	0	0%	4	40%		
	Race/Ethnicity	Hispanic	2	14%	0	0%	0	0%	2	20%		
		White	8	57%	0	0%	4	100%	4	40%		
Dis	District Total 14 100% 0 100% 4 100% 10 100%											

^{*}Percent of total cases is calculated using the valid percent within the demographic (cases with unknown gender or unknown race/ethnicity are not included).

Part (b) Juveniles Prosecuted in Adult Criminal Court - Sentence

Nebraska Revised Statute 24-1007 (b) Juveniles prosecuted in adult criminal court for felonies, misdemeanors, and traffic offenses. The information shall include juveniles sentenced to terms in adult jails and prisons and juveniles placed on adult probation.

Juveniles Prosecuted in Adult Criminal Court tables include criminal and traffic cases in county court and criminal cases in district court that reached the point of sentencing in 2016. If multiple sentencing types occur within a case (ex. probation/jail), all sentencing types are included.

		Juven	iles Pros	secuted in Adu by Sentence District		inal Court					
			A	ıll Cases	Pro	bation		Jail	P	rison	
District	Demographic	Cohort	#	% of Total*	#	% of Cohort	#	% of Cohort	#	% of Cohort	
		10 & Under	1	6%	0	0%	1	100%	0	0%	
	A C	14-15	2	11%	1	50%	0	0%	1	50%	
	Age Group	16	3	17%	1	33%	0	0%	2	67%	
		17	12	67%	2	17%	7	58%	3	25%	
D3	C 1	Female	1	7%	1	100%	0	0%	0	0%	
	Gender	Male	13	93%	3	23%	6	46%	4	31%	
		Black	4	29%	0	0%	3	75%	1	25%	
	Race/Ethnicity	Hispanic	2	14%	0	0%	0	0%	2	100%	
		White	8	57%	4	50%	3	38%	1	13%	
Dis	District Total 14 100% 4 22% 6 44% 4 33%										

^{*}Percent of total cases is calculated using the valid percent (cases with unknown gender or unknown race/ethnicity are not included).

Part (c) Motions to Transfer Courts and Transfers

Nebraska Revised Statute 24-1007 (c) The number of motions to transfer and the number of cases transferred to adult court from juvenile court and from adult criminal court to juvenile court.

The data for Motions to Transfer Cases and Cases Transferred consists of county court and district court adult criminal cases and county court and separate juvenile court juvenile cases within the same county. Motions to transfer cases and cases transferred that were entered in 2016 were included in the file. Cases may have been filed previously and transferred in 2016. There can be multiple motions to transfer a case and all are reported; transfers occur once per case.

			Motions	to Transfe	r Courts ar	nd Transfe	rs			
D	5	0.1		*	Court to Court				Court to e Court	
District	Demographic	Cohort	Motion to	o Transfer	Trans	ferred	Motion to	o Transfer	Trans	ferred
			#	%	#	%	#	%	#	%
		11-13	1	13%	0	0%	0	0%	0	0%
	Aga Craun	14-15	0	0%	0	0%	0	0%	2	11%
	Age Group		5	63%	0	0%	4	44%	5	26%
		17	2	25%	0	0%	5	56%	12	63%
	Gender	Female	2	25%	0	0%	0	0%	4	21%
D3	Gender	Male	6	75%	0	0%	9	100%	15	79%
		Asian/P.I.	0	0%	0	0%	0	0%	1	5%
		Black	4	50%	0	0%	4	50%	4	21%
	Race/Ethnicity	Hispanic	0	0%	0	0%	1	13%	5	26%
		White	4	50%	0	0%	3	38%	9	47%
		Unknown	0	0%	0	0%	1	0%	0	0%
Dis	strict Total		8	100%	0	100%	9	100%	19	100%

Part (d) Probation - <u>Cases</u>

Nebraska Revised Statute 24-1007 (d) Juveniles placed on juvenile probation, the number of juveniles on probation in out-of-home care, the number of juveniles completing probation, the number of motions to revoke probation and probation revocations, and the average length of time on probation.

Juvenile Probation Activity - <u>Cases</u> tables consist of juvenile probation cases in county court and separate juvenile court that had the following activities during the year: placed on probation, out-of-home placement, motions to revoke, probation revoked, or satisfactory release. Probation cases may have multiple motions to revoke probation and multiple probation revocations. Cases may have been ordered to probation in previous years. All probation types are included.

				Juv	enile Prot	oation Act District	ivity - Cas	ses				
Dis-	Demo-	Cohort	Place Prob			f-home ment	Motio Rev	ons to oke		ation oked		actory ease
trict	graphic	Collort	# of Cases	% of Total*	# of Cases	% of Total*	# of Cases	% of Total*	# of Cases	% of Total*	# of Cases	% of Total*
		10 & under	3	0%	1	1%	2	1%	0	0%	0	0%
		11-13	215	27%	51	36%	134	35%	4	36%	59	21%
	Age Group	14-15	315	40%	64	46%	170	44%	6	55%	132	46%
	Group	16	156	20%	20	14%	59	15%	0	0%	58	20%
		17	93	12%	4	3%	22	6%	1	9%	37	13%
		F	306	39%	49	35%	132	34%	2	18%	117	41%
	Gender	M	473	61%	91	65%	252	66%	9	82%	169	59%
D3		Unknown	3		0		3		0		0	
D3		Am. Indian	0	0%	0	0%	13	4%	0	0%	0	0%
		Asian/P. I.	0	0%	0	0%	7	2%	0	0%	0	0%
	Race/	Black	158	23%	34	28%	86	25%	3	30%	53	21%
	Ethnic-	Hispanic	122	18%	23	19%	43	13%	2	20%	36	14%
	ity	White	404	59%	64	53%	194	56%	5	50%	166	65%
		Other	0	0%	0	0%	1	0%	0	0%	0	0%
		Unknown	60		11		43		1		24	
	Dist	rict Total	744	100%	132	100%	387	100%	11	100%	279	100%

^{*}Percent of total cases is calculated using the valid percent (cases with unknown gender or unknown race/ethnicity are not included).

Part (d) Probation - Youth

Nebraska Revised Statute 24-1007 (d) Juveniles placed on juvenile probation, the number of juveniles on probation in out-of-home care, the number of juveniles completing probation, the number of motions to revoke probation and probation revocations, and the average length of time on probation.

The Juvenile Probation Activity - <u>Juveniles</u> data is provided from the Administrative Office of Probation's case management system, Nebraska Probation Application for Community Safety (NPACS). The table reports the number and percent of youth with various activity during the year. Youth are counted once in each category, regardless of the number of out-of-home placements, motions to revoke, or cases they may have in the court system. Age groups report age at the time of arrest, with the exception of the average length of probation, which reports age at the time of exit from probation.

Juvenile Probation Activity - Youth District														
District	Demo- graphic	Cohort	Placed on Probation ¹		Out-of-home Placement ²		Motions to Revoke ³		Probation Revoked ⁴		Satisfactory Release ⁵		Average Length of Probation*	
			# of Youth	% of Total	# of Youth	% of Total	# of Youth	% of Total	# of Youth	% of Total	# of Youth	% of Total	# of Youth	Months
D3	Age Group	11-13	52	9%	30	7%	9	4%	0	0%	8	2%	9	6.0
		14-15	169	29%	106	26%	64	25%	0	0%	68	16%	84	9.1
		16	134	23%	90	22%	55	22%	0	0%	60	14%	69	12.0
		17	165	29%	113	27%	82	32%	4	57%	104	24%	142	14.3
		18	58	10%	74	18%	45	18%	3	43%	185	44%	350	17.1
	Gender	Female	234	40%	145	35%	85	33%	3	43%	177	42%	273	14.4
		Male	344	60%	268	65%	170	67%	4	57%	248	58%	381	15.1
	Race	Am. Indian	27	5%	26	6%	12	5%	0	0%	20	5%	30	14.5
		Asian/P.I.	9	2%	8	2%	6	2%	1	14%	4	1%	7	18.9
		Black	107	19%	112	27%	58	23%	2	29%	88	21%	152	15.6
		White	351	61%	210	51%	153	60%	4	57%	239	56%	343	14.5
		Other	84	15%	57	14%	26	10%	0	0%	74	17%	122	14.4
	Ethnicity	Hispanic Origin	102	18%	60	15%	28	11%	0	0%	69	16%	106	13.8
		Non- Hispanic	476	82%	353	85%	227	89%	7	100%	356	84%	548	15.0
	District Total		578	100%	413	100%	255	100%	7	100%	425	100%	654	14.8

^{*}The Juvenile Court's jurisdicition terminates at the age of majority. The age group for 18 year olds average length of probation includes 18 and 19 year olds.

¹ Age at which the probation term began. ² Age at the first admission to out-of-home placement.

³ Age as of the file date for motion to revoke. ⁴ Age as of the disposition date for motion to revoke.

⁵ Age as of the disposition date for discharge from probation.

^{*}The Juvenile Court's jurisdicition terminates at the age of majority. The age group for 18 year olds average length of probation includes 18 and 19 year olds.

Youth Level of Service/Case Management Inventory (YLS/CMI) is an assessment tool used to determine the level of risk and appropriate placement for youth on probation. The following table shows the classification results of youth upon entry and exit from probation.

	Classification based on Youth Level of Ser Case Management Inventory Level	vice/			
District	Risk Category	Initial Cla	ssification	Final Clas	ssification
District	Tidok Gutegory	#	%	#	%
	Juvenile Community-Based Resource (Low, Moderate Low Risk)	404	70%	453	69%
D2	Juvenile Community-Based Intervention (High, Moderate High Risk)	167	29%	197	30%
D3	No Assessment	7	1%	4	1%
	Total Youth	578	100%	654	100%

^{*}No YLS/CMI assessment completed prior to termination of probation due to a brief probation term or successful completion of pre-adjudicated services.

As a part of the Interstate Compact on the Placement of Children (ICPC), Nebraska monitors youth from out of state. These are notated in county tables as "out of state."

		J	uvenile Pro	bation Activi Cou		y Age Grou	p		
Dis- trict	County	Cohort	Placed on Probation ¹	Out-of- home Placement ²	Motions to Revoke ³	Probation Revoked ⁴	Satisfactory Release ⁵	Average l Proba	Length of ation*
			# of Youth	# of Youth	# of Youth	# of Youth	# of Youth	# of Youth	Months
		11-13	52	30	9	0	8	9	6.0
		14-15	169	106	64	0	68	84	9.1
	Lancaster	16	134	90	55	0	59	68	12.0
		17	164	113	82	4	104	142	14.3
		18	58	74	45	3	122	349	17.1
D3		19	0	0	0	0	60	0	0.0
		20	0	0	0	0	2	0	0.0
		16	0	0	0	0	1	1	11.0
	Out of State	17	1	0	0	0	0	0	0.0
	Out of State	18	0	0	0	0	0	1	21.0
		19	0	0	0	0	1	0	0.0

¹ Age at which the probation term began. ² Age at the first admission to out-of-home placement.

³ Age as of the file date for motion to revoke. ⁴ Age as of the disposition date for motion to revoke.

⁵ Age as of the disposition date for discharge from probation.

As a part of the Interstate Compact on the Placement of Children (ICPC), Nebraska monitors youth from out of state. These are notated in county tables as "out of state."

			Juvenile Pro	obation Act Cou	ivity - Youth inty	by Gender			
District	County	Cohort	Placed on Probation	Out-of- home Placement	Motions to Revoke	Probation Revoked	Satisfacto- ry Release	Average l Proba	Length of ation*
			# of Youth	# of Youth	# of Youth	# of Youth	# of Youth	# of Youth	Months
	Lamasatan	Female	234	145	85	3	176	272	14.4
D2	Lancaster	Male	343	268	170	4	247	380	15.0
D3	Out of State	Female	0	0	0	0	1	1	11.0
	Out of State		1	0	0	0	1	1	21.0

		Jı	uvenile Prob	oation Activ County		oy Race										
District	County	Cohort	Placed on Probation	Out-of- home Placement	Motions to Revoke	Probation Revoked	Satisfacto- ry Release	Average I Proba								
			# of Youth	# of Youth	# of Youth	# of Youth	# of Youth	# of Youth	Months							
		Am. Indian	27	26	12	0	20	30	14.5							
		Asian/P.I.	9	8	6	1	4	7	18.9							
	Lancaster	Black	106	112	58	2	87	151	15.5							
D3									White	351	210	153	4	239	343	14.5
		Other	84	57	26	0	73	121	14.4							
	Out of State	Black	1	0	0	0	1	1	21.0							
	Out of State	Other	0	0	0	0	1	1	11.0							

		Juven	ile Probatio	n Activity - County	Youth by E	thnicity			
District	County	Cohort	Placed on Probation	Out-of- home Placement	Motions to Revoke	Probation Revoked	Satisfactory Release	Average L Probat	-
			# of Youth	# of Youth	# of Youth	# of Youth	# of Youth	# of Youth	Months
	Lancaster	Hispanic Origin	102	60	28	0	68	105	13.81
D3	Lancaster	Non-Hispanic	475	353	227	7	355	547	14.98
D3	Out of State	Hispanic Origin	0	0	0	0	1	1	11.00
	Out of State	Non-Hispanic	1	0	0	0	1	1	21.00

Part (e) Juveniles Access to Counsel

Nebraska Revised Statute 24-1007 (e) juveniles with and without access to counsel in juvenile and adult court, both appointed and retained.

The Juveniles Access to Counsel table displays the percent of juveniles represented by an attorney in criminal cases from county court and district court and juvenile cases from county court and separate juvenile court. Data includes new cases filed and cases transfered from one county to another during calendar year 2016. Cases filed in 2016 may not have reached the sentencing/adjudication stage of proceedings.

				Juveniles	Access to District	Counsel				
				Criminal C	Court Cases			Juvenile C	ourt Cases	
District	Demo- graphic	Cohort	Total Criminal Court Cases	# Without Counsel	# With Counsel	% With Counsel	Total Juvenile Court Cases	# Without Counsel	# With Counsel	% With Counsel
		10 and under	0	0	0	0%	3	0	3	100%
		11-13	0	0	0	0%	169	26	143	85%
	Age Group	14-15	14	10	4	29%	275	38	237	86%
		16	84	63	21	25%	195	34	161	83%
		17	185	137	48	26%	120	20	100	83%
		Female	83	72	11	13%	305	54	251	82%
D3	Gender	Male	200	138	62	31%	456	64	392	86%
		Unknown	0	0	0	0%	1	0	1	100%
		Am. Indian	6	5	1	17%	30	5	25	83%
		Asian/P.I.	8	6	2	25%	13	2	11	85%
	Race/Eth-	Black	39	24	15	38%	146	17	129	88%
	nicity	Hispanic	40	30	10	25%	118	15	103	87%
		White	181	138	43	24%	401	69	332	83%
		Unknown	9	7	2	22%	54	10	44	81%
Disti	rict Total		283	210	73	26%	762	118	644	85%

Part (a) Adjudication of Juvenile Petitions

Nebraska Revised Statute 24-1007 (a) Juveniles prosecuted in juvenile court under subdivision (1), (2), (3), or (4) of section 43-247, including the total number of filings and adjudications.

The Juvenile Petitions and Adjudications tables report the number of new juvenile cases and corresponding percent of adjudications by case type and demographic for cases filed in 2016. The data consists of both county court and separate juvenile court cases. Cases with multiple charges, pleas or findings are counted once per case. Supplemental petitions are not included in this data set. Cases filed in November or December of 2016 may not have reached the adjudication stage of proceedings.

		Nı	umber (of Juve	nile Ca	ses and Distr		lication	by Cas	е Туре			
Dis-	Demo-	Ti	raffic Offe	nse	Sta	atus Offer	ıse	M	isdemean	or		Felony	
trict	graphic	# Cases	# Admit	% Admit	# Cases	# Admit	% Admit	# Cases	# Admit	% Admit	# Cases	# Admit	% Admit
	10 and under	0	0	0%	0	0	0%	2	1	50%	0	0	0%
	11-13	0	0	0%	17	13	76%	59	31	53%	17	8	47%
	14-15	2	0	0%	67	47	70%	206	116	56%	40	22	55%
	16	0	0	0%	44	23	52%	164	84	51%	34	20	59%
	17	3	2	67%	47	27	57%	151	70	46%	24	13	54%
	Female	0	0	0%	80	53	66%	175	86	49%	14	7	50%
D4	Male	5	2	40%	95	57	60%	407	216	53%	101	56	55%
	Am. Indian	0	0	0%	0	0	0%	9	3	33%	1	0	0%
	Asian/P. I.	0	0	0%	0	0	0%	3	2	67%	2	2	100%
	Black	3	1	33%	5	0	0%	329	169	51%	58	33	57%
	Hispanic	0	0	0%	1	0	0%	86	49	57%	15	9	60%
	White	2	1	50%	4	1	25%	150	78	52%	39	19	49%
	Other	0	0	0%	0	0	0%	2	1	50%	0	0	0%
	Unknown		0	0%	165	109	66%	3	0	0%	0	0	0%
Dis	trict Total	5	2	40%	175	110	63%	582	302	52%	115	63	55%

Part (b) Juveniles Prosecuted in Adult Criminal Court - Case Type

Nebraska Revised Statute 24-1007 (b) Juveniles prosecuted in adult criminal court for felonies, misdemeanors, and traffic offenses. The information shall include juveniles sentenced to terms in adult jails and prisons and juveniles placed on adult probation.

Juveniles Prosecuted in Adult Criminal Court tables consist of criminal and traffic cases in county court and criminal cases in district court that reached the point of sentencing in 2016. Cases with multiple charges are counted once per case and reported as the most severe offense. Cases for juveniles ages 13 and below must be filed and stay in juvenile court; however, judges have the authority to allow these cases in criminal court. Therefore, only juveniles ages 14 through 17 at the time of the offense appear in adult criminal court data, with rare exceptions.

		Juver	niles Pro	secuted in Adu by Case Type District		inal Court				
			P	All Cases	T	raffic	Misde	emeanor	F	elony
District	Demographic	Cohort	#	% of Total*	#	% of Cohort	#	% of Cohort	#	% of Cohort
		14-15	7	6%	3	9%	0	0%	4	14%
	Age Group	16	36	31%	12	36%	20	36%	4	14%
		17	73	63%	18	55%	35	64%	20	71%
		Female	29	25%	11	33%	15	27%	3	12%
	Gender	Male	85	75%	22	67%	40	73%	23	88%
D4		Unknown	2		0	0%	0		2	
D4		Asian/P.I.	1	1%	1	3%	0	0%	0	0%
		Black	38	34%	5	16%	12	22%	21	75%
	D /E41 : -: 4	Hispanic	25	22%	10	32%	10	19%	5	18%
	Race/Ethnicity	White	45	40%	12	39%	31	57%	2	7%
		Other	4	4%	3	10%	1	2%	0	0%
		Unknown	3		2		1		0	

^{*}Percent of total cases is calculated using the valid percent (cases with unknown gender or unknown race/ethnicity are not included).

Part (b) Juveniles Prosecuted in Adult Criminal Court - Sentence

Nebraska Revised Statute 24-1007 (b) Juveniles prosecuted in adult criminal court for felonies, misdemeanors, and traffic offenses. The information shall include juveniles sentenced to terms in adult jails and prisons and juveniles placed on adult probation.

Juveniles Prosecuted in Adult Criminal Court tables include criminal and traffic cases in county court and criminal cases in district court that reached the point of sentencing in 2016. If multiple sentencing types occur within a case (ex. probation/jail), all sentencing types are included.

		Juver	niles Pros	secuted in Adu by Sentence District		inal Court				
			A	all Cases	Pro	bation		Jail	P	rison
District	Demographic	Cohort	#	% of Total*	#	% of Cohort	#	% of Cohort	#	% of Cohort
		14-15	2	1%	0	0%	1	50%	1	50%
	Age Group	16	48	31%	40	83%	4	8%	4	8%
		17	104	68%	65	63%	27	26%	12	12%
		Female	29	25%	26	90%	2	7%	1	3%
	Gender	Male	86	75%	64	74%	8	9%	14	16%
D4		Unknown	2		0	0%	0	0%	2	100%
D4		Asian/P.I.	1	1%	1	100%	0	0%	0	0%
		Black	38	33%	20	53%	5	13%	13	34%
	Dogo/Ethnicity	Hispanic	25	22%	20	80%	3	12%	2	8%
	Race/Ethnicity	White	46	40%	42	91%	2	4%	2	4%
		Other	4	4%	4	100%	0	0%	0	0%
		Unknown	3		3	100%	0	0%	0	0%
Dis	strict Total		117	100%	90	68%	10	21%	17	11%

^{*}Percent of total cases is calculated using the valid percent (cases with unknown gender or unknown race/ethnicity are not included).

Part (c) Motions to Transfer Courts and Transfers

Nebraska Revised Statute 24-1007 (c) The number of motions to transfer and the number of cases transferred to adult court from juvenile court and from adult criminal court to juvenile court.

The data for Motions to Transfer Cases and Cases Transferred consists of county court and district court adult criminal cases and county court and separate juvenile court juvenile cases within the same county. Motions to transfer cases and cases transferred that were entered in 2016 were included in the file. Cases may have been filed previously and transferred in 2016. There can be multiple motions to transfer a case and all are reported; transfers occur once per case.

			Motions	to Transfe D	r Courts a	nd Transfe	rs			
D	5	0.1		*	Court to Court				Court to e Court	
District	Demographic	Cohort	Motion to	Transfer	Trans	ferred	Motion to	Transfer	Trans	ferred
			#	%	#	%	#	%	#	%
		14-15	0	0%	0	0%	9	20%	4	13%
	Age Group	16	0	0%	1	33%	15	33%	13	42%
		17	0	0%	2	67%	22	48%	14	45%
	Gender	Female	0	0%	0	0%	8	21%	9	41%
D4	Gender	Male	0	0%	3	100%	38	100%	22	100%
		Asian/P.I.	0	0%	0	0%	3	7%	1	3%
	Daga/Ethminita	Black	0	0%	0	0%	22	48%	9	29%
	Race/Ethnicity	Hispanic	0	0%	0	0%	10	22%	5	16%
		White	0	0%	3	100%	11	24%	16	52%
Dis	strict Total		0	100%	3	100%	46	100%	31	100%

Part (d) Probation - <u>Cases</u>

Nebraska Revised Statute 24-1007 (d) Juveniles placed on juvenile probation, the number of juveniles on probation in out-of-home care, the number of juveniles completing probation, the number of motions to revoke probation and probation revocations, and the average length of time on probation.

Juvenile Probation Activity - <u>Cases</u> tables consist of juvenile probation cases in county court and separate juvenile court that had the following activities during the year: placed on probation, out-of-home placement, motions to revoke, probation revoked, or satisfactory release. Probation cases may have multiple motions to revoke probation and multiple probation revocations. Cases may have been ordered to probation in previous years. All probation types are included.

				Juv	enile Prob	oation Act District	ivity - Cas	ses				
Dis-	Demo-	Cohort	Place Prob	ed on ation		f-home ment	Motio Rev	ons to oke		ation oked		actory ease
trict	graphic	Collort	# of Cases	% of Total*	# of Cases	% of Total*	# of Cases	% of Total*	# of Cases	% of Total*	# of Cases	% of Total*
		10 & under	2	0%	0	0%	0	0%	0	0%	1	0%
		11-13	138	13%	61	17%	96	15%	51	20%	72	12%
	Age Group	14-15	441	42%	178	48%	303	48%	132	51%	233	38%
	Group	16	276	26%	103	28%	164	26%	61	23%	162	27%
		17	197	19%	27	7%	63	10%	17	7%	138	23%
		F	324	31%	88	24%	183	30%	63	25%	212	36%
	Gender	M	718	69%	276	76%	437	70%	194	75%	380	64%
D4		Unknown	12		5		6		4		14	
D4		Am. Indian	0	0%	0	0%	10	2%	7	3%	0	0%
		Asian/P. I.	0	0%	0	0%	5	1%	0	0%	0	0%
	Race/	Black	464	57%	206	67%	312	62%	144	65%	244	49%
	Ethnic-	Hispanic	115	14%	32	10%	48	10%	32	14%	87	18%
	ity	White	229	28%	65	21%	119	24%	40	18%	163	33%
		Other	6	1%	3	1%	7	1%	0	0%	3	1%
		Unknown	221		52		125		38		96	
	Dist	rict Total	1035	100%	358	100%	626	100%	261	100%	593	100%

^{*}Percent of total cases is calculated using the valid percent (cases with unknown gender or unknown race/ethnicity are not included).

Part (d) Probation - Youth

Nebraska Revised Statute 24-1007 (d) Juveniles placed on juvenile probation, the number of juveniles on probation in out-of-home care, the number of juveniles completing probation, the number of motions to revoke probation and probation revocations, and the average length of time on probation.

The Juvenile Probation Activity - <u>Youth</u> data is provided from the Administrative Office of Probation's case management system, Nebraska Probation Application for Community Safety (NPACS). The table reports the number and percent of youth with various activity during the year. Youth are counted once in each category, regardless of the number of out-of-home placements, motions to revoke, or cases they may have in the court system. Age groups report age at the time of arrest, with the exception of the average length of probation, which reports age at the time of exit from probation.

				,	Juvenile		ion Activ	vity - Yo	uth					
District	Demo-	Cohort	Place Proba		Out-of Placer	F-home ment ²	Motio Revo			ation ked ⁴	Satisfa Rele	•		e Length bation*
Dist	graphic	Conort	# of Youth	% of Total	# of Youth	% of Total	# of Youth	% of Total	# of Youth	% of Total	# of Youth	% of Total	# of Youth	Months
		10 & Under	1	0%	1	0%	0	0%	0	0%	0	0%	0	0.0
		11-13	37	6%	38	7%	10	3%	3	4%	12	2%	13	8.5
	Age Group	14-15	180	28%	153	29%	72	21%	18	21%	84	14%	96	8.8
		16	165	26%	133	25%	96	28%	29	35%	86	14%	120	14.7
		17	199	31%	152	29%	109	32%	25	30%	191	31%	249	15.1
		18	57	9%	56	11%	54	16%	9	11%	235	39%	391	14.2
	Gender	Female	209	33%	151	28%	120	35%	26	31%	209	34%	267	12.8
	Gender	Male	430	67%	382	72%	221	65%	58	69%	399	66%	602	14.4
D4		Am. Indian	15	2%	19	4%	10	3%	0	0%	18	3%	32	16.4
		Asian/P.I.	6	1%	4	1%	4	1%	0	0%	12	2%	14	16.6
	Race	Black	296	46%	293	55%	166	49%	41	49%	249	41%	393	15.1
		White	225	35%	155	29%	109	32%	29	35%	218	36%	281	11.4
		Other	97	15%	62	12%	52	15%	14	17%	111	18%	149	14.6
	Eth mi aiter	Hispanic Origin	131	21%	81	15%	63	18%	20	24%	147	24%	190	13.4
	Ethnicity	Non-His- panic	508	79%	452	85%	278	82%	64	76%	461	76%	679	14.0
	Distric	t Total	639	100%	533	100%	341	100%	84	100%	608	100%	869	13.9

^{*}The Juvenile Court's jurisdicition terminates at the age of majority. The age group for 18 year olds average length of probation includes 18 and 19 year olds.

¹ Age at which the probation term began. ² Age at the first admission to out-of-home placement.

³ Age as of the file date for motion to revoke. ⁴ Age as of the disposition date for motion to revoke.

⁵ Age as of the disposition date for discharge from probation.

^{*}The Juvenile Court's jurisdicition terminates at the age of majority. The age group for 18 year olds average length of probation includes 18 and 19 year olds.

Youth Level of Service/Case Management Inventory (YLS/CMI) is an assessment tool used to determine the level of risk and appropriate placement for youth on probation. The following table shows the classification results of youth upon entry and exit from probation.

	Classification based on Youth Level of Ser Case Management Inventory Level	vice/										
District Risk Category Initial Classification Final Classification												
District	Tribit Gutegory	#	%	#	%							
	Juvenile Community-Based Resource (Low, Moderate Low Risk)	319	50%	459	53%							
D4	Juvenile Community-Based Intervention (High, Moderate High Risk)	312	49%	408	47%							
D4	No Assessment	8	1%	2	0%							
	Total Youth	639	100%	869	100%							

^{*}No YLS/CMI assessment completed prior to termination of probation due to a brief probation term or successful completion of pre-adjudicated services.

As a part of the Interstate Compact on the Placement of Children (ICPC), Nebraska monitors youth from out of state. These are notated in county tables as "out of state."

		J	uvenile Prol	bation Activi Cou		y Age Grou	p		
Dis- trict	County	Cohort	Placed on Probation ¹	Out-of- home Placement ²	Motions to Revoke ³	Probation Revoked ⁴	Satisfactory Release ⁵	Average l Proba	Length of ation*
			# of Youth	# of Youth	# of Youth	# of Youth	# of Youth	# of Youth	Months
		10 & Under	1	1	0	0	0	0	0.0
		11-13	37	38	10	3	11	12	8.6
		14-15	178	152	72	18	83	94	8.9
	Douglas	16	163	133	96	29	85	118	14.9
D4		17	199	152	109	25	191	249	15.1
D4		18	57	56	54	9	210	391	14.2
		19	0	0	0	0	25	0	0.0
		11-13	0	0	0	0	1	1	7.0
	Out of State	14-15	2	1	0	0	1	2	7.5
	out of state	16	2	0	0	0	1	2	3.0

¹ Age at which the probation term began.
² Age at the first admission to out-of-home placement.

³ Age as of the file date for motion to revoke. ⁴ Age as of the disposition date for motion to revoke.

⁵ Age as of the disposition date for discharge from probation.

			Juvenile Pr	obation Acti Cou		by Gender			
District	County	Cohort	Placed on Probation	Out-of- home Placement	Motions to Revoke	Probation Revoked	Satisfacto- ry Release	Average I Proba	Length of ation*
			# of Youth	# of Youth	# of Youth	# of Youth	# of Youth	# of Youth	Months
	Douglas	Female	209	151	120	26	209	267	12.8
D4	Douglas	Male	426	381	221	58	396	597	14.4
	Out of State	Male	4	1	0	0	3	5	5.6

	Juvenile Probation Activity - Youth by Race County													
District	County	Cohort	Placed on Probation	Out-of- home Placement	Motions to Revoke	Probation Revoked	Satisfacto- ry Release	Average I Proba	-					
			# of Youth	# of Youth	# of Youth	# of Youth	# of Youth	# of Youth	Months					
		Am. Indian	15	19	10	0	18	32	16.4					
		Asian/P.I.	6	4	4	0	12	14	16.6					
	Douglas	Black	292	292	166	41	247	389	15.2					
D4	Douglas	White	225	155	109	29	217	280	11.4					
		Other	97	62	52	14	111	149	14.6					
	Out of State	Black	4	1	0	0	2	4	5.5					
	Out of State	White	0	0	0	0	1	1	6.0					

Juvenile Probation Activity - Youth by Ethnicity County													
District	Satisfactory Release	Average L Probat	~										
			# of Youth	# of Youth	# of Youth	# of Youth	# of Youth	# of Youth	Months				
	Douglas	Pauglas	Hispanic Origin	131	81	63	20	147	190	13.37			
D4		Non-Hispanic	504	451	278	64	458	674	14.08				
	Out of State	Non-Hispanic	4	1	0	0	3	5	5.60				

Part (e) Juveniles Access to Counsel

Nebraska Revised Statute 24-1007 (e) juveniles with and without access to counsel in juvenile and adult court, both appointed and retained.

The Juveniles Access to Counsel table displays the percent of juveniles represented by an attorney in criminal cases from county court and district court and juvenile cases from county court and separate juvenile court. Data includes new cases filed and cases transfered from one county to another during calendar year 2016. Cases filed in 2016 may not have reached the sentencing/adjudication stage of proceedings.

				Juveniles	Access to District	Counsel				
				Criminal C	Court Cases			Juvenile C	ourt Cases	
District	Demo- graphic	Cohort	Total Criminal Court Cases	# Without Counsel	# With Counsel	% With Counsel	Total Juvenile Court Cases	# Without Counsel	# With Counsel	% With Counsel
		10 and under	0	0	0	0%	4	0	4	100%
		11-13	0	0	0	0%	161	3	158	98%
	Age Group	14-15	20	0	20	100%	544	22	522	96%
		16	114	66	48	42%	445	20	425	96%
		17	211	104	107	51%	409	31	378	92%
		Female	99	64	35	35%	489	16	473	97%
D.4	Gender	Male	246	106	140	57%	1,072	60	1,012	94%
D4		Unknown	0	0	0	0%	2	0	2	100%
		Am. Indian	0	0	0	0%	17	0	17	100%
		Asian/P.I.	3	0	3	100%	12	1	11	92%
	D /E(1	Black	136	46	90	66%	697	18	679	97%
	Race/Eth- nicity	Hispanic	70	34	36	51%	177	2	175	99%
		White	132	86	46	35%	358	16	342	96%
		Other	2	2	0	0%	6	0	6	100%
		Unknown	2	2	0	0%	296	39	257	87%
Dist	rict Total		345	170	175	51%	1,563	76	1,487	95%

Part (a) Adjudication of Juvenile Petitions

Nebraska Revised Statute 24-1007 (a) Juveniles prosecuted in juvenile court under subdivision (1), (2), (3), or (4) of section 43-247, including the total number of filings and adjudications.

The Juvenile Petitions and Adjudications tables report the number of new juvenile cases and corresponding percent of adjudications by case type and demographic for cases filed in 2016. The data consists of both county court and separate juvenile court cases. Cases with multiple charges, pleas or findings are counted once per case. Supplemental petitions are not included in this data set. Cases filed in November or December of 2016 may not have reached the adjudication stage of proceedings.

	Number of Juvenile Cases and Adjudication by Case Type District														
Dis-	Demo-	Tı	affic Offe	nse	St	atus Offei	nse	M	isdemean	or		Felony			
trict	graphic	# Cases	# Admit	% Admit											
	10 and under	0	0	0%	1	1	100%	2	1	50%	0	0	0%		
	11-13	0	0	0%	7	6	86%	38	23	61%	2	0	0%		
	14-15	29	13	45%	15	12	80%	121	75	62%	17	14	82%		
	16	19	10	53%	14	7	50%	77	53	69%	16	13	81%		
	17	21	11	52%	11	10	91%	109	73	67%	9	6	67%		
	Female	25	7	28%	22	19	86%	112	66	59%	10	10	100%		
D5	Male	43	27	63%	23	16	70%	217	142	65%	34	23	68%		
	Unknown	1	0	0%	3	1	33%	18	17	94%	0	0	0%		
	Am. Indian	0	0	0%	0	0	0%	3	3	100%	0	0	0%		
	Black	0	0	0%	1	1	100%	7	4	57%	1	0	0%		
	Hispanic	33	20	61%	11	10	91%	85	49	58%	10	8	80%		
	White	33	14	42%	16	14	88%	226	154	68%	26	22	85%		
	Other	0	0	0%	2	2	100%	0	0	0%	0	0	0%		
	Unknown	3	0	0%	18	9	50%	26	15	58%	7	3	43%		
Dis	District Total 69 34 49% 48 36 75% 347 225 65% 44 33 75%														

	Juvenile Cases and Adjudication by Case Type and Age Group County Traffic Offense Status Offense Misdemeanor Felony Age Age Traffic Offense Status Offense Status Offense Misdemeanor Felony													
ict		Λ σο	Tra	affic Offe	nse	Sta	itus Offei	nse	Mi	sdemear	nor		Felony	
District	County	Group	#	#	%	#	#	%	#	#	%	#	#	%
Ω		•	Cases	Admit	Admit	Cases	Admit	Admit	Cases	Admit	Admit	Cases	Admit	Admit
		14-15	1	0	0%	1	1	100%	0	0	0%	0	0	0%
	Boone	16	0	0	0%	1	1	100%	1	0	0%	1	1	100%
		17	0	0	0%	0	0	0%	7	6	86%	0	0	0%
		14-15	3	1	33%	0	0	0%	3	3	100%	1	1	100%
	Butler	16	0	0	0%	0	0	0%	2	2	100%	1	0	0%
		17	0	0	0%	0	0	0%	6	6	100%	1	1	100%
		10 and under	0	0	0%	0	0	0%	1	0	0%	0	0	0%
	Colfax	11-13	0	0	0%	0	0	0%	5	4	80%	0	0	0%
	Collax	14-15	8	8	100%	1	1	100%	16	14	88%	2	2	100%
		16	4	4	100%	0	0	0%	13	13	100%	4	4	100%
		17	5	3	60%	2	2	100%	9	5	56%	2	1	50%
		11-13	0	0	0%	0	0	0%	1	1	100%	0	0	0%
	Hamilton	14-15	0	0	0%	0	0	0%	4	3	75%	1	1	100%
		16	0	0	0%	0	0	0%	5	4	80%	1	1	100%
		17	0	0	0%	0	0	0%	13	11	85%	1	1	100%
		11-13	0	0	0%	0	0	0%	1	1	100%	0	0	0%
	Merrick	14-15	0	0	0%	1	0	0%	15	12	80%	1	0	0%
D5		16	0	0	0%	0	0	0%	5	5	100%	0	0	0%
		17	0	0	0%	0	0	0%	6	5	83%	1	1	100%
		11-13	0	0	0%	0	0	0%	1	1	100%	0	0	0%
	Nance	14-15	0	0	0%	0	0	0%	1	1	100%	0	0	0%
	Nance	16	0	0	0%	0	0	0%	1	1	100%	1	1	100%
		17	0	0	0%	0	0	0%	2	1	50%	0	0	0%
		10 and under	0	0	0%	0	0	0%	1	1	100%	0	0	0%
	D1	11-13	0	0	0%	3	2	67%	23	10	43%	0	0	0%
	Platte	14-15	16	3	19%	8	6	75%	59	22	37%	7	7	100%
		16	12	4	33%	9	4	44%	27	12	44%	5	4	80%
		17	13	6	46%	9	8	89%	40	18	45%	2	2	100%
	Polk	14-15	0	0	0%	0	0	0%	1	1	100%	0	0	0%
	FUIK	17	0	0	0%	0	0	0%	1	1	100%	0	0	0%
		10 and under	0	0	0%	1	1	100%	0	0	0%	0	0	0%
	0 1	11-13	0	0	0%	0	0	0%	0	0	0%	1	0	0%
	Saunders	14-15	0	0	0%	0	0	0%	3	2	67%	1	0	0%
		16	0	0	0%	0	0	0%	4	3	75%	1	0	0%
		17	0	0	0%	0	0	0%	8	7	88%	1	0	0%

	Juvenile Cases and Adjudication by Case Type and Age Group County														
ict			Tra	affic Offer	nse	Sta	itus Offei	nse	Mi	isdemear	or		Felony		
District	County	Age Group	# Cases	# Admit	% Admit	# Cases	# Admit	% Admit	# Cases	# Admit	% Admit	# Cases	# Admit	% Admit	
	Seward	11-13	0	0	0%	1	1	100%	2	1	50%	1	0	0%	
		Seward	14-15	1	1	100%	2	2	100%	9	8	89%	1	1	100%
ned		16	3	2	67%	2	2	100%	9	6	67%	0	0	0%	
Continued		17	2	1	50%	0	0	0%	7	4	57%	0	0	0%	
Cor		11-13	0	0	0%	3	3	100%	5	5	100%	0	0	0%	
D5 C		V1-	Vouls	14-15	0	0	0%	2	2	100%	10	9	90%	3	2
	York	16	0	0	0%	2	0	0%	10	7	70%	2	2	100%	
				17	1	1	100%	0	0	0%	10	9	90%	1	0

	Juvenile Cases and Adjudication by Case Type and Gender County Traffic Offense Status Offense Misdemeanor Felony														
ict			Tra	ıffic Offei	nse	Sta	itus Offei	nse	M	isdemear	nor		Felony		
District	County	Gender	# Cases	# Admit	% Admit	# Cases	# Admit	% Admit	# Cases	# Admit	% Admit	# Cases	# Admit	% Admit	
	Boone	Female	1	0	0%	0	0	0%	1	1	100%	0	0	0%	
	Doone	Male	0	0	0%	2	2	100%	7	5	71%	1	1	100%	
		Female	1	0	0%	0	0	0%	3	3	100%	1	1	100%	
	Butler	Male	1	1	100%	0	0	0%	8	8	100%	2	1	50%	
		Unknown	1	0	0%	0	0	0%	0	0	0%	0	0	0%	
		Female	5	3	60%	2	2	100%	11	9	82%	2	2	100%	
	Colfax	Male	12	12	100%	1	1	100%	30	25	83%	6	5	83%	
		Unknown	0	0	0%	0	0	0%	3	2	67%	0	0	0%	
	Hamilton	Female	0	0	0%	0	0	0%	8	7	88%	2	2	100%	
	Hammon	Male	0	0	0%	0	0	0%	15	12	80%	1	1	100%	
	Merrick	Female	0	0	0%	0	0	0%	1	1	100%	1	1	100%	
		Male	0	0	0%	0	0	0%	12	8	67%	1	0	0%	
D5		Unknown	0	0	0%	1	0	0%	14	14	100%	0	0	0%	
D3	Nance	Female	0	0	0%	0	0	0%	4	4	100%	0	0	0%	
	Natice	Male	0	0	0%	0	0	0%	1	0	0%	1	1	100%	
		Female	16	3	19%	13	10	77%	58	22	38%	3	3	100%	
	Platte	Male	25	10	40%	14	9	64%	91	40	44%	11	10	91%	
		Unknown	0	0	0%	2	1	50%	1	1	100%	0	0	0%	
	Polk	Female	0	0	0%	0	0	0%	1	1	100%	0	0	0%	
	FUIK	Male	0	0	0%	0	0	0%	1	1	100%	0	0	0%	
	Saunders	Female	0	0	0%	0	0	0%	1	1	100%	0	0	0%	
	Saunders	Male	0	0	0%	1	1	100%	14	11	79%	4	0	0%	
	Seward	Female	2	1	50%	3	3	100%	8	4	50%	0	0	0%	
	Sewaru	Male	4	3	75%	2	2	100%	19	15	79%	2	1	50%	
	York	Female	0	0	0%	4	4	100%	16	13	81%	1	1	100%	
	IOIK	Male	1	1	100%	3	1	33%	19	17	89%	5	3	60%	

			Juvenile	e Cases a	and Adjı		n by Cas ounty	se Type	and Rac	e/Ethnio	city			
ict			Tra	affic Offe	nse	Sta	tus Offer	nse	M	isdemear	nor		Felony	
District	County	Race	# Cases	# Admit	% Admit	# Cases	# Admit	% Admit	# Cases	# Admit	% Admit	# Cases	# Admit	% Admit
	Boone	White	1	0	0%	1	1	100%	6	4	67%	1	1	100%
	Doone	Unknown	0	0	0%	1	1	100%	2	2	100%	0	0	0%
		Hispanic	0	0	0%	0	0	0%	1	1	100%	0	0	0%
	Butler	White	1	1	100%	0	0	0%	9	9	100%	2	2	100%
		Unknown	2	0	0%	0	0	0%	1	1	100%	1	0	0%
		Hispanic	13	12	92%	2	2	100%	33	28	85%	5	4	80%
	Colfax	White	4	3	75%	0	0	0%	10	8	80%	3	3	100%
		Unknown	0	0	0%	1	1	100%	1	0	0%	0	0	0%
		Black	0	0	0%	0	0	0%	2	2	100%	0	0	0%
	TT '14	Hispanic	0	0	0%	0	0	0%	1	1	100%	0	0	0%
	Hamilton	White	0	0	0%	0	0	0%	18	16	89%	3	3	100%
		Unknown	0	0	0%	0	0	0%	2	0	0%	0	0	0%
		Hispanic	0	0	0%	0	0	0%	2	1	50%	0	0	0%
	Merrick	White	0	0	0%	0	0	0%	21	20	95%	1	1	100%
		Unknown	0	0	0%	1	0	0%	4	2	50%	1	0	0%
	Nance	White	0	0	0%	0	0	0%	4	3	75%	1	1	100%
		Unknown	0	0	0%	0	0	0%	1	1	100%	0	0	0%
D.F.		Am. Indian	0	0	0%	0	0	0%	1	1	100%	0	0	0%
D5		Black	0	0	0%	0	0	0%	2	0	0%	0	0	0%
	Platte	Hispanic	18	6	33%	8	8	100%	44	14	32%	5	4	80%
		White	22	7	32%	8	6	75%	94	43	46%	8	8	100%
		Unknown	1	0	0%	13	6	46%	9	5	56%	1	1	100%
	Polk	White	0	0	0%	0	0	0%	2	2	100%	0	0	0%
		Black	0	0	0%	1	1	100%	0	0	0%	0	0	0%
	Saunders	White	0	0	0%	0	0	0%	13	10	77%	3	0	0%
		Unknown	0	0	0%	0	0	0%	2	2	100%	1	0	0%
		Black	0	0	0%	0	0	0%	1	0	0%	0	0	0%
		Hispanic	2	2	100%	0	0	0%	0	0	0%	0	0	0%
	Seward	White	4	2	50%	5	5	100%	25	19	76%	1	0	0%
		Unknown	0	0	0%	0	0	0%	1	0	0%	1	1	100%
		Am. Indian	0	0	0%	0	0	0%	2	2	100%	0	0	0%
		Black	0	0	0%	0	0	0%	2	2	100%	1	0	0%
	York	Hispanic	0	0	0%	1	0	0%	4	4	100%	0	0	0%
		White	1	1	100%	2	2	100%	24	20	83%	3	3	100%
		Other	0	0	0%	2	2	100%	0	0	0%	0	0	0%
		Unknown	0	0	0%	2	1	50%	3	2	67%	2	1	50%

Part (b) Juveniles Prosecuted in Adult Criminal Court - Case Type

Nebraska Revised Statute 24-1007 (b) Juveniles prosecuted in adult criminal court for felonies, misdemeanors, and traffic offenses. The information shall include juveniles sentenced to terms in adult jails and prisons and juveniles placed on adult probation.

Juveniles Prosecuted in Adult Criminal Court tables consist of criminal and traffic cases in county court and criminal cases in district court that reached the point of sentencing in 2016. Cases with multiple charges are counted once per case and reported as the most severe offense. Cases for juveniles ages 13 and below must be filed and stay in juvenile court; however, judges have the authority to allow these cases in criminal court. Therefore, only juveniles ages 14 through 17 at the time of the offense appear in adult criminal court data, with rare exceptions.

		Juver	iles Pros	secuted in Adu by Case Typ District		inal Court	:			
			A	all Cases	Ti	raffic	Misde	emeanor	Fe	elony
District	Demographic	Cohort	#	% of Total*	#	% of Cohort	#	% of Cohort	#	% of Cohort
Dis	strict Total		116	100%	33	100%	55	100%	28	100%
	A co Cnown	16	2	18%	0	0%	1	20%	1	17%
	Age Group	17	9	82%	0	0%	4	80%	5	83%
	Gender	Male	6	100%	0	0%	3	100%	3	100%
D5	Gender	Unknown	5		0		2		3	
		Hispanic	7	88%	0	0%	3	75%	4	100%
	Race/Ethnicity	White	1	13%	0	0%	1	25%	0	0%
		Unknown	3		0		1		2	
Dis	District Total 11 100% 0 100% 5 100% 6 100%									

^{*}Percent of total cases is calculated using the valid percent within the demographic (cases with unknown gender or unknown race/ethnicity are not included).

Juveniles Prosecuted in Adult Criminal Court by Case Type and Age Group County										
rict	County		All Cases	Traffic	Misdemeanor	Felony				
District		Cohort	# Cases	# Cases	# Cases	# Cases				
	Colfax	16	1	0	1	0				
		17	3	0	1	2				
D.F	Hamilton	17	2	0	1	1				
D5	Platte	17	2	0	1	1				
	York	16	1	0	0	1				
		17	2	0	1	1				

Juveniles Prosecuted in Adult Criminal Court by Case Type and Gender County											
rict	County	0.1	All Cases	Traffic	Misdemeanor	Felony					
District		Cohort	# Cases	# Cases	# Cases	# Cases					
	Colfax	Male	3	0	2	1					
		Unknown	1	0	0	1					
	Hamilton	Male	1	0	0	1					
Dr		Unknown	1	0	1	0					
D5	DI	Male	1	0	0	1					
	Platte	Unknown	1	0	1	0					
	W1-	Male	1	0	1	0					
	York	Unknown	2	0	0	2					

Juveniles Prosecuted in Adult Criminal Court by Case Type and Race/Ethnicity County											
rict	County	0.1	All Cases	Traffic	Misdemeanor	Felony					
District		Cohort	# Cases	# Cases	# Cases	# Cases					
	Colfax	Hispanic	4	0	2	2					
	Hamilton	Hispanic	1	0	0	1					
D5		Unknown	1	0	1	0					
DЗ	Platte	Hispanic	2	0	1	1					
	Vouls	White	1	0	1	0					
	York	Unknown	2	0	0	2					

Part (b) Juveniles Prosecuted in Adult Criminal Court - Sentence

Nebraska Revised Statute 24-1007 (b) Juveniles prosecuted in adult criminal court for felonies, misdemeanors, and traffic offenses. The information shall include juveniles sentenced to terms in adult jails and prisons and juveniles placed on adult probation.

Juveniles Prosecuted in Adult Criminal Court tables include criminal and traffic cases in county court and criminal cases in district court that reached the point of sentencing in 2016. If multiple sentencing types occur within a case (ex. probation/jail), all sentencing types are included.

	Juveniles Prosecuted in Adult Criminal Court by Sentence District													
			A	All Cases	Pro	bation)	Jail	P	rison				
District Demographic		Cohort	#	% of Total*	#	% of Cohort	#	% of Cohort	#	% of Cohort				
	Age Group	17	18	100%	9	50%	9	50%	0	0%				
	Gender	Male	7	100%	3	43%	3	43%	1	14%				
D5		Unknown	5		2	40%	3	60%	0	0%				
D5		Hispanic	8	89%	3	38%	4	50%	1	13%				
	Race/Ethnicity	White	1	11%	1	100%	0	0%	0	0%				
		Unknown	3		1	33%	2	67%	0	0%				
Dis	strict Total		12	100%	5	50%	6	50%	1	0%				

^{*}Percent of total cases is calculated using the valid percent within demographic (cases with unknown gender or unknown race/ethnicity are not included).

Juveniles Prosecuted in Adult Criminal Court by Sentence and Age Group County											
District	Country	Cohort	All Cases	Probation	Jail	Prison					
District	County	Colloit	# Cases	# Cases	# Cases	# Cases					
	Colfax	16	1	1	0	0					
		17	4	2	2	0					
D5	Hamilton	17	2	0	1	1					
שלו	Platte	17	2	0	2	0					
	Vauls	16	1	1	0	0					
	York	17	2	1	1	0					

Juveniles Prosecuted in Adult Criminal Court by Sentence and Gender County												
D:-4:4	Country	Cohort	All Cases	Probation	Jail	Prison						
District	County	Conort	# Cases	# Cases	# Cases	# Cases						
	Colfax	Male	4	2	2	0						
		Unknown	1	1	0	0						
	Hamilton	Male	1	0	0	1						
D5		Unknown	1	0	1	0						
D5	D1-44-	Male	1	0	1	0						
	Platte	Unknown	1	0	1	0						
	Vouls	Male	1	1	0	0						
	York	Unknown	2	1	1	0						

Juveniles Prosecuted in Adult Criminal Court by Sentence and Race/Ethnicity County										
District	Country	Cohort	All Cases	Probation	Jail	Prison				
District	County	Collort	# Cases	# Cases	# Cases	# Cases				
	Colfax	Hispanic	5	3	2	0				
	Hamilton	Hispanic	1	0	0	1				
D.F	папппоп	Unknown	1	0	1	0				
D5	Platte	Hispanic	2	0	2	0				
	York	White	1	1	0	0				
	IOTK	Unknown	2	1	1	0				

Part (c) Motions to Transfer Courts and Transfers

Nebraska Revised Statute 24-1007 (c) The number of motions to transfer and the number of cases transferred to adult court from juvenile court and from adult criminal court to juvenile court.

The data for Motions to Transfer Cases and Cases Transferred consists of county court and district court adult criminal cases and county court and separate juvenile court juvenile cases within the same county. Motions to transfer cases and cases transferred that were entered in 2016 were included in the file. Cases may have been filed previously and transferred in 2016. There can be multiple motions to transfer a case and all are reported; transfers occur once per case.

	Motions to Transfer Courts and Transfers District											
D	Demographic				Court to Court		Adult Court to Juvenile Court					
District		Demographic Cohort	Motion to	Transfer	Trans	ferred	Motion to	Transfer	Trans	ferred		
			#	%	#	%	#	%	#	%		
	Age Group	16	1	20%	1	33%	0	0%	0	0%		
		17	4	80%	2	67%	1	100%	0	0%		
Dr	Gender	Male	5	100%	3	100%	1	100%	0	0%		
D5		Hispanic	2	40%	2	67%	0	0%	0	0%		
	Race/Ethnicity	White	3	60%	1	33%	0	0%	0	0%		
		Unknown	0	0%	0	0%	1	0%	0	0%		
Dis	strict Total		5	100%	3	100%	1	100%	0	100%		

Motions to Transfer Courts and Transfers by Age Group County											
			Juvenile Court	to Adult Court	Adult Court to	Juvenile Court					
District	County	Cohort	Motion to Transfer	Transferred	Motion to Transfer	Transferred					
	Colfax	16	0	1	0	0					
		17	2	1	0	0					
D5	Nance	17	0	0	1	0					
	Platte	17	2	1	0	0					
	Saunders	16	1	0	0	0					

	Motions to Transfer Courts and Transfers by Gender County											
	County		Juvenile Court	to Adult Court	Adult Court to	Juvenile Court						
District		Cohort	Motion to Transfer	Transferred	Motion to Transfer	Transferred						
	Colfax	Male	2	2	0	0						
Dr	Nance	Male	0	0	1	0						
D5	Platte	Male	2	1	0	0						
	Saunders	Male	1	0	0	0						

	Motions to Transfer Courts and Transfers by Race/Ethnicity County										
	County		Juvenile Court	to Adult Court	Adult Court to	Juvenile Court					
District		Cohort	Motion to Transfer	Transferred	Motion to Transfer	Transferred					
	Colfax	Hispanic	2	2	0	0					
Dr	Nance	Unknown	0	0	1	0					
D5	Platte	White	2	1	0	0					
	Saunders	White	1	0	0	0					

Part (d) Probation - Cases

Nebraska Revised Statute 24-1007 (d) Juveniles placed on juvenile probation, the number of juveniles on probation in out-of-home care, the number of juveniles completing probation, the number of motions to revoke probation and probation revocations, and the average length of time on probation.

Juvenile Probation Activity - <u>Cases</u> tables consist of juvenile probation cases in county court and separate juvenile court that had the following activities during the year: placed on probation, out-of-home placement, motions to revoke, probation revoked, or satisfactory release. Probation cases may have multiple motions to revoke probation and multiple probation revocations. Cases may have been ordered to probation in previous years. All probation types are included.

	Juvenile Probation Activity - Cases District											
Dis-	Demo-	Cohort	Placed on Probation			Out-of-home Placement		Motions to Revoke		ation oked	Satisfactory Release	
trict	graphic	Colloit	# of Cases	% of Total*	# of Cases	% of Total*	# of Cases	% of Total*	# of Cases	% of Total*	# of Cases	% of Total*
		10 & under	1	0%	0	0%	0	0%	0	0%	1	0%
		11-13	33	11%	7	25%	13	11%	2	25%	28	12%
	Age Group	14-15	121	41%	10	36%	46	39%	1	13%	81	35%
	Group	16	71	24%	4	14%	31	26%	1	13%	54	24%
		17	71	24%	7	25%	27	23%	4	50%	65	28%
		F	86	32%	10	37%	25	23%	4	50%	59	28%
	Gender	M	184	68%	17	63%	86	77%	4	50%	153	72%
D5		Unknown	27		1		6		0		17	
		Am. Indian	0	0%	0	0%	0	0%	0	0%	0	0%
		Black	8	3%	3	13%	1	1%	0	0%	3	1%
	Race/ Ethnic-	Hispanic	57	23%	4	17%	20	19%	2	25%	48	23%
	ity	White	183	73%	16	70%	82	80%	6	75%	154	75%
	/	Other	2	1%	0	0%	0	0%	0	0%	1	0%
		Unknown	44		5		14		0		22	
	Dist	rict Total	294	100%	28	100%	117	100%	8	100%	228	100%

^{*}Percent of total cases is calculated using the valid percent (cases with unknown gender or unknown race/ethnicity are not included).

	Juvenile Probation Activity - Cases by Age Group County											
District	County	Age Group	Placed on Probation	Out-of-home Placement	Motions to Revoke	Probation Revoked	Satisfactory Release					
		10 & under	0	0	0	0	1					
		11-13	1	0	1	0	1					
	Boone	14-15	1	0	2	1	2					
		16	2	0	6	0	3					
		17	3	0	3	1	3					
		14-15	10	0	2	0	10					
	Butler	16	2	0	2	0	4					
		17	4	0	2	0	6					
		11-13	2	0	0	0	6					
	Colfor	14-15	14	0	4	0	8					
	Colfax	16	17	0	3	0	10					
		17	7	0	1	0	9					
	Hamilton	11-13	1	1	0	0	3					
		14-15	7	0	0	0	9					
		16	6	1	3	1	5					
D5		17	13	0	0	0	4					
		11-13	1	0	1	0	3					
	Merrick	14-15	13	0	5	0	2					
	MEHICK	16	6	1	2	0	4					
		17	6	2	7	2	5					
		11-13	1	0	0	0	1					
	Nance	14-15	1	0	1	0	2					
	Nance	16	2	0	0	0	1					
		17	1	0	2	0	1					
		11-13	18	3	7	0	5					
	Platte	14-15	38	9	23	0	19					
	riatte	16	11	0	9	0	8					
		17	16	3	9	0	9					
		14-15	3	0	0	0	1					
	Polk	16	0	0	0	0	1					
		17	1	0	0	0	0					

Juvenile Probation Activity - Cases by Age Group County											
District	County	Age Group	Placed on Probation	Out-of-home Placement	Motions to Revoke	Probation Revoked	Satisfactory Release				
		10 & under	1	0	0	0	0				
		11-13	0	0	0	0	4				
	Saunders	14-15	4	0	3	0	7				
		16	5	0	2	0	4				
		17	4	0	0	0	2				
D.5		11-13	2	0	0	0	2				
D5 Cont.	Seward	14-15	15	0	1	0	10				
Cont.	Seward	16	11	0	4	0	7				
		17	5	0	1	0	10				
		11-13	7	3	4	2	3				
	Voule	14-15	15	1	5	0	11				
	York	16	9	2	0	0	7				
		17	11	2	2	1	16				

	Juvenile Probation Activity - Cases by Gender County											
District	County	Gender	Placed on Probation	Out-of-home Placement	Motions to Revoke	Probation Revoked	Satisfactory Release					
	Boone	Female	0	0	0	0	3					
	Doone	Male	7	0	12	2	7					
	Butler	Female	3	0	0	0	2					
	Butter	Male	13	0	6	0	18					
		Female	8	0	4	0	4					
	Colfax	Male	31	0	4	0	29					
		Unknown	1	0	0	0	0					
	Hamilton	Female	11	1	3	1	6					
	Hamilton	Male	16	1	0	0	15					
	Merrick	Female	3	1	1	1	1					
		Male	5	1	9	1	2					
		Unknown	18	1	5	0	11					
	Nance	Female	4	0	1	0	4					
D5	Nance	Male	1	0	2	0	1					
D5		Female	25	4	10	0	12					
	Platte	Male	53	11	38	0	25					
		Unknown	5	0	0	0	4					
		Female	2	0	0	0	0					
	Polk	Male	1	0	0	0	1					
		Unknown	1	0	0	0	1					
		Female	1	0	0	0	4					
	Saunders	Male	13	0	5	0	12					
		Unknown	0	0	0	0	1					
		Female	10	0	1	0	10					
	Seward	Male	21	0	4	0	19					
		Unknown	2	0	1	0	0					
	York	Female	19	4	5	2	13					
	IOFK	Male	23	4	6	1	24					

Juvenile Probation Activity - Cases by Race/Ethnicity County											
District	County	Race/Ethnicity	Placed on Probation	Out-of-home Placement	Motions to Revoke	Probation Revoked	Satisfactory Release				
		Hispanic	0	0	0	0	1				
	Boone	White	6	0	11	2	9				
		Unknown	1	0	1	0	0				
	Butler	Black	0	0	0	0	1				
	Dutter	White	16	0	6	0	19				
		Hispanic	32	0	6	0	24				
	Colfax	White	7	0	2	0	9				
		Unknown	1	0	0	0	0				
	Hamilton	Black	2	0	0	0	0				
	Hamilton	White	25	2	3	1	21				
		Black	1	1	0	0	0				
	Merrick	White	7	1	10	2	2				
		Unknown	18	1	5	0	12				
	Nance	White	4	0	3	0	5				
		Unknown	1	0	0	0	0				
		Am. Indian	1	0	0	0	1				
Dr	Platte	Hispanic	17	2	8	0	16				
D5		White	48	10	34	0	17				
		Unknown	17	3	6	0	7				
		Hispanic	1	0	0	0	0				
	Polk	White	2	0	0	0	1				
		Unknown	1	0	0	0	1				
		Black	1	0	0	0	0				
	Saunders	White	12	0	4	0	15				
		Unknown	1	0	1	0	2				
		Hispanic	3	0	1	0	2				
	Seward	White	28	0	4	0	27				
		Unknown	2	0	1	0	0				
		Am. Indian	2	0	0	0	0				
		Black	4	2	1	0	2				
	V. 1	Hispanic	4	2	5	2	5				
	York	White	28	3	5	1	29				
		Other	2	0	0	0	1				
		Unknown	2	1	0	0	0				

Part (d) Probation - Youth

Nebraska Revised Statute 24-1007 (d) Juveniles placed on juvenile probation, the number of juveniles on probation in out-of-home care, the number of juveniles completing probation, the number of motions to revoke probation and probation revocations, and the average length of time on probation.

The Juvenile Probation Activity - <u>Youth</u> data is provided from the Administrative Office of Probation's case management system, Nebraska Probation Application for Community Safety (NPACS). The table reports the number and percent of youth with various activity during the year. Youth are counted once in each category, regardless of the number of out-of-home placements, motions to revoke, or cases they may have in the court system. Age groups report age at the time of arrest, with the exception of the average length of probation, which reports age at the time of exit from probation.

				•	Juvenile		ion Activ	vity - Yo	uth					
District	Demo-	Cohort								ation ked ⁴	Satisfactory Release ⁵		Average Length of Probation*	
Dist	graphic	Colloit	# of Youth	% of Total	# of Youth	% of Total	# of Youth	Months						
		10 & Under	0	0	1	0	0	0	0	0	0	0	0	0.0
		11-13	14	7%	9	11%	1	1%	0	0%	11	5%	12	11.6
	Age Group	14-15	67	31%	23	28%	8	11%	0	0%	48	21%	48	9.6
		16	51	24%	22	27%	16	23%	1	25%	35	15%	39	10.2
		17	67	31%	18	22%	26	37%	0	0%	60	26%	76	9.8
		18	14	7%	8	10%	19	27%	3	75%	80	34%	110	12.7
	Gender	Female	75	35%	29	36%	21	30%	1	25%	65	28%	75	9.3
D5	Gender	Male	138	65%	52	64%	49	70%	3	75%	169	72%	210	11.6
		Am. Indian	2	1%	2	2%	1	1%	0	0%	1	0%	1	0.0
	Race	Black	6	3%	3	4%	2	3%	0	0%	3	1%	5	6.0
	Race	White	149	70%	54	67%	53	76%	4	100%	169	72%	203	10.7
		Other	56	26%	22	27%	14	20%	0	0%	61	26%	76	12.2
	Ethnicity	Hispanic Origin	59	28%	26	32%	16	23%	0	0%	65	28%	80	12.1
	Ethnicity	Non- Hispanic	154	72%	55	68%	54	77%	4	100%	169	72%	205	10.6
	Distric	ct Total	213	100%	81	100%	70	100%	4	100%	234	100%	285	11.0

^{*}The Juvenile Court's jurisdicition terminates at the age of majority. The age group for 18 year olds average length of probation includes 18 and 19 year olds.

¹ Age at which the probation term began. ² Age at the first admission to out-of-home placement.

³ Age as of the file date for motion to revoke. ⁴ Age as of the disposition date for motion to revoke.

⁵Age as of the disposition date for discharge from probation.

^{*}The Juvenile Court's jurisdicition terminates at the age of majority. The age group for 18 year olds average length of probation includes 18 and 19 year olds.

Youth Level of Service/Case Management Inventory (YLS/CMI) is an assessment tool used to determine the level of risk and appropriate placement for youth on probation. The following table shows the classification results of youth upon entry and exit from probation.

	Classification based on Youth Level of Service/ Case Management Inventory Level										
District	Final Clas	ssification									
District	Risk Category	#	%	#	%						
	Juvenile Community-Based Resource (Low, Moderate Low Risk)	111	52%	168	59%						
D5	Juvenile Community-Based Intervention (High, Moderate High Risk)	79	37%	100	35%						
DS	No Assessment	23	11%	17	6%						
	Total Youth	213	100%	285	100%						

^{*}No YLS/CMI assessment completed prior to termination of probation due to a brief probation term or successful completion of pre-adjudicated services.

As a part of the Interstate Compact on the Placement of Children (ICPC), Nebraska monitors youth from out of state. These are notated in county tables as "out of state."

	Juvenile Probation Activity - Youth by Age Group County											
Dis- trict	County	Cohort	Placed on Probation ¹	Out-of- home Placement ²	Motions to Revoke ³	Probation Revoked ⁴	Satisfactory Release ⁵	Average l Proba				
			# of Youth	# of Youth	# of Youth	# of Youth	# of Youth	# of Youth	Months			
		11-13	0	0	0	0	1	1	14.0			
		14-15	1	1	0	0	1	1	15.0			
	Boone	16	0	1	0	0	1	1	15.0			
	Boone	17	2	1	4	0	2	3	13.3			
		18	0	1	0	0	4	6	17.2			
		19	0	0	0	0	2	0	0.0			
		14-15	6	0	0	0	5	5	6.0			
		16	2	1	1	0	1	1	14.0			
	Butler	17	4	1	0	0	4	4	6.8			
		18	0	0	2	1	5	8	11.0			
		19	0	0	0	0	1	0	0.0			
		11-13	1	0	0	0	0	0	0.0			
		14-15	10	5	1	0	11	11	10.9			
	Colfax	16	11	6	4	0	8	8	6.3			
		17	11	3	4	0	13	20	10.8			
		18	2	1	1	0	8	10	9.1			
D5		11-13	0	1	0	0	1	1	4.0			
		14-15	6	1	1	0	5	5	9.5			
	Hamilton	16	3	3	3	0	8	10	10.1			
		17	10	1	2	0	6	7	9.1			
		18	3	0	0	0	2	2	11.5			
		11-13	1	0	0	0	1	1	11.0			
		14-15	4	3	1	0	2	2	12.0			
	36 . 1	16	5	2	2	1	1	1	11.0			
	Merrick	17	6	4	3	0	1	1	5.0			
		18	1	2	6	0	8	15	13.9			
		19	0	0	0	0	1	0	0.0			
		11-13	0	0	0	0	1	1	10.0			
		14-15	0	1	1	0	0	0	0.0			
		16	2	0	1	0	0	0	0.0			
	Nance	17	1	0	0	0	3	4	19.0			
		18	0	1	1	0	0	2	12.0			
		19	0	0	0	0	1	0	0.0			

¹ Age at which the probation term began. ² Age at the first admission to out-of-home placement.

³ Age as of the file date for motion to revoke. ⁴ Age as of the disposition date for motion to revoke.

⁵ Age as of the disposition date for discharge from probation.

^{*}The Juvenile Court's jurisdicition terminates at the age of majority. The age group for 18 year olds average length of probation includes 18 and 19 year olds.

	Juvenile Probation Activity - Youth by Age Group											
				Cou		, 0						
Dis- trict	County	Cohort	Placed on Probation ¹	Out-of- home Placement ²	Motions to Revoke ³	Probation Revoked ⁴	Satisfactory Release ⁵	Average I Proba				
			# of Youth	# of Youth	# of Youth	# of Youth	# of Youth	# of Youth	Months			
		14-15	0	1	0	0	2	2	11.0			
	Out of State	16	0	0	0	0	1	1	15.0			
	Out of State	18	0	0	1	0	0	3	19.0			
		19	0	0	0	0	3	0	0.0			
		10 & Under	0	1	0	0	0	0	0.0			
		11-13	7	4	0	0	2	2	12.0			
	Platte	14-15	22	9	4	0	6	6	6.8			
	Platte	16	9	4	3	0	5	5	14.4			
		17	13	5	5	0	6	12	8.8			
		18	2	1	5	1	17	29	14.3			
	Polk	11-13	0	0	0	0	1	1	15.0			
		14-15	2	0	0	0	2	2	11.0			
		16	1	0	0	0	1	1	10.0			
		17	1	0	0	0	0	0	0.0			
		11-13	1	0	0	0	0	0	0.0			
D5 Cont.		14-15	1	1	0	0	4	4	16.5			
Cont.	Saunders	16	2	0	0	0	4	5	13.6			
		17	3	2	2	0	3	3	12.3			
		18	1	1	2	1	4	5	14.4			
		11-13	0	0	0	0	1	1	12.0			
		14-15	5	0	0	0	6	6	8.2			
	0 1	16	6	0	0	0	1	1	4.0			
	Seward	17	7	0	3	0	9	9	7.8			
		18	2	0	1	0	8	15	12.9			
		19	0	0	0	0	4	0	0.0			
		11-13	4	4	1	0	3	4	12.3			
		14-15	10	1	0	0	4	4	5.0			
	37 1	16	10	5	2	0	4	5	7.6			
	York	17	9	1	3	0	13	13	7.8			
		18	3	1	0	0	10	15	8.3			
		19	0	0	0	0	2	0	0.0			

¹ Age at which the probation term began. ¹ Age at which the probation term began. ² Age at the first admission to out-of-home placement. ³ Age as of the file date for motion to revoke. ⁴ Age as of the disposition date for motion to revoke.

⁵ Age as of the disposition date for discharge from probation.

^{*}The Juvenile Court's jurisdicition terminates at the age of majority. The age group for 18 year olds average length of probation includes 18 and 19 year olds.

Juvenile Probation Activity - Youth by Gender County											
District	County	Cohort	Placed on Probation	Out-of- home Placement	Motions to Revoke	Probation Revoked	Satisfacto- ry Release	Average l Proba			
			# of Youth	# of Youth	# of Youth	# of Youth	# of Youth	# of Youth	Months		
	Boone	Female	1	0	0	0	3	3	12.3		
	Doone	Male	2	4	4	0	8	9	16.7		
	Butler	Female	1	0	0	0	2	2	7.0		
	Dutter	Male	11	2	3	1	14	16	9.1		
	Colfax	Female	7	4	4	0	4	5	8.8		
	Collax	Male	28	11	6	0	36	44	9.8		
	Hamilton	Female	9	5	2	0	7	9	6.4		
		Male	13	1	4	0	15	16	11.2		
	Merrick	Female	6	2	2	0	3	4	12.3		
		Male	11	9	10	1	11	16	13.1		
	Nance	Female	2	2	2	0	4	5	17.0		
D5		Male	1	0	1	0	1	2	12.5		
	Out of State	Female	0	0	0	0	2	2	11.0		
	Out of State	Male	0	1	1	0	4	4	18.0		
	Platte	Female	20	9	6	0	11	14	8.7		
	Tiatte	Male	33	15	11	1	25	40	13.4		
	Polk	Female	3	0	0	0	1	1	10.0		
	TOIR	Male	1	0	0	0	3	3	12.3		
	Saunders	Female	1	1	1	1	3	3	8.3		
	Saunders	Male	7	3	3	0	12	14	15.6		
	Seward	Female	8	0	1	0	10	10	9.2		
	Sewaru	Male	12	0	3	0	19	22	10.8		
	York	Female	17	6	3	0	15	17	8.1		
	101K	Male	19	6	3	0	21	24	8.1		

	Juvenile Probation Activity - Youth by Race County											
District	County	Cohort	Placed on Probation	Out-of- home Placement	Motions to Revoke	Probation Revoked	Satisfacto- ry Release	Average I Proba				
			# of Youth	# of Youth	# of Youth	# of Youth	# of Youth	# of Youth	Months			
	Boone	White	3	3	3	0	8	8	12.4			
	Boone	Other	0	1	1	0	3	4	22.0			
		Black	0	0	0	0	1	1	3.0			
	Butler	White	12	1	3	1	15	17	9.2			
		Other	0	1	0	0	0	0	0.0			
		Am. Indian	1	2	1	0	0	0	0.0			
	Colfax	White	6	2	3	0	10	11	7.5			
		Other	28	11	6	0	30	38	10.4			
		Black	2	0	0	0	0	0	0.0			
	Hamilton	White	19	6	6	0	22	25	9.6			
		Other	1	0	0	0	0	0	0.0			
		Black	0	1	0	0	0	0	0.0			
	Merrick	White	16	10	11	1	14	19	13.0			
		Other	1	0	1	0	0	1	12.0			
D5	Nance	White	3	1	2	0	5	7	15.7			
	Nance	Other	0	1	1	0	0	0	0.0			
	Out of State	White	0	1	1	0	6	6	15.7			
		Am. Indian	1	0	0	0	1	1	0.0			
	Platte	White	36	18	14	1	14	28	10.2			
		Other	16	6	3	0	21	25	14.8			
	Polk	White	4	0	0	0	4	4	11.8			
	C 1	Black	1	0	1	0	0	0	0.0			
	Saunders	White	7	4	3	1	15	17	14.3			
		Black	0	0	0	0	0	1	11.0			
	Seward	White	18	0	3	0	27	29	10.5			
		Other	2	0	1	0	2	2	7.0			
		Black	3	2	1	0	2	3	5.3			
	York	White	25	8	4	0	29	32	8.3			
		Other	8	2	1	0	5	6	8.7			

		Juven	ile Probatio	n Activity -	Youth by E	thnicity			
				County					
District	County	Cohort	Placed on Probation	Out-of- home Placement	Motions to Revoke	Probation Revoked	Satisfactory Release	Average L Probat	
			# of Youth	# of Youth	# of Youth	# of Youth	# of Youth	# of Youth	Months
	Boone	Hispanic Origin	0	1	1	0	3	4	22.00
	Doone	Non-Hispanic	3	3	3	0	8	8	12.38
	Butler	Hispanic Origin	0	1	0	0	0	0	0
	Butter	Non-Hispanic	12	1	3	1	16	18	8.83
	Colfax	Hispanic Origin	29	11	6	0	32	40	10.33
	Collax	Non-Hispanic	6	4	4	0	8	9	7.11
	Hamilton	Hispanic Origin	2	0	0	0	0	0	0
		Non-Hispanic	20	6	6	0	22	25	9.58
	Merrick	Hispanic Origin	2	1	3	0	0	1	12.00
		Non-Hispanic	15	10	9	1	14	19	13.00
	Nance	Hispanic Origin	0	1	1	0	0	0	0
D5	Ivalice	Non-Hispanic	3	1	2	0	5	7	15.71
	Out of State	Non-Hispanic	0	1	1	0	6	6	15.67
	Platte	Hispanic Origin	18	8	3	0	21	25	14.82
	Flatte	Non-Hispanic	35	16	14	1	15	29	10.15
	Polk	Hispanic Origin	1	0	0	0	1	1	15.00
	FOIK	Non-Hispanic	3	0	0	0	3	3	10.67
	Saunders	Hispanic Origin	0	1	0	0	1	1	10.00
	Sauriucis	Non-Hispanic	8	3	4	1	14	16	14.56
	Seward	Hispanic Origin	2	0	1	0	2	2	7.00
	Sewaru	Non-Hispanic	18	0	3	0	27	30	10.50
	York	Hispanic Origin	5	2	1	0	5	6	9.00
	TOIK	Non-Hispanic	31	10	5	0	31	35	7.94

Part (e) Juveniles Access to Counsel

Nebraska Revised Statute 24-1007 (e) juveniles with and without access to counsel in juvenile and adult court, both appointed and retained.

The Juveniles Access to Counsel table displays the percent of juveniles represented by an attorney in criminal cases from county court and district court and juvenile cases from county court and separate juvenile court. Data includes new cases filed and cases transfered from one county to another during calendar year 2016. Cases filed in 2016 may not have reached the sentencing/adjudication stage of proceedings.

				Juveniles	Access to District	Counsel				
				Criminal C	Court Cases			Juvenile C	ourt Cases	
District	Demo- graphic	Cohort	Total Criminal Court Cases	# Without Counsel	# With Counsel	% With Counsel	Total Juvenile Court Cases	# Without Counsel	# With Counsel	% With Counsel
		10 and under	0	0	0	0%	5	2	3	60%
		11-13	0	0	0	0%	53	23	30	57%
	Age Group	14-15	3	2	1	33%	201	114	87	43%
		16	6	3	3	50%	140	82	58	41%
		17	30	15	15	50%	174	105	69	40%
		Female	7	6	1	14%	185	116	69	37%
D.F	Gender	Male	27	12	15	56%	363	200	163	45%
D5		Unknown	5	2	3	60%	25	10	15	60%
		Am. Indian	0	0	0	0%	5	0	5	100%
		Asian/P.I.	1	1	0	0%	0	0	0	0%
	D /F.1	Black	0	0	0	0%	13	4	9	69%
	Race/Eth- nicity	Hispanic	11	6	5	45%	151	86	65	43%
	incity	White	16	9	7	44%	337	202	135	40%
		Other	0	0	0	0%	2	2	0	0%
		Unknown	11	4	7	64%	65	32	33	51%
Disti	rict Total		39	20	19	49%	573	326	247	43%

			Juven	iles Access t	o Counsel b County	y Age Grou	р			
					Court Cases			Juvenile Co	urt Cases	
District	County	Cohort	Total Cases	# Without Counsel	# With Counsel	% With Counsel	Total Cases	# Without Counsel	# With Counsel	% With Counsel
		14-15	1	0	1	100%	2	1	1	50%
	Boone	16	0	0	0	0%	3	1	2	67%
		17	1	1	0	0%	7	7	0	0%
		14-15	1	1	0	0%	7	3	4	57%
	Butler	16	0	0	0	0%	3	1	2	67%
		17	0	0	0	0%	8	6	2	25%
		10 and under	0	0	0	0%	1	1	0	0%
	0.16	11-13	0	0	0	0%	6	0	6	100%
	Colfax	14-15	0	0	0	0%	28	10	18	64%
		16	3	0	3	100%	23	8	15	65%
		17	5	3	2	40%	18	7	11	61%
,		10 and under	0	0	0	0%	1	0	1	100%
		11-13	0	0	0	0%	2	0	2	100%
D =	Hamilton	14-15	0	0	0	0%	8	3	5	63%
D5		16	0	0	0	0%	6	2	4	67%
		17	5	4	1	20%	15	9	6	40%
		11-13	0	0	0	0%	2	1	1	50%
	Merrick	14-15	0	0	0	0%	18	9	9	50%
	Merrick	16	2	2	0	0%	9	2	7	78%
		17	2	2	0	0%	9	2	7	78%
		11-13	0	0	0	0%	1	0	1	100%
	Nissa	14-15	0	0	0	0%	1	0	1	100%
	Nance	16	1	1	0	0%	2	0	2	100%
		17	2	0	2	100%	2	1	1	50%
		10 and under	0	0	0	0%	2	1	1	50%
	D1	11-13	0	0	0	0%	28	18	10	36%
	Platte	14-15	0	0	0	0%	97	72	25	26%
		16	0	0	0	0%	58	48	10	17%
		17	5	2	3	60%	76	54	22	29%

			Juveni		o Counsel b County	y Age Grou	ıp			
				Criminal (Court Cases			Juvenile Co	urt Cases	
District	County	Cohort	Total Cases	# Without Counsel	# With Counsel	% With Counsel	Total Cases	# Without Counsel	# With Counsel	% With Counsel
	Polk	14-15	0	0	0	0%	1	0	1	100%dD
	POIK	17	2	2	0	0%	1	1	0	0%
		10 and under	0	0	0	0%	1	0	1	100%
	Saunders	11-13	0	0	0	0%	2	0	2	100%
		14-15	0	0	0	0%	5	3	2	40%
eq		16	0	0	0	0%	5	2	3	60%
ltinu		17	1	0	1	100%	9	6	3	33%
D5 Continued		11-13	0	0	0	0%	4	2	2	50%
D5	Seward	14-15	1	1	0	0%	16	5	11	69%
	Seward	16	0	0	0	0%	17	10	7	41%
		17	1	0	1	100%	12	5	7	58%
		11-13	0	0	0	0%	8	2	6	75%
	Vouls	14-15	0	0	0	0%	18	8	10	56%
	York	16	0	0	0	0%	14	8	6	43%
		17	6	1	5	83%	17	7	10	59%

			Juven		s to Counse County	el by Gendo	er			
				Criminal (Court Cases			Juvenile Co	urt Cases	
District	County	Cohort	Total Cases	# Without Counsel	# With Counsel	% With Counsel	Total Cases	# Without Counsel	# With Counsel	% With Counsel
	Boone	Female	0	0	0	0%	2	2	0	0%
	Doone	Male	2	1	1	50%	10	7	3	30%
		Female	0	0	0	0%	5	2	3	60%
	Butler	Male	1	1	0	0%	11	7	4	36%
		Unknown	0	0	0	0%	2	1	1	50%
		Female	0	0	0	0%	20	4	16	80%
	Colfax	Male	8	3	5	63%	54	21	33	61%
		Unknown	0	0	0	0%	2	1	1	50%
		Female	2	2	0	0%	12	6	6	50%
	Hamilton	Male	1	1	0	0%	20	8	12	60%
		Unknown	2	1	1	50%	0	0	0	0%
	Merrick	Female	1	1	0	0%	4	1	3	75%
		Male	2	2	0	0%	16	7	9	56%
D5		Unknown	1	1	0	0%	18	6	12	67%
ДЗ	Nance	Female	1	0	1	100%	4	1	3	75%
	Nance	Male	2	1	1	50%	2	0	2	100%
		Female	1	1	0	0%	97	80	17	18%
	Platte	Male	4	1	3	75%	161	111	50	31%
		Unknown	0	0	0	0%	3	2	1	33%
	Polk	Female	2	2	0	0%	1	1	0	0%
	FUIK	Male	0	0	0	0%	1	0	1	100%
	Saunders	Female	0	0	0	0%	1	1	0	0%
	Saunders	Male	1	0	1	100%	21	10	11	52%
	Seward	Female	0	0	0	0%	17	8	9	53%
	sewaru	Male	2	1	1	50%	32	14	18	56%
		Female	0	0	0	0%	22	10	12	55%
	York	Male	4	1	3	75%	35	15	20	57%
		Unknown	2	0	2	100%	0	0	0	0%

			Juveni	les Access to	Counsel by I County	Race/Ethnici	ty			
				Criminal (Court Cases			Juvenile Co	urt Cases	
District	County	Cohort	Total	# Without	# With	% With	Total	# Without	# With	% With
			Cases	Counsel	Counsel	Counsel	Cases	Counsel	Counsel	Counsel
	Boone	White	2	1	1	50%	9	7	2	22%
		Unknown	0	0	0	0%	3	2	1	33%
		Hispanic	0	0	0	0%	1	1	0	0%
	Butler	White	1	1	0	0%	12	7	5	42%
		Unknown	0	0	0	0%	5	2	3	60%
		Hispanic	7	3	4	57%	56	17	39	70%
	Colfax	White	0	0	0	0%	18	8	10	56%
		Unknown	1	0	1	100%	2	1	1	50%
		Black	0	0	0	0%	2	1	1	50%
	** ·1.	Hispanic	1	1	0	0%	1	1	0	0%
	Hamilton	White	2	2	0	0%	25	11	14	56%
		Unknown	2	1	1	50%	4	1	3	75%
		Asian/P.I.	1	1	0	0%	0	0	0	0%
D5	3.6 . 1	Hispanic	1	1	0	0%	4	1	3	75%
	Merrick	White	1	1	0	0%	27	11	16	59%
		Unknown	1	1	0	0%	7	2	5	71%
) T	White	0	0	0	0%	5	1	4	80%
	Nance	Unknown	3	1	2	67%	1	0	1	100%
		Am. Indian	0	0	0	0%	3	0	3	100%
		Black	0	0	0	0%	2	1	1	50%
	Platte	Hispanic	2	1	1	50%	80	62	18	23%
		White	3	1	2	67%	150	110	40	27%
		Unknown	0	0	0	0%	26	20	6	23%
	Polk	White	2	2	0	0%	2	1	1	50%
		Black	0	0	0	0%	2	0	2	100%
	Saunders	White	0	0	0	0%	17	10	7	41%
	Saunders	Unknown	1	0	1	100%	3	1	2	67%

			Juveni	les Access to	Counsel by I County	Race/Ethnici	ty			
				Criminal (Court Cases			Juvenile Co	urt Cases	
District	County	Cohort	Total Cases	# Without Counsel	# With Counsel	% With Counsel	Total Cases	# Without Counsel	# With Counsel	% With Counsel
		Black	0	0	0	0%	1	1	0	0%
	Seward	Hispanic	0	0	0	0%	3	2	1	33%
		White	2	1	1	50%	42	19	23	55%
pəı		Unknown	0	0	0	0%	3	0	3	100%
Continued		Am. Indian	0	0	0	0%	2	0	2	100%
		Black	0	0	0	0%	6	1	5	83%
D5	W1-	Hispanic	0	0	0	0%	6	2	4	67%
	York	White	3	0	3	100%	30	17	13	43%
		Other	0	0	0	0%	2	2	0	0%
		Unknown	3	1	2	67%	11	3	8	73%

Part (a) Adjudication of Juvenile Petitions

Nebraska Revised Statute 24-1007 (a) Juveniles prosecuted in juvenile court under subdivision (1), (2), (3), or (4) of section 43-247, including the total number of filings and adjudications.

The Juvenile Petitions and Adjudications tables report the number of new juvenile cases and corresponding percent of adjudications by case type and demographic for cases filed in 2016. The data consists of both county court and separate juvenile court cases. Cases with multiple charges, pleas or findings are counted once per case. Supplemental petitions are not included in this data set. Cases filed in November or December of 2016 may not have reached the adjudication stage of proceedings.

		Nu	umber	of Juve	nile Ca	ses and Distr	-	lication	by Cas	ве Туре			
Dis-	Demo-	Tı	affic Offe	nse	St	atus Offer	ıse	M	isdemean	or		Felony	
trict	graphic	# Cases	# Admit	% Admit	# Cases	# Admit	% Admit	# Cases	# Admit	% Admit	# Cases	# Admit	% Admit
	11-13	0	0	0%	5	5	100%	14	10	71%	7	6	86%
	14-15	0	0	0%	8	8	100%	46	32	70%	12	9	75%
	16	0	0	0%	9	8	89%	58	38	66%	7	7	100%
	17	2	1	50%	3	3	100%	62	43	69%	10	6	60%
	Female	0	0	0%	12	11	92%	61	46	75%	7	5	71%
	Male	2	1	50%	13	13	100%	118	77	65%	28	22	79%
D6	Unknown	0	0	0%	0	0	0%	1	0	0%	1	1	100%
	Am. Indian	0	0	0%	0	0	0%	7	4	57%	3	3	100%
	Asian/P. I.	0	0	0%	1	1	100%	1	1	100%	0	0	0%
	Black	0	0	0%	0	0	0%	12	10	83%	0	0	0%
	Hispanic	1	0	0%	2	2	100%	25	14	56%	1	1	100%
	White	1	1	100%	8	8	100%	66	53	80%	11	10	91%
	Unknown	0	0	0%	14	13	93%	69	41	59%	21	14	67%
District Total 2 1 50% 25 24 96% 180 123 68% 36 28									28	78%			

			Juv	enile Cas	ses and A		ion by County	ase Type	and Age	Group				
ict		A 000	Tra	affic Offer	nse	Sta	itus Offei	nse	Mi	sdemear	nor		Felony	
District	County	Age Group	# Cases	# Admit	% Admit	# Cases	# Admit	% Admit	# Cases	# Admit	% Admit	# Cases	# Admit	% Admit
		14-15	0	0	0%	1	1	100%	0	0	0%	0	0	0%
	Burt	16	0	0	0%	0	0	0%	1	1	100%	0	0	0%
		17	0	0	0%	0	0	0%	1	1	100%	0	0	0%
		14-15	0	0	0%	1	1	100%	1	1	100%	0	0	0%
	Cedar	16	0	0	0%	0	0	0%	4	2	50%	0	0	0%
		17	0	0	0%	0	0	0%	8	8	100%	0	0	0%
		11-13	0	0	0%	0	0	0%	6	4	67%	2	2	100%
	Dakota	14-15	0	0	0%	1	1	100%	16	12	75%	1	1	100%
		16	0	0	0%	2	2	100%	16	11	69%	2	2	100%
		17	0	0	0%	0	0	0%	6	4	67%	1	0	0%
		11-13	0	0	0%	0	0	0%	1	1	100%	1	1	100%
D6	Divon	14-15	0	0	0%	0	0	0%	3	2	67%	0	0	0%
	Dixon	16	0	0	0%	0	0	0%	1	1	100%	0	0	0%
		17	1	0	0%	0	0	0%	6	2	33%	0	0	0%
		11-13	0	0	0%	5	5	100%	5	4	80%	4	3	75%
	Dodge	14-15	0	0	0%	5	5	100%	17	12	71%	7	5	71%
	Doage	16	0	0	0%	3	2	67%	25	18	72%	1	1	100%
		17	0	0	0%	3	3	100%	24	18	75%	6	4	67%
	Thurston	14-15	0	0	0%	0	0	0%	1	0	0%	0	0	0%
	Hurston	17	1	1	100%	0	0	0%	3	1	33%	0	0	0%
		11-13	0	0	0%	0	0	0%	2	1	50%	0	0	0%
	Washing-	14-15	0	0	0%	0	0	0%	8	5	63%	4	3	75%
	ton	16	0	0	0%	4	4	100%	11	5	45%	4	4	100%
	ton	17	0	0	0%	0	0	0%	14	9	64%	3	2	67%

			Juv	enile Ca	ses and		cation by ounty	v Case T	ype and	Gender				
ţţ			Tra	affic Offe	nse	Sta	tus Offer	nse	Mi	isdemear	or		Felony	
District	County	Gender	# Cases	# Admit	% Admit	# Cases	# Admit	% Admit	# Cases	# Admit	% Admit	# Cases	# Admit	% Admit
	Burt	Female	0	0	0%	1	1	100%	1	1	100%	0	0	0%
	Durt	Male	0	0	0%	0	0	0%	1	1	100%	0	0	0%
	Cedar	Female	0	0	0%	0	0	0%	4	4	100%	0	0	0%
	Cedar	Male	0	0	0%	1	1	100%	9	7	78%	0	0	0%
	Dakota	Female	0	0	0%	2	2	100%	18	12	67%	2	1	50%
		Male	0	0	0%	1	1	100%	26	19	73%	4	4	100%
	Dixon	Female	0	0	0%	0	0	0%	3	2	67%	0	0	0%
D6	Dixon	Male	1	0	0%	0	0	0%	8	4	50%	1	1	100%
	Dodgo	Female	0	0	0%	8	7	88%	25	22	88%	2	1	50%
	Dodge	Male	0	0	0%	8	8	100%	46	30	65%	16	12	75%
	Thurston	Female	0	0	0%	0	0	0%	2	0	0%	0	0	0%
	Inursion	Male	1	1	100%	0	0	0%	2	1	50%	0	0	0%
	T.7 1.	Female	0	0	0%	1	1	100%	8	5	63%	3	3	100%
	Washing-	Male	0	0	0%	3	3	100%	26	15	58%	7	5	71%
	ton	Unknown	0	0	0%	0	0	0%	1	0	0%	1	1	100%

	Juvenile Cases and Adjudication by Case Type and Race/Ethnicity County Traffic Offense Status Offense Misdemeanor Felony													
ict			Tra	affic Offe	nse	Sta	itus Offer	nse	M	isdemear	nor		Felony	
District	County	Race	# Cases	# Admit	% Admit									
	Burt	White	0	0	0%	1	1	100%	2	2	100%	0	0	0%
	Cedar	White	0	0	0%	1	1	100%	13	11	85%	0	0	0%
		Am. Indian	0	0	0%	0	0	0%	5	4	80%	3	3	100%
		Asian/P. I.	0	0	0%	1	1	100%	1	1	100%	0	0	0%
	Dakota	Black	0	0	0%	0	0	0%	8	7	88%	0	0	0%
	_	Hispanic	0	0	0%	1	1	100%	18	10	56%	1	1	100%
		White	0	0	0%	0	0	0%	11	9	82%	1	0	0%
		Unknown	0	0	0%	1	1	100%	1	0	0%	1	1	100%
	_	Hispanic	1	0	0%	0	0	0%	4	2	50%	0	0	0%
	Dixon	White	0	0	0%	0	0	0%	5	4	80%	0	0	0%
D6		Unknown	0	0	0%	0	0	0%	2	0	0%	1	1	100%
		Hispanic	0	0	0%	1	1	100%	2	2	100%	0	0	0%
	Dodge	White	0	0	0%	2	2	100%	13	11	85%	2	2	100%
		Unknown	0	0	0%	13	12	92%	56	39	70%	16	11	69%
		Am. Indian	0	0	0%	0	0	0%	2	0	0%	0	0	0%
	Thurston	Hispanic	0	0	0%	0	0	0%	1	0	0%	0	0	0%
		White	1	1	100%	0	0	0%	0	0	0%	0	0	0%
		Unknown	0	0	0%	0	0	0%	1	1	100%	0	0	0%
	TAT 1:	Black	0	0	0%	0	0	0%	4	3	75%	0	0	0%
	Washing-	White	0	0	0%	4	4	100%	22	16	73%	8	8	100%
	ton	Unknown	0	0	0%	0	0	0%	9	1	11%	3	1	33%

Part (b) Juveniles Prosecuted in Adult Criminal Court - Case Type

Nebraska Revised Statute 24-1007 (b) Juveniles prosecuted in adult criminal court for felonies, misdemeanors, and traffic offenses. The information shall include juveniles sentenced to terms in adult jails and prisons and juveniles placed on adult probation.

Juveniles Prosecuted in Adult Criminal Court tables consist of criminal and traffic cases in county court and criminal cases in district court that reached the point of sentencing in 2016. Cases with multiple charges are counted once per case and reported as the most severe offense. Cases for juveniles ages 13 and below must be filed and stay in juvenile court; however, judges have the authority to allow these cases in criminal court. Therefore, only juveniles ages 14 through 17 at the time of the offense appear in adult criminal court data, with rare exceptions.

		Juven	iles Pros	secuted in Adu by Case Type District		inal Court						
			A	all Cases	Ti	raffic	Misde	emeanor	F	elony		
District	Demographic	Cohort	#	% of Total*	#	% of Cohort	#	% of Cohort	#	% of Cohort		
		14-15	2	12%	0	0%	0	0%	2	50%		
	Age Group	16	2	12%	0	0%	2	15%	0	0%		
		17	13	76%	0	0%	11	85%	2	50%		
		Female	7	54%	0	0%	7	64%	0	0%		
D(Gender	Male	6	46%	0	0%	4	36%	2	100%		
D6		Unknown	4		0		2		2			
		Am. Indian	3	27%	0	0%	3	30%	0	0%		
	D /E41 : -: 4	Hispanic	4	36%	0	0%	4	40%	0	0%		
	Race/Ethnicity	White	4	36%	0	0%	3	30%	1	100%		
		Unknown	6		0		3		3	100%		
Dis	District Total 17 100% 0 100% 13 100% 4 #REF!											

^{*}Percent of total cases is calculated using the valid percent (cases with unknown gender or unknown race/ethnicity are not included).

Jı	ıveniles Prosecı	ıted in Adul	t Criminal County	ourt by Case	Type and Age	Group
rict			All Cases	Traffic	Misdemeanor	Felony
District	County	Cohort	# Cases	# Cases	# Cases	# Cases
	Burt	14-15	1	0	0	1
	Cedar	16	1	0	1	0
D6	Dakota	16	1	0	1	0
		17	13	0	11	2
	Dixon	14-15	1	0	0	1

	Juveniles P	rosecuted in A	dult Criminal C County	Court by Case T	ype and Gender	
rict			All Cases	Traffic	Misdemeanor	Felony
District	County	Cohort	# Cases	# Cases	# Cases	# Cases
	Burt	Male	1	0	0	1
	Cedar	Female	1	0	1	0
DC		Female	6	0	6	0
D6	Dakota	Male	4	0	4	0
		Unknown	4	0	2	2
	Dixon	Male	1	0	0	1

	Juveniles Prosecuted in Adult Criminal Court by Case Type and Race/Ethnicity County										
rict	County Cohort # Cases										
Dist	County	Cohort	# Cases	# Cases # C		# Cases					
	Burt	White	1	0	0	1					
	Cedar	Unknown	1	0	1	0					
		Indian	3	0	3	0					
D6	Dakota	Hispanic	4	0	4	0					
	Дакота	White	3	0	3	0					
		Unknown	4	0	2	2					
	Dixon	Unknown	1	0	0	1					

Part (b) Juveniles Prosecuted in Adult Criminal Court - Sentence

Nebraska Revised Statute 24-1007 (b) Juveniles prosecuted in adult criminal court for felonies, misdemeanors, and traffic offenses. The information shall include juveniles sentenced to terms in adult jails and prisons and juveniles placed on adult probation.

Juveniles Prosecuted in Adult Criminal Court tables include criminal and traffic cases in county court and criminal cases in district court that reached the point of sentencing in 2016. If multiple sentencing types occur within a case (ex. probation/jail), all sentencing types are included.

	Juveniles Prosecuted in Adult Criminal Court by Sentence District											
			Α	all Cases	Probation		Jail		Prison			
District	District Demographic		#	% of Total*	#	% of Cohort	#	% of Cohort	#	% of Cohort		
		14-15	1	6%	1	100%	0	0%	0	0%		
	Age Group		1	6%	1	100%	0	0%	0	0%		
		17	16	89%	8	50%	7	44%	1	6%		
		Female	7	54%	2	29%	5	71%	0	0%		
D6	Gender	Male	6	46%	4	67%	2	33%	0	0%		
D6		Unknown	5		2	40%	3	60%	0	0%		
		Am. Indian	3	27%	0	0%	3	100%	0	0%		
	D /D/1 : :		4	36%	1	25%	3	75%	0	0%		
	Race/Ethnicity	White	4	36%	3	75%	1	25%	0	0%		
		Unknown	7		4	57%	3	43%	0	0%		
Dis	strict Total		18	100%	8	56%	10	39%	0	6%		

^{*}Percent of total cases is calculated using the valid percent within demographic (cases with unknown gender or unknown race/ethnicity are not included).

Juveniles Prosecuted in Adult Criminal Court by Sentence and Age Group County											
District	Pittist County All Cases Probation Jail Prison										
District	District County Cohort # Cases # Cases # Cases # C										
	Burt	14-15	1	1	0	0					
	Cedar	16	1	0	1	0					
D6	D 1 .	16	1	0	1	0					
	Dakota	17	14	6	8	0					
	Dixon	14-15	1	1	0	0					

	Juveniles Prosecuted in Adult Criminal Court by Sentence and Gender County											
District	Country	Cohort	All Cases	Probation	Jail	Prison						
District	County	Conort	# Cases	# Cases	# Cases	# Cases						
	Burt	Male	1	1	0	0						
	Cedar	Female	1	0	1	0						
DC		Female	6	2	4	0						
D6	Dakota	Male	4	2	2	0						
		Unknown	5	2	3	0						
	Dixon	Male	1	1	0	0						

Juveniles Prosecuted in Adult Criminal Court by Sentence and Race/Ethnicity County											
District County Cohort All Cases Probation Jail Prison											
District	County	Collort	# Cases	# Cases	# Cases	# Cases					
	Burt	White	1	1	0	0					
	Cedar	Unknown	1	0	1	0					
		Am. Indian	3	0	3	0					
D6	Dakota	Hispanic	4	1	3	0					
	Ракота	White	3	2	1	0					
		Unknown	5	3	2	0					
	Dixon	Unknown	1	1	0	0					

Part (c) Motions to Transfer Courts and Transfers

Nebraska Revised Statute 24-1007 (c) The number of motions to transfer and the number of cases transferred to adult court from juvenile court and from adult criminal court to juvenile court.

The data for Motions to Transfer Cases and Cases Transferred consists of county court and district court adult criminal cases and county court and separate juvenile court juvenile cases within the same county. Motions to transfer cases and cases transferred that were entered in 2016 were included in the file. Cases may have been filed previously and transferred in 2016. There can be multiple motions to transfer a case and all are reported; transfers occur once per case.

	Motions to Transfer Courts and Transfers District												
5				Juvenile Adult	Court to Court				Court to e Court				
District	Demographic	Cohort	Motion to	Transfer	Trans	ferred	Motion to	Transfer	Trans	ferred			
			#	%	#	%	#	%	#	%			
		14-15	0	0%	0	0%	1	100%	1	8%			
	Age Group	16	1	100%	0	0%	0	0%	2	17%			
		17	0	0%	0	0%	0	0%	9	75%			
D6	Gender	Female	0	0%	0	0%	0	0%	3	25%			
100	Gender	Male	1	100%	0	0%	1	100%	9	75%			
	Н		1	100%	0	0%	0	0%	1	11%			
	Race/Ethnicity	White	0	0%	0	0%	0	0%	8	89%			
		Unknown	0	0%	0	0%	1	0%	3	0%			
Dis	District Total 1 100% 0 100% 1 100% 12 100%									100%			

	Motions to Transfer Courts and Transfers by Age Group County											
			Juvenile Court	to Adult Court	Adult Court to	Juvenile Court						
District County		Cohort	Motion to Transfer	Transferred	Motion to Transfer	Transferred						
	Cedar	16	0	0	0	1						
		17	0	0	0	7						
	Dakota	16	1	0	0	0						
D6	Dixon	17	0	0	0	2						
	D. J	14-15	0	0	0	1						
	Dodge	16	0	0	0	1						
	Washington	14-15	0	0	1	0						

Motions to Transfer Courts and Transfers by Gender County											
			Juvenile Court	to Adult Court	Adult Court to	Juvenile Court					
District	County	Cohort	Motion to Transfer	Transferred	Motion to Transfer	Transferred					
	Cedar	Female	0	0	0	2					
	Cedai	Male	0	0	0	6					
	Dakota	Male	1	0	0	0					
D6	Dixon	Male	0	0	0	2					
	D. J.,	Female	0	0	0	1					
	Dodge	Male	0	0	0	1					
	Washington	Male	0	0	1	0					

	Motions to Transfer Courts and Transfers by Race/Ethnicity County										
			Juvenile Court	to Adult Court	Adult Court to	Juvenile Court					
District	County	Cohort	Motion to Transfer	Transferred	Motion to Transfer	Transferred					
	Cedar	White	0	0	0	6					
	Cedai	Unknown	0	0	0	2					
	Dakota	Hispanic	1	0	0	0					
D6	D.	Hispanic	0	0	0	1					
	Dixon	Unknown	0	0	0	1					
	Dodge	White	0	0	0	2					
	Washington Unknown		0	0	1	0					

Part (d) Probation - Cases

Nebraska Revised Statute 24-1007 (d) Juveniles placed on juvenile probation, the number of juveniles on probation in out-of-home care, the number of juveniles completing probation, the number of motions to revoke probation and probation revocations, and the average length of time on probation.

Juvenile Probation Activity - <u>Cases</u> tables consist of juvenile probation cases in county court and separate juvenile court that had the following activities during the year: placed on probation, out-of-home placement, motions to revoke, probation revoked, or satisfactory release. Probation cases may have multiple motions to revoke probation and multiple probation revocations. Cases may have been ordered to probation in previous years. All probation types are included.

	Juvenile Probation Activity - Cases District											
Dis-	Demo-	Cohort	Placed on Probation		Out-of-home Placement		Motions to Revoke		Probation Revoked		Satisfactory Release	
trict	graphic	Colloit	# of Cases	% of Total*	# of Cases	% of Total*	# of Cases	% of Total*	# of Cases	% of Total*	# of Cases	% of Total*
		10 & under	1	0%	0	0%	2	1%	0	0%	2	1%
		11-13	36	14%	8	13%	18	10%	2	10%	22	14%
	Age Group	14-15	90	35%	30	50%	83	47%	6	29%	58	36%
	Group	16	74	29%	13	22%	45	25%	4	19%	47	30%
		17	58	22%	9	15%	29	16%	9	43%	30	19%
		F	79	31%	14	23%	36	21%	1	5%	48	31%
	Gender	M	179	69%	46	77%	137	79%	19	95%	105	69%
D6		Unknown	1		0		4		1		6	
		Am. Indian	0	0%	0	0%	12	10%	0	0%	0	0%
		Asian/P. I.	0	0%	0	0%	3	3%	0	0%	0	0%
	Race/	Black	12	8%	1	3%	3	3%	0	0%	5	5%
	Ethnic- ity	Hispanic	29	20%	10	29%	28	24%	2	29%	30	29%
	127	White	106	72%	24	69%	71	61%	5	71%	68	66%
		Unknown	97		22		60		14		48	
	Dist	rict Total	244	100%	57	100%	177	100%	21	100%	151	100%

^{*}Percent of total cases is calculated using the valid percent (cases with unknown gender or unknown race/ethnicity are not included).

	Juvenile Probation Activity - Cases by Age Group County											
District	County	Age Group	Placed on Probation	Out-of-home Placement	Motions to Revoke	Probation Revoked	Satisfactory Release					
		11-13	0	0	0	0	1					
	Burt	14-15	2	0	1	0	1					
	Duit	16	2	1	1	0	0					
		17	1	1	0	0	0					
		11-13	1	1	1	0	1					
	Cedar	14-15	3	1	3	0	1					
	Cedar	16	1	0	0	0	1					
		17	4	0	1	0	2					
		11-13	9	2	7	0	6					
	Dakota	14-15	27	10	33	2	29					
		16	22	5	14	0	11					
		17	5	1	0	0	2					
	Dixon	11-13	2	0	0	0	0					
D6		14-15	2	0	3	0	0					
		16	2	0	0	0	1					
		17	2	0	3	0	3					
		10 & under	0	0	0	0	1					
		11-13	21	4	8	2	13					
	Dodge	14-15	45	19	31	1	24					
		16	32	6	20	4	27					
		17	34	5	22	9	16					
	Thurston	10 & under	0	0	1	0	1					
		10 & under	1	0	1	0	0					
		11-13	3	1	2	0	1					
	Washington	14-15	11	0	12	3	3					
		16	15	1	10	0	7					
		17	12	2	3	0	7					

	Juvenile Probation Activity - Cases by Gender County											
District	County	Gender	Placed on Probation	Out-of-home Placement	Motions to Revoke	Probation Revoked	Satisfactory Release					
	Doomt	Female	2	1	0	0	0					
	Burt	Male	3	1	2	0	2					
	Cedar	Female	4	1	3	0	2					
	Cedar	Male	5	1	2	0	3					
	Dakota	Female	21	5	14	0	15					
		Male	42	13	38	1	31					
		Unknown	0	0	2	1	2					
D6	Dixon	Female	2	0	0	0	0					
	Dixon	Male	6	0	6	0	4					
	Dodgo	Female	39	5	16	1	28					
	Dodge	Male	93	29	65	15	53					
	Thurston	Male	0	0	1	0	1					
		Female	11	2	3	0	3					
	Washington	Male	30	2	23	3	11					
		Unknown	1	0	2	0	4					

	Juvenile Probation Activity - Cases by Race/Ethnicity County											
District	County	Race/Ethnicity	Placed on Probation	Out-of-home Placement	Motions to Revoke	Probation Revoked	Satisfactory Release					
		Am. Indian	0	0	1	0	0					
	Burt	White	4	1	0	0	2					
		Unknown	1	1	1	0	0					
	Cedar	White	9	2	5	0	4					
	Cedar	Unknown	0	0	0	0	1					
		Am. Indian	13	2	10	0	6					
		Asian/P. I.	2	1	3	0	1					
	Dalrota	Black	8	1	0	0	4					
	Dakota	Hispanic	23	9	26	1	21					
		White	15	4	12	0	14					
D6		Unknown	2	1	3	1	2					
100		Hispanic	1	0	1	0	0					
	Dixon	White	6	0	5	0	4					
		Unknown	1	0	0	0	0					
		Black	0	0	0	0	1					
	Dodge	Hispanic	5	1	1	1	9					
	Douge	White	35	13	33	5	30					
		Unknown	92	20	47	10	41					
	Thurston	Am. Indian	0	0	1	0	1					
		Black	4	0	3	0	0					
	Washington	White	37	4	16	0	14					
		Unknown	1	0	9	3	4					

Part (d) Probation - Youth

Nebraska Revised Statute 24-1007 (d) Juveniles placed on juvenile probation, the number of juveniles on probation in out-of-home care, the number of juveniles completing probation, the number of motions to revoke probation and probation revocations, and the average length of time on probation.

The Juvenile Probation Activity - <u>Youth</u> data is provided from the Administrative Office of Probation's case management system, Nebraska Probation Application for Community Safety (NPACS). The table reports the number and percent of youth with various activity during the year. Youth are counted once in each category, regardless of the number of out-of-home placements, motions to revoke, or cases they may have in the court system. Age groups report age at the time of arrest, with the exception of the average length of probation, which reports age at the time of exit from probation.

Juvenile Probation Activity - Youth District														
District	Demo-	Cohort	Place Proba		Out-of Places	f-home ment ²	Motio Revo		Prob Revo		Satisfa Rele	actory ase ⁵		e Length bation*
Dist	graphic	Colloit	# of Youth	% of Total	# of Youth	% of Total	# of Youth	% of Total	# of Youth	% of Total	# of Youth	% of Total	# of Youth	Months
		11-13	19	11%	12	12%	4	5%	0	0%	14	9%	14	8.0
	14-15		48	28%	19	20%	13	15%	0	0%	16	10%	17	9.7
	Age Group	16	45	27%	24	25%	27	32%	2	20%	28	18%	30	14.1
		17	46	27%	32	33%	26	31%	2	20%	39	25%	47	13.1
		18	11	7%	10	10%	15	18%	6	60%	57	37%	106	16.5
	Gender	Female	63	37%	28	29%	23	27%	4	40%	49	32%	59	13.3
	Gender	Male	106	63%	69	71%	62	73%	6	60%	105	68%	155	14.7
		Am. Indian	16	9%	11	11%	11	13%	1	10%	11	7%	14	12.4
D6		Asian/P.I.	1	1%	1	1%	1	1%	0	0%	1	1%	1	6.0
	Race	Black	17	10%	6	6%	6	7%	0	0%	6	4%	7	7.1
		White	123	73%	62	64%	49	58%	6	60%	103	67%	137	13.8
		Other	12	7%	17	18%	18	21%	3	30%	33	21%	55	17.2
	Ethnisite	Hispanic Origin	26	15%	23	24%	23	27%	4	40%	42	27%	68	17.2
	Ethnicity	Non- Hispanic	143	85%	74	76%	62	73%	6	60%	112	73%	146	13.0
	Distric	t Total	169	100%	97	100%	85	100%	10	100%	154	100%	214	14.3

^{*}The Juvenile Court's jurisdicition terminates at the age of majority. The age group for 18 year olds average length of probation includes 18 and 19 year olds.

¹ Age at which the probation term began. ² Age at the first admission to out-of-home placement.

³ Age as of the file date for motion to revoke. ⁴ Age as of the disposition date for motion to revoke.

⁵ Age as of the disposition date for discharge from probation.

^{*}The Juvenile Court's jurisdicition terminates at the age of majority. The age group for 18 year olds average length of probation includes 18 and 19 year olds

Youth Level of Service/Case Management Inventory (YLS/CMI) is an assessment tool used to determine the level of risk and appropriate placement for youth on probation. The following table shows the classification results of youth upon entry and exit from probation.

Classification based on Youth Level of Service/ Case Management Inventory Level											
District	Risk Category	Initial Cla	ssification	Final Clas	ssification						
District	Tuok Gutegory	#	%	#	%						
	Juvenile Community-Based Resource (Low, Moderate Low Risk)	112	66%	130	61%						
D6	Juvenile Community-Based Intervention (High, Moderate High Risk)	48	28%	77	36%						
100	No Assessment	9	5%	7	3%						
	Total Youth	169	100%	214	100%						

^{*}No YLS/CMI assessment completed prior to termination of probation due to a brief probation term or successful completion of pre-adjudicated services.

As a part of the Interstate Compact on the Placement of Children (ICPC), Nebraska monitors youth from out of state. These are notated in county tables as "out of state."

	Juvenile Probation Activity - Youth by Age Group County												
Dis- trict	County	Cohort	Placed on Probation ¹	Out-of- home Placement ²	Motions to Revoke ³	Probation Revoked ⁴	Satisfactory Release ⁵	Average I Proba					
			# of Youth	# of Youth	# of Youth	# of Youth	# of Youth	# of Youth	Months				
		14-15	0	0	0	0	1	1	5.0				
		16	2	1	2	1	0	0	0.0				
	Burt	17	1	2	0	0	1	2	13.0				
		18	1	1	0	0	1	2	12.5				
		19	0	0	0	0	1	0	0.0				
		11-13	1	1	1	0	1	1	10.0				
		14-15	2	0	1	0	0	0	0.0				
	Cedar	16	0	1	1	0	0	0	0.0				
D6	Cedar	17	3	0	0	0	1	1	9.0				
		18	0	0	0	0	0	3	20.7				
		19	0	0	0	0	3	0	0.0				
		11-13	5	1	0	0	2	2	3.5				
		14-15	10	4	3	0	7	8	10.1				
	Dakota	16	18	9	13	1	14	14	14.2				
	Ракота	17	8	10	15	1	10	12	13.7				
		18	0	2	0	0	11	27	24.3				
		19	0	0	0	0	4	0	0.0				

¹ Age at which the probation term began. ² Age at the first admission to out-of-home placement.

³ Age as of the file date for motion to revoke. ⁴ Age as of the disposition date for motion to revoke.

⁵ Age as of the disposition date for discharge from probation.

^{*}The Juvenile Court's jurisdicition terminates at the age of majority. The age group for 18 year olds average length of probation includes 18 and 19 year olds.

	Juvenile Probation Activity - Youth by Age Group										
				Cou	nty						
Dis- trict	County	Cohort	Placed on Probation ¹	Out-of- home Placement ²	Motions to Revoke ³	Probation Revoked ⁴	Satisfactory Release ⁵				
			# of Youth	# of Youth	# of Youth	Probation Revoked4 Satisfactory Release5 Average Length Probation* # of Youth # of Youth # of Youth Mon Oo	Months				
		11-13	0	1	0	0	0	0	0.0		
		14-15	4	0	0	0	0	0	0.0		
		16	1	1	0	0	0	1	22.0		
	Dixon	17	0	1	1	1	0	1	19.0		
		18	0	0	0	0	0	4	23.8		
		19	0	0	0	0	3	0	0.0		
		21	0	0	0	0	1	0	0.0		
		11-13	11	6	1	0	10	10	8.2		
		14-15	23	12	6	0	6	6	10.2		
	Dodge	16	19	11	6	0	11	12	13.3		
D6		17	19	16	6	0	24	28	13.4		
Cont.		18	9	5	11	5	23	55	12.9		
	Out of State	16	0	0	0	0	1	1	17.0		
	Out of State	17	1	0	0	0	1	1	4.0		
	Thurston	11-13	0	0	1	0	1	1	13.0		
	Titutstoii	16	0	0	0	0	1	1	15.0		
		11-13	2	3	1	0	0	0	0.0		
		14-15	9	3	3	0	2	2	9.0		
	Washington	16	5	1	5	0	1	1	10.0		
	vvasiiiigtoii	17	14	3	4	0	2	2	10.5		
		18	1	2	4	1	8	15	12.9		
		19	0	0	0	0	2	0	0.0		

¹ Age at which the probation term began. ² Age at the first admission to out-of-home placement.

³ Age as of the file date for motion to revoke. ⁴ Age as of the disposition date for motion to revoke.

⁵ Age as of the disposition date for discharge from probation.

^{*}The Juvenile Court's jurisdicition terminates at the age of majority. The age group for 18 year olds average length of probation includes 18 and 19 year olds.

	Juvenile Probation Activity - Youth by Gender County												
District	County	Cohort	Placed on Probation	Out-of- home Placement	Motions to Revoke	Probation Revoked	Satisfacto- ry Release	Average I Proba	•				
			# of Youth	# of Youth	# of Youth	# of Youth	# of Youth	# of Youth	Months				
	Burt	Female	2	1	0	0	1	1	16.0				
	burt	Male	2	3	2	1	3	4	10.0				
	Cedar	Female	3	1	2	0	2	2	25.5				
		Male	3	1	1	0	3	3	10.0				
	Dakota	Female	16	8	8	0	14	18	16.3				
		Male	25	18	23	2	34	45	18.1				
D6	Dixon	Female	2	1	0	0	0	0	0.0				
D6	Dixon	Male	3	2	1	1	4	6	22.7				
	Dodgo	Female	32	12	9	3	29	34	11.4				
	Dodge	Male	49	38	21	2	45	77	13.1				
	Out of State	Male	1	0	0	0	2	2	10.5				
	Thurston	Male	0	0	1	0	2	2	14.0				
	VATa ala imata m	Female	8	5	4	1	3	4	8.8				
	Washington	Male	23	7	13	0	12	16	12.9				

	Juvenile Probation Activity - Youth by Race County												
District	County	Cohort	Placed on Probation	Out-of- home Placement	Motions to Revoke	Probation Revoked	Satisfacto- ry Release	Average l Proba	Length of ation*				
			# of Youth	# of Youth	# of Youth	# of Youth	# of Youth	# of Youth	Months				
		Am. Indian	0	1	1	1	0	1	16.0				
	Burt	Black	1	1	1	0	0	0	0.0				
		White	3	2	0	0	4	4	10.0				
	Cedar	White	6	2	3	0	4	4	17.8				
	Cedai	Other	0	0	0	0	1	1	10.0				
	Dakota	Am. Indian	14	9	9	0	9	11	11.8				
		Asian/P.I.	1	1	1	0	1	1	6.0				
		Black	7	1	0	0	3	3	6.3				
		White	14	5	8	0	18	19	17.9				
		Other	5	10	13	2	17	29	21.1				
D6		Black	1	0	0	0	0	0	0.0				
	Dixon	White	4	3	1	1	4	5	22.8				
		Other	0	0	0	0	0	1	22.0				
		Am. Indian	2	1	0	0	0	0	0.0				
	Dodgo	Black	5	3	2	0	3	3	8.7				
	Dodge	White	67	39	23	4	56	84	12.7				
		Other	7	7	5	1	15	24	12.5				
	Out of State	White	1	0	0	0	2	2	10.5				
	Thurston	Am. Indian	0	0	1	0	2	2	14.0				
	TAZa ala i	Black	3	1	3	0	0	1	5.0				
	Washington	White	28	11	14	1	15	19	12.5				

	Juvenile Probation Activity - Youth by Ethnicity County												
District	County	Cohort	Placed on Probation	Out-of- home Placement	Motions to Revoke	Probation Revoked	Satisfactory Release	Average L Probat					
			# of Youth	# of Youth	# of Youth	# of Youth	# of Youth	# of Youth	Months				
	Burt	Non-Hispanic	4	4	2	1	4	5	11.20				
	Cedar	Non-Hispanic	6	2	3	0	5	5	16.20				
	Dakota	Hispanic Origin	10	11	14	1	20	33	20.61				
		Non-Hispanic	31	15	17	1	28	30	14.23				
	D.	Hispanic Origin	1	0	0	0	0	0	0				
D6	Dixon	Non-Hispanic	4	3	1	1	4	6	22.67				
100	Dodgo	Hispanic Origin	15	12	9	3	20	33	13.76				
	Dodge	Non-Hispanic	66	38	21	2	54	78	12.01				
	Out of State	Non-Hispanic	1	0	0	0	2	2	10.50				
	Thurston	Non-Hispanic	0	0	1	0	2	2	14.00				
	VATa ala imarta m	Hispanic Origin	0	0	0	0	2	2	16.50				
	Washington	Non-Hispanic	31	12	17	1	13	18	11.61				

Part (e) Juveniles Access to Counsel

Nebraska Revised Statute 24-1007 (e) juveniles with and without access to counsel in juvenile and adult court, both appointed and retained.

The Juveniles Access to Counsel table displays the percent of juveniles represented by an attorney in criminal cases from county court and district court and juvenile cases from county court and separate juvenile court. Data includes new cases filed and cases transfered from one county to another during calendar year 2016. Cases filed in 2016 may not have reached the sentencing/adjudication stage of proceedings.

	Juveniles Access to Counsel District												
				Criminal C	Court Cases		Juvenile Court Cases						
District	Demo- graphic	Cohort	Total Criminal Court Cases	# Without Counsel	# With Counsel	% With Counsel	Total Juvenile Court Cases	# Without Counsel	# With Counsel	% With Counsel			
		11-13	0	0	0	0%	28	14	14	50%			
	Aga Craun	14-15	9	7	2	22%	77	32	45	58%			
	Age Group	16	43	34	9	21%	87	45	42	48%			
		17	78	56	22	28%	81	39	42	52%			
	Gender	Female	43	31	12	28%	88	60	28	32%			
		Male	80	63	17	21%	180	69	111	62%			
D6		Unknown	7	3	4	57%	5	1	4	80%			
D6		Am. Indian	12	9	3	25%	11	5	6	55%			
		Asian/P.I.	1	1	0	0%	2	0	2	100%			
	n (n.1	Black	1	1	0	0%	15	4	11	73%			
	Race/Eth- nicity	Hispanic	27	18	9	33%	31	18	13	42%			
	Incity	White	61	51	10	16%	96	42	54	56%			
		Other	0	0	0	0%	1	1	0	0%			
		Unknown	28	17	11	39%	117	60	57	49%			
Disti	rict Total		130	97	33	25%	273	130	143	52%			

			Juven		o Counsel b	y Age Grou	ıp			
					County					
D			_		Court Cases		_	Juvenile Co	I	_
District	County	Cohort	Total Cases	# Without Counsel	# With Counsel	% With Counsel	Total Cases	# Without Counsel	# With Counsel	% With Counsel
		14-15	0	0	0	0%	1	1	0	0%
	Burt	16	1	1	0	0%	2	2	0	0%
		17	3	3	0	0%	1	1	0	0%
		11-13	0	0	0	0%	1	1	0	0%
	C - 1	14-15	0	0	0	0%	3	1	2	67%
	Cedar	16	1	1	0	0%	4	2	2	50%
		17	11	9	2	18%	8	7	1	13%
		11-13	0	0	0	0%	9	2	7	78%
	Dakota	14-15	3	2	1	33%	20	9	11	55%
		16	19	13	6	32%	25	13	12	48%
		17	41	22	19	46%	7	5	2	29%
	Dixon	11-13	0	0	0	0%	2	1	1	50%
D6		14-15	1	0	1	100%	3	2	1	33%
Д6	Dixon	16	2	2	0	0%	1	0	1	100%
		17	4	4	0	0%	7	2	5	71%
		11-13	0	0	0	0%	14	10	4	29%
	D - 1	14-15	1	1	0	0%	33	14	19	58%
	Dodge	16	9	8	1	11%	33	22	11	33%
		17	7	6	1	14%	36	20	16	44%
		14-15	0	0	0	0%	1	1	0	0%
	Thurston	16	2	2	0	0%	0	0	0	0%
		17	0	0	0	0%	4	0	4	100%
		11-13	0	0	0	0%	2	0	2	100%
	Washing-	14-15	4	4	0	0%	16	4	12	75%
	ton	16	9	7	2	22%	22	6	16	73%
		17	12	12	0	0%	18	4	14	78%

	Juveniles Access to Counsel by Gender County											
				Criminal (Court Cases		Juvenile Court Cases					
District	County	Cohort	Total Cases	# Without Counsel	# With Counsel	% With Counsel	Total Cases	# Without Counsel	# With Counsel	% With Counsel		
	D (Female	2	2	0	0%	2	2	0	0%		
	Burt	Male	2	2	0	0%	2	2	0	0%		
	C. 1	Female	3	3	0	0%	5	5	0	0%		
	Cedar	Male	9	7	2	22%	11	6	5	45%		
	Dakota	Female	27	15	12	44%	26	14	12	46%		
		Male	32	21	11	34%	35	15	20	57%		
		Unknown	4	1	3	75%	0	0	0	0%		
	D:	Female	1	1	0	0%	3	1	2	67%		
D6	Dixon	Male	6	5	1	17%	10	4	6	60%		
		Female	4	4	0	0%	38	31	7	18%		
	Dodge	Male	11	10	1	9%	78	35	43	55%		
		Unknown	2	1	1	50%	0	0	0	0%		
	Thurston	Female	1	1	0	0%	2	1	1	50%		
	Inurston	Male	1	1	0	0%	3	0	3	100%		
		Female	5	5	0	0%	12	6	6	50%		
	Washington	Male	19	17	2	11%	41	7	34	83%		
		Unknown	1	1	0	0%	5	1	4	80%		

			Juveni		Counsel by I County	Race/Ethnici	ty			
				Criminal (Court Cases			Juvenile Co	urt Cases	
District	County	Cohort	Total Cases	# Without Counsel	# With Counsel	% With Counsel	Total Cases	# Without Counsel	# With Counsel	% With Counsel
		Am. Indian	2	2	0	0%	0	0	0	0%
	Burt	White	2	2	0	0%	3	3	0	0%
		Other	0	0	0	0%	1	1	0	0%
	C 1	White	8	7	1	13%	16	11	5	31%
	Cedar	Unknown	4	3	1	25%	0	0	0	0%
		Am. Indian	9	6	3	33%	9	4	5	56%
		Asian/P.I.	1	1	0	0%	2	0	2	100%
	D 1 4	Black	1	1	0	0%	11	3	8	73%
	Dakota	Hispanic	24	16	8	33%	22	15	7	32%
		White	17	8	9	53%	14	6	8	57%
		Unknown	11	5	6	55%	3	1	2	67%
D(Hispanic	1	1	0	0%	5	2	3	60%
D6	Dixon	White	2	2	0	0%	5	2	3	60%
		Unknown	4	3	1	25%	3	1	2	67%
		Hispanic	2	1	1	50%	3	1	2	67%
	Dodge	White	14	14	0	0%	20	14	6	30%
		Unknown	1	0	1	100%	93	51	42	45%
		Am. Indian	1	1	0	0%	2	1	1	50%
	771 4	Hispanic	0	0	0	0%	1	0	1	100%
	Thurston	White	1	1	0	0%	1	0	1	100%
		Unknown	0	0	0	0%	1	0	1	100%
		Black	0	0	0	0%	4	1	3	75%
	Washington	White	17	17	0	0%	37	6	31	84%
	viasimigton	Unknown	8	6	2	25%	17	7	10	59%

Part (a) Adjudication of Juvenile Petitions

Nebraska Revised Statute 24-1007 (a) Juveniles prosecuted in juvenile court under subdivision (1), (2), (3), or (4) of section 43-247, including the total number of filings and adjudications.

The Juvenile Petitions and Adjudications tables report the number of new juvenile cases and corresponding percent of adjudications by case type and demographic for cases filed in 2016. The data consists of both county court and separate juvenile court cases. Cases with multiple charges, pleas or findings are counted once per case. Supplemental petitions are not included in this data set. Cases filed in November or December of 2016 may not have reached the adjudication stage of proceedings.

	Number of Juvenile Cases and Adjudication by Case Type District													
Dis-	Demo-	Tr	Traffic Offense			Status Offense			Misdemeanor			Felony		
trict	graphic	# Cases	# Admit	% Admit	# Cases	# Admit	% Admit	# Cases	# Admit	% Admit	# Cases	# Admit	% Admit	
	10 and under	0	0	0%	0	0	0%	2	2	100%	0	0	0%	
	11-13	0	0	0%	5	3	60%	18	15	83%	0	0	0%	
	14-15	2	2	100%	7	6	86%	86	71	83%	13	11	85%	
	16	0	0	0%	4	4	100%	68	53	78%	5	5	100%	
	17	0	0	0%	5	4	80%	26	22	85%	5	4	80%	
	Female	1	1	100%	10	7	70%	54	43	80%	6	4	67%	
D7	Male	1	1	100%	11	10	91%	143	117	82%	17	16	94%	
	Unknown	0	0	0%	0	0	0%	3	3	100%	0	0	0%	
	Am. Indian	0	0	0%	2	2	100%	7	7	100%	0	0	0%	
	Black	0	0	0%	0	0	0%	7	5	71%	2	2	100%	
	Hispanic	0	0	0%	1	1	100%	27	24	89%	3	3	100%	
	White	2	2	100%	12	11	92%	114	105	92%	14	13	93%	
	Other	0	0	0%	0	0	0%	1	1	100%	0	0	0%	
	Unknown	0	0	0%	6	3	50%	44	21	48%	4	2	50%	
Dis	trict Total	2	2	100%	21	17	81%	200	163	82%	23	20	87%	

	Juvenile Cases and Adjudication by Case Type and Age Group County													
ţţ		Δ	Tra	affic Offe	nse	Sta	itus Offei	nse	M	isdemear	nor	Felony		
District	County	Age Group	# Cases	# Admit	% Admit									
		10 and under	0	0	0%	0	0	0%	1	1	100%	0	0	0%
		11-13	0	0	0%	1	0	0%	1	1	100%	0	0	0%
	Antelope	14-15	0	0	0%	0	0	0%	4	3	75%	3	3	100%
		16	0	0	0%	1	1	100%	3	1	33%	0	0	0%
		17	0	0	0%	1	1	100%	7	5	71%	1	1	100%
		11-13	0	0	0%	1	1	100%	2	2	100%	0	0	0%
	Cuming	14-15	1	1	100%	1	0	0%	9	9	100%	0	0	0%
		16	0	0	0%	0	0	0%	2	2	100%	1	1	100%
		14-15	0	0	0%	1	1	100%	2	2	100%	1	1	100%
	Knox	16	0	0	0%	0	0	0%	4	4	100%	0	0	0%
		17	0	0	0%	0	0	0%	2	2	100%	0	0	0%
		10 and under	0	0	0%	0	0	0%	1	1	100%	0	0	0%
D7	3.5.1.	11-13	0	0	0%	3	2	67%	7	6	86%	0	0	0%
	Madison	14-15	1	1	100%	5	5	100%	50	36	72%	9	7	78%
		16	0	0	0%	2	2	100%	41	30	73%	3	3	100%
		17	0	0	0%	4	3	75%	13	11	85%	4	3	75%
		11-13	0	0	0%	0	0	0%	2	2	100%	0	0	0%
	Pierce	14-15	0	0	0%	0	0	0%	1	1	100%	0	0	0%
		16	0	0	0%	1	1	100%	4	4	100%	1	1	100%
		11-13	0	0	0%	0	0	0%	4	3	75%	0	0	0%
	Ctantan	14-15	0	0	0%	0	0	0%	17	17	100%	0	0	0%
	Stanton	16	0	0	0%	0	0	0%	9	8	89%	0	0	0%
		17	0	0	0%	0	0	0%	1	1	100%	0	0	0%
		11-13	0	0	0%	0	0	0%	2	1	50%	0	0	0%
	IAZorra o	14-15	0	0	0%	0	0	0%	3	3	100%	0	0	0%
	Wayne	16	0	0	0%	0	0	0%	5	4	80%	0	0	0%
		17	0	0	0%	0	0	0%	3	3	100%	0	0	0%

	Juvenile Cases and Adjudication by Case Type and Gender County													
ct			Traffic Offense		Sta	Status Offense			Misdemeanor			Felony		
District	County	Gender	# Cases	# Admit	% Admit	# Cases	# Admit	% Admit	# Cases	# Admit	% Admit	# Cases	# Admit	% Admit
	A (1	Female	0	0	0%	1	0	0%	2	0	0%	0	0	0%
	Antelope	Male	0	0	0%	2	2	100%	14	11	79%	4	4	100%
	Cuming	Female	0	0	0%	0	0	0%	4	4	100%	1	1	100%
		Male	1	1	100%	2	1	50%	8	8	100%	0	0	0%
		Unknown	0	0	0%	0	0	0%	1	1	100%	0	0	0%
	Knox	Female	0	0	0%	0	0	0%	3	3	100%	0	0	0%
		Male	0	0	0%	1	1	100%	5	5	100%	1	1	100%
D7	Madison	Female	1	1	100%	9	7	78%	31	24	77%	5	3	60%
D/	Madison	Male	0	0	0%	5	5	100%	81	60	74%	11	10	91%
	Pierce	Female	0	0	0%	0	0	0%	1	1	100%	0	0	0%
	Pierce	Male	0	0	0%	1	1	100%	6	6	100%	1	1	100%
		Female	0	0	0%	0	0	0%	11	10	91%	0	0	0%
	Stanton	Male	0	0	0%	0	0	0%	18	17	94%	0	0	0%
		Unknown	0	0	0%	0	0	0%	2	2	100%	0	0	0%
	Maxma	Female	0	0	0%	0	0	0%	2	1	50%	0	0	0%
	Wayne	Male	0	0	0%	0	0	0%	11	10	91%	0	0	0%

			Juvenile	e Cases a	and Adjı		n by Cas	se Туре :	and Rac	e/Ethnio	city			
ct			Tra	affic Offe	nse	Sta	Status Offense			isdemear	nor	Felony		
District	County	Race	# Cases	# Admit	% Admit	# Cases	# Admit	% Admit	# Cases	# Admit	% Admit	# Cases	# Admit	% Admit
	A 4 - 1	Hispanic	0	0	0%	0	0	0%	1	0	0%	0	0	0%
	Antelope	White	0	0	0%	3	2	67%	15	11	73%	4	4	100%
		Hispanic	0	0	0%	0	0	0%	2	2	100%	1	1	100%
	Cuming	White	1	1	100%	0	0	0%	11	11	100%	0	0	0%
		Unknown	0	0	0%	2	1	50%	0	0	0%	0	0	0%
	Vmov	White	0	0	0%	1	1	100%	5	5	100%	1	1	100%
	Knox	Unknown	0	0	0%	0	0	0%	3	3	100%	0	0	0%
		Am. Indian	0	0	0%	2	2	100%	7	7	100%	0	0	0%
		Black	0	0	0%	0	0	0%	7	5	71%	2	2	100%
D7	Madison	Hispanic	0	0	0%	1	1	100%	19	17	89%	2	2	100%
		White	1	1	100%	7	7	100%	48	45	94%	8	7	88%
		Unknown	0	0	0%	4	2	50%	31	10	32%	4	2	50%
	Pierce	White	0	0	0%	1	1	100%	7	7	100%	1	1	100%
		Hispanic	0	0	0%	0	0	0%	2	2	100%	0	0	0%
	Stanton	White	0	0	0%	0	0	0%	20	19	95%	0	0	0%
		Unknown	0	0	0%	0	0	0%	9	8	89%	0	0	0%
		Hispanic	0	0	0%	0	0	0%	3	3	100%	0	0	0%
	TAZazza s	White	0	0	0%	0	0	0%	8	7	88%	0	0	0%
	Wayne	Other	0	0	0%	0	0	0%	1	1	100%	0	0	0%
		Unknown	0	0	0%	0	0	0%	1	0	0%	0	0	0%

Part (b) Juveniles Prosecuted in Adult Criminal Court - Case Type

Nebraska Revised Statute 24-1007 (b) Juveniles prosecuted in adult criminal court for felonies, misdemeanors, and traffic offenses. The information shall include juveniles sentenced to terms in adult jails and prisons and juveniles placed on adult probation.

Juveniles Prosecuted in Adult Criminal Court tables consist of criminal and traffic cases in county court and criminal cases in district court that reached the point of sentencing in 2016. Cases with multiple charges are counted once per case and reported as the most severe offense. Cases for juveniles ages 13 and below must be filed and stay in juvenile court; however, judges have the authority to allow these cases in criminal court. Therefore, only juveniles ages 14 through 17 at the time of the offense appear in adult criminal court data, with rare exceptions.

	Juveniles Prosecuted in Adult Criminal Court by Case Type District													
			A	All Cases	Traffic		Misdemeanor		Felony					
District	Demographic	Cohort	#	% of Total*	#	% of Cohort	#	% of Cohort	#	% of Cohort				
	A C	14-15	1	6%	0	0%	0	0%	1	17%				
	Age Group	17	15	94%	0	0%	10	100%	5	83%				
	C 1	Female	4	25%	0	0%	3	30%	1	17%				
D7	Gender	Male	12	75%	0	0%	7	70%	5	83%				
D7		Black	1	11%	0	0%	1	14%	0	0%				
	D /E41 : -: 4	Hispanic	1	11%	0	0%	1	14%	0	0%				
	Race/Ethnicity		7	78%	0	0%	5	71%	2	100%				
		Unknown	7		0		3		4	100%				
Dis	strict Total		16	100%	0	100%	10	100%	6					

^{*}Percent of total cases is calculated using the valid percent within the demographic (cases with unknown gender or unknown race/ethnicity are not included).

Jı	Juveniles Prosecuted in Adult Criminal Court by Case Type and Age Group County												
rict	0 1	0.1	All Cases	Traffic	Misdemeanor	Felony							
District	County	Cohort	# Cases	# Cases	# Cases	# Cases							
	Cuming	17	1	0	1	0							
	Madison	14-15	1	0	0	1							
D7	Madison	17	8	0	6	2							
	Stanton	17	4	0	1	3							
	Wayne	17	2	0	2	0							

	Juveniles Prosecuted in Adult Criminal Court by Case Type and Gender County												
rict			All Cases	Traffic	Misdemeanor	Felony							
District	County	Cohort	# Cases	# Cases	# Cases	# Cases							
	Cuming	Male	1	0	1	0							
	M. J	Female	1	0	1	0							
	Madison	Male	8	0	5	3							
D7	Stanton	Female	2	0	1	1							
	Stanton	Male	2	0	0	2							
	JAZazze a	Female	1	0	1	0							
	Wayne	Male	1	0	1	0							

Juveniles Prosecuted in Adult Criminal Court by Case Type and Race/Ethnicity County												
rict			All Cases	Traffic	Misdemeanor	Felony						
District	County	Cohort	# Cases	# Cases	# Cases	# Cases						
	Cuming	Hispanic 1		0	1	0						
		Black	1	0	1	0						
D7	Madison	White	5	0	3	2						
D7		Unknown	3	0	2	1						
	Stanton	Unknown	4	0	1	3						
	Wayne	White	2	0	2	0						

Part (b) Juveniles Prosecuted in Adult Criminal Court - Sentence

Nebraska Revised Statute 24-1007 (b) Juveniles prosecuted in adult criminal court for felonies, misdemeanors, and traffic offenses. The information shall include juveniles sentenced to terms in adult jails and prisons and juveniles placed on adult probation.

Juveniles Prosecuted in Adult Criminal Court tables include criminal and traffic cases in county court and criminal cases in district court that reached the point of sentencing in 2016. If multiple sentencing types occur within a case (ex. probation/jail), all sentencing types are included.

	Juveniles Prosecuted in Adult Criminal Court by Sentence District													
			Α	All Cases	Probation		Jail		Prison					
District	Demographic	Cohort	#	% of Total*	#	% of Cohort	#	% of Cohort	#	% of Cohort				
		14-15	2	8%	1	50%	0	0%	1	50%				
	Age Group	16	6	23%	2	33%	2	33%	2	33%				
		17	18	69%	5	28%	12	67%	1	6%				
	0 1	Female	5	24%	2	40%	3	60%	0	0%				
D7	Gender	Male	16	76%	7	44%	7	44%	2	13%				
		Black	1	9%	1	100%	0	0%	0	0%				
	D /Ed ::	Hispanic	1	9%	0	0%	1	100%	0	0%				
	Race/Ethnicity	White	9	82%	3	33%	4	44%	2	22%				
		Unknown	10		5	50%	5	50%	0	0%				
District Total 21 9 10									2					

^{*}Percent of total cases is calculated using the valid percent within demographic (cases with unknown gender or unknown race/ethnicity are not included).

	Juveniles Prosecuted in Adult Criminal Court by Sentence and Age Group County											
District	County	Cohort	All Cases	Probation Jail		Prison						
District	County	Conort	# Cases	# Cases	# Cases	# Cases						
	Cuming	17	1	0	1	0						
	M. J	14-15	1	0	0	1						
D7	Madison	17	10	5	4	1						
	Stanton	17	7	3	4	0						
	Wayne	17	2	1	1	0						

Juveniles Prosecuted in Adult Criminal Court by Sentence and Gender County											
District	County	Cahant	Cohort		Jail	Prison					
District	County	Conort	# Cases	# Cases	# Cases	# Cases					
	Cuming	Male 1 0		1	0						
	Madison	Female	1	0	1	0					
	Madison	Male	10	5	3	2					
D7	C++	Female	3	1	2	0					
	Stanton	Male	4	2	2	0					
	JAZazza a	Female	1	1	0	0					
	Wayne	Male	1	0	1	0					

	Juveniles Prosecuted in Adult Criminal Court by Sentence and Race/Ethnicity County											
District	Country	Cohort	All Cases Probation		Jail	Prison						
District	County	Collort	# Cases	# Cases	# Cases	# Cases						
	Cuming	Hispanic	1	0	1	0						
		Black	1	1	0	0						
D7	Madison	White	7	2	3	2						
D7		Unknown	3	2	1	0						
	Stanton	Unknown	7	3	4	0						
	Wayne	White	2	1	1	0						

Part (c) Motions to Transfer Courts and Transfers

Nebraska Revised Statute 24-1007 (c) The number of motions to transfer and the number of cases transferred to adult court from juvenile court and from adult criminal court to juvenile court.

The data for Motions to Transfer Cases and Cases Transferred consists of county court and district court adult criminal cases and county court and separate juvenile court juvenile cases within the same county. Motions to transfer cases and cases transferred that were entered in 2016 were included in the file. Cases may have been filed previously and transferred in 2016. There can be multiple motions to transfer a case and all are reported; transfers occur once per case.

			Motions	to Transfe	r Courts ai istrict	nd Transfe	rs				
					Court to Court			Adult Court to Juvenile Court			
District	Demographic	Cohort	Motion to	Transfer	Trans	ferred	Motion to	Transfer	Trans	ferred	
			#	%	#	%	#	%	#	%	
	A C	14-15	1	100%	0	0%	0	0%	0	0%	
	Age Group	17	0	0%	0	0%	5	100%	2	100%	
	0 1	Female	1	100%	0	0%	0	0%	0	0%	
D7	Gender	Male	0	0%	0	0%	5	100%	2	100%	
D/		Hispanic	0	0%	0	0%	0	0%	1	50%	
	D /E41 : :	White	0	0%	0	0%	2	100%	1	50%	
	Race/Ethnicity	Other	1	100%	0	0%	0	0%	0	0%	
	-	Unknown	0	0%	0	0%	3	0%	0	0%	
Dis	strict Total		1	100%	0	100%	5	100%	2	100%	

	Motions to Transfer Courts and Transfers by Age Group County										
	County		Juvenile Court	to Adult Court	Adult Court to Juvenile Court						
District		Cohort	Motion to Transfer	Transferred	Motion to Transfer	Transferred					
D7	Madison	17	0	0	5	2					
D7	Stanton	14-15	1	0	0	0					

	Motions to Transfer Courts and Transfers by Gender County										
	County		Juvenile Court	to Adult Court	Adult Court to Juvenile Court						
District		Cohort	Motion to Transfer	Transferred	Motion to Transfer	Transferred					
D7	Madison	Male	0	0	5	2					
D7	Stanton	Female	1	0	0	0					

	Motions to Transfer Courts and Transfers by Race/Ethnicity County											
	County		Juvenile Court	to Adult Court	Adult Court to	Juvenile Court						
District		Cohort	Motion to Transfer	Transferred	Motion to Transfer	Transferred						
		Hispanic	0	0	0	1						
D7	Madison	White	0	0	2	1						
D7		Unknown	0	0	3	0						
	Stanton	Other	1	0	0	0						

Part (d) Probation - Cases

Nebraska Revised Statute 24-1007 (d) Juveniles placed on juvenile probation, the number of juveniles on probation in out-of-home care, the number of juveniles completing probation, the number of motions to revoke probation and probation revocations, and the average length of time on probation.

Juvenile Probation Activity - <u>Cases</u> tables consist of juvenile probation cases in county court and separate juvenile court that had the following activities during the year: placed on probation, out-of-home placement, motions to revoke, probation revoked, or satisfactory release. Probation cases may have multiple motions to revoke probation and multiple probation revocations. Cases may have been ordered to probation in previous years. All probation types are included.

				Juv	enile Prob	oation Act District	ivity - Cas	ses				
Dis-	Demo-	Cohort	Place Prob			f-home ment		ons to roke		obation Satisfa evoked Rele		•
trict	graphic	Colloit	# of Cases	% of Total*	# of Cases	% of Total*	# of Cases	% of Total*	# of Cases	% of Total*	# of Cases	% of Total*
		10 & under	3	1%	1	2%	1	1%	0	0%	4	3%
		11-13	23	9%	3	6%	11	7%	1	3%	16	12%
	Age Group	14-15	112	46%	22	45%	75	49%	12	40%	57	44%
		16	84	34%	19	39%	52	34%	12	40%	40	31%
		17	22	9%	4	8%	15	10%	5	17%	14	11%
		F	57	24%	10	21%	30	20%	2	7%	42	33%
	Gender	M	181	76%	37	79%	121	80%	27	93%	86	67%
D7		Unknown	6		2		3		1		3	
		Am. Indian	0	0%	0	0%	6	4%	0	0%	0	0%
		Black	8	4%	2	5%	15	10%	1	3%	4	3%
	Race/ Ethnic-	Hispanic	38	19%	6	14%	29	20%	6	21%	26	22%
	ity	White	157	77%	33	79%	94	65%	22	76%	88	75%
		Other	2	1%	1	2%	0	0%	0	0%	0	0%
		Unknown	28		4		10		1		11	
	District Total		233	100%	46	100%	154	100%	30	100%	129	100%

^{*}Percent of total cases is calculated using the valid percent (cases with unknown gender or unknown race/ethnicity are not included).

		Juver	nile Probation by Age Cou		ses		
District	County	Age Group	Placed on Probation	Out-of-home Placement	Motions to Revoke	Probation Revoked	Satisfactory Release
		10 & under	1	0	0	0	1
		11-13	1	0	0	0	4
	Antelope	14-15	6	0	4	0	3
		16	9	3	6	1	4
		17	6	1	1	0	0
		10 & under	2	1	1	0	1
		11-13	2	1	3	0	1
	Cuming	14-15	11	3	7	0	7
		16	2	1	2	0	3
		17	0	0	3	0	1
		14-15	4	0	2	0	0
	Knox	16	4	0	1	0	0
		17	2	0	0	0	0
	-	10 & under	0	0	0	0	2
D7		11-13	12	1	6	1	6
D/	Madison	14-15	66	15	47	0 0 0 0 1 7 11 2 8	35
		16	49	13	32	8	22
		17	12	3	11	5	8
		11-13	3	1	2	0	1
	Pierce	14-15	1	0	3	0	6
	Fierce	16	7	2	6	0 0 0 1 0 0 0 0 0 0 0 0 0 0 0 0 0 0 0 0	0
		17	0	0	0	0	2
		11-13	4	0	0	0	4
	Stanton	14-15	18	4	9	1	6
	StafftOff	16	8	0	3	0	11
		17	1	0	0	0	3
		11-13	1	0	0	0	0
	Wayna	14-15	6	0	3	0	0
	Wayne	16	5	0	2	0	0
		17	1	0	0	0	0

	Juvenile Probation Activity - Cases by Gender County											
District	County	Gender	Placed on Probation	Out-of-home Placement	Motions to Revoke	Probation Revoked	Satisfactory Release					
	Antelope	Male	23	4	11	1	12					
		Female	7	2	1	0	6					
	Cuming	Male	9	3	14	0	7					
		Unknown	1	1	1	0	0					
	Knox	Female	3	0	1	0	0					
	Кпох	Male	7	0	2	0	0					
		Female	36	6	27	2	28					
D7	Madison	Male	99	25	67	22	42					
D/		Unknown	4	1	2	1	3					
	D.	Female	1	0	0	0	0					
	Pierce	Male	10	3	11	3	9					
		Female	10	2	0	0	8					
	Stanton	Male	20	1 1 0 0 1 0 0 2 0 6 27 2 25 67 22 1 2 1 0 0 0 3 11 3	16							
		Unknown	1	0	0	0	0					
	TA7	Female	0	0	1	0	0					
	Wayne	Male	13	0	4	0	0					

		Juven	ile Probation by Race/I Cou		ses		
District	County	Race/Ethnicity	Placed on Probation	Out-of-home Placement	Motions to Revoke	Probation Revoked	Satisfactory Release
	Antelope	White	23	4	11	1	12
		Hispanic	2	0	7	0	4
	Cuming	White	12	4	7	0	8
		Unknown	3	2	2	0	1
	Knox	White	7	0	2	0	0
		Unknown	3	0	1	0	0
	Madison	Am. Indian	11	3	6	0	2
		Black	8	2	15	1	4
		Hispanic	32	6	18	5	21
D7		White	73	20	50	18	38
		Unknown	15	1	7	1	8
	Pierce	White	11	3	11	3	9
		Hispanic	2	0	4	1	1
	Stanton	White	21	2	8	0	21
	Stanton	Other	1	1	0	0	0
		Unknown	7	1	0	0	2
		Hispanic	2	0	0	0	0
	Wayne	White	10	0	5	0	0
		Other	1	0	0	0	0

Part (d) Probation - Youth

Nebraska Revised Statute 24-1007 (d) Juveniles placed on juvenile probation, the number of juveniles on probation in out-of-home care, the number of juveniles completing probation, the number of motions to revoke probation and probation revocations, and the average length of time on probation.

The Juvenile Probation Activity - <u>Youth</u> data is provided from the Administrative Office of Probation's case management system, Nebraska Probation Application for Community Safety (NPACS). The table reports the number and percent of youth with various activity during the year. Youth are counted once in each category, regardless of the number of out-of-home placements, motions to revoke, or cases they may have in the court system. Age groups report age at the time of arrest, with the exception of the average length of probation, which reports age at the time of exit from probation.

				,	Juvenile		ion Activ	vity - Yo	outh					
District	Demo-	Cohort	Placed on Probation ¹		Out-of-home Placement ²		Motions to Revoke ³		Probation Revoked ⁴		Satisfactory Release ⁵		Average Length of Probation*	
Dist	graphic	Conort	# of Youth	% of Total	# of Youth	% of Total	# of Youth	% of Total	# of Youth	% of Total	# of Youth	% of Total	# of Youth	Months
		10 & Under	2	1%	0	0%	1	1%	0	0%	2	2%	3	10.0
		11-13	7	5%	6	9%	2	3%	0	0%	8	6%	8	10.3
	Age Group	14-15	58	39%	15	22%	15	19%	4	25%	24	19%	35	9.3
		16	46	31%	19	28%	25	32%	2	13%	25	20%	33	12.3
		17	31	21%	18	27%	21	27%	3	19%	35	28%	45	13.0
		18	5	3%	8	12%	15	19%	7	44%	33	26%	53	13.7
	Gender	Female	44	30%	20	30%	18	23%	4	25%	42	33%	52	11.5
	Gender	Male	105	70%	47	70%	61	77%	12	75%	85	67%	125	12.5
D7		Am. Indian	11	7%	4	6%	4	5%	0	0%	8	6%	11	9.6
		Asian/P.I.	0	0%	0	0%	0	0%	0	0%	1	1%	1	26.0
	Race	Black	6	4%	5	7%	9	11%	2	13%	9	7%	12	10.7
		White	117	79%	48	72%	55	70%	10	63%	83	65%	116	12.5
		Other	15	10%	10	15%	11	14%	4	25%	26	20%	37	12.1
	Ethnicit	Hispanic Origin	31	21%	15	22%	18	23%	4	25%	36	28%	47	12.3
	Ethnicity	Non- Hispanic	118	79%	52	78%	61	77%	12	75%	91	72%	130	12.2
	Distric	t Total	149	100%	67	100%	79	100%	16	100%	127	100%	177	12.2

^{*}The Juvenile Court's jurisdicition terminates at the age of majority. The age group for 18 year olds average length of probation includes 18 and 19 year olds.

¹ Age at which the probation term began. ² Age at the first admission to out-of-home placement.

³ Age as of the file date for motion to revoke. ⁴ Age as of the disposition date for motion to revoke.

⁵ Age as of the disposition date for discharge from probation.

^{*}The Juvenile Court's jurisdicition terminates at the age of majority. The age group for 18 year olds average length of probation includes 18 and 19 year olds.

Youth Level of Service/Case Management Inventory (YLS/CMI) is an assessment tool used to determine the level of risk and appropriate placement for youth on probation. The following table shows the classification results of youth upon entry and exit from probation.

	Classification based on Youth Level of Ser Case Management Inventory Level	vice/			
District	Risk Category	Initial Cla	ssification	Final Clas	ssification
District	Tubic Gutegory	#	%	#	%
	Juvenile Community-Based Resource (Low, Moderate Low Risk)	80	54%	102	58%
DE	Juvenile Community-Based Intervention (High, Moderate High Risk)	65	44%	74	42%
D7	No Assessment	4	3%	1	1%
	Total Youth	149	100%	177	100%

^{*}No YLS/CMI assessment completed prior to termination of probation due to a brief probation term or successful completion of pre-adjudicated services.

As a part of the Interstate Compact on the Placement of Children (ICPC), Nebraska monitors youth from out of state. These are notated in county tables as "out of state."

	Juvenile Probation Activity - Youth by Age Group County															
Dis- trict	County	Cohort	Placed on Probation ¹	Out-of- home Placement ²	Motions to Revoke ³	Probation Revoked ⁴	Satisfactory Release ⁵	Average l Proba	Length of ation*							
			# of Youth	# of Youth	# of Youth	# of Youth	# of Youth	# of Youth	Months							
		10 & Under	0	0	0	0	0	1	0.0							
		14-15	3	1	2	1	4	6	7.7							
	Antelope	16	3	1	0	0	4	5	12.2							
		17	4	1	4	0	2	2	6.0							
		18	0	1	0	0	1	1	12.0							
		10 & Under	2	0	1	0	2	2	10.0							
		11-13	0	2	0	0	1	1	6.0							
D7		14-15	10	2	2	0	3	3	16.0							
D/	Cuming	16	1	0	2	0	0	0	0.0							
		17	1	2	0	0	3	4	17.3							
						_			18	0	1	4	1	6	14	16.4
		19	0	0	0	0	5	0	0.0							
		14-15	1	1	0	0	0	0	0.0							
	Vnov	16	3	0	2	0	0	0	0.0							
	KIIOX	17	2	1	0	0	1	2	18.0							
	Knox	18	0	0	0	0	0	1	24.0							

¹ Age at which the probation term began. ² Age at the first admission to out-of-home placement.

³ Age as of the file date for motion to revoke. ⁴ Age as of the disposition date for motion to revoke.

⁵ Age as of the disposition date for discharge from probation.

^{*}The Juvenile Court's jurisdicition terminates at the age of majority. The age group for 18 year olds average length of probation includes 18 and 19 year olds.

	Juvenile Probation Activity - Youth by Age Group County												
				Cou	nty								
Dis- trict	County	Cohort	Placed on Probation ¹	Out-of- home Placement ²	Motions to Revoke ³	Probation Revoked ⁴	Satisfactory Release ⁵	Average l Proba					
			# of Youth	# of Youth	# of Youth	# of Youth	# of Youth	# of Youth	Months				
		11-13	4	3	0	0	3	3	14.7				
		14-15	30	5	8	3	11	20	9.5				
	Madison	16	25	14	19	1	16	21	12.4				
	Iviadisoii	17	17	11	13	3	19	25	12.5				
		18	5	6	10	5	10	26	11.4				
		19	0	1	0	0	4	0	0.0				
		14-15	2	0	0	0	2	2	4.0				
	Out of State	16	1	0	0	0	1	1	26.0				
		18	0	0	0	0	1	1	19.0				
		11-13	1	1	1	0	1	1	12.0				
		16	2	2	0	0	2	2	13.0				
D7	Pierce	17	4	1	1	0	3	3	9.3				
Cont.		18	0	0	1	1	3	8	12.8				
		19	0	0	0	0	1	0	0.0				
		11-13	1	0	0	0	2	2	6.5				
		14-15	10	5	3	0	3	3	8.0				
	Stanton	16	8	2	1	0	2	4	8.3				
	Stanton	17	1	1	1	0	6	6	12.3				
		18	0	0	0	0	0	2	21.0				
		19	0	0	0	0	2	0	0.0				
		11-13	1	0	1	0	1	1	7.0				
	JAZorra o	14-15	2	1	0	0	1	1	9.0				
	Wayne	16	3	0	1	1	0	0	0.0				
		17	2	1	2	0	1	3	18.7				

¹ Age at which the probation term began. ² Age at the first admission to out-of-home placement.

³ Age as of the file date for motion to revoke. ⁴ Age as of the disposition date for motion to revoke.

⁵ Age as of the disposition date for discharge from probation.

^{*}The Juvenile Court's jurisdicition terminates at the age of majority. The age group for 18 year olds average length of probation includes 18 and 19 year olds.

			Juvenile Pro	obation Act Cou	ivity - Youth inty	by Gender			
District	County	Cohort	Placed on Probation	Out-of- home Placement	Motions to Revoke	Probation Revoked	Satisfacto- ry Release	Average I Proba	
			# of Youth	# of Youth	# of Youth	# of Youth	# of Youth	# of Youth	Months
	Antelope	Female	0	0	0	0	2	2	6.0
	Antelope	Male	10	4	6	1	9	13	9.9
	Cumina	Female	5	1	0	0	8	8	16.3
	Cuming	Male	9	6	9	1	12	16	15.6
	Knox	Female	2	1	1	0	0	0	0.0
		Male	4	1	1	0	1	3	20.0
	Madison	Female	23	13	16	4	22	30	11.5
D7	Madison	Male	58	27	34	8	41	65	11.6
D/	Out of State	Female	2	0	0	0	2	2	4.0
	Out of State	Male	1	0	0	0	2	2	22.5
	Pierce	Female	1	1	0	0	0	0	0.0
	rieice	Male	6	3	3	1	10	14	12.0
	Stanton	Female	10	2	0	0	5	6	8.8
	Staliton	Male	10	6	5	0	10	11	12.1
	TA7	Female	1	2	1	0	3	4	13.3
	Wayne	Male	7	0	3	1	0	1	19.0

		J	uvenile Prol			by Race			
				County	<i>I</i>				
District	County	Cohort	Placed on Probation	Out-of- home Placement	Motions to Revoke	Probation Revoked	Satisfacto- ry Release	Average I Proba	
			# of Youth	# of Youth	# of Youth	# of Youth	# of Youth	# of Youth	Months
	Antelope	Am. Indian	1	0	1	0	0	0	0.0
	Antelope	White	9	4	5	1	11	15	9.4
		Am. Indian	1	0	0	0	0	0	0.0
	Cuming	White	12	4	6	0	12	12	16.8
		Other	1	3	3	1	8	12	14.7
	Knox	Am. Indian	0	1	0	0	0	0	0.0
	KIIOX	White	6	1	2	0	1	3	20.0
	Madison	Am. Indian	7	3	2	0	6	9	10.9
		Black	6	5	9	2	8	11	10.5
	Madison	White	55	27	32	7	33	53	12.3
D7		Other	13	5	7	3	16	22	10.7
D/		Am. Indian	2	0	0	0	2	2	4.0
	Out of State	Asian/P.I.	0	0	0	0	1	1	26.0
	Out of State	White	1	0	0	0	0	0	0.0
		Other	0	0	0	0	1	1	19.0
	Pierce	White	7	4	3	1	10	14	12.0
		Black	0	0	0	0	1	1	12.0
	Stanton	White	19	6	4	0	14	15	10.9
		Other	1	2	1	0	0	1	10.0
		Am. Indian	0	0	1	0	0	0	0.0
	Wayne	White	8	2	3	1	2	4	16.3
		Other	0	0	0	0	1	1	7.0

	Juvenile Probation Activity - Youth by Ethnicity County													
District	County	Cohort	Placed on Probation	Out-of- home Placement	Motions to Revoke	Probation Revoked	Satisfactory Release	Average L Probat	_					
			# of Youth	# of Youth	# of Youth	# of Youth	# of Youth	# of Youth	Months					
	Antelope	Hispanic Origin	0	0	0	0	1	1	9.00					
	Antelope	Non-Hispanic	10	4	6	1	10	14	9.38					
	Cumina	Hispanic Origin	1	3	3	1	10	14	15.23					
_	Cuming	Non-Hispanic	13	4	6	0	10	10	16.50					
	Knox	Non-Hispanic	6	2	2	0	1	3	20.00					
	Madison	Hispanic Origin	27	11	14	3	22	29	11.69					
D7	Madison	Non-Hispanic	54	29	36	9	41	66	11.54					
	Out of State	Non-Hispanic	3	0	0	0	4	4	13.25					
	Pierce	Non-Hispanic	7	4	3	1	10	14	12.00					
	Stanton	Hispanic Origin	1	1	1	0	2	2	6.50					
	Stanton	Non-Hispanic	19	7	4	0	13	15	11.53					
	Maxma	Hispanic Origin	2	0	0	0	1	1	7.00					
	Wayne	Non-Hispanic	6	2	4	1	2	4	16.25					

Part (e) Juveniles Access to Counsel

Nebraska Revised Statute 24-1007 (e) juveniles with and without access to counsel in juvenile and adult court, both appointed and retained.

The Juveniles Access to Counsel table displays the percent of juveniles represented by an attorney in criminal cases from county court and district court and juvenile cases from county court and separate juvenile court. Data includes new cases filed and cases transfered from one county to another during calendar year 2016. Cases filed in 2016 may not have reached the sentencing/adjudication stage of proceedings.

				Juveniles	Access to District	Counsel				
				Criminal C	Court Cases			Juvenile C	Court Cases	
District	Demo- graphic	Cohort	Total Criminal Court Cases	# Without Counsel	# With Counsel	% With Counsel	Total Juvenile Court Cases	# Without Counsel	# With Counsel	% With Counsel
		10 and under	0	0	0	0%	2	0	2	100%
		11-13	0	0	0	0%	25	9	16	64%
	Age Group	14-15	6	4	2	33%	117	60	57	49%
		16	19	13	6	32%	81	55	26	32%
		17	100	54	46	46%	38	18	20	53%
		Female	35	25	10	29%	78	41	37	47%
D=	Gender	Male	89	46	43	48%	182	100	82	45%
D7		Unknown	1	0	1	100%	3	1	2	67%
		Am. Indian	1	1	0	0%	9	5	4	44%
		Asian/P.I.	0	0	0	0%	1	0	1	100%
	n (n.1	Black	14	9	5	36%	9	2	7	78%
	Race/Eth- nicity	Hispanic	15	10	5	33%	33	21	12	36%
	Incity	White	61	41	20	33%	151	87	64	42%
		Other	0	0	0	0%	1	1	0	0%
		Unknown	34	10	24	71%	59	26	33	56%
Distr	rict Total		125	71	54	43%	263	142	121	46%

			Juven	iles Access t		y Age Grou	p			
					County Court Cases			Juvenile Co	urt Cases	
District	County	Cohort	Total Cases	# Without Counsel	# With Counsel	% With Counsel	Total Cases	# Without Counsel	# With Counsel	% With Counsel
		10 and under	0	0	0	0%	1	0	1	100%
		11-13	0	0	0	0%	2	0	2	100%
	Antelope	14-15	0	0	0	0%	8	3	5	63%
		16	5	1	4	80%	6	5	1	17%
		17	6	5	1	17%	9	3	6	67%
		11-13	0	0	0	0%	3	2	1	33%
		14-15	2	1	1	50%	11	3	8	73%
	Cuming	16	1	1	0	0%	3	0	3	100%
		17	3	2	1	33%	0	0	0	0%
		11-13	0	0	0	0%	1	0	1	100%
		14-15	0	0	0	0%	4	2	2	50%
	Knox	16	0	0	0	0%	4	3	1	25%
	-	17	1	1	0	0%	2	1	1	50%
		10 and under	0	0	0	0%	1	0	1	100%
D7		11-13	0	0	0	0%	11	4	7	64%
	Madison	14-15	3	2	1	33%	69	35	34	49%
		16	10	9	1	10%	47	31	16	34%
		17	60	27	33	55%	23	11	12	52%
		11-13	0	0	0	0%	2	2	0	0%
	ъ:	14-15	0	0	0	0%	2	2	0	0%
	Pierce	16	1	1	0	0%	7	5	2	29%
		17	1	1	0	0%	0	0	0	0%
		11-13	0	0	0	0%	4	1	3	75%
	0	14-15	0	0	0	0%	20	13	7	35%
	Stanton	16	2	1	1	50%	9	6	3	33%
		17	21	10	11	52%	1	1	0	0%
		11-13	0	0	0	0%	2	0	2	100%
	***	14-15	1	1	0	0%	3	2	1	33%
	Wayne	16	0	0	0	0%	5	5	0	0%
		17	8	8	0	0%	3	2	1	33%

			Juven		s to Counse County	el by Gend	er			
				Criminal (Court Cases			Juvenile Co	urt Cases	
District	County	Cohort	Total Cases	# Without Counsel	# With Counsel	% With Counsel	Total Cases	# Without Counsel	# With Counsel	% With Counsel
	A . 1	Female	2	2	0	0%	4	1	3	75%
	Antelope	Male	9	4	5	56%	22	10	12	55%
		Female	2	2	0	0%	5	1	4	80%
	Cuming	Male	4	2	2	50%	11	4	7	64%
		Unknown	0	0	0	0%	1	0	1	100%
	Knox	Female	0	0	0	0%	3	1	2	67%
	Knox	Male	1	1	0	0%	8	5	3	38%
		Female	20	13	7	35%	50	25	25	50%
D7	Madison	Male	52	25	27	52%	101	56	45	45%
		Unknown	1	0	1	100%	0	0	0	0%
	Pierce	Female	0	0	0	0%	2	2	0	0%
	Pierce	Male	2	2	0	0%	9	7	2	22%
		Female	8	5	3	38%	12	9	3	25%
	Stanton	Male	15	6	9	60%	20	11	9	45%
		Unknown	0	0	0	0%	2	1	1	50%
	Marra	Female	3	3	0	0%	2	2	0	0%
	Wayne	Male	6	6	0	0%	11	7	4	36%

			Juveni	les Access to	Counsel by I County	Race/Ethnici	ty				
				Criminal (Court Cases			Juvenile Co	urt Cases		
District	County	Cohort	Total	# Without	# With	% With	Total	# Without	# With	% With	
		D1 1	Cases	Counsel	Counsel	Counsel	Cases	Counsel	Counsel	Counsel	
		Black	1	1	0	0%	0	0	0	0%	
	Antelope	Hispanic	0	0	0	0%	1	1	0	0%	
	•	White	7	5	2	29%	24	10	14	58%	
		Unknown	3	0	3	100%	1	0	1	100%	
		Hispanic	0	0	0	0%	3	1	2	67%	
	Cuming	White	3	2	1	33%	12	3	9	75%	
		Unknown	3	2	1	33%	2	1	1	50%	
	Knov	White	1	1	0	0%	8	6	2	25%	
	Madison	Unknown	0	0	0	0%	3	0	3	100%	
		Am. Indian	0	0	0	0%	9	5	4	44%	
		Asian/P.I.	0	0	0	0%	1	0	1	100%	
		Black	11	6	5	45%	9	2	7	78%	
D7		Hispanic	13	8	5	38%	24	15	9	38%	
D/		White	34	20	14	41%	66	39	27	41%	
		Unknown	15	4	11	73%	42	20	22	52%	
	D'	Black	1	1	0	0%	0	0	0	0%	
	Pierce	White	1	1	0	0%	11	9	2	18%	
		Am. Indian	1	1	0	0%	0	0	0	0%	
		Chamban	Hispanic	0	0	0	0%	2	1	1	50%
	Stanton	White	10	7	3	30%	22	15	7	32%	
		Unknown	12	3	9	75%	10	5	5	50%	
		Black	1	1	0	0%	0	0	0	0%	
		Hispanic	2	2	0	0%	3	3	0	0%	
	Wayne	White	5	5	0	0%	8	5	3	38%	
		Other	0	0	0	0%	1	1	0	0%	
		Unknown	1	1	0	0%	1	0	1	100%	

Part (a) Adjudication of Juvenile Petitions

Nebraska Revised Statute 24-1007 (a) Juveniles prosecuted in juvenile court under subdivision (1), (2), (3), or (4) of section 43-247, including the total number of filings and adjudications.

The Juvenile Petitions and Adjudications tables report the number of new juvenile cases and corresponding percent of adjudications by case type and demographic for cases filed in 2016. The data consists of both county court and separate juvenile court cases. Cases with multiple charges, pleas or findings are counted once per case. Supplemental petitions are not included in this data set. Cases filed in November or December of 2016 may not have reached the adjudication stage of proceedings.

	Number of Juvenile Cases and Adjudication by Case Type District												
Dis-	Demo-	Tr	affic Offe	nse	Sta	atus Offer	ise	M	isdemean	or		Felony	
trict	graphic	# Cases	# Admit	% Admit									
	10 and under	0	0	0%	1	1	100%	3	2	67%	1	0	0%
	11-13	0	0	0%	1	1	100%	13	10	77%	3	3	100%
	14-15	1	0	0%	1	1	100%	20	17	85%	2	2	100%
	16	1	1	100%	0	0	0%	13	9	69%	3	3	100%
Do	17	1	1	100%	2	2	100%	18	16	89%	4	4	100%
D8	Female	0	0	0%	0	0	0%	17	14	82%	1	1	100%
	Male	3	2	67%	4	4	100%	46	37	80%	11	10	91%
	Unknown	0	0	0%	1	1	100%	4	3	75%	1	1	100%
	Am. Indian	0	0	0%	0	0	0%	3	3	100%	0	0	0%
	White	3	2	67%	3	3	100%	50	42	84%	7	7	100%
	Unknown	0	0	0%	2	2	100%	14	9	64%	6	5	83%
Dis	trict Total	3	2	67%	5	5	100%	67	54	81%	13	12	92%

			Juv	enile Ca	ses and A		ion by C ounty	ase Type	and Age	Group				
#			Tra	affic Offe	nse		itus Offei	ıse	Mi	sdemear	nor		Felony	
District	County	Age	#	#	%	#	#	%	#	#	%	#	#	%
Di	·	Group	Cases	Admit	Admit	Cases	Admit	Admit	Cases	Admit	Admit	Cases	Admit	Admit
	Dovd	11-13	0	0	0%	0	0	0%	1	1	100%	0	0	0%
	Boyd	14-15	0	0	0%	0	0	0%	2	2	100%	0	0	0%
		11-13	0	0	0%	0	0	0%	0	0	0%	1	1	100%
	Brown	14-15	0	0	0%	1	1	100%	3	3	100%	1	1	100%
	DIOWII	16	0	0	0%	0	0	0%	4	4	100%	0	0	0%
		17	0	0	0%	0	0	0%	3	3	100%	0	0	0%
		10 and under	0	0	0%	0	0	0%	3	2	67%	0	0	0%
	Cherry	11-13	0	0	0%	0	0	0%	4	2	50%	0	0	0%
	•	14-15	0	0	0%	0	0	0%	1	1	100%	0	0	0%
		17	0	0	0%	0	0	0%	0	0	0%	1	1	100%
		11-13	0	0	0%	0	0	0%	1	0	0%	0	0	0%
	Constant	14-15	1	0	0%	0	0	0%	1	0	0%	0	0	0%
	Custer	16	1	1	100%	0	0	0%	0	0	0%	1	1	100%
		17	1	1	100%	2	2	100%	0	0	0%	2	2	100%
	Garfield	16	0	0	0%	0	0	0%	1	1	100%	0	0	0%
D8	Garneiu	17	0	0	0%	0	0	0%	1	1	100%	0	0	0%
		11-13	0	0	0%	1	1	100%	6	6	100%	2	2	100%
	Holt	14-15	0	0	0%	0	0	0%	6	6	100%	1	1	100%
	11011	16	0	0	0%	0	0	0%	3	3	100%	2	2	100%
		17	0	0	0%	0	0	0%	7	6	86%	1	1	100%
		10 and under	0	0	0%	0	0	0%	0	0	0%	1	0	0%
	Howard	11-13	0	0	0%	0	0	0%	1	1	100%	0	0	0%
		16	0	0	0%	0	0	0%	1	1	100%	0	0	0%
		17	0	0	0%	0	0	0%	1	1	100%	0	0	0%
	Rock	14-15	0	0	0%	0	0	0%	2	2	100%	0	0	0%
		14-15	0	0	0%	0	0	0%	3	1	33%	0	0	0%
	Sherman	16	0	0	0%	0	0	0%	4	0	0%	0	0	0%
		17	0	0	0%	0	0	0%	1	1	100%	0	0	0%
	77 11	10 and under	0	0	0%	1	1	100%	0	0	0%	0	0	0%
	Valley	14-15	0	0	0%	0	0	0%	2	2	100%	0	0	0%
		17	0	0	0%	0	0	0%	5	4	80%	0	0	0%

	Juvenile Cases and Adjudication by Case Type and Gender County													
ct			Tra	affic Offe	nse		itus Offei	nse	M	isdemear	nor		Felony	
District	County	Gender	# Cases	# Admit	% Admit									
	Boyd	Male	0	0	0%	0	0	0%	3	3	100%	0	0	0%
	D	Female	0	0	0%	0	0	0%	2	2	100%	0	0	0%
	Brown	Male	0	0	0%	1	1	100%	8	8	100%	2	2	100%
		Female	0	0	0%	0	0	0%	2	2	100%	0	0	0%
	Cherry	Male	0	0	0%	0	0	0%	3	1	33%	1	1	100%
		Unknown	0	0	0%	0	0	0%	3	2	67%	0	0	0%
	Custer	Female	0	0	0%	0	0	0%	1	0	0%	0	0	0%
		Male	3	2	67%	1	1	100%	1	0	0%	3	3	100%
		Unknown	0	0	0%	1	1	100%	0	0	0%	0	0	0%
	Garfield	Male	0	0	0%	0	0	0%	2	2	100%	0	0	0%
D8		Female	0	0	0%	0	0	0%	8	8	100%	1	1	100%
	Holt	Male	0	0	0%	1	1	100%	14	13	93%	4	4	100%
		Unknown	0	0	0%	0	0	0%	0	0	0%	1	1	100%
	Howard	Female	0	0	0%	0	0	0%	1	1	100%	0	0	0%
	Помаги	Male	0	0	0%	0	0	0%	2	2	100%	1	0	0%
	Rock	Male	0	0	0%	0	0	0%	1	1	100%	0	0	0%
	KOCK	Unknown	0	0	0%	0	0	0%	1	1	100%	0	0	0%
	Sherman	Female	0	0	0%	0	0	0%	2	0	0%	0	0	0%
	Sherman	Male	0	0	0%	0	0	0%	6	2	33%	0	0	0%
	Valley-	Female	0	0	0%	0	0	0%	1	1	100%	0	0	0%
	Valley	Male	0	0	0%	1	1	100%	6	5	83%	0	0	0%

			Juvenile	e Cases a	ınd Adjı		n by Cas ounty	se Туре :	and Rac	e/Ethnio	city			
ict			Tra	affic Offe	nse	Sta	itus Offei	nse	M	isdemear	nor	Felony		
District	County	Race	# Cases	# Admit	% Admit	# Cases	# Admit	% Admit	# Cases	# Admit	% Admit	# Cases	# Admit	% Admit
	David	White	0	0	0%	0	0	0%	1	1	100%	0	0	0%
	Boyd	Unknown	0	0	0%	0	0	0%	2	2	100%	0	0	0%
	Brown	White	0	0	0%	1	1	100%	10	10	100%	2	2	100%
	Cherry	Am. Indian	0	0	0%	0	0	0%	3	3	100%	0	0	0%
		White	0	0	0%	0	0	0%	1	1	100%	0	0	0%
		Unknown	0	0	0%	0	0	0%	4	1	25%	1	1	100%
	Custer	White	3	2	67%	1	1	100%	2	0	0%	1	1	100%
		Unknown	0	0	0%	1	1	100%	0	0	0%	2	2	100%
D8	Garfield	Unknown	0	0	0%	0	0	0%	2	2	100%	0	0	0%
	11-14	White	0	0	0%	1	1	100%	22	21	95%	4	4	100%
	Holt	Unknown	0	0	0%	0	0	0%	0	0	0%	2	2	100%
	111	White	0	0	0%	0	0	0%	3	3	100%	0	0	0%
	Howard	Unknown	0	0	0%	0	0	0%	0	0	0%	1	0	0%
	Rock	Unknown	0	0	0%	0	0	0%	2	2	100%	0	0	0%
	Chamaan	White	0	0	0%	0	0	0%	6	2	33%	0	0	0%
	Sherman	Unknown	0	0	0%	0	0	0%	2	0	0%	0	0	0%
	37-11	White	0	0	0%	0	0	0%	5	4	80%	0	0	0%
	Valley	Unknown	0	0	0%	1	1	100%	2	2	100%	0	0	0%

Part (b) Juveniles Prosecuted in Adult Criminal Court - Case Type

Nebraska Revised Statute 24-1007 (b) Juveniles prosecuted in adult criminal court for felonies, misdemeanors, and traffic offenses. The information shall include juveniles sentenced to terms in adult jails and prisons and juveniles placed on adult probation.

Juveniles Prosecuted in Adult Criminal Court tables consist of criminal and traffic cases in county court and criminal cases in district court that reached the point of sentencing in 2016. Cases with multiple charges are counted once per case and reported as the most severe offense. Cases for juveniles ages 13 and below must be filed and stay in juvenile court; however, judges have the authority to allow these cases in criminal court. Therefore, only juveniles ages 14 through 17 at the time of the offense appear in adult criminal court data, with rare exceptions.

	Juveniles Prosecuted in Adult Criminal Court by Case Type District											
			Α	All Cases	T	raffic	Misde	emeanor	Fe	elony		
District Demographic		Cohort	#	% of Total*	#	% of Cohort	#	% of Cohort	#	% of Cohort		
	Age Group	17	5	100%	0	0%	1	100%	4	100%		
	Gender	Female	1	20%	0	0%	1	100%	0	0%		
D8	Gender	Male	4	80%	0	0%	0	0%	4	100%		
	D (F.1 + + +		3	100%	0	0%	1	100%	2	100%		
	Race/Ethnicity	Unknown	2		0		0		2			
District Total 5 100% 0 100% 1 100% 4 100%									100%			

^{*}Percent of total cases is calculated using the valid percent within the demographic (cases with unknown gender or unknown race/ethnicity are not included).

Jı	Juveniles Prosecuted in Adult Criminal Court by Case Type and Age Group County										
rict			All Cases	Traffic	Misdemeanor	Felony					
District	County	Cohort	# Cases	# Cases	# Cases	# Cases					
D8	Brown	17	5	0	1	4					

	Juveniles Prosecuted in Adult Criminal Court by Case Type and Gender County										
rict	County	0.1	All Cases	Traffic	Misdemeanor	Felony					
Dist		Cohort	# Cases	# Cases	# Cases	# Cases					
Do	Danazara	Female	1	0	1	0					
D8	Brown	Male	4	0	0	4					

	Juveniles Prosecuted in Adult Criminal Court by Case Type and Race/Ethnicity County										
rict			All Cases	Traffic	Misdemeanor	Felony					
District	County	Cohort	# Cases	# Cases	# Cases	# Cases					
De	Duarim	White	3	0	1	2					
D8	Brown	Unknown	2	0	0	2					

Part (b) Juveniles Prosecuted in Adult Criminal Court - Sentence

Nebraska Revised Statute 24-1007 (b) Juveniles prosecuted in adult criminal court for felonies, misdemeanors, and traffic offenses. The information shall include juveniles sentenced to terms in adult jails and prisons and juveniles placed on adult probation.

Juveniles Prosecuted in Adult Criminal Court tables include criminal and traffic cases in county court and criminal cases in district court that reached the point of sentencing in 2016. If multiple sentencing types occur within a case (ex. probation/jail), all sentencing types are included.

	Juveniles Prosecuted in Adult Criminal Court by Sentence District												
			Α	all Cases	Pro	bation		Jail	P	rison			
District Demographic		Cohort	#	% of Total*	#	% of Cohort	#	% of Cohort	#	% of Cohort			
	Age Group	14-15	2	18%	2	100%	0	0%	0	0%			
		17	9	82%	7	78%	2	22%	0	0%			
Do	Gender	Female	1	14%	1	100%	0	0%	0	0%			
D8		Male	6	86%	3	50%	3	50%	0	0%			
	Race/Ethnicity	White	3	100%	2	67%	1	33%	0	0%			
		Unknown	4		2	50%	2	50%	0	0%			
Di	District Total 7 100% 4 82% 3 18% 0 0%												

^{*}Percent of total cases is calculated using the valid percent within demographic (cases with unknown gender or unknown race/ethnicity are not included).

	Juveniles Prosecuted in Adult Criminal Court by Sentence and Age Group County										
District	County	Cahaut	All Cases	Probation	Jail	Prison					
District		Cohort	# Cases	# Cases	# Cases	# Cases					
D8	Brown	17	7	4	3	0					

Juveniles Prosecuted in Adult Criminal Court by Sentence and Gender County									
D: 4 : 4	County	Cabaut	All Cases	Probation	Jail	Prison			
District		Cohort	# Cases	# Cases	# Cases	# Cases			
Do	Danazara	Female	1	1	0	0			
D8	Brown	Male	6	3	3	0			

	Juveniles Prosecuted in Adult Criminal Court by Sentence and Race/Ethnicity County										
District	County	Cohort	All Cases	Probation	Jail	Prison					
District		Conort	# Cases	# Cases	# Cases	# Cases					
D8	Daggram	White	3	2	1	0					
Dø	Brown	Unknown	4	2	2	0					

Part (c) Motions to Transfer Courts and Transfers

Nebraska Revised Statute 24-1007 (c) The number of motions to transfer and the number of cases transferred to adult court from juvenile court and from adult criminal court to juvenile court.

The data for Motions to Transfer Cases and Cases Transferred consists of county court and district court adult criminal cases and county court and separate juvenile court juvenile cases within the same county. Motions to transfer cases and cases transferred that were entered in 2016 were included in the file. Cases may have been filed previously and transferred in 2016. There can be multiple motions to transfer a case and all are reported; transfers occur once per case.

	Motions to Transfer Courts and Transfers District											
Divi	D 1:			*	Court to Court			Adult Court to Juvenile Court				
District	Demographic	Cohort	Motion to	o Transfer	Trans	ferred	Motion to	Transfer	Trans	ferred		
			#	%	#	%	#	%	#	%		
		10 & Under	0	0%	0	0%	1	25%	3	16%		
	Age Group	11-13	0	0%	0	0%	2	50%	3	16%		
		14-15	1	13%	0	0%	0	0%	2	11%		
		16	3	38%	0	0%	0	0%	4	21%		
D8		17	4	50%	0	0%	1	25%	7	37%		
ه ط		Female	1	14%	0	0%	1	25%	3	18%		
	Gender	Male	6	86%	0	0%	3	75%	14	82%		
		Unknown	1	0%	0	0%	0	0%	2	0%		
	D /E4h : . ' :	White	5	100%	0	0%	1	100%	10	100%		
	Race/Ethnicity	Unknown	3	0%	0	0%	3	0%	9	0%		
Dis	District Total 8 100% 0 100% 4 100% 19 100%									100%		

	Motions to Transfer Courts and Transfers by Age Group County										
			Juvenile Court	to Adult Court	Adult Court to	Juvenile Court					
District	County	Cohort	Motion to Transfer	Transferred	Motion to Transfer	Transferred					
	Boyd	16	3	0	0	0					
	Brown	16	0	0	0	1					
		17	0	0	1	1					
	Cherry	14-15	0	0	0	1					
		11-13	0	0	2	3					
Do		10 & Under	0	0	1	3					
D8	C 1	16	0	0	0	2					
	Custer	17	0	0	0	3					
	TT 14	17	2	0	0	3					
	Holt	16	0	0	0	1					
	Sherman	14-15	1	0	0	1					
	Valley	17	2	0	0	0					

		Motions to Trans	fer Courts and County	Transfers by G	ender		
			Juvenile Court	to Adult Court	Adult Court to Juvenile Court		
District	County	Cohort	Motion to Transfer	Transferred	Motion to Transfer	Transferred	
	Boyd	Male	3	0	0	0	
	Brown	Female	0	0	0	1	
	DIOWII	Male	0	0	1	1	
	Cherry	Female	0	0	1	2	
		Male	0	0	2	3	
Do		Unknown	0	0	0	2	
D8	Custer	Male	0	0	0	5	
	TT 10	Female	1	0	0	0	
	Holt	Male	1	0	0	4	
	Sherman	Male	1	0	0	1	
	3.7. 11	Male	1	0	0	0	
	Valley	Unknown	1	0	0	0	

	Motions to Transfer Courts and Transfers by Race/Ethnicity County											
			Juvenile Court	to Adult Court	Adult Court to Juvenile Court							
District	County	Cohort	Motion to Transfer	Transferred	Motion to Transfer	Transferred						
	Boyd	Unknown	3	0	0	0						
	Brown	White	0	0	1	2						
	Cherry	Unknown	0	0	3	7						
Do	C 1	White	0	0	0	3						
D8	Custer	Unknown	0	0	0	2						
	Holt	White	2	0	0	4						
	Sherman	White	1	0	0	1						
	Valley White		2	0	0	0						

Part (d) Probation - Cases

Nebraska Revised Statute 24-1007 (d) Juveniles placed on juvenile probation, the number of juveniles on probation in out-of-home care, the number of juveniles completing probation, the number of motions to revoke probation and probation revocations, and the average length of time on probation.

Juvenile Probation Activity - <u>Cases</u> tables consist of juvenile probation cases in county court and separate juvenile court that had the following activities during the year: placed on probation, out-of-home placement, motions to revoke, probation revoked, or satisfactory release. Probation cases may have multiple motions to revoke probation and multiple probation revocations. Cases may have been ordered to probation in previous years. All probation types are included.

	Juvenile Probation Activity - Cases District												
Dis-	Demo-	Cohort	Placed on Probation		Out-of-home Placement		Motions to Revoke			ation oked	Satisfactory Release		
trict	graphic	Conort	# of Cases	% of Total*	# of Cases	% of Total*	# of Cases	% of Total*	# of Cases	% of Total*	# of Cases	% of Total*	
		10 & under	2	3%	0	0%	0	0%	0	0%	3	5%	
		11-13	16	24%	3	30%	0	0%	0	0%	7	11%	
	Age Group	14-15	21	31%	4	40%	9	56%	0	0%	30	46%	
		16	14	21%	1	10%	6	38%	3	100%	13	20%	
		17	15	22%	2	20%	1	6%	0	0%	12	18%	
		F	13	20%	1	10%	2	13%	0	0%	16	26%	
D8	Gender	M	51	80%	9	90%	14	88%	3	100%	46	74%	
		Unknown	4		0		0		0		3		
		Am. Indian	0	0%	0	0%	0	0%	0	0%	0	0%	
	Race/	Hispanic	0	0%	0	0%	0	0%	0	0%	4	9%	
	Ethnic- ity	White	51	100%	4	100%	8	100%	0	0%	41	91%	
		Unknown	16		6		8		3		15		
	Dist	rict Total	67	100%	10	100%	16	100%	3	100%	60	100%	

^{*}Percent of total cases is calculated using the valid percent (cases with unknown gender or unknown race/ethnicity are not included).

		Juver	nile Probation by Age Cou		ses		
District	County	Age Group	Placed on Probation	Out-of-home Placement	Motions to Revoke	Probation Revoked	Satisfactory Release
		11-13	2	1	0	0	0
	David	14-15	1	0	0	0	0
	Boyd	16	0	0	0	3	0
		17	2	0	0	0	0
	Brown	11-13	2	0	0	0	0
		14-15	5	0	0	0	2
		16	4	0	0	0	4
		17	3	0	1	0	2
	Cherry	10 & under	2	0	0	0	3
		11-13	2	0	0	0	3
		14-15	1	0	0	0	6
		17	0	0	0	0	1
	Custer	11-13	1	1	0	0	2
		14-15	3	3	5	0	6
D8		16	4	1	2	0	3
		17	5	1	0	0	6
	Holt	11-13	7	1	0	0	1
		14-15	8	1	3	0	14
		16	5	0	3	0	5
		17	3	0	0	0	2
	Howard	11-13	2	0	0	0	0
		14-15	0	0	1	0	0
		16	1	0	0	0	0
		17	1	0	0	0	1
	Keya Paha	16	0	0	1	0	1
	Rock	14-15	2	0	0	0	1
	Sherman	11-13	0	0	0	0	1
		14-15	1	0	0	0	1
		17	1	1	0	0	0

Juvenile Probation Activity - Cases by Gender County											
District	County	Gender	Placed on Probation	Out-of-home Placement	Motions to Revoke	Probation Revoked	Satisfactory Release				
	David	Female	2	0	0	0	0				
	Boyd	Male	3	1	0	3	0				
	Brown	Female	2	0	0	0	3				
	DIOWII	Male	12	0	1	0	5				
		Female	2	0	0	0	5				
	Cherry	Male	1	0	0	0	6				
		Unknown	2	0	0	0	2				
	Custer	Female	0	0	1	0	2				
		Male	12	6	6	0	15				
D8		Unknown	1	0	0	0	0				
		Female	5	1	1	0	6				
	Holt	Male	18	1	5	0	15				
		Unknown	0	0	0	0	1				
	Howard	Female	2	0	0	0	0				
	Howard	Male	2	0	1	0	1				
	Keya Paha	Male	0	0	1	0	1				
	Rock	Male	1	0	0	0	1				
	KOCK	Unknown	1	0	0	0	0				
-	Sherman	Male	2	1	0	0	2				

	Juvenile Probation Activity - Cases by Race/Ethnicity County											
District	County	Race/Ethnicity	Placed on Probation	Out-of-home Placement	Motions to Revoke	Probation Revoked	Satisfactory Release					
	David	White	3	1	0	0	0					
	Boyd	Unknown	2	0	0	3	0					
	Brown	White	14	0	1	0	8					
		Am. Indian	1	0	0	0	5					
	Cherry	White	1	0	0	0	4					
		Unknown	3	0	0	0	4					
		Hispanic	0	0	0	0	2					
	Custer	White	4	0	0	0	10					
D8		Unknown	9	6	7	0	5					
		Hispanic	0	0	0	0	2					
	Holt	White	23	2	6	0	15					
		Unknown	0	0	0	0	5					
	Howard	White	4	0	0	0	1					
	пожага	Unknown	0	0	1	0	0					
	Keya Paha	White	0	0	1	0	1					
	Rock	Unknown	2	0	0	0	1					
	Sherman	White	2	1	0	0	2					

Part (d) Probation - Youth

Nebraska Revised Statute 24-1007 (d) Juveniles placed on juvenile probation, the number of juveniles on probation in out-of-home care, the number of juveniles completing probation, the number of motions to revoke probation and probation revocations, and the average length of time on probation.

The Juvenile Probation Activity - <u>Youth</u> data is provided from the Administrative Office of Probation's case management system, Nebraska Probation Application for Community Safety (NPACS). The table reports the number and percent of youth with various activity during the year. Youth are counted once in each category, regardless of the number of out-of-home placements, motions to revoke, or cases they may have in the court system. Age groups report age at the time of arrest, with the exception of the average length of probation, which reports age at the time of exit from probation.

				,	Juvenile		ion Activ	vity - Yo	outh					
District	Demo-	Cohort	Place Proba		Out-of Places	f-home ment ²	Motio Revo			ation ked ⁴		actory ase ⁵	_	e Length bation*
Dist	graphic	Conort	# of Youth	% of Total	# of Youth	% of Total	# of Youth	% of Total	# of Youth	% of Total	# of Youth	% of Total	# of Youth	Months
		11-13	6	18%	1	5%	0	0%	0	0%	4	6%	4	8.5
		14-15	10	29%	4	21%	0	0%	0	0%	9	13%	11	9.7
	Ago Croun	16	4	12%	4	21%	2	15%	0	0%	14	19%	14	14.1
	Age Group	17	11	32%	6	32%	5	38%	1	20%	18	25%	18	13.6
		18	3	9%	4	21%	6	46%	4	80%	27	38%	37	15.1
		Female	9	26%	5	26%	2	15%	1	20%	23	32%	24	14.0
	Gender	Male	25	74%	14	74%	11	85%	4	80%	49	68%	60	13.5
D8	Gender	Am. Indian	2	6%	0	0%	0	0%	0	0%	6	8%	6	22.7
		Black	1	3%	2	11%	0	0%	0	0%	2	3%	2	12.0
	Race	White	29	85%	16	84%	12	92%	5	100%	57	79%	69	13.0
		Other	2	6%	1	5%	1	8%	0	0%	7	10%	7	13.1
	Ethnicity	Hispanic Origin	2	6%	1	5%	1	8%	0	0%	7	10%	7	13.1
	Ethnicity	Non-His- panic	32	94%	18	95%	12	92%	5	100%	65	90%	77	13.7
	Distric	t Total	34	100%	19	100%	13	100%	5	100%	72	100%	84	13.7

^{*}The Juvenile Court's jurisdicition terminates at the age of majority. The age group for 18 year olds average length of probation includes 18 and 19 year olds.

¹ Age at which the probation term began. ² Age at the first admission to out-of-home placement.

³ Age as of the file date for motion to revoke. ⁴ Age as of the disposition date for motion to revoke.

⁵ Age as of the disposition date for discharge from probation.

^{*}The Juvenile Court's jurisdicition terminates at the age of majority. The age group for 18 year olds average length of probation includes 18 and 19 year olds.

Youth Level of Service/Case Management Inventory (YLS/CMI) is an assessment tool used to determine the level of risk and appropriate placement for youth on probation. The following table shows the classification results of youth upon entry and exit from probation.

	Classification based on Youth Level of Service/ Case Management Inventory Level										
District	Risk Category	Initial Cla	ssification	Final Classification							
District	Tribit Gutegory	#	%	#	%						
	Juvenile Community-Based Resource (Low, Moderate Low Risk)	22	65%	64	76%						
D8	Juvenile Community-Based Intervention (High, Moderate High Risk)	12	35%	20	24%						
	Total Youth	34	100%	84	100%						

^{*}No YLS/CMI assessment completed prior to termination of probation due to a brief probation term or successful completion of pre-adjudicated services.

As a part of the Interstate Compact on the Placement of Children (ICPC), Nebraska monitors youth from out of state. These are notated in county tables as "out of state."

	Juvenile Probation Activity - Youth by Age Group County											
Dis- trict	County	Cohort	Placed on Probation ¹	Out-of- home Placement ²	Motions to Revoke ³	Probation Revoked ⁴	Satisfactory Release ⁵	Average I Proba	Length of ation*			
			# of Youth	# of Youth	# of Youth	# of Youth	# of Youth	# of Youth	Months			
		14-15	1	1	0	0	0	0	0.0			
	Boyd	17	1	0	0	0	0	0	0.0			
		18	0	2	2	2	0	3	12.3			
	Brown	11-13	1	0	0	0	0	0	0.0			
		14-15	3	0	0	0	1	1	2.0			
		16	2	0	0	0	0	0	0.0			
D8		17	1	0	2	0	2	2	10.5			
Do		18	0	0	1	1	3	3	16.0			
		11-13	2	0	0	0	1	1	11.0			
		14-15	1	1	0	0	3	3	5.3			
	Cherry	16	0	0	0	0	2	2	5.0			
	Cherry	17	0	0	0	0	1	1	19.0			
		18	0	0	1	1	2	7	26.0			
		19	0	0	0	0	2	0	0.0			

¹ Age at which the probation term began. ² Age at the first admission to out-of-home placement.

³ Age as of the file date for motion to revoke. ⁴ Age as of the disposition date for motion to revoke.

⁵ Age as of the disposition date for discharge from probation.

^{*}The Juvenile Court's jurisdicition terminates at the age of majority. The age group for 18 year olds average length of probation includes 18 and 19 year olds.

		,	Juvenile Prol	bation Activi		y Age Grou	p		
				Cou	nty				
Dis- trict	County	Cohort	Placed on Probation ¹	Out-of- home Placement ²	Motions to Revoke ³	Probation Revoked ⁴	Satisfactory Release ⁵	Average l Proba	
			# of Youth	# of Youth	# of Youth	# of Youth	# of Youth	# of Youth	Months
		11-13	0	0	0	0	1	1	8.0
		14-15	0	1	0	0	3	3	12.7
	Custer	16	0	3	1	0	6	6	17.7
	Custer	17	3	2	0	0	2	2	19.5
		18	2	0	0	0	3	13	9.0
		19	0	0	0	0	7	0	0.0
	Garfield	18	0	1	0	0	2	2	12.0
	Holt	11-13	3	1	0	0	1	1	5.0
		14-15	4	1	0	0	1	1	18.0
		16	1	0	0	0	2	2	17.5
Do		17	5	4	2	1	12	12	13.3
D8 Cont.		18	1	1	2	0	6	7	16.1
Cont.		19	0	0	0	0	1	0	0.0
		14-15	1	0	0	0	0	0	0.0
	Howard	16	1	1	1	0	1	1	13.0
		17	0	0	1	0	1	1	6.0
	Keya Paha	18	0	0	0	0	1	2	18.0
	Out of State	11-13	0	0	0	0	1	1	10.0
	Rock	14-15	0	0	0	0	0	2	0.0
	KOCK	16	0	0	0	0	2	2	10.5
		14-15	0	0	0	0	1	1	13.0
	Sherman	16	0	0	0	0	1	1	13.0
		17	1	0	0	0	0	0	0.0

¹ Age at which the probation term began. ² Age at the first admission to out-of-home placement.

³ Age as of the file date for motion to revoke. ⁴ Age as of the disposition date for motion to revoke.

⁵Age as of the disposition date for discharge from probation.

^{*}The Juvenile Court's jurisdicition terminates at the age of majority. The age group for 18 year olds average length of probation includes 18 and 19 year olds.

	Juvenile Probation Activity - Youth by Gender County											
District	County	Cohort	Placed on Probation	Out-of- home Placement	Motions to Revoke	Probation Revoked	Satisfacto- ry Release	Average l Proba	Length of ation*			
			# of Youth	# of Youth	# of Youth	# of Youth	# of Youth	# of Youth	Months			
	Doved	Female	1	1	1	1	0	0	0.0			
	Boyd	Male	1	2	1	1	0	3	12.3			
	Brown	Female	0	0	0	0	2	2	10.5			
	Drown	Male	7	0	3	1	4	4	12.5			
	Cherry	Female	2	1	0	0	6	6	20.2			
		Male	1	0	1	1	5	8	14.6			
	Custer	Female	0	1	0	0	2	3	13.0			
		Male	5	5	1	0	20	22	12.2			
D8	Garfield	Female	0	1	0	0	2	2	12.0			
ه ط	Holt	Female	5	1	1	0	8	8	11.6			
	пон	Male	9	6	3	1	15	15	15.8			
	Harvand	Female	1	0	0	0	1	1	13.0			
	Howard	Male	1	1	2	0	1	1	6.0			
	Keya Paha	Male	0	0	0	0	1	2	18.0			
	Out of State	Female	0	0	0	0	1	1	10.0			
	Dogle	Female	0	0	0	0	1	1	14.0			
	Rock	Male	0	0	0	0	1	3	7.0			
	Sherman	Male	1	0	0	0	2	2	13.0			

	Juvenile Probation Activity - Youth by Race County											
District	County	Cohort	Placed on Probation	Out-of- home Placement	Motions to Revoke	Probation Revoked	Satisfacto- ry Release	Average l Proba	Length of ation*			
			# of Youth	# of Youth	# of Youth	# of Youth	# of Youth	# of Youth	Months			
	Boyd	Black	1	1	0	0	0	0	0.0			
	Боуц	White	1	2	2	2	0	3	12.3			
	Brown	White	7	0	3	1	6	6	11.8			
	Cherry	Am. Indian	1	0	0	0	5	5	25.6			
		White	1	1	1	1	5	8	13.1			
		Other	1	0	0	0	1	1	5.0			
	Custer	Am. Indian	0	0	0	0	1	1	8.0			
		White	5	6	1	0	18	21	11.7			
		Other	0	0	0	0	3	3	18.3			
D8	Garfield	Black	0	1	0	0	2	2	12.0			
		Am. Indian	1	0	0	0	0	0	0.0			
	Holt	White	12	7	4	1	21	21	14.7			
		Other	1	0	0	0	2	2	11.0			
	Howard	White	2	0	1	0	2	2	9.5			
	Howard	Other	0	1	1	0	0	0	0.0			
	Keya Paha	White	0	0	0	0	1	2	18.0			
	Out of State	Other	0	0	0	0	1	1	10.0			
	Rock	White	0	0	0	0	2	4	10.5			
	Sherman	White	1	0	0	0	2	2	13.0			

	Juvenile Probation Activity - Youth by Ethnicity County													
District	County	Cohort	Placed on Probation	Out-of- home Placement	Motions to Revoke	Probation Revoked	Satisfactory Release	Average L Probat						
			# of Youth	# of Youth	# of Youth	# of Youth	# of Youth	# of Youth	Months					
	Boyd	Non-Hispanic	2	3	2	2	0	3	12.33					
	Brown	Non-Hispanic	7	0	3	1	6	6	11.83					
	Cherry	Hispanic Origin	1	0	0	0	1	1	5.00					
	Cherry	Non-Hispanic	2	1	1	1	10	13	17.92					
	Custer	Hispanic Origin	0	0	0	0	3	3	18.33					
		Non-Hispanic	5	6	1	0	19	22	11.50					
	Garfield	Non-Hispanic	0	1	0	0	2	2	12.00					
D8	Holt	Hispanic Origin	1	0	0	0	2	2	11.00					
	Holt	Non-Hispanic	13	7	4	1	21	21	14.67					
	Howard	Hispanic Origin	0	1	1	0	0	0	0					
	Howard	Non-Hispanic	2	0	1	0	2	2	9.50					
	Keya Paha	Non-Hispanic	0	0	0	0	1	2	18.00					
	Out of State	Hispanic Origin	0	0	0	0	1	1	10.00					
	Rock	Non-Hispanic	0	0	0	0	2	4	10.50					
	Sherman	Non-Hispanic	1	0	0	0	2	2	13.00					

Part (e) Juveniles Access to Counsel

Nebraska Revised Statute 24-1007 (e) juveniles with and without access to counsel in juvenile and adult court, both appointed and retained.

The Juveniles Access to Counsel table displays the percent of juveniles represented by an attorney in criminal cases from county court and district court and juvenile cases from county court and separate juvenile court. Data includes new cases filed and cases transfered from one county to another during calendar year 2016. Cases filed in 2016 may not have reached the sentencing/adjudication stage of proceedings.

	Juveniles Access to Counsel District Criminal Court Cases Juvenile Court Cases												
				Criminal C	Court Cases			Juvenile C	ourt Cases				
District	Demo- graphic	Cohort	Total Criminal Court Cases	# Without Counsel	# With Counsel	% With Counsel	Total Juvenile Court Cases	# Without Counsel	# With Counsel	% With Counsel			
		10 and under	3	0	3	100%	6	2	4	67%			
	Age Group	11-13	3	0	3	100%	19	5	14	74%			
		14-15	12	10	2	17%	27	18	9	33%			
		16	24	21	3	13%	19	12	7	37%			
		17	66	57	9	14%	28	14	14	50%			
D8		Female	36	32	4	11%	20	12	8	40%			
	Gender	Male	66	53	13	20%	73	38	35	48%			
		Unknown	6	3	3	50%	6	1	5	83%			
		Am. Indian	5	5	0	0%	4	0	4	100%			
	Race/Eth-	Hispanic	2	2	0	0%	1	0	1	100%			
	nicity	White	72	62	10	14%	69	39	30	43%			
		Unknown	29	19	10	34%	25	12	13	52%			
Disti	rict Total		108	88	20	19%	99	51	48	48%			

	Juveniles Access to Counsel by Age Group County													
				Criminal (Court Cases			Juvenile Co	urt Cases					
District	County	Cohort	Total Cases	# Without Counsel	# With Counsel	% With Counsel	Total Cases	# Without Counsel	# With Counsel	% With Counsel				
	Boyd	11-13	0	0	0	0%	1	0	1	100%				
		14-15	0	0	0	0%	2	1	1	50%				
Do		11-13	0	0	0	0%	1	0	1	100%				
D8	D.	14-15	0	0	0	0%	5	3	2	40%				
	Brown	16	1	1	0	0%	4	4	0	0%				
		17	7	2	5	71%	3	1	2	67%				

			Juven	iles Access t	o Counsel b County	y Age Grou	P			
				Criminal (Court Cases			Juvenile Co	urt Cases	
District	County	Cohort	Total Cases	# Without Counsel	# With Counsel	% With Counsel	Total Cases	# Without Counsel	# With Counsel	% With Counsel
		10 and under	3	0	3	100%	3	0	3	100%d
		11-13	3	0	3	100%	4	0	4	100%
	Cherry	14-15	5	4	1	20%	1	0	1	100%
		16	2	2	0	0%	0	0	0	0%
		17	7	7	0	0%	1	0	1	100%
-		11-13	0	0	0	0%	1	1	0	0%
	0. 1	14-15	1	1	0	0%	2	2	0	0%
	Custer	16	4	4	0	0%	4	0	4	100%
		17	14	14	0	0%	5	1	4	80%
	0 6 11	16	1	1	0	0%	1	1	0	0%
	Garfield	17	2	2	0	0%	1	1	0	0%
		10 and under	0	0	0	0%	1	0	1	100%
		11-13	0	0	0	0%	10	4	6	60%
nued	Holt	14-15	2	1	1	50%	8	4	4	50%
D8 Continued		16	8	7	1	13%	5	3	2	40%
08 C		17	18	16	2	11%	9	5	4	44%
Д		10 and under	0	0	0	0%	1	1	0	0%
		11-13	0	0	0	0%	2	0	2	100%
	Howard	14-15	4	4	0	0%	0	0	0	0%
		16	6	5	1	17%	1	1	0	0%
		17	11	11	0	0%	1	1	0	0%
	Loup	16	1	1	0	0%	0	0	0	0%
	Rock	14-15	0	0	0	0%	2	2	0	0%
		14-15	0	0	0	0%	3	3	0	0%
	Sherman	16	1	0	1	100%	4	3	1	25%
		17	4	3	1	25%	1	0	1	100%
	37 11	10 and under	0	0	0	0%	1	1	0	0%
	Valley	14-15	0	0	0	0%	4	3	1	25%
		17	3	2	1	33%	7	5	2	29%

	Juveniles Access to Counsel by Gender County Criminal Court Cases Juvenile Court Cases													
				Criminal (Court Cases			Juvenile Co	urt Cases					
District	County	Cohort	Total Cases	# Without Counsel	# With Counsel	% With Counsel	Total Cases	# Without Counsel	# With Counsel	% With Counsel				
	Boyd	Male	0	0	0	0%	3	1	2	67%				
	D	Female	3	2	1	33%	2	2	0	0%				
	Brown	Male	5	1	4	80%	11	6	5	45%				
		Female	9	7	2	22%	2	0	2	100%				
	Cherry	Male	9	6	3	33%	4	0	4	100%				
		Unknown	2	0	2	100%	3	0	3	100%				
		Female	6	6	0	0%	1	1	0	0%				
	Custer	Male	13	13	0	0%	10	3	7	70%				
		Unknown	0	0	0	0%	1	0	1	100%				
	Garfield	Male	3	3	0	0%	2	2	0	0%				
	Guinia	Female	8	8	0	0%	11	7	4	36%				
D8	Holt	Male	20	16	4	20%	21	9	12	57%				
D8		Unknown	0	0	0	0%	1	0	1	100%				
		Female	6	5	1	17%	1	0	1	100%				
	Howard	Male	12	12	0	0%	4	3	1	25%				
		Unknown	3	3	0	0%	0	0	0	0%				
	Loup	Female	1	1	0	0%	0	0	0	0%				
	D1-	Male	0	0	0	0%	1	1	0	0%				
	Rock	Unknown	0	0	0	0%	1	1	0	0%				
	Sherman	Female	2	2	0	0%	2	1	1	50%				
	Sherman	Male	3	1	2	67%	6	5	1	17%				
		Female	1	1	0	0%	1	1	0	0%				
	Valley	Male	1	1	0	0%	11	8	3	27%				
		Unknown	1	0	1	100%	0	0	0	0%				

	Juveniles Access to Counsel by Race/Ethnicity County Criminal Court Cases Juvenile Court Cases												
				Criminal (Court Cases			Juvenile Co	urt Cases				
District	County	Cohort	Total Cases	# Without Counsel	# With Counsel	% With Counsel	Total Cases	# Without Counsel	# With Counsel	% With Counsel			
	D 1	White	0	0	0	0%	1	1	0	0%			
	Boyd	Unknown	0	0	0	0%	2	0	2	100%			
	Th.	White	6	3	3	50%	13	8	5	38%			
	Brown	Unknown	2	0	2	100%	0	0	0	0%			
		Am. Indian	5	5	0	0%	3	0	3	100%			
	Cherry	White	1	1	0	0%	1	0	1	100%			
		Unknown	14	7	7	50%	5	0	5	100%			
	0 1	White	18	18	0	0%	8	3	5	63%			
	Custer	Unknown	1	1	0	0%	4	1	3	75%			
	Garfield	White	2	2	0	0%	0	0	0	0%			
		Unknown	1	1	0	0%	2	2	0	0%			
Do		Am. Indian	0	0	0	0%	1	0	1	100%			
D8	TT 10	Hispanic	1	1	0	0%	1	0	1	100%			
	Holt	White	27	23	4	15%	29	16	13	45%			
		Unknown	0	0	0	0%	2	0	2	100%			
		Hispanic	1	1	0	0%	0	0	0	0%			
	Howard	White	11	10	1	9%	3	2	1	33%			
		Unknown	9	9	0	0%	2	1	1	50%			
	Loup	Unknown	1	1	0	0%	0	0	0	0%			
	Rock	Unknown	0	0	0	0%	2	2	0	0%			
	Charre	White	5	3	2	40%	6	4	2	33%			
	Sherman	Unknown	0	0	0	0%	2	2	0	0%			
	3.7.11	White	2	2	0	0%	8	5	3	38%			
	Valley	Unknown	1	0	1	100%	4	4	0	0%			

Part (a) Adjudication of Juvenile Petitions

Nebraska Revised Statute 24-1007 (a) Juveniles prosecuted in juvenile court under subdivision (1), (2), (3), or (4) of section 43-247, including the total number of filings and adjudications.

The Juvenile Petitions and Adjudications tables report the number of new juvenile cases and corresponding percent of adjudications by case type and demographic for cases filed in 2016. The data consists of both county court and separate juvenile court cases. Cases with multiple charges, pleas or findings are counted once per case. Supplemental petitions are not included in this data set. Cases filed in November or December of 2016 may not have reached the adjudication stage of proceedings.

		Nı	umber	of Juve	nile Ca	ses an Disti	-	lication	by Cas	е Туре			
Dis-	Demo-	Tı	raffic Offe	nse	St	atus Offei	nse	M	isdemean	or		Felony	
trict	graphic	# Cases	# Admit	% Admit	# Cases	# Admit	% Admit	# Cases	# Admit	% Admit	# Cases	# Admit	% Admit
	10 and under	0	0	0%	0	0	0%	0	0	0%	1	1	100%
	11-13	0	0	0%	11	10	91%	38	26	68%	5	3	60%
	14-15	0	0	0%	27	23	85%	125	91	73%	32	24	75%
	16	0	0	0%	12	9	75%	114	83	73%	26	16	62%
	17	0	0	0%	5	4	80%	147	107	73%	4	1	25%
	Unknown	0	0	0%	0	0	0%	2	2	100%	0	0	0%
D9	Female	0	0	0%	26	22	85%	105	79	75%	7	6	86%
	Male	0	0	0%	29	24	83%	320	229	72%	59	37	63%
	Unknown	0	0	0%	0	0	0%	1	1	100%	2	2	100%
	Am. Indian	0	0	0%	0	0	0%	2	2	100%	0	0	0%
	Black	0	0	0%	0	0	0%	2	1	50%	0	0	0%
	Hispanic	0	0	0%	0	0	0%	13	12	92%	3	2	67%
	White	0	0	0%	7	7	100%	38	32	84%	14	11	79%
	Unknown	0	0	0%	48	39	81%	371	262	71%	51	32	63%
Dis	trict Total	0	0	0%	55	46	84%	426	309	73%	68	45	66%

	Juvenile Cases and Adjudication by Case Type and Age Group County													
ţţ		Λ	Tra	affic Offe	nse	Sta	itus Offei	nse	M	isdemear	or		Felony	
District	County	Age Group	# Cases	# Admit	% Admit									
		10 and under	0	0	0%	0	0	0%	0	0	0%	1	1	100%
	Buffalo	11-13	0	0	0%	1	1	100%	9	9	100%	2	1	50%
		14-15	0	0	0%	4	4	100%	18	15	83%	10	7	70%
		16	0	0	0%	1	1	100%	16	14	88%	10	7	70%
D9		17	0	0	0%	4	3	75%	19	14	74%	3	1	33%
		11-13	0	0	0%	10	9	90%	29	17	59%	3	2	67%
		14-15	0	0	0%	23	19	83%	107	76	71%	22	17	77%
	Hall	16	0	0	0%	11	8	73%	98	69	70%	16	9	56%
	Tran	17	0	0	0%	1	1	100%	128	93	73%	1	0	0%
		Un- known	0	0	0%	0	0	0%	2	2	100%	0	0	0%

	Juvenile Cases and Adjudication by Case Type and Gender County													
ict			Traffic Offense		nse	Status Offense			Misdemeanor			Felony		
istri	County	Gender	#	#	%	#	#	%	#	#	%	#	#	%
Ω			Cases	Admit	Admit	Cases	Admit	Admit	Cases	Admit	Admit	Cases	Admit	Admit
	Buffalo	Female	0	0	0%	5	4	80%	21	18	86%	4	3	75%
	Dullalo	Male	0	0	0%	5	5	100%	41	34	83%	22	14	64%
D9		Female	0	0	0%	21	18	86%	84	61	73%	3	3	100%
	Hall	Male	0	0	0%	24	19	79%	279	195	70%	37	23	62%
		Unknown	0	0	0%	0	0	0%	1	1	100%	2	2	100%

	Juvenile Cases and Adjudication by Case Type and Race/Ethnicity County													
ij			Tra	affic Offe	nse	Sta	itus Offei	nse	M	isdemear	nor		Felony	
District	County	Race	# Cases	# Admit	% Admit									
		Am. Indian	0	0	0%	0	0	0%	1	1	100%	0	0	0%
	Buffalo	Black	0	0	0%	0	0	0%	1	0	0%	0	0	0%
		Hispanic	0	0	0%	0	0	0%	10	9	90%	3	2	67%
		White	0	0	0%	7	7	100%	38	32	84%	14	11	79%
D9		Unknown	0	0	0%	3	2	67%	12	10	83%	9	4	44%
		Am. Indian	0	0	0%	0	0	0%	1	1	100%	0	0	0%
	Hall	Black	0	0	0%	0	0	0%	1	1	100%	0	0	0%
		Hispanic	0	0	0%	0	0	0%	3	3	100%	0	0	0%
		Unknown	0	0	0%	45	37	82%	359	252	70%	42	28	67%

Part (b) Juveniles Prosecuted in Adult Criminal Court - Case Type

Nebraska Revised Statute 24-1007 (b) Juveniles prosecuted in adult criminal court for felonies, misdemeanors, and traffic offenses. The information shall include juveniles sentenced to terms in adult jails and prisons and juveniles placed on adult probation.

Juveniles Prosecuted in Adult Criminal Court tables consist of criminal and traffic cases in county court and criminal cases in district court that reached the point of sentencing in 2016. Cases with multiple charges are counted once per case and reported as the most severe offense. Cases for juveniles ages 13 and below must be filed and stay in juvenile court; however, judges have the authority to allow these cases in criminal court. Therefore, only juveniles ages 14 through 17 at the time of the offense appear in adult criminal court data, with rare exceptions.

	Juveniles Prosecuted in Adult Criminal Court by Case Type District													
			A	All Cases	T	raffic	Misde	emeanor	Fe	elony				
District	Demographic	Cohort	#	% of Total*	#	% of Cohort	#	% of Cohort	#	% of Cohort				
		14-15	1	4%	0	0%	1	8%	0	0%				
	Age Group	16	5	20%	2	100%	2	17%	1	9%				
		17	19	76%	0	0%	9	75%	10	91%				
	Gender	Female	5	20%	0	0%	4	33%	1	9%				
D9	Gender	Male	20	80%	2	100%	8	67%	10	91%				
		Asian/P.I.	1	5%	0	0%	1	10%	0	0%				
	D /E41 : -:4	Hispanic	4	20%	0	0%	2	20%	2	25%				
	Race/Ethnicity	White	15	75%	2	0%	7	70%	6	75%				
		Unknown	5		0		2		3					
Dis	District Total 25 100% 2 100% 12 100% 11 100%													

^{*}Percent of total cases is calculated using the valid percent within the demographic (cases with unknown gender or unknown race/ethnicity are not included).

Jı	ıveniles Prosecı	ıted in Adul	t Criminal Co County	•	Type and Age	Group					
rict			All Cases	Traffic	Misdemeanor	Felony					
District	County Cohort # Cases # Cases # Cases # Cases										
	Buffalo	14-15	1	0	1	0					
D9		16	5	2	2	1					
D9		17	11	0	6	5					
	Hall	17	8	0	3	5					

	Juveniles Prosecuted in Adult Criminal Court by Case Type and Gender County											
rict	All Cases Traffic Misdemeanor Felon											
District	County	Cohort	# Cases	# Cases	# Cases							
	D#-1-	Female	3	0	2	1						
Do	Buffalo	Male	14	2	7	5						
D9	Hall	Female	2	0	2	0						
	паш	Male	6	0	1	5						

Juveniles Prosecuted in Adult Criminal Court by Case Type and Race/Ethnicity County											
rict		0.1	All Cases	Traffic	Misdemeanor	Felony					
District	County	Cohort	# Cases	# Cases	# Cases	# Cases					
	Buffalo	White	12	2	7	3					
	Dullaio	Unknown	5	0	2	3					
D9		Asian	1	0	1	0					
	Hall	Hispanic	4	0	2	2					
		White	3	0	0	3					

Part (b) Juveniles Prosecuted in Adult Criminal Court - Sentence

Nebraska Revised Statute 24-1007 (b) Juveniles prosecuted in adult criminal court for felonies, misdemeanors, and traffic offenses. The information shall include juveniles sentenced to terms in adult jails and prisons and juveniles placed on adult probation.

Juveniles Prosecuted in Adult Criminal Court tables include criminal and traffic cases in county court and criminal cases in district court that reached the point of sentencing in 2016. If multiple sentencing types occur within a case (ex. probation/jail), all sentencing types are included.

	Juveniles Prosecuted in Adult Criminal Court by Sentence District													
All Cases Probation Jail Prison														
District	Demographic	Cohort	#	% of Total*	#	% of Cohort	#	% of Cohort	#	% of Cohort				
A . C		16	3	6%	1	33%	0	0%	2	67%				
	Age Group	17	45	94%	29	64%	12	27%	4	9%				
	Gender	Female	6	18%	5	83%	1	17%	0	0%				
Do		Male	27	82%	18	67%	7	26%	2	7%				
D9		Asian/P.I.	1	4%	1	100%	0	0%	0	0%				
	D /E41 : -:4	Hispanic	5	19%	4	80%	1	20%	0	0%				
	Race/Ethnicity	White	20	77%	14	70%	6	30%	0	0%				
		Unknown	7		4	57%	1	14%	2	29%				
Dis	strict Total		33	100%	23	63%	8	25%	2	13%				

^{*}Percent of total cases is calculated using the valid percent within demographic (cases with unknown gender or unknown race/ethnicity are not included).

Juveniles Prosecuted in Adult Criminal Court by Sentence and Age Group County											
District	Country	Cohort	All Cases	Probation	Jail	Prison					
District	County	Collort	# Cases	# Cases	# Cases						
		14-15	1	1	0	0					
Do	Buffalo	16	6	5	0	1					
D9		17	16	10	5	1					
	Hall	17	10	7	3	0					

Juveniles Prosecuted in Adult Criminal Court by Sentence and Gender County										
District	Country	Cohort	All Cases	Probation	Jail	Prison				
District County Cohort # Cases # Cases # Cases # Cases										
	D., C.1.	Female	4	3	1	0				
Do	Buffalo	Male	19	13	4	2				
D9	TT-11	Female	2	2	0	0				
	Hall	Male	8	5	3	0				

Juveniles Prosecuted in Adult Criminal Court by Sentence and Race/Ethnicity County											
District	County	Cohort	All Cases	Probation	Jail	Prison					
District	District County Cohort # Cases # Cases # Cases # Cases										
	Buffalo	White	16	12	4	0					
	Dullalo	Unknown	7	4	1	2					
D9		Asian/P.I.	1	1	0	0					
	Hall	Hispanic	5	4	1	0					
		White	4	2	2	0					

Part (c) Motions to Transfer Courts and Transfers

Nebraska Revised Statute 24-1007 (c) The number of motions to transfer and the number of cases transferred to adult court from juvenile court and from adult criminal court to juvenile court.

The data for Motions to Transfer Cases and Cases Transferred consists of county court and district court adult criminal cases and county court and separate juvenile court juvenile cases within the same county. Motions to transfer cases and cases transferred that were entered in 2016 were included in the file. Cases may have been filed previously and transferred in 2016. There can be multiple motions to transfer a case and all are reported; transfers occur once per case.

	Motions to Transfer Courts and Transfers District													
Divi					Court to Court		Adult Court to Juvenile Court							
District	Demographic	Cohort	Motion to Transfer Transferred			Motion to	Transfer	Trans	Transferred # % 0 0% 4 40% 6 60% 1 10% 9 90% 1 10% 5 50%					
			#	%	#	%	#	%	#	%				
		14-15	1	6%	1	20%	0	0%	0	0%				
	Age Group	16	4	25%	1	20%	2	50%	4	40%				
		17	11	69%	3	60%	2	50%	6	60%				
	0 1	Female	0	0%	0	0%	0	0%	1	10%				
D9	Gender	Male	16	100%	5	100%	4	100%	9	90%				
		Black	0	0%	0	0%	0	0%	1	10%				
	Daga/Ethminita	Hispanic	2	15%	0	0%	2	50%	5	50%				
	Race/Ethnicity	White	11	85%	4	100%	2	50%	4	40%				
		Unknown	3	0%	1	0%	0	0%	0	0%				
District Total 16 100% 5 100% 4 100% 10									100%					

Motions to Transfer Courts and Transfers by Age Group County											
			Juvenile Court	to Adult Court	Adult Court to	Juvenile Court					
District	County	Cohort	Motion to Transfer	Transferred	Motion to Transfer	Transferred					
		17	11	3	1	2					
	Buffalo	14-15	1	1	0	0					
D9		16	4	4 1		0					
	TT.11	17		0	1	4					
	Hall	16	0	0	2	4					

	Motions to Transfer Courts and Transfers by Gender County										
Juvenile Court to Adult Court Adult Court to Juvenile Cour											
District	CountyCohortMotion to TransferTransferredMotion to TransferMotion to Transfer										
	D#-1-	Female	0	0	0	1					
D9	Buffalo	Male	16	5	1	1					
	Hall	Male	0	0	3	8					

Motions to Transfer Courts and Transfers by Race/Ethnicity County											
			Juvenile Court	to Adult Court	Adult Court to	Juvenile Court					
District	County	Cohort	Motion to Transfer	Transferred	Motion to Transfer	Transferred					
		Hispanic	2	0	0	Transferred					
	Buffalo	White	11	4	1	2					
Do		Unknown	3	1	0	0					
D9		Black	0	0	0	1					
	Hall	Hispanic	0	0	2	5					
		White	0	0	1	2					

Part (d) Probation - Cases

Nebraska Revised Statute 24-1007 (d) Juveniles placed on juvenile probation, the number of juveniles on probation in out-of-home care, the number of juveniles completing probation, the number of motions to revoke probation and probation revocations, and the average length of time on probation.

Juvenile Probation Activity - <u>Cases</u> tables consist of juvenile probation cases in county court and separate juvenile court that had the following activities during the year: placed on probation, out-of-home placement, motions to revoke, probation revoked, or satisfactory release. Probation cases may have multiple motions to revoke probation and multiple probation revocations. Cases may have been ordered to probation in previous years. All probation types are included.

	Juvenile Probation Activity - Cases District											
Dis-	Demo-	Cohort	Place Prob			f-home ment		ons to oke		ation oked		actory ease
trict	graphic	Conort	# of Cases	% of Total*								
	,	10 & under	3	1%	0	0%	0	0%	0	0%	3	1%
		11-13	64	11%	0	0%	36	15%	4	7%	57	16%
	Age	14-15	230	40%	8	73%	131	56%	18	33%	142	40%
	Group	16	152	27%	2	18%	35	15%	14	25%	85	24%
		17	121	21%	1	9%	32	14%	19	35%	64	18%
		Unknown	1		0		0		0		0	
		F	145	26%	2	18%	47	21%	8	15%	115	33%
D9	Gender	М	420	74%	9	82%	180	79%	47	85%	234	67%
D9		Unknown	6		0		7		0		2	
		Am. Indian	0	0%	0	0%	1	2%	0	0%	0	0%
		Asian/P. I.	0	0%	0	0%	0	0%	0	0%	0	0%
	Race/	Black	6	6%	0	0%	10	17%	1	10%	0	0%
	Ethnic- ity	Hispanic	23	22%	0	0%	17	29%	3	30%	17	35%
	10,	White	77	73%	11	100%	30	52%	6	60%	32	65%
		Unknown	462		0		176		45		299	
	Dist	rict Total	568	100%	11	100%	234	100%	55	100%	348	100%

^{*}Percent of total cases is calculated using the valid percent (cases with unknown gender or unknown race/ethnicity are not included).

	Juvenile Probation Activity - Cases by Age Group County												
District	County	Age Group	Placed on Probation	Out-of-home Placement	Motions to Revoke	Probation Revoked	Satisfactory Release						
		10 & under	1	0	0	0	1						
	Buffalo	11-13	10	0	4	1	10						
		14-15	48	8	31	1	21						
		16	30	2	12	2	8						
		17	20	1	6	2	10						
D9		10 & under	2	0	0	0	2						
		11-13	54	0	32	3	47						
	Hall	14-15	182	0	100	17	121						
	пан	16	122	0	23	12	77						
		17	101	0	26	17	54						
		Unknown	1	0	0	0	0						

Juvenile Probation Activity - Cases by Gender County												
District	District County Gender Placed on Probation Placement Revoke Revoked Satisfactory Release											
	p., <i>a</i> .1.	Female	24	2	12	1	14					
	Buffalo	Male	85	9	41	5	36					
D9		Female	121	0	35	7	101					
Hall Male 335 0 139 42 198												
		Unknown	6	0	7	0	2					

	Juvenile Probation Activity - Cases by Race/Ethnicity County											
District	County	Race/Ethnicity	Placed on Probation	Out-of-home Placement	Motions to Revoke	Probation Revoked	Satisfactory Release					
		Am. Indian	1	0	1	0	2					
		Black	6	0	9	0	0					
	Buffalo	Hispanic	20	0	16	2	15					
		White	76	11	27	4	30					
		Unknown	6	0	0	0	3					
D9		Am. Indian	1	0	0	0	0					
		Asian/P. I.	1	0	0	0	1					
	Hall	Black	0	0	1	1	0					
	пан	Hispanic	3	0	1	1	2					
		White	1	0	3	2	2					
		Unknown	456	0	176	45	296					

Part (d) Probation - Youth

Nebraska Revised Statute 24-1007 (d) Juveniles placed on juvenile probation, the number of juveniles on probation in out-of-home care, the number of juveniles completing probation, the number of motions to revoke probation and probation revocations, and the average length of time on probation.

The Juvenile Probation Activity - <u>Youth</u> data is provided from the Administrative Office of Probation's case management system, Nebraska Probation Application for Community Safety (NPACS). The table reports the number and percent of youth with various activity during the year. Youth are counted once in each category, regardless of the number of out-of-home placements, motions to revoke, or cases they may have in the court system. Age groups report age at the time of arrest, with the exception of the average length of probation, which reports age at the time of exit from probation.

				,	Juvenile		ion Activ	vity - Yo	outh					
District	Demo-	Cohort	Placed on Probation ¹		Out-of-home Placement ²		Motions to Revoke ³		Probation Revoked ⁴		Satisfactory Release ⁵		Average Length of Probation*	
Dist	graphic	Colloit	# of Youth	% of Total	# of Youth	% of Total	# of Youth	% of Total	# of Youth	% of Total	# of Youth	% of Total	# of Youth	Months
		10 & Under	0	0%	1	1%	0	0%	0	0%	0	0%	0	0.0
		11-13	15	7%	7	7%	1	1%	0	0%	16	5%	18	6.6
	Age Group	14-15	70	31%	25	26%	21	22%	0	0%	61	18%	67	9.8
		16	59	26%	22	23%	28	29%	0	0%	48	14%	55	10.5
		17	60	27%	31	32%	28	29%	6	46%	98	29%	117	12.4
		18	20	9%	10	10%	19	20%	7	54%	113	34%	185	12.4
	Gender	Female	51	23%	30	31%	24	25%	2	15%	116	35%	136	11.9
	Gender	Male	173	77%	66	69%	73	75%	11	85%	220	65%	306	11.4
D9		Am. Indian	5	2%	2	2%	1	1%	0	0%	5	1%	5	8.8
		Asian/P.I.	2	1%	0	0%	0	0%	0	0%	2	1%	2	5.5
	Race	Black	19	8%	8	8%	6	6%	1	8%	19	6%	34	12.4
		White	126	56%	59	61%	51	53%	4	31%	147	44%	201	11.3
		Other	72	32%	27	28%	39	40%	8	62%	163	49%	200	11.8
	Ethnicity	Hispanic Origin	83	37%	33	34%	43	44%	8	62%	183	54%	220	11.7
	Etimicity	Non-His- panic	141	63%	63	66%	54	56%	5	38%	153	46%	222	11.4
	Distric	t Total	224	100%	96	100%	97	100%	13	100%	336	100%	442	11.6

^{*}The Juvenile Court's jurisdicition terminates at the age of majority. The age group for 18 year olds average length of probation includes 18 and 19 year olds.

¹ Age at which the probation term began.
² Age at the first admission to out-of-home placement.

³ Age as of the file date for motion to revoke. ⁴ Age as of the disposition date for motion to revoke.

⁵ Age as of the disposition date for discharge from probation.

^{*}The Juvenile Court's jurisdicition terminates at the age of majority. The age group for 18 year olds average length of probation includes 18 and 19 year olds.

Youth Level of Service/Case Management Inventory (YLS/CMI) is an assessment tool used to determine the level of risk and appropriate placement for youth on probation. The following table shows the classification results of youth upon entry and exit from probation.

	Classification based on Youth Level of Service/ Case Management Inventory Level										
District	Risk Category	Initial Cla	ssification	Final Clas	ssification						
District	Tuok Gutegory	#	%	#	%						
	Juvenile Community-Based Resource (Low, Moderate Low Risk)	127	57%	256	58%						
D9	Juvenile Community-Based Intervention (High, Moderate High Risk)	97	43%	186	42%						
	Total Youth	224	100%	442	100%						

^{*}No YLS/CMI assessment completed prior to termination of probation due to a brief probation term or successful completion of pre-adjudicated services.

As a part of the Interstate Compact on the Placement of Children (ICPC), Nebraska monitors youth from out of state. These are notated in county tables as "out of state."

	Juvenile Probation Activity - Youth by Age Group County												
Dis- trict	County	Cohort	Placed on Probation ¹	Out-of- home Placement ²	Motions to Revoke ³	Probation Revoked ⁴	Satisfactory Release ⁵	Average l Proba					
			# of Youth	# of Youth	# of Youth	# of Youth	# of Youth	# of Youth	Months				
		11-13	7	6	1	0	3	5	10.7				
		14-15	15	11	4	0	11	14	8.5				
		16	11	8	9	0	9	11	10.4				
	Buffalo	17	15	13	10	2	6	13	15.2				
		18	3	4	4	1	17	41	13.8				
		19	0	0	0	0	1	0	0.0				
		20	0	0	0	0	1	0	0.0				
		10 & Under	0	1	0	0	0	0	0.0				
D9		11-13	8	1	0	0	13	13	5.6				
D9		14-15	54	14	17	0	48	51	10.1				
	Hall	16	47	14	19	0	39	44	10.5				
		17	45	18	18	4	92	103	12.1				
		18	16	6	15	6	89	144	12.0				
		19	0	0	0	0	5	0	0.0				
		14-15	1	0	0	0	2	2	9.0				
	Out of State	16	1	0	0	0	0	0	0.0				
	Out of State	17	0	0	0	0	0	1	8.0				
		18	1	0	0	0	0	0	0.0				

¹ Age at which the probation term began. ² Age at the first admi

² Age at the first admission to out-of-home placement.

³ Age as of the file date for motion to revoke. ⁴ Age as of the disposition date for motion to revoke.

⁵ Age as of the disposition date for discharge from probation.

^{*}The Juvenile Court's jurisdicition terminates at the age of majority. The age group for 18 year olds average length of probation includes 18 and 19 year olds.

	Juvenile Probation Activity - Youth by Gender County												
District	County	Cohort	Placed on Probation	Out-of- home Placement	Motions to Revoke	Probation Revoked	Satisfacto- ry Release	Average l Proba	U				
			# of Youth	# of Youth	# of Youth	# of Youth	# of Youth	# of Youth	Months				
	Buffalo	Female	11	12	5	0	14	19	8.5				
	Dullalo	Male	40	30	23	3	34	65	13.8				
D9	Hall	Female	39	18	19	2	102	117	12.4				
D9	Пан	Male	131	36	50	8	184	238	10.8				
	0-4 -664-4-	Female	1	0	0	0	0	0	0.0				
	Out of State	Male	2	0	0	0	2	3	8.7				

	Juvenile Probation Activity - Youth by Race County											
District	County	Cohort	Placed on Probation	Out-of- home Placement	Motions to Revoke	Probation Revoked	Satisfacto- ry Release	Average I Proba				
			# of Youth	# of Youth	# of Youth	# of Youth	# of Youth	# of Youth	Months			
		Am. Indian	1	1	0	0	2	2	10.0			
	Buffalo	Black	3	3	1	0	1	9	22.4			
		White	45	34	23	1	43	66	11.2			
		Other	2	4	4	2	2	7	14.5			
Do		Am. Indian	4	1	1	0	3	3	8.0			
D9		Asian/P.I.	2	0	0	0	2	2	5.5			
	Hall	Black	16	5	5	1	18	25	9.1			
		White	78	25	28	3	102	132	11.3			
		Other	70	23	35	6	161	193	11.8			
	Out of State	White	3	0	0	0	2	3	8.7			

Part (e) Juveniles Access to Counsel

Nebraska Revised Statute 24-1007 (e) juveniles with and without access to counsel in juvenile and adult court, both appointed and retained.

The Juveniles Access to Counsel table displays the percent of juveniles represented by an attorney in criminal cases from county court and district court and juvenile cases from county court and separate juvenile court. Data includes new cases filed and cases transfered from one county to another during calendar year 2016. Cases filed in 2016 may not have reached the sentencing/adjudication stage of proceedings.

				Juveniles	Access to District	Counsel					
				Criminal C	Court Cases		Juvenile Court Cases				
District	Demo- graphic	Cohort	Total Criminal Court Cases	# Without Counsel	# With Counsel	% With Counsel	Total Juvenile Court Cases	# Without Counsel	# With Counsel	% With Counsel	
		10 and under	1	1	0	0%	1	0	1	100%	
		11-13	0	0	0	0%	62	42	20	32%	
	Age Group	14-15	7	5	2	29%	225	116	109	48%	
		16	25	21	4	16%	181	99	82	45%	
		17	79	50	29	37%	179	113	66	37%	
		Unknown	0	0	0	0%	2	0	2	100%	
D9		Female	24	19	5	21%	168	95	73	43%	
	Gender	Male	86	56	30	35%	479	274	205	43%	
		Unknown	2	2	0	0%	3	1	2	67%	
		Am. Indian	0	0	0	0%	2	0	2	100%	
	D (P.1	Black	7	6	1	14%	5	1	4	80%	
	Race/Eth- nicity	Hispanic	28	19	9	32%	19	5	14	74%	
	Inicity	White	62	42	20	32%	64	23	41	64%	
		Unknown	15	10	5	33%	560	341	219	39%	
Dist	rict Total		112	77	35	31%	650	370	280	43%	

	Juveniles Access to Counsel by Age Group County											
				Criminal (Court Cases		Juvenile Court Cases					
District	County	Cohort	Total Cases	# Without Counsel	# With Counsel	% With Counsel	Total Cases	# Without Counsel	# With Counsel	% With Counsel		
		10 and under	1	1	0	0%	1	0	1	100%		
	D 07.1	11-13	0	0	0	0%	16	8	8	50%		
	Buffalo	14-15	2	1	1	50%	39	12	27	69%		
		16	8	6	2	25%	31	12	19	61%		
D9		17	33	16	17	52%	29	14	15	52%		
		11-13	0	0	0	0%	46	34	12	26%		
		14-15	5	4	1	20%	186	104	82	44%		
	Hall	16	17	15	2	12%	150	87	63	42%		
		17	46	34	12	26%	150	99	51	34%		
		Unknown	0	0	0	0%	2	0	2	100%		

	Juveniles Access to Counsel by Gender County										
			Criminal Court Cases					Juvenile Co	urt Cases		
District	County	Cohort	Total	# Without	# With	% With	Total	# Without	# With	% With	
			Cases	Counsel	Counsel	Counsel	Cases	Counsel	Counsel	Counsel	
	Buffalo	Female	5	3	2	40%	37	15	22	59%	
	Dullaio	Male	39	21	18	46%	79	31	48	61%	
D9		Female	19	16	3	16%	131	80	51	39%	
	Hall	Male	47	35	12	26%	400	243	157	39%	
		Unknown	2	2	0	0%	3	1	2	67%	

	Juveniles Access to Counsel by Race/Ethnicity County											
				Criminal (Court Cases			Juvenile Co	urt Cases			
District	County	Cohort	Total Cases	# Without Counsel	# With Counsel	% With Counsel	Total Cases	# Without Counsel	# With Counsel	% With Counsel		
		Am. Indian	0	0	0	0%	1	0	1	100%		
		Black	2	1	1	50%	4	0	4	100%		
	Buffalo	Hispanic	5	4	1	20%	16	5	11	69%		
		White	30	17	13	43%	64	23	41	64%		
D9		Unknown	7	2	5	71%	31	18	13	42%		
D9		Am. Indian	0	0	0	0%	1	0	1	100%		
		Black	5	5	0	0%	1	1	0	0%		
	Hall	Hispanic	23	15	8	35%	3	0	3	100%		
		White	32	25	7	22%	0	0	0	0%		
		Unknown	8	8	0	0%	529	323	206	39%		

	Juvenile Probation Activity - Youth by Ethnicity County												
District	County	Cohort	Placed on Probation	Out-of- home Placement	Motions to Revoke	Probation Revoked	Satisfactory Release	Average L Probat	_				
			# of Youth	# of Youth	# of Youth	# of Youth	# of Youth	# of Youth	Months				
	Buffalo	Hispanic Origin	10	8	8	2	13	21	10.17				
	Dullalo	Non-Hispanic	41	34	20	1	35	63	13.53				
D9	Hall	Hispanic Origin	72	25	35	6	170	199	11.86				
D9	пан	Non-Hispanic	98	29	34	4	116	156	10.68				
Out of State		Hispanic Origin	1	0	0	0	0	0	0				
	Out of State	Non-Hispanic	2	0	0	0	2	3	8.67				

Part (a) Adjudication of Juvenile Petitions

Nebraska Revised Statute 24-1007 (a) Juveniles prosecuted in juvenile court under subdivision (1), (2), (3), or (4) of section 43-247, including the total number of filings and adjudications.

The Juvenile Petitions and Adjudications tables report the number of new juvenile cases and corresponding percent of adjudications by case type and demographic for cases filed in 2016. The data consists of both county court and separate juvenile court cases. Cases with multiple charges, pleas or findings are counted once per case. Supplemental petitions are not included in this data set. Cases filed in November or December of 2016 may not have reached the adjudication stage of proceedings.

	Number of Juvenile Cases and Adjudication by Case Type District												
Dis-	Demo-	Traffic Offense		St	Status Offense			Misdemeanor			Felony		
trict	graphic	# Cases	# Admit	% Admit	# Cases	# Admit	% Admit	# Cases	# Admit	% Admit	# Cases	# Admit	% Admit
	11-13	1	1	100%	6	3	50%	15	12	80%	1	0	0%
	14-15	13	11	85%	8	8	100%	43	34	79%	4	1	25%
	16	16	15	94%	6	5	83%	27	17	63%	4	4	100%
	17	12	12	100%	6	5	83%	43	30	70%	12	5	42%
	Female	14	13	93%	10	8	80%	40	31	78%	5	3	60%
D10	Male	28	26	93%	15	13	87%	83	58	70%	15	7	47%
D10	Unknown	0	0	0%	1	0	0%	5	4	80%	1	0	0%
	Asian/P. I.	1	1	100%	0	0	0%	1	1	100%	2	0	0%
	Black	0	0	0%	0	0	0%	2	1	50%	0	0	0%
	Hispanic	4	4	100%	2	2	100%	11	8	73%	0	0	0%
	White	33	30	91%	12	11	92%	80	65	81%	11	6	55%
	Unknown	4	4	100%	12	8	67%	34	18	53%	8	4	50%
Dis	District Total 42 39 93% 26 21 81% 128 93 73% 21 10 48%												

			Juv	enile Cas	ses and A		ion by County	ase Type	and Age	Group				
ict		Λ ~~	Tra	ıffic Offe	nse	Sta	itus Offer	nse	Mi	sdemear	nor		Felony	
District	County	Age Group	# Cases	# Admit	% Admit	# Cases	# Admit	% Admit	# Cases	# Admit	% Admit	# Cases	# Admit	% Admit
		11-13	1	1	100%	1	1	100%	8	6	75%	0	0	0%
	Adams	14-15	8	7	88%	7	7	100%	29	26	90%	0	0	0%
	Adams	16	13	13	100%	4	4	100%	14	9	64%	1	1	100%
		17	12	12	100%	4	4	100%	24	19	79%	9	4	44%
		14-15	1	1	100%	0	0	0%	5	2	40%	1	1	100%
	Clay	16	0	0	0%	1	0	0%	1	1	100%	1	1	100%
		17	0	0	0%	1	1	100%	1	1	100%	0	0	0%
		14-15	1	1	100%	0	0	0%	0	0	0%	0	0	0%
	Fillmore	16	0	0	0%	0	0	0%	1	1	100%	1	1	100%
		17	0	0	0%	0	0	0%	4	3	75%	1	1	100%
	Franklin	14-15	0	0	0%	0	0	0%	2	0	0%	0	0	0%
		17	0	0	0%	0	0	0%	1	0	0%	0	0	0%
D10		14-15	0	0	0%	1	1	100%	0	0	0%	1	0	0%
	Harlan	16	0	0	0%	0	0	0%	1	0	0%	0	0	0%
		17	0	0	0%	1	0	0%	3	2	67%	1	0	0%
		11-13	0	0	0%	1	1	100%	2	1	50%	0	0	0%
	Kearney	14-15	1	1	100%	0	0	0%	1	1	100%	0	0	0%
		16	0	0	0%	0	0	0%	0	0	0%	1	1	100%
	Nuckolls	16	0	0	0%	1	1	100%	1	1	100%	0	0	0%
	INUCKOIIS	17	0	0	0%	0	0	0%	1	1	100%	0	0	0%
		11-13	0	0	0%	4	1	25%	5	5	100%	1	0	0%
	Phelps	14-15	2	1	50%	0	0	0%	6	5	83%	2	0	0%
	riieips	16	3	2	67%	0	0	0%	8	4	50%	0	0	0%
		17	0	0	0%	0	0	0%	9	4	44%	1	0	0%
	Webster	16	0	0	0%	0	0	0%	1	1	100%	0	0	0%

	Juvenile Cases and Adjudication by Case Type and Gender County													
ict			Tra	affic Offer	nse	Status Offense		Mi	isdemear	nor		Felony		
District	County	Gender	# Cases	# Admit	% Admit	# Cases	# Admit	% Admit	# Cases	# Admit	% Admit	# Cases	# Admit	% Admit
		Female	10	10	100%	7	7	100%	20	16	80%	2	1	50%
	Adams	Male	24	23	96%	9	9	100%	50	40	80%	7	4	57%
		Unknown	0	0	0%	0	0	0%	5	4	80%	1	0	0%
	Clay	Female	1	1	100%	0	0	0%	3	2	67%	0	0	0%
		Male	0	0	0%	1	1	100%	4	2	50%	2	2	100%
		Unknown	0	0	0%	1	0	0%	0	0	0%	0	0	0%
	Fillmore	Female	0	0	0%	0	0	0%	0	0	0%	1	1	100%
		Male	1	1	100%	0	0	0%	5	4	80%	1	1	100%
D10	Franklin	Female	0	0	0%	0	0	0%	1	0	0%	0	0	0%
	FIGIIKIIII	Male	0	0	0%	0	0	0%	2	0	0%	0	0	0%
	Harlan	Male	0	0	0%	2	1	50%	4	2	50%	2	0	0%
	Vaamaay	Female	0	0	0%	0	0	0%	0	0	0%	1	1	100%
	Kearney	Male	1	1	100%	1	1	100%	3	2	67%	0	0	0%
	Nuckolls	Male	0	0	0%	1	1	100%	2	2	100%	0	0	0%
	Dhalma	Female	3	2	67%	3	1	33%	16	13	81%	1	0	0%
	Phelps	Male	2	1	50%	1	0	0%	12	5	42%	3	0	0%
	Webster	Male	0	0	0%	0	0	0%	1	1	100%	0	0	0%

			Juvenile	e Cases a	ınd Adjı		n by Cas	se Туре :	and Rac	e/Ethnio	city			
ct			Tra	affic Offe	nse		itus Offer	nse	Mi	isdemear	nor		Felony	
District	County	Race	# Cases	# Admit	% Admit									
		Asian/P. I.	1	1	100%	0	0	0%	0	0	0%	2	0	0%
		Black	0	0	0%	0	0	0%	2	1	50%	0	0	0%
	Adams	Hispanic	4	4	100%	0	0	0%	7	5	71%	0	0	0%
		White	26	25	96%	9	9	100%	45	40	89%	5	3	60%
		Unknown	3	3	100%	7	7	100%	21	14	67%	3	2	67%
		Hispanic	0	0	0%	1	1	100%	2	2	100%	0	0	0%
	Clay	White	1	1	100%	0	0	0%	5	2	40%	2	2	100%
		Unknown	0	0	0%	1	0	0%	0	0	0%	0	0	0%
	Fillmore	Hispanic	0	0	0%	0	0	0%	1	1	100%	0	0	0%
		White	1	1	100%	0	0	0%	2	2	100%	1	1	100%
		Unknown	0	0	0%	0	0	0%	2	1	50%	1	1	100%
D10	Franklin	White	0	0	0%	0	0	0%	1	0	0%	0	0	0%
	TTalikilli	Unknown	0	0	0%	0	0	0%	2	0	0%	0	0	0%
		Hispanic	0	0	0%	1	1	100%	1	0	0%	0	0	0%
	Harlan	White	0	0	0%	0	0	0%	3	2	67%	2	0	0%
		Unknown	0	0	0%	1	0	0%	0	0	0%	0	0	0%
	Kearney	White	1	1	100%	1	1	100%	2	1	50%	0	0	0%
	Realifey	Unknown	0	0	0%	0	0	0%	1	1	100%	1	1	100%
	Nuckolls	White	0	0	0%	0	0	0%	2	2	100%	0	0	0%
	Nuckons	Unknown	0	0	0%	1	1	100%	0	0	0%	0	0	0%
	Phelps	White	4	2	50%	2	1	50%	20	16	80%	1	0	0%
	Filelps	Unknown	1	1	100%	2	0	0%	8	2	25%	3	0	0%
	Webster	Asian/P. I.	0	0	0%	0	0	0%	1	1	100%	0	0	0%

Part (b) Juveniles Prosecuted in Adult Criminal Court - Case Type

Nebraska Revised Statute 24-1007 (b) Juveniles prosecuted in adult criminal court for felonies, misdemeanors, and traffic offenses. The information shall include juveniles sentenced to terms in adult jails and prisons and juveniles placed on adult probation.

Juveniles Prosecuted in Adult Criminal Court tables consist of criminal and traffic cases in county court and criminal cases in district court that reached the point of sentencing in 2016. Cases with multiple charges are counted once per case and reported as the most severe offense. Cases for juveniles ages 13 and below must be filed and stay in juvenile court; however, judges have the authority to allow these cases in criminal court. Therefore, only juveniles ages 14 through 17 at the time of the offense appear in adult criminal court data, with rare exceptions.

	Juveniles Prosecuted in Adult Criminal Court by Case Type District											
			A	All Cases	Traffic		Misdemeanor		Fe	elony		
District	Demographic	Cohort	#	% of Total*	#	% of Cohort	#	% of Cohort	#	% of Cohort		
	A so Crown	16	2	17%	0	0%	1	20%	1	14%		
Age Group		17	10	83%	0	0%	4	80%	6	86%		
		Female	1	10%	0	0%	0	0%	1	20%		
D10	Gender	Male	9	90%	0	0%	5	100%	4	80%		
D10		Unknown	2		0		0		2	100%		
		Hispanic	3	50%	0	0%	2	50%	1	50%		
	Race/Ethnicity	White	3	50%	0	0%	2	50%	1	50%		
		Unknown	6		0		1		5			
Dis	District Total 12 100% 0 100% 5 100% 7 100%											

^{*}Percent of total cases is calculated using the valid percent within the demographic (cases with unknown gender or unknown race/ethnicity are not included).

Jı	Juveniles Prosecuted in Adult Criminal Court by Case Type and Age Group County										
rict	0 1	0.1	All Cases	Traffic	Misdemeanor	Felony					
District	County	Cohort	# Cases	# Cases	# Cases	# Cases					
	Adams	16	1	0	1	0					
	Adams	17	8	0	4	4					
D10	V	16	1	0	0	1					
	Kearney	17	1	0	0	1					
	Webster	17	1	0	0	1					

	Juveniles Prosecuted in Adult Criminal Court by Case Type and Gender County											
rict		0.1	All Cases	Traffic	Misdemeanor	Felony						
District	County	Cohort	# Cases	# Cases	# Cases	# Cases						
	Adams	Male	8	0	5	3						
	Adams	Unknown	1	0	0	1						
D10	V	Female	1	0	0	1						
	Kearney	Unknown	1	0	0	1						
	Webster	Male	1	0	0	1						

	Juveniles Prosecuted in Adult Criminal Court by Case Type and Race/Ethnicity County											
rict			All Cases	Traffic	Misdemeanor	Felony						
District	County	Cohort	# Cases	# Cases	# Cases	# Cases						
		Hispanic	3	0	2	1						
	Adams	White	2	0	2	0						
D10		Unknown	4	0	1	3						
	Kearney	Unknown	2	0	0	2						
	Webster	White	1	0	0	1						

Part (b) Juveniles Prosecuted in Adult Criminal Court - Sentence

Nebraska Revised Statute 24-1007 (b) Juveniles prosecuted in adult criminal court for felonies, misdemeanors, and traffic offenses. The information shall include juveniles sentenced to terms in adult jails and prisons and juveniles placed on adult probation.

Juveniles Prosecuted in Adult Criminal Court tables include criminal and traffic cases in county court and criminal cases in district court that reached the point of sentencing in 2016. If multiple sentencing types occur within a case (ex. probation/jail), all sentencing types are included.

	Juveniles Prosecuted in Adult Criminal Court by Sentence District											
			Α	all Cases	Probation		Jail		Prison			
District	Demographic	Cohort	#	% of Total*	#	% of Cohort	#	% of Cohort	#	% of Cohort		
	A co Cross	11-13	1	10%	0	0%	0	0%	1	100%		
	Age Group	17	9	90%	4	44%	4	44%	1	11%		
		Female	1	10%	0	0%	1	100%	0	0%		
D10	Gender	Male	9	90%	8	89%	1	11%	0	0%		
D10		Unknown	2		1	50%	1	50%	0	0%		
		Hispanic	3	50%	2	67%	1	33%	0	0%		
	Race/Ethnicity	White	3	50%	3	100%	0	0%	0	0%		
		Unknown	6		4	67%	2	33%	0	0%		
Dis	District Total 12 100% 9 40% 3 40% 0 20%											

^{*}Percent of total cases is calculated using the valid percent (cases with unknown gender or unknown race/ethnicity are not included).

	Juveniles Prosecuted in Adult Criminal Court by Sentence and Age Group County											
District	Country	Cohort	All Cases	Probation	Jail	Prison						
District	County	Colloit	# Cases	# Cases	# Cases	# Cases						
	۸	16	1	1	0	0						
	Adams	17	8	7	1	0						
D10	17	16	1	0	1	0						
	Kearney 17 1 0 1 0											
	Webster	17	1	1	0	0						

	Juveniles Prosecuted in Adult Criminal Court by Sentence and Gender County											
District	Country	Cohort	All Cases	Probation	Jail	Prison						
District	County	Conort	# Cases	# Cases	# Cases	# Cases						
	Adams	Male	8	7	1	0						
	Adams	Unknown	1	1	0	0						
D10	V	Female	1	0	1	0						
Kearney Unknown 1 0 1 0												
	Webster	Male	1	1	0	0						

	Juveniles Prosecuted in Adult Criminal Court by Sentence and Race/Ethnicity County										
District	Country	Cohort	All Cases	Probation	Jail	Prison					
District	# Cases # Cases # Cases # Cases										
		Hispanic	3	2	1	0					
	Adams	White	2	2	0	0					
D10		Unknown	4	4	0	0					
Kearney Unknown 2 0 2 0											
	Webster White 1 1 0 0										

Part (c) Motions to Transfer Courts and Transfers

Nebraska Revised Statute 24-1007 (c) The number of motions to transfer and the number of cases transferred to adult court from juvenile court and from adult criminal court to juvenile court.

The data for Motions to Transfer Cases and Cases Transferred consists of county court and district court adult criminal cases and county court and separate juvenile court juvenile cases within the same county. Motions to transfer cases and cases transferred that were entered in 2016 were included in the file. Cases may have been filed previously and transferred in 2016. There can be multiple motions to transfer a case and all are reported; transfers occur once per case.

	Motions to Transfer Courts and Transfers District											
Divi	D 1:			•	Court to Court			Adult Court to Juvenile Court				
District	Demographic	Cohort	Motion to	o Transfer	Trans	ferred	Motion to	Transfer	Trans	ferred		
			#	%	#	%	#	%	#	%		
		14-15	0	0%	0	0%	0	0%	9	17%		
	Age Group	16	0	0%	0	0%	0	0%	16	31%		
		17	4	100%	3	100%	1	100%	27	52%		
	Gender	Female	0	0%	0	0%	0	0%	17	33%		
		Male	3	100%	2	100%	1	100%	34	67%		
D10		Unknown	1	33%	1	50%	0	0%	1	2%		
		Asian/P.I.	2	50%	2	67%	0	0%	1	2%		
		Black	0	0%	0	0%	0	0%	2	4%		
	Race/Ethnicity	Hispanic	0	0%	0	0%	0	0%	4	8%		
		White	2	50%	1	33%	1	100%	42	86%		
		Unknown	0	0%	0	0%	0	0%	3	0%		
Dis	strict Total		4	100%	3	100%	1	100%	52	100%		

Motions to Transfer Courts and Transfers by Age Group County											
			Juvenile Court	to Adult Court	Adult Court to	Juvenile Court					
District	County	Cohort	Motion to Transfer	Transferred	Motion to Transfer	Transferred					
		17		3	1	24					
	Adams	16	0	0	0	16					
		14-15	0	0	0	7					
D10	Clay	17	0	0	0	1					
	Fillmore	14-15	0	0	0	1					
,	Kearney	17	0	0	0	2					
		14-15	0	0	0	1					

Motions to Transfer Courts and Transfers by Gender County											
			Juvenile Court	to Adult Court	Adult Court to	Juvenile Court					
District	County	Cohort	Motion to Transfer	Transferred	Motion to Transfer	Transferred					
		Female	emale 0 0		0	16					
	Adams	Male	3	2	1	30					
		Unknown	1	1	0	1					
D10	Clay	Male	0	0	0	1					
	Fillmore	Male	0	0	0	1					
	Kearney	Female	0	0	0	1					
		Male	0	0	0	2					

Motions to Transfer Courts and Transfers by Race/Ethnicity County											
			Juvenile Court	to Adult Court	Adult Court to	Juvenile Court					
District	County	Cohort	Motion to Transfer	Transferred	Motion to Transfer	Transferred					
		Asian/P.I.	2	2	0	1					
	Adams	Black	0	0	0	2					
		Hispanic	0	0	0	4					
		White	2	1	1	38					
D10		Unknown	0	0	0	2					
	Clay	White	0	0	0	1					
	Fillmore	White	0	0	0	1					
	Vaamaay	White	0	0	0	2					
	Kearney	Unknown	0	0	0	1					

Part (d) Probation - Cases

Nebraska Revised Statute 24-1007 (d) Juveniles placed on juvenile probation, the number of juveniles on probation in out-of-home care, the number of juveniles completing probation, the number of motions to revoke probation and probation revocations, and the average length of time on probation.

Juvenile Probation Activity - <u>Cases</u> tables consist of juvenile probation cases in county court and separate juvenile court that had the following activities during the year: placed on probation, out-of-home placement, motions to revoke, probation revoked, or satisfactory release. Probation cases may have multiple motions to revoke probation and multiple probation revocations. Cases may have been ordered to probation in previous years. All probation types are included.

	Juvenile Probation Activity - Cases District											
Dis-	Demo- graphic		Placed on Probation		Out-of-home Placement		Motions to Revoke		Probation Revoked		Satisfactory Release	
trict			# of Cases	% of Total*	# of Cases	% of Total*	# of Cases	% of Total*	# of Cases	% of Total*	# of Cases	% of Total*
	Age Group	10 & under	1	1%	0	0%	1	1%	0	0%	2	2%
		11-13	31	19%	9	23%	26	21%	2	14%	19	20%
		14-15	57	35%	9	23%	53	43%	3	21%	31	33%
		16	36	22%	7	18%	29	23%	5	36%	23	24%
		17	38	23%	15	38%	15	12%	4	29%	20	21%
		F	45	29%	16	41%	36	31%	5	36%	39	43%
	Gender	M	108	71%	23	59%	79	69%	9	64%	52	57%
D10		Unknown	10		1		9		0		4	
		Asian/P. I.	0	0%	0	0%	1	1%	0	0%	0	0%
		Black	17	12%	5	15%	8	7%	0	0%	6	7%
	Race/ Ethnic-	Hispanic	10	7%	2	6%	6	6%	0	0%	8	9%
	ity	White	114	80%	27	79%	92	85%	12	100%	72	84%
	ity	Other	1	1%	0	0%	1	1%	0	0%	0	0%
		Unknown	21		6		16		2		9	
	Dist	rict Total	163	100%	40	100%	124	100%	14	100%	95	100%

^{*}Percent of total cases is calculated using the valid percent (cases with unknown gender or unknown race/ethnicity are not included).

	Juvenile Probation Activity - Cases											
			by Age									
			Cou			-						
District	County	Age Group	Placed on Probation	Out-of-home Placement	Motions to Revoke	Probation Revoked	Satisfactory Release					
		10 & under	1	0	1	0	2					
		11-13	25	5	20	1	13					
	Adams	14-15	39	6	44	2	20					
		16	25	4	21	2	15					
		17	31	12	13	3	14					
		11-13	0	0	0	0	1					
	Clay	14-15	6	0	0	0	1					
	Clay	16	0	0	0	0	1					
		17	2	1	0	0	0					
	Fillmore	11-13	0	0	0	0	1					
		14-15	0	0	0	0	1					
		16	1	0	0	0	0					
		14-15	2	0	1	0	6					
	Franklin	16	1	0	0	0	1					
		17	1	0	0	0	1					
D10	Harlan	11-13	1	0	1	1	0					
D10		14-15	1	0	0	0	0					
		16	1	0	1	0	3					
		17	2	0	0	0	2					
		11-13	0	0	0	0	1					
	Vaarnav	14-15	1	0	0	0	2					
	Kearney	16	0	0	0	0	1					
		17	0	0	0	0	1					
		11-13	1	1	0	0	0					
	Nuckolls	14-15	0	0	1	0	0					
		16	2	2	0	0	1					
		11-13	4	3	5	0	2					
	Dhalma	14-15	8	3	7	1	0					
	Phelps	16	6	1	7	3	1					
		17	2	2	2	1	2					
	TAT 1 .	11-13	0	0	0	0	1					
	Webster	14-15	0	0	0	0	1					

Juvenile Probation Activity - Cases by Gender County											
District	County	Gender	Placed on Probation	Out-of-home Placement	Motions to Revoke	Probation Revoked	Satisfactory Release				
		Female	32	12	27	4	25				
	Adams	Male	79	14	63	4	35				
		Unknown	10	1	9	0	4				
	Clay	Female	2	0	0	0	1				
	Clay	Male	6	1	0	0	2				
	Fillmore	Female	1	0	0	0	1				
	Timmore	Male	0	0	0	0	1				
	Franklin	Female	2	0	1	0	5				
	Franklin	Male	2	0	0	0	3				
D10	Harlan	Female	1	0	1	0	4				
	11411411	Male	4	0	1	1	1				
	Voorman	Female	0	0	0	0	1				
	Kearney	Male	1	0	0	0	4				
	Nuckolls	Female	0	0	0	0	1				
	Nuckons	Male	3	3	1	0	0				
	Dhalma	Female	7	4	7	1	0				
	Phelps	Male	13	5	14	4	5				
	Webster	Female	0	0	0	0	1				
	webster	Male	0	0	0	0	1				

Juvenile Probation Activity - Cases by Race/Ethnicity County											
District	County	Race/Ethnicity	Placed on Probation	Out-of-home Placement	Motions to Revoke	Probation Revoked	Satisfactory Release				
		Asian/P. I.	0	0	1	0	0				
		Black	17	5	8	0	6				
	Adams	Hispanic	4	0	5	0	8				
	Adams	White	81	19	71	7	45				
		Other	1	0	1	0	0				
		Unknown	18	3	13	1	5				
	Clay	Hispanic	4	1	0	0	0				
		White	4	0	0	0	1				
		Unknown	0	0	0	0	2				
	Fillmore	White	1	0	0	0	1				
D10		Unknown	0	0	0	0	1				
	Franklin	White	4	0	1	0	8				
	Harlan	Hispanic	1	0	0	0	0				
	папап	White	4	0	2	1	5				
	Kearney	White	1	0	0	0	5				
	Nuckolls	White	2	2	0	0	1				
	INUCKOIIS	Unknown	1	1	1	0	0				
		Hispanic	1	1	1	0	0				
	Phelps	White	17	6	18	4	4				
		Unknown	2	2	2	1	1				
	Webster	White	0	0	0	0	2				

Part (d) Probation - Youth

Nebraska Revised Statute 24-1007 (d) Juveniles placed on juvenile probation, the number of juveniles on probation in out-of-home care, the number of juveniles completing probation, the number of motions to revoke probation and probation revocations, and the average length of time on probation.

The Juvenile Probation Activity - <u>Youth</u> data is provided from the Administrative Office of Probation's case management system, Nebraska Probation Application for Community Safety (NPACS). The table reports the number and percent of youth with various activity during the year. Youth are counted once in each category, regardless of the number of out-of-home placements, motions to revoke, or cases they may have in the court system. Age groups report age at the time of arrest, with the exception of the average length of probation, which reports age at the time of exit from probation.

	Juvenile Probation Activity - Youth District													
District	Demo-	Calaant	Placed on Probation ¹		Out-of Placer		Motions to Revoke ³		Probation Revoked ⁴		Satisfactory Release ⁵		Average Length of Probation*	
Dist	graphic	Cohort	# of Youth	% of Total	# of Youth	% of Total	# of Youth	% of Total	# of Youth	% of Total	# of Youth	% of Total	# of Youth	Months
		11-13	8	12%	3	6%	3	4%	0	0%	3	4%	5	10.0
	Age Group	14-15	17	25%	6	11%	12	18%	0	0%	14	17%	18	12.9
		16	14	21%	12	22%	14	21%	0	0%	5	6%	8	13.5
		17	24	35%	24	44%	27	40%	2	25%	19	23%	25	15.0
		18+	5	7%	9	17%	11	16%	6	75%	40	49%	78	19.3
	Gender	Female	18	26%	14	26%	18	27%	3	38%	32	40%	45	17.3
		Male	50	74%	40	74%	49	73%	5	63%	49	60%	89	17.3
D10		Am. Indian	2	3%	2	4%	3	4%	1	13%	1	1%	3	9.5
	Race	Black	6	9%	5	9%	5	7%	0	0%	10	12%	11	13.6
	Race	White	51	75%	43	80%	52	78%	5	63%	66	81%	106	16.9
		Other	9	13%	4	7%	7	10%	2	25%	4	5%	14	25.6
	Ethnicity	Hispanic Origin	11	16%	6	11%	12	18%	2	25%	10	12%	23	19.8
	Etimicity	Non-His- panic	57	84%	48	89%	55	82%	6	75%	71	88%	111	16.9
	Distric	ct Total	68	100%	54	100%	67	100%	8	100%	81	100%	134	17.3

^{*}The Juvenile Court's jurisdicition terminates at the age of majority. The age group for 18 year olds average length of probation includes 18 and 19 year olds.

¹ Age at which the probation term began. ² Age at the first admission to out-of-home placement.

³ Age as of the file date for motion to revoke. ⁴ Age as of the disposition date for motion to revoke.

⁵ Age as of the disposition date for discharge from probation.

^{*}The Juvenile Court's jurisdicition terminates at the age of majority. The age group for 18 year olds average length of probation includes 18 and 19 year olds

Youth Level of Service/Case Management Inventory (YLS/CMI) is an assessment tool used to determine the level of risk and appropriate placement for youth on probation. The following table shows the classification results of youth upon entry and exit from probation.

	Classification based on Youth Level of Ser Case Management Inventory Level	vice/			
District	Risk Category	Initial Cla	ssification	Final Clas	ssification
District	Tuok Guiogory	#	%	#	%
	Juvenile Community-Based Resource (Low, Moderate Low Risk)	22	32%	67	50%
D10	Juvenile Community-Based Intervention (High, Moderate High Risk)	46	68%	66	49%
D10	No Assessment	0	0%	1	1%
	Total Youth	68	100%	134	100%

^{*}No YLS/CMI assessment completed prior to termination of probation due to a brief probation term or successful completion of pre-adjudicated services.

As a part of the Interstate Compact on the Placement of Children (ICPC), Nebraska monitors youth from out of state. These are notated in county tables as "out of state."

			Juvenile Prol	bation Activi Cou		y Age Grou	p		
Dis- trict	County	Cohort	Placed on Probation ¹	Out-of- home Placement ²	Motions to Revoke ³	Probation Revoked ⁴	Satisfactory Release ⁵	Average l Proba	Length of ation*
			# of Youth	# of Youth	# of Youth	# of Youth	# of Youth	# of Youth	Months
		11-13	7	2	2	0	3	3	10.0
		14-15	12	5	11	0	10	13	12.3
	Adams	16	14	9	10	0	5	8	13.5
	Addins	17	19	20	19	1	13	17	16.4
		18	5	9	10	5	28	65	20.2
		19	0	0	0	0	5	0	0.0
		14-15	0	0	0	0	0	1	0.0
	Franklin	16	0	0	1	0	0	0	0.0
	Trankini	17	2	1	1	0	2	2	17.0
		18	0	0	1	1	4	4	15.3
		14-15	1	0	0	0	0	0	0.0
	Harlan	17	1	2	2	0	0	1	0.0
D10		18	0	0	0	0	1	1	10.0
		11-13	0	1	1	0	0	1	0.0
	Kearney	14-15	1	0	0	0	2	2	16.0
	rearrey	17	0	0	0	0	2	3	11.7
		18	0	0	0	0	1	1	12.0
		11-13	1	0	0	0	0	1	0.0
		14-15	3	0	1	0	1	1	15.0
	Phelps	16	0	3	3	0	0	0	0.0
		17	2	1	5	1	1	1	12.0
		18	0	0	0	0	1	6	17.2
		14-15	0	1	0	0	1	1	11.0
	Webster	17	0	0	0	0	1	1	6.0
		18	0	0	0	0	0	1	10.0

¹ Age at which the probation term began. ² Age at the first admission to out-of-home placement.

³ Age as of the file date for motion to revoke. ⁴ Age as of the disposition date for motion to revoke.

⁵ Age as of the disposition date for discharge from probation.

^{*}The Juvenile Court's jurisdicition terminates at the age of majority. The age group for 18 year olds average length of probation includes 18 and 19 year olds.

			Juvenile Pro	obation Act Cou	ivity - Youth inty	by Gender			
District	County	Cohort	Placed on Probation	Out-of- home Placement	Motions to Revoke	Probation Revoked	Satisfacto- ry Release	Average I Proba	Length of ation*
			# of Youth	# of Youth	# of Youth	# of Youth	# of Youth	# of Youth	Months
	Adams	Female	13	13	13	2	24	34	17.5
	Adams	Male	44	32	39	4	40	72	18.4
	Franklin	Female	2	0	2	0	5	5	15.6
	FIAIIKIIII	Male	0	1	1	1	1	2	17.0
	Harlan	Female	0	0	0	0	1	1	10.0
D10	папап	Male	2	2	2	0	0	1	0.0
D10	Voennov	Female	0	0	0	0	1	1	17.0
	Kearney	Male	1	1	1	0	4	6	12.4
	Dhalma	Female	3	1	3	1	0	3	24.7
	Phelps	Male	3	3	6	0	3	6	11.2
	Webster	Female	0	0	0	0	1	1	6.0
	vveoster	Male	0	1	0	0	1	2	10.5

		J	uvenile Prol	oation Activ County		oy Race			
District	County	Cohort	Placed on Probation	Out-of- home Placement	Motions to Revoke	Probation Revoked	Satisfacto- ry Release	Average I Proba	_
			# of Youth	# of Youth	# of Youth	# of Youth	# of Youth	# of Youth	Months
		Am. Indian	1	2	2	0	1	1	13.0
	Adams	Black	6	5	5	0	10	11	13.6
	Adams	White	42	35	39	4	49	80	17.6
		Other	8	3	6	2	4	14	25.6
	Franklin	White	2	1	3	1	6	7	15.8
	Harlan	White	1	2	2	0	1	2	10.0
D10	папап	Other	1	0	0	0	0	0	0.0
	Vaamav	Am. Indian	0	0	0	0	0	1	0.0
	Kearney	White	1	1	1	0	5	6	13.2
		Am. Indian	1	0	1	1	0	1	6.0
	Phelps	White	5	3	7	0	3	8	17.7
		Other	0	1	1	0	0	0	0.0
	Webster	White	0	1	0	0	2	3	9.0

		Juven	ile Probatio	n Activity - County	Youth by E	thnicity			
District	County	Cohort	Placed on Probation	Out-of- home Placement	Motions to Revoke	Probation Revoked	Satisfactory Release	Average L Probat	_
			# of Youth	# of Youth	# of Youth	# of Youth	# of Youth	# of Youth	Months
	Adams	Hispanic Origin	10	5	11	2	10	23	19.79
	Adams	Non-Hispanic	47	40	41	4	54	83	17.68
	Franklin	Non-Hispanic	2	1	3	1	6	7	15.83
	Harlan	Hispanic Origin	1	0	0	0	0	0	0
D10	Папап	Non-Hispanic	1	2	2	0	1	2	10.00
	Kearney	Non-Hispanic	1	1	1	0	5	7	13.17
	Dholno	Hispanic Origin	0	1	1	0	0	0	0
	Phelps	Non-Hispanic	6	3	8	1	3	9	16.25
	Webster	Non-Hispanic	0	1	0	0	2	3	9.00

Part (e) Juveniles Access to Counsel

Nebraska Revised Statute 24-1007 (e) juveniles with and without access to counsel in juvenile and adult court, both appointed and retained.

The Juveniles Access to Counsel table displays the percent of juveniles represented by an attorney in criminal cases from county court and district court and juvenile cases from county court and separate juvenile court. Data includes new cases filed and cases transfered from one county to another during calendar year 2016. Cases filed in 2016 may not have reached the sentencing/adjudication stage of proceedings.

				Juveniles	Access to District	Counsel				
				Criminal C	Court Cases			Juvenile C	Court Cases	
District	Demo- graphic	Cohort	Total Criminal Court Cases	# Without Counsel	# With Counsel	% With Counsel	Total Juvenile Court Cases	# Without Counsel	# With Counsel	% With Counsel
		10 and under	0	0	0	0%	3	0	3	100%
		11-13	0	0	0	0%	28	16	12	43%
	Age Group	14-15	4	3	1	25%	89	55	34	38%
		16	13	11	2	15%	79	50	29	37%
		17	42	23	19	45%	112	55	57	51%
		Female	12	8	4	33%	97	59	38	39%
D10	Gender	Male	41	28	13	32%	202	111	91	45%
		Unknown	6	1	5	83%	12	6	6	50%
		Asian/P.I.	2	2	0	0%	4	2	2	50%
		Black	0	0	0	0%	5	1	4	80%
	Race/Eth-	Hispanic	5	2	3	60%	23	12	11	48%
	nicity	White	34	27	7	21%	191	115	76	40%
		Other	0	0	0	0%	1	0	1	100%
		Unknown	18	6	12	67%	87	46	41	47%
Dist	rict Total		59	37	22	37%	311	176	135	43%

			Juven	iles Access t	o Counsel b County	y Age Grou	P			
				Criminal (Court Cases			Juvenile Co	urt Cases	
District	County	Cohort	Total Cases	# Without Counsel	# With Counsel	% With Counsel	Total Cases	# Without Counsel	# With Counsel	% With Counsel
		10 and under	0	0	0	0%	3	0	3	100%
		11-13	0	0	0	0%	13	8	5	38%
	Adams	14-15	1	1	0	0%	62	41	21	34%
		16	8	6	2	25%	49	28	21	43%
		17	24	10	14	58%	77	34	43	56%
-		14-15	0	0	0	0%	7	2	5	71%
	Clay	16	0	0	0	0%	5	4	1	20%
	•	17	0	0	0	0%	6	2	4	67%
-		14-15	1	0	1	100%	2	1	1	50%
	Fillmore	16	0	0	0	0%	2	1	1	50%
		17	1	0	1	100%	5	4	1	20%
-		14-15	0	0	0	0%	2	1	1	50%
	Franklin	16	1	1	0	0%	1	1	0	0%
		17	5	4	1	20%	1	1	0	0%
D10		14-15	0	0	0	0%	2	2	0	0%
	Harlan	16	1	1	0	0%	2	1	1	50%
		17	0	0	0	0%	5	4	1	20%
		11-13	0	0	0	0%	3	2	1	33%
		14-15	1	1	0	0%	3	1	2	67%
	Kearney	16	2	2	0	0%	1	1	0	0%
		17	6	5	1	17%	3	1	2	67%
-		14-15	1	1	0	0%	0	0	0	0%
	Nuckolls	16	0	0	0	0%	3	2	1	33%
		17	1	1	0	0%	2	1	1	50%
		11-13	0	0	0	0%	12	6	6	50%
	D1 1	14-15	0	0	0	0%	11	7	4	36%
	Phelps	16	0	0	0	0%	13	11	2	15%
		17	5	3	2	40%	13	8	5	38%
	Webster	16	1	1	0	0%	3	1	2	67%

			Juven		to Counse County	el by Gende	er			
					Court Cases			Juvenile Co	urt Cases	
District	County	Cohort	Total Cases	# Without Counsel	# With Counsel	% With Counsel	Total Cases	# Without Counsel	# With Counsel	% With Counsel
		Female	7	5	2	29%	60	37	23	38%
	Adams	Male	23	12	11	48%	133	69	64	48%
		Unknown	3	0	3	100%	11	5	6	55%
		Female	0	0	0	0%	4	3	1	25%
	Clay	Male	0	0	0	0%	13	4	9	69%
		Unknown	0	0	0	0%	1	1	0	0%
		Female	0	0	0	0%	1	0	1	100%
	Fillmore	Male	0	0	0	0%	8	6	2	25%
		Unknown	2	0	2	100%	0	0	0	0%
	D 11:	Female	3	2	1	33%	2	2	0	0%
D10	Franklin	Male	3	3	0	0%	2	1	1	50%
D10	TT 1	Female	0	0	0	0%	1	0	1	100%
	Harlan	Male	1	1	0	0%	8	7	1	13%
	17	Female	2	1	1	50%	2	1	1	50%
	Kearney	Male	7	7	0	0%	8	4	4	50%
	NT 1 11	Female	0	0	0	0%	1	0	1	100%
	Nuckolls	Male	2	2	0	0%	4	3	1	25%
		Female	0	0	0	0%	25	16	9	36%
	Phelps	Male	4	2	2	50%	24	16	8	33%
		Unknown	1	1	0	0%	0	0	0	0%
	Webster	Female	0	0	0	0%	1	0	1	100%
	vvedster	Male	1	1	0	0%	2	1	1	50%

			Juveni		Counsel by I County	Race/Ethnici	ty			
				Criminal (Court Cases			Juvenile Co	urt Cases	
District	County	Cohort	Total Cases	# Without Counsel	# With Counsel	% With Counsel	Total Cases	# Without Counsel	# With Counsel	% With Counsel
		Asian/P.I.	1	1	0	0%	3	1	2	67%
		Black	0	0	0	0%	5	1	4	80%
	۸	Hispanic	5	2	3	60%	17	7	10	59%
	Adams	White	19	13	6	32%	123	74	49	40%
		Other	0	0	0	0%	1	0	1	100%
		Unknown	8	1	7	88%	55	28	27	49%
		Hispanic	0	0	0	0%	3	2	1	33%
	Clay	White	0	0	0	0%	12	5	7	58%
		Unknown	0	0	0	0%	3	1	2	67%
		Hispanic	0	0	0	0%	1	1	0	0%
	Fillmore	White	1	0	1	100%	4	3	1	25%
		Unknown	1	0	1	100%	4	2	2	50%
D10	D 11:	White	5	5	0	0%	2	2	0	0%
	Franklin	Unknown	1	0	1	100%	2	1	1	50%
		Hispanic	0	0	0	0%	2	2	0	0%
	Harlan	White	1	1	0	0%	6	4	2	33%
		Unknown	0	0	0	0%	1	1	0	0%
	17	White	5	5	0	0%	7	3	4	57%
	Kearney	Unknown	4	3	1	25%	3	2	1	33%
	NT 1 11	White	2	2	0	0%	3	2	1	33%
	Nuckolls	Unknown	0	0	0	0%	2	1	1	50%
	D1- 1	White	1	1	0	0%	34	22	12	35%
	Phelps	Unknown	4	2	2	50%	15	10	5	33%
	747 1 .	Asian/P.I.	1	1	0	0%	1	1	0	0%
	Webster	Unknown	0	0	0	0%	2	0	2	100%

Part (a) Adjudication of Juvenile Petitions

Nebraska Revised Statute 24-1007 (a) Juveniles prosecuted in juvenile court under subdivision (1), (2), (3), or (4) of section 43-247, including the total number of filings and adjudications.

The Juvenile Petitions and Adjudications tables report the number of new juvenile cases and corresponding percent of adjudications by case type and demographic for cases filed in 2016. The data consists of both county court and separate juvenile court cases. Cases with multiple charges, pleas or findings are counted once per case. Supplemental petitions are not included in this data set. Cases filed in November or December of 2016 may not have reached the adjudication stage of proceedings.

		Nı	umber (of Juve	nile Ca	ses and Distr		lication	by Cas	е Туре			
Dis-	Demo-	Tı	raffic Offe	nse	Sta	atus Offer	ıse	M	isdemean	or		Felony	
trict	graphic	# Cases	# Admit	% Admit	# Cases	# Admit	% Admit	# Cases	# Admit	% Admit	# Cases	# Admit	% Admit
	10 and under	0	0	0%	7	4	57%	3	3	100%	2	2	100%
	11-13	1	1	100%	16	11	69%	41	26	63%	4	2	50%
	14-15	7	6	86%	21	14	67%	102	74	73%	8	6	75%
	16	8	5	63%	18	11	61%	92	69	75%	10	7	70%
	17	1	1	100%	7	7	100%	86	61	71%	12	6	50%
D11	Female	5	3	60%	24	15	63%	73	50	68%	7	6	86%
	Male	11	10	91%	43	30	70%	248	182	73%	29	17	59%
	Unknown	1	0	0%	2	2	100%	3	1	33%	0	0	0%
	Black	0	0	0%	1	1	100%	9	8	89%	0	0	0%
	Hispanic	8	5	63%	9	7	78%	111	80	72%	5	5	100%
	White	8	7	88%	48	30	63%	166	119	72%	30	18	60%
	Unknown	1	1	100%	11	9	82%	38	26	68%	1	0	0%
Dis	trict Total	17	13	76%	69	47	68%	324	233	72%	36	23	64%

			Juv	enile Ca	ses and A		ion by C ounty	ase Type	and Age	Group				
ct			Tra	affic Offer	nse	Sta	itus Offei	ıse	M	isdemear	nor		Felony	
District	County	Age Group	# Cases	# Admit	% Admit	# Cases	# Admit	% Admit	# Cases	# Admit	% Admit	# Cases	# Admit	% Admit
		14-15	4	3	75%	0	0	0%	2	2	100%	0	0	0%
	Chase	16	6	4	67%	0	0	0%	6	5	83%	0	0	0%
		17	0	0	0%	0	0	0%	0	0	0%	1	1	100%
		10 and under	0	0	0%	2	1	50%	2	2	100%	1	1	100%
	D	11-13	0	0	0%	3	3	100%	16	11	69%	0	0	0%
	Dawson	14-15	0	0	0%	3	2	67%	46	38	83%	1	1	100%
		16	0	0	0%	3	3	100%	37	29	78%	3	2	67%
		17	0	0	0%	2	2	100%	45	34	76%	3	3	100%
	Dundy	14-15	1	1	100%	0	0	0%	0	0	0%	0	0	0%
		11-13	0	0	0%	0	0	0%	0	0	0%	1	1	100%
	Frontier	16	0	0	0%	0	0	0%	2	2	100%	0	0	0%
		17	0	0	0%	0	0	0%	1	1	100%	0	0	0%
		11-13	0	0	0%	1	0	0%	2	2	100%	0	0	0%
	Furnas	14-15	0	0	0%	2	2	100%	3	3	100%	1	1	100%
		16	0	0	0%	3	2	67%	2	0	0%	0	0	0%
		11-13	1	1	100%	0	0	0%	0	0	0%	0	0	0%
	0	14-15	2	2	100%	0	0	0%	0	0	0%	0	0	0%
	Gosper	16	1	0	0%	0	0	0%	1	1	100%	0	0	0%
D111		17	1	1	100%	0	0	0%	0	0	0%	0	0	0%
Ω	Hayes	17	0	0	0%	0	0	0%	1	0	0%	0	0	0%
	Hooker	14-15	0	0	0%	0	0	0%	1	1	100%	0	0	0%
		14-15	0	0	0%	0	0	0%	3	3	100%	1	0	0%
	Keith	16	0	0	0%	1	1	100%	10	8	80%	2	1	50%
		17	0	0	0%	1	1	100%	10	6	60%	2	0	0%
		10 and under	0	0	0%	1	1	100%	0	0	0%	1	1	100%
	T · 1	11-13	0	0	0%	11	7	64%	20	12	60%	3	1	33%
	Lincoln	14-15	0	0	0%	11	7	64%	36	18	50%	5	4	80%
		16	1	1	100%	9	3	33%	24	17	71%	3	2	67%
		17	0	0	0%	2	2	100%	25	17	68%	5	1	20%
		14-15	0	0	0%	1	0	0%	1	1	100%	0	0	0%
	Perkins	16	0	0	0%	0	0	0%	1	1	100%	1	1	100%
		17	0	0	0%	0	0	0%	1	1	100%	1	1	100%
		10 and under	0	0	0%	4	2	50%	1	1	100%	0	0	0%
	Red Wil-	11-13	0	0	0%	1	1	100%	3	1	33%	0	0	0%
	low	14-15	0	0	0%	4	3	75%	10	8	80%	0	0	0%
		16	0	0	0%	2	2	100%	9	6	67%	1	1	100%
		17	0	0	0%	2	2	100%	3	2	67%	0	0	0%

			Juv	enile Ca	ises and		cation by county	Case T	ype and	Gender	•			
ţţ			Tra	affic Offe	nse	Sta	itus Offei	ıse	Mi	isdemear	or		Felony	
District	County	Gender	#	#	%	#	#	%	#	#	%	#	#	%
			Cases	Admit	Admit	Cases	Admit	Admit	Cases	Admit	Admit	Cases	Admit	Admit
		Female	2	1	50%	0	0	0%	0	0	0%	1	1	100%
	Chase	Male	7	6	86%	0	0	0%	8	7	88%	0	0	0%
		Unknown	1	0	0%	0	0	0%	0	0	0%	0	0	0%
		Female	0	0	0%	7	6	86%	38	27	71%	2	2	100%
	Dawson	Male	0	0	0%	5	4	80%	107	86	80%	6	5	83%
		Unknown	0	0	0%	1	1	100%	1	1	100%	0	0	0%
	Dundy	Male	1	1	100%	0	0	0%	0	0	0%	0	0	0%
	F	Female	0	0	0%	0	0	0%	1	1	100%	0	0	0%
	Frontier	Male	0	0	0%	0	0	0%	2	2	100%	1	1	100%
	Г	Female	0	0	0%	1	1	100%	0	0	0%	0	0	0%
	Furnas	Male	0	0	0%	5	3	60%	7	5	71%	1	1	100%
D.1.1		Female	2	1	50%	0	0	0%	0	0	0%	0	0	0%
D11	Gosper	Male	3	3	100%	0	0	0%	1	1	100%	0	0	0%
	Hayes	Unknown	0	0	0%	0	0	0%	1	0	0%	0	0	0%
	Hooker	Male	0	0	0%	0	0	0%	1	1	100%	0	0	0%
	IZ -:41-	Female	0	0	0%	0	0	0%	6	3	50%	1	1	100%
	Keith	Male	0	0	0%	2	2	100%	17	14	82%	4	0	0%
	T · 1	Female	1	1	100%	12	5	42%	24	16	67%	2	1	50%
	Lincoln	Male	0	0	0%	22	15	68%	81	48	59%	15	8	53%
	D 1:	Female	0	0	0%	0	0	0%	0	0	0%	1	1	100%
	Perkins	Male	0	0	0%	1	0	0%	3	3	100%	1	1	100%
		Female	0	0	0%	4	3	75%	4	3	75%	0	0	0%
	Red Wil- low	Male	0	0	0%	8	6	75%	21	15	71%	1	1	100%
	IOW	Unknown	0	0	0%	1	1	100%	1	0	0%	0	0	0%

	Juvenile Cases and Adjudication by Case Type and Race/Ethnicity County													
t			Tr	affic Offe	nce		ounty itus Offei	nce	M	isdemear	oor		Felony	
District	County	Race	# Cases	# Admit	% Admit	# Cases	# Admit	% Admit	# Cases	# Admit	% Admit	# Cases	# Admit	% Admit
	01	Hispanic	6	3	50%	0	0	0%	7	6	86%	0	0	0%
	Chase	White	4	4	100%	0	0	0%	1	1	100%	1	1	100%
		Black	0	0	0%	1	1	100%	4	4	100%	0	0	0%
	Dawson	Hispanic	0	0	0%	1	0	0%	85	65	76%	5	5	100%
	Dawson	White	0	0	0%	4	3	75%	26	22	85%	2	2	100%
		Unknown	0	0	0%	7	7	100%	31	23	74%	1	0	0%
	Dundy	White	1	1	100%	0	0	0%	0	0	0%	0	0	0%
	Frontier	White	0	0	0%	0	0	0%	3	3	100%	1	1	100%
	Furnas	Hispanic	0	0	0%	0	0	0%	1	0	0%	0	0	0%
		White	0	0	0%	6	4	67%	6	5	83%	1	1	100%
	Gosper	Hispanic	2	2	100%	0	0	0%	0	0	0%	0	0	0%
		White	2	1	50%	0	0	0%	1	1	100%	0	0	0%
		Unknown	1	1	100%	0	0	0%	0	0	0%	0	0	0%
D11	Hayes	Unknown	0	0	0%	0	0	0%	1	0	0%	0	0	0%
	Hooker	White	0	0	0%	0	0	0%	1	1	100%	0	0	0%
		Black	0	0	0%	0	0	0%	2	1	50%	0	0	0%
	Keith	Hispanic	0	0	0%	0	0	0%	3	2	67%	0	0	0%
	Keitii	White	0	0	0%	2	2	100%	16	12	75%	5	1	20%
		Unknown	0	0	0%	0	0	0%	2	2	100%	0	0	0%
		Black	0	0	0%	0	0	0%	3	3	100%	0	0	0%
	Lincoln	Hispanic	0	0	0%	5	4	80%	12	4	33%	0	0	0%
	Lincom	White	1	1	100%	27	16	59%	89	57	64%	17	9	53%
		Unknown	0	0	0%	2	0	0%	1	0	0%	0	0	0%
	Perkins	White	0	0	0%	1	0	0%	3	3	100%	2	2	100%
	D 17471	Hispanic	0	0	0%	3	3	100%	3	3	100%	0	0	0%
	Red Wil- low	White	0	0	0%	8	5	63%	20	14	70%	1	1	100%
	10 W	Unknown	0	0	0%	2	2	100%	3	1	33%	0	0	0%

Part (b) Juveniles Prosecuted in Adult Criminal Court - Case Type

Nebraska Revised Statute 24-1007 (b) Juveniles prosecuted in adult criminal court for felonies, misdemeanors, and traffic offenses. The information shall include juveniles sentenced to terms in adult jails and prisons and juveniles placed on adult probation.

Juveniles Prosecuted in Adult Criminal Court tables consist of criminal and traffic cases in county court and criminal cases in district court that reached the point of sentencing in 2016. Cases with multiple charges are counted once per case and reported as the most severe offense. Cases for juveniles ages 13 and below must be filed and stay in juvenile court; however, judges have the authority to allow these cases in criminal court. Therefore, only juveniles ages 14 through 17 at the time of the offense appear in adult criminal court data, with rare exceptions.

	Juveniles Prosecuted in Adult Criminal Court by Case Type District											
			Α	all Cases	Ti	raffic	Misde	emeanor	Felony			
District	Demographic	Cohort	#	% of Total*	#	% of Cohort	#	% of Cohort	#	% of Cohort		
		14-15	26	40%	21	45%	5	38%	0	0%		
	Age Group	16	24	37%	20	43%	4	31%	0	0%		
		17	15	23%	6	13%	4	31%	5	100%		
	Gender	Female	24	38%	19	40%	5	38%	0	0%		
D11		Male	40	63%	28	60%	8	62%	4	100%		
DII		Unknown	1		0		0		1			
		Black	2	4%	2	5%	0	0%	0	0%		
	Dogg/Ethminity	Hispanic	34	68%	31	79%	3	38%	0	0%		
	Race/Ethnicity	White	14	28%	6	15%	5	63%	3	100%		
		Unknown	15		8		5		2			
Dis	strict Total		65	100%	47	100%	13	100%	5	100%		

^{*}Percent of total cases is calculated using the valid percent within the demographic (cases with unknown gender or unknown race/ethnicity are not included).

Jı	Juveniles Prosecuted in Adult Criminal Court by Case Type and Age Group County										
rict			All Cases	Traffic	Misdemeanor	Felony					
District	County	Cohort	# Cases	# Cases	# Cases	# Cases					
		14-15	25	21	4	0					
	Dawson	16	23	20	3	0					
		17	7	6	1	0					
D11	Frontier	14-15	1	0	1	0					
D11	Furnas	17	1	0	0	1					
	T : 1	16	1	0	1	0					
	Lincoln	17	4	0	1	3					
	Red Willow	17	3	0	2	1					

	Juveniles Prosecuted in Adult Criminal Court by Case Type and Gender County										
rict			All Cases	Traffic	Misdemeanor	Felony					
District	County	Cohort	# Cases	# Cases	# Cases	# Cases					
	Dawson	Female	23	19	4	0					
	Dawson	Male	32	28	4	0					
	Frontier	Female	1	0	1	0					
D11	Furnas	Male	1	0	0	1					
	T:1	Male	4	0	2	2					
	Lincoln	Unknown	1	0	0	1					
	Red Willow	Male	3	0	2	1					

Juveniles Prosecuted in Adult Criminal Court by Case Type and Race/Ethnicity County										
rict			All Cases	Traffic	Misdemeanor	Felony				
District	County	Cohort	# Cases	# Cases	# Cases	# Cases				
		Black	2	2	0	0				
	Dawson	Hispanic	34	31	3	0				
		White	8	6	2	0				
		Unknown	11	8	3	0				
D11	Frontier	Unknown	1	0	1	0				
	Furnas	Unknown	1	0	0	1				
	T :1	White	4	0	1	3				
	Lincoln	Unknown	2	0	1	1				
	Red Willow	White	3	0	2	1				

Part (b) Juveniles Prosecuted in Adult Criminal Court - Sentence

Nebraska Revised Statute 24-1007 (b) Juveniles prosecuted in adult criminal court for felonies, misdemeanors, and traffic offenses. The information shall include juveniles sentenced to terms in adult jails and prisons and juveniles placed on adult probation.

Juveniles Prosecuted in Adult Criminal Court tables include criminal and traffic cases in county court and criminal cases in district court that reached the point of sentencing in 2016. If multiple sentencing types occur within a case (ex. probation/jail), all sentencing types are included.

	Juveniles Prosecuted in Adult Criminal Court by Sentence District											
			A	all Cases	Pro	bation		Jail	Prison			
District	Demographic	Cohort	#	% of Total*	#	% of Cohort	#	% of Cohort	#	% of Cohort		
		14-15	6	29%	5	83%	1	17%	0	0%		
	Age Group	16	1	5%	1	100%	0	0%	0	0%		
		17	14	67%	8	57%	6	43%	0	0%		
	Gender	Female	24	38%	24	100%	0	0%	0	0%		
D11		Male	40	63%	36	90%	3	8%	1	3%		
ווע		Unknown	1		0	0%	1	100%	0	0%		
		Black	2	4%	2	100%	0	0%	0	0%		
	D /F41 : -:4	Hispanic	34	67%	34	100%	0	0%	0	0%		
	Race/Ethnicity	White	14	29%	11	79%	3	21%	0	0%		
		Unknown	15		13	87%	1	7%	1	7%		
Dis	strict Total		65	100%	60	92%	4	6%	1	2%		

^{*}Percent of total cases is calculated using the valid percent within demographic (cases with unknown gender or unknown race/ethnicity are not included).

Juveniles Prosecuted in Adult Criminal Court by Sentence and Age Group County										
District	Country	Cohort	All Cases	Probation	Jail	Prison				
District	County	Conort	# Cases	# Cases	# Cases	# Cases				
		14-15	25	25	0	0				
	Dawson	16	23	23	0	0				
		17	7	7	0	0				
D11	Frontier	14-15	1	1	0	0				
D11	Furnas	17	1	0	0	1				
	Lincoln	16	1	0	1	0				
	Lincoln	17	4	2	2	0				
	Red Willow	17	3	2	1	0				

Juveniles Prosecuted in Adult Criminal Court by Sentence and Gender County										
District	County	Cohort	All Cases	Probation	Jail	Prison				
District		Conort	# Cases	# Cases	# Cases	# Cases				
	Dawson	Female	23	23	0	0				
		Male	32	32	0	0				
	Frontier	Female	1	1	0	0				
D11	Furnas	Male	1	0	0	1				
	т:1	Male	4	2	2	0				
	Lincoln	Unknown	1	0	1	0				
	Red Willow	Male	3	2	1	0				

Juveniles Prosecuted in Adult Criminal Court by Sentence and Race/Ethnicity County										
District	County	Cohort	All Cases	Probation	Jail	Prison				
District	County	Conort	# Cases	# Cases	# Cases	# Cases				
		Black	2	2	0	0				
	Dawson	Hispanic	34	34	0	0				
		White	8	8	0	0				
		Unknown	11	11	0	0				
D11	Frontier	Unknown	1	1	0	0				
	Furnas	Unknown	1	0	0	1				
	T · 1	White	3	1	2	0				
	Lincoln	Unknown	2	1	1	0				
	Red Willow	White	3	2	1	0				

Part (c) Motions to Transfer Courts and Transfers

Nebraska Revised Statute 24-1007 (c) The number of motions to transfer and the number of cases transferred to adult court from juvenile court and from adult criminal court to juvenile court.

The data for Motions to Transfer Cases and Cases Transferred consists of county court and district court adult criminal cases and county court and separate juvenile court juvenile cases within the same county. Motions to transfer cases and cases transferred that were entered in 2016 were included in the file. Cases may have been filed previously and transferred in 2016. There can be multiple motions to transfer a case and all are reported; transfers occur once per case.

	Motions to Transfer Courts and Transfers District											
D	5		Juvenile Court to Adult Court				Adult Court to Juvenile Court					
District	Demographic	Cohort	Motion to	o Transfer	Trans	ferred	Motion to	Transfer	Trans	ferred		
			#	%	#	%	#	%	#	%		
		11-13	0	0%	0	0%	0	0%	3	7%		
	A as Cassa	14-15	0	0%	0	0%	0	0%	9	22%		
	Age Group	16	1	50%	0	0%	0	0%	9	22%		
		17	1	50%	0	0%	2	100%	20	49%		
		Female	0	0%	0	0%	0	0%	8	21%		
D11	Gender	Male	2	100%	0	0%	0	0%	31	79%		
		Unknown	0	0%	0	0%	2	0%	2	0%		
		Black	0	0%	0	0%	0	0%	1	3%		
	D /E41 : -:4	Hispanic	0	0%	0	0%	0	0%	8	22%		
	Race/Ethnicity	White	2	100%	0	0%	0	0%	27	75%		
		Unknown	0	0%	0	0%	2	0%	5	0%		
Dis	strict Total		2	100%	0	100%	2	100%	41	100%		

Motions to Transfer Courts and Transfers by Age Group County										
			Juvenile Court	to Adult Court	Adult Court to Juvenile Court					
District	County	Cohort	Motion to Transfer	Transferred	Motion to Transfer	Transferred				
		14-15	0	0	0	5				
	Dawson	16	0	0	0	1				
		17	0	0	1	4				
	Dundy	16	0	0	0	1				
D11	Furnas	17	0	0	0	1				
D11	Hitchcock	16	0	0	0	1				
		17	1	0	1	15				
	T : 1	16	1	0	0	6				
	Lincoln	14-15	0	0	0	4				
		11-13	0	0	0	3				

	Motions to Transfer Courts and Transfers by Gender County										
			Juvenile Court	to Adult Court	Adult Court to	Juvenile Court					
District	County	Cohort	Motion to Transfer	Transferred	Motion to Transfer	Transferred					
	Dawson	Female	0	0	0	1					
		Male	0	0	0	8					
		Unknown	0	0	1	1					
	Dundy	Male	0	0	0	1					
D11	Furnas	Male	0	0	0	1					
	Hitchcock	Male	0	0	0	1					
	Lincoln	Female	0	0	0	7					
		Male	2	0	0	20					
		Unknown	0	0	1	1					

Motions to Transfer Courts and Transfers by Race/Ethnicity County											
			Juvenile Court	to Adult Court	Adult Court to	Juvenile Court					
District	County	Cohort	Motion to Transfer Transfer		Motion to Transfer	Transferred					
		Hispanic	0	0	0	4					
	Dawson	White	0	0	0	4					
		Unknown	0	0	1	2					
	Dundy	White	0	0	0	1					
D11	Furnas	White	0	0	0	1					
D11	Hitchcock	Unknown	0	0	0	1					
		Black	0	0	0	1					
	T: 1	Hispanic	0	0	0	4					
	Lincoln	White	2	0	0	21					
		Unknown	0	0	1	2					

Part (d) Probation - Cases

Nebraska Revised Statute 24-1007 (d) Juveniles placed on juvenile probation, the number of juveniles on probation in out-of-home care, the number of juveniles completing probation, the number of motions to revoke probation and probation revocations, and the average length of time on probation.

Juvenile Probation Activity - <u>Cases</u> tables consist of juvenile probation cases in county court and separate juvenile court that had the following activities during the year: placed on probation, out-of-home placement, motions to revoke, probation revoked, or satisfactory release. Probation cases may have multiple motions to revoke probation and multiple probation revocations. Cases may have been ordered to probation in previous years. All probation types are included.

	Juvenile Probation Activity - Cases District											
Dis-	Demo-	Cohort	Placed on Probation		Out-of-home Placement		Motions to Revoke			ation oked		actory
trict	graphic	Conort	# of Cases	% of Total*	# of Cases	% of Total*	# of Cases	% of Total*	# of Cases	% of Total*	# of Cases	% of Total*
		10 & under	10	2%	0	0%	4	2%	0	0%	4	2%
		11-13	69	14%	8	22%	46	18%	1	13%	27	11%
	Age Group	14-15	180	37%	19	53%	110	44%	5	63%	90	36%
		16	132	27%	5	14%	55	22%	2	25%	72	29%
		17	94	19%	4	11%	36	14%	0	0%	54	22%
		F	110	23%	7	19%	50	21%	0	0%	69	29%
D11	Gender	M	364	77%	29	81%	185	79%	8	100%	173	71%
DII		Unknown	11		0		16		0		5	
		Am. Indian	0	0%	0	0%	2	1%	0	0%	0	0%
	Race/	Black	10	3%	0	0%	2	1%	0	0%	2	1%
	Ethnic-	Hispanic	112	28%	5	14%	45	32%	0	0%	44	25%
	ity	White	276	69%	30	86%	91	65%	7	100%	132	74%
		Unknown	85		0		111		1		69	
	Dist	rict Total	483	100%	35	100%	251	100%	8	100%	247	100%

^{*}Percent of total cases is calculated using the valid percent (cases with unknown gender or unknown race/ethnicity are not included).

	Juvenile Probation Activity - Cases by Age Group County											
District	County	Age Group	Placed on Probation	Out-of-home Placement	Motions to Revoke	Probation Revoked	Satisfactory Release					
		14-15	6	0	0	0	5					
	Chase	16	8	0	0	0	5					
		17	2	0	0	0	1					
		10 & under	4	0	4	0	0					
		11-13	20	0	24	0	6					
	Dawson	14-15	61	1	64	0	33					
		16	49	0	30	0	32					
		17	43	0	26	0	26					
	D 1	14-15	1	0	0	0	0					
	Dundy	17	0	0	0	0	1					
		14-15	3	0	1	0	2					
	Frontier	16	2	0	0	0	0					
		17	1	0	0	0	1					
	Furnas	11-13	3	0	0	0	3					
		14-15	4	0	3	3	3					
		16	2	0	0	0	0					
D11		17	0	0	0	0	2					
D11		11-13	1	0	1	0	0					
		14-15	3	0	1	0	3					
	Gosper	16	2	0	0	0	2					
		17	1	0	0	0	1					
	Hayes	11-13	1	0	0	0	0					
	TT: 1 1	14-15	1	0	0	0	0					
	Hitchcock	16	1	0	0	0	1					
	Hooker	14-15	1	0	0	0	0					
		11-13	0	0	0	0	1					
	17 . : 41.	14-15	3	0	0	0	3					
	Keith	16	9	0	1	0	1					
		17	8	0	0	0	4					
		10 & under	3	0	0	0	2					
		11-13	42	8	19	1	11					
	Lincoln	14-15	84	15	34	2	28					
		16	44	5	16	2	19					
		17	27	4	5	0	10					

	Juvenile Probation Activity - Cases by Age Group County											
District	County	Age Group	Placed on Probation	Out-of-home Placement	Motions to Revoke	Probation Revoked	Satisfactory Release					
	McPherson	17	1	0	0	0	1					
	Perkins	14-15	1	0	0	0	1					
		Perkins	16	2	0	0	0	1				
		17	3	0	1	0	1					
D11 Cont.		10 & under	3	0	0	0	2					
Cont.		11-13	2	0	2	0	6					
	Red Willow	14-15	12	3	7	0	12					
		16	13	0	8	0	11					
		17	8	0	4	0	6					

	Juvenile Probation Activity - Cases by Gender County											
District	County	Gender	Placed on Probation	Out-of-home Placement	Motions to Revoke	Probation Revoked	Satisfactory Release					
	Chase	Female	2	0	0	0	2					
	Chase	Male	14	0	0	0	9					
		Female	39	0	24	0	23					
	Dawson	Male	129	1	109	0	71					
		Unknown	9	0	15	0	3					
	D 1	Male	1	0	0	0	0					
	Dundy	Unknown	0	0	0	0	1					
	Frontier	Female	1	0	0	0	1					
	Frontier	Male	5	0	1	0	2					
	Furnas	Female	1	0	0	0	2					
		Male	8	0	3	3	6					
	Gosper	Female	2	0	0	0	3					
		Male	5	0	2	0	3					
D11	Hayes	Unknown	1	0	0	0	0					
	Hitchcock	Male	2	0	0	0	1					
	Hooker	Male	1	0	0	0	0					
	Keith	Female	4	0	0	0	2					
	Keitii	Male	16	0	1	0	7					
		Female	52	7	21	0	23					
	Lincoln	Male	147	25	52	5	47					
		Unknown	1	0	1	0	0					
	McPherson	Female	1	0	0	0	1					
	Perkins	Female	1	0	1	0	1					
	Perkins	Male	5	0	0	0	2					
		Female	7	0	4	0	11					
	Red Willow	Male	31	3	17	0	25					
		Unknown	0	0	0	0	1					

	Juvenile Probation Activity - Cases by Race/Ethnicity County											
District	County	Race/Ethnicity	Placed on Probation	Out-of-home Placement	Motions to Revoke	Probation Revoked	Satisfactory Release					
	Chase	Hispanic	10	0	0	0	7					
	Chase	White	6	0	0	0	4					
		Black	5	0	2	0	0					
	Dawson	Hispanic	64	1	27	0	21					
	Dawson	White	30	0	11	0	10					
		Unknown	78	0	108	0	66					
	Dundy	White	1	0	0	0	0					
	Duildy	Unknown	0	0	0	0	1					
	Frontier	White	6	0	1	0	3					
	Enumas	Hispanic	0	0	0	0	2					
	Furnas	White	9	0	3	3	6					
	Gosper	Hispanic	4	0	2	0	3					
		White	2	0	0	0	2					
		Unknown	1	0	0	0	1					
	Hayes	Unknown	1	0	0	0	0					
D11	Hitchcock	White	2	0	0	0	1					
	Hooker	White	1	0	0	0	0					
		Black	1	0	0	0	1					
	Keith	Hispanic	2	0	0	0	1					
	Keitii	White	15	0	1	0	7					
		Unknown	2	0	0	0	0					
		Am. Indian	2	1	2	0	0					
		Black	4	0	0	0	1					
	Lincoln	Hispanic	24	4	11	0	7					
		White	168	27	59	4	62					
		Unknown	2	0	2	1	0					
	McPherson	White	1	0	0	0	1					
	Perkins	White	6	0	0	0	3					
	FUKIIIS	Unknown	0	0	1	0	0					
		Hispanic	8	0	5	0	3					
	Red Willow	White	29	3	16	0	33					
		Unknown	1	0	0	0	1					

Part (d) Probation - Youth

Nebraska Revised Statute 24-1007 (d) Juveniles placed on juvenile probation, the number of juveniles on probation in out-of-home care, the number of juveniles completing probation, the number of motions to revoke probation and probation revocations, and the average length of time on probation.

The Juvenile Probation Activity - <u>Youth</u> data is provided from the Administrative Office of Probation's case management system, Nebraska Probation Application for Community Safety (NPACS). The table reports the number and percent of youth with various activity during the year. Youth are counted once in each category, regardless of the number of out-of-home placements, motions to revoke, or cases they may have in the court system. Age groups report age at the time of arrest, with the exception of the average length of probation, which reports age at the time of exit from probation.

				,	Juvenile		ion Activ	vity - Yo	outh					
District	Demo-	Cohort	Place Proba		Out-of Places	-home ment ²	Motio Revo		Prob Revo		Satisfa Rele			e Length bation*
Dist	graphic	Conort	# of Youth	% of Total	# of Youth	% of Total	# of Youth	% of Total	# of Youth	% of Total	# of Youth	% of Total	# of Youth	Months
		10 & Under	2	1%	0	0%	0	0%	0	0%	1	0%	1	10.0
		11-13	39	14%	12	10%	14	13%	0	0%	15	5%	16	9.2
	Age Group	14-15	81	29%	40	34%	30	28%	0	0%	51	19%	57	9.0
		16	78	28%	30	25%	29	27%	1	25%	67	24%	80	11.2
		17	73	26%	30	25%	23	21%	1	25%	79	29%	88	9.7
		18+	9	3%	6	5%	13	12%	2	50%	62	23%	118	14.1
	Gender	Female	76	27%	34	29%	26	24%	1	25%	81	29%	104	9.6
	Gender	Male	206	73%	84	71%	83	76%	3	75%	194	71%	256	12.1
D11		Am. Indian	3	1%	4	3%	0	0%	0	0%	0	0%	3	13.7
		Asian/P.I.	0	0%	0	0%	0	0%	0	0%	3	1%	3	14.0
	Race	Black	8	3%	2	2%	5	5%	0	0%	6	2%	10	16.7
		White	197	70%	89	75%	66	61%	4	100%	168	61%	216	10.5
		Other	74	26%	23	19%	38	35%	0	0%	98	36%	128	12.3
	Ethnicity	Hispanic Origin	89	32%	30	25%	45	41%	2	50%	108	39%	143	12.0
		Non- Hispanic	193	68%	88	75%	64	59%	2	50%	167	61%	217	10.9
	Distric	t Total	282	100%	118	100%	109	100%	4	100%	275	100%	360	11.4

^{*}The Juvenile Court's jurisdicition terminates at the age of majority. The age group for 18 year olds average length of probation includes 18 and 19 year olds.

¹ Age at which the probation term began. ² Age at the first admission to out-of-home placement.

³ Age as of the file date for motion to revoke. ⁴ Age as of the disposition date for motion to revoke.

⁵ Age as of the disposition date for discharge from probation.

^{*}The Juvenile Court's jurisdicition terminates at the age of majority. The age group for 18 year olds average length of probation includes 18 and 19 year olds.

Youth Level of Service/Case Management Inventory (YLS/CMI) is an assessment tool used to determine the level of risk and appropriate placement for youth on probation. The following table shows the classification results of youth upon entry and exit from probation.

	Classification based on Youth Level of Service/ Case Management Inventory Level										
District	Risk Category	Initial Cla	ssification	Final Classification							
2 1001100	Tuest cutogery	#	%	#	%						
	Juvenile Community-Based Resource (Low, Moderate Low Risk)	143	51%	167	46%						
D11	Juvenile Community-Based Intervention (High, Moderate High Risk)	114	40%	157	44%						
DII	No Assessment	25	9%	36	10%						
	Total Youth	282	100%	360	100%						

^{*}No YLS/CMI assessment completed prior to termination of probation due to a brief probation term or successful completion of pre-adjudicated services.

As a part of the Interstate Compact on the Placement of Children (ICPC), Nebraska monitors youth from out of state. These are notated in county tables as "out of state."

			Juvenile Pro	bation Activi		y Age Grou	p		
Dis- trict	County	Cohort	Placed on Probation ¹	Out-of- home Placement ²	Motions to Revoke ³	Probation Revoked ⁴	Satisfactory Release ⁵	Average l Proba	Length of ation*
			# of Youth	# of Youth	# of Youth	# of Youth	# of Youth	# of Youth	Months
		14-15	1	0	0	0	2	2	6.0
	Chase	16	4	0	0	0	4	4	6.5
		17	1	0	0	0	1	1	6.0
		18	1	0	0	0	1	1	8.0
	Dawson	11-13	8	2	6	0	5	5	6.2
		14-15	21	9	11	0	14	15	7.3
		16	26	6	11	0	30	34	13.3
		17	24	10	7	0	37	37	8.2
		18	2	3	6	1	24	54	17.8
		19	0	0	0	0	2	0	0.0
D11	Dunder	16	1	0	0	0	0	0	0.0
	Dundy	17	0	0	0	0	1	1	5.0
		11-13	0	1	0	0	0	0	0.0
	Frontier	14-15	1	1	1	0	0	0	0.0
	Frontier	16	1	1	1	0	2	2	5.5
		17	1	2	1	0	1	1	3.0
		11-13	2	0	0	0	1	1	2.0
		14-15	2	5	0	0	5	6	9.0
	Furnas	16	1	1	0	0	0	0	0.0
		17	2	0	0	0	7	7	14.9
		18	0	1	1	0	0	0	0.0

¹ Age at which the probation term began. ² Age at the first admission to out-of-home placement.

³ Age as of the file date for motion to revoke. ⁴ Age as of the disposition date for motion to revoke.

⁵ Age as of the disposition date for discharge from probation.

^{*}The Juvenile Court's jurisdicition terminates at the age of majority. The age group for 18 year olds average length of probation includes 18 and 19 year olds.

		J	uvenile Pro	bation Activi Cou		y Age Grou	p		
Dis- trict	County	Cohort	Placed on Probation ¹	Out-of- home Placement ²	Motions to Revoke ³	Probation Revoked ⁴	Satisfactory Release ⁵	Average Proba	Length of ation*
			# of Youth	# of Youth	# of Youth	# of Youth	# of Youth	# of Youth	Months
		11-13	1	0	0	0	0	0	0.0
	Gosper	14-15	3	0	0	0	2	2	4.0
	Gospei	16	1	0	0	0	2	2	5.5
		17	1	0	0	0	1	1	12.0
	Gosper	18	0	0	0	0	1	1	3.0
	Hayes	11-13	1	0	0	0	0	0	0.0
		14-15	1	0	0	0	0	0	0.0
	Hitchcock	17	1	1	0	0	1	1	6.0
		18	0	0	0	0	1	1	10.0
	Hooker	14-15	1	0	0	0	0	0	0.0
		11-13	1	0	0	0	1	1	6.0
		14-15	2	2	1	0	2	2	4.5
	Keith	16	5	3	0	0	2	2	4.0
		17	6	1	0	0	2	3	10.3
		18	1	1	0	0	2	4	8.3
	Lincoln	10 & Under	1	0	0	0	0	0	0.0
		11-13	23	9	8	0	5	6	7.7
D11		14-15	41	19	14	0	12	16	9.8
D11 Cont.		16	30	16	12	1	19	28	10.6
Cont.		17	28	13	14	1	17	24	10.5
		18	3	0	4	1	21	39	11.2
	M -Dl	17	1	0	0	0	0	0	0.0
	McPherson	18	0	0	0	0	1	1	8.0
		14-15	0	0	0	0	1	1	24.0
	Out of State	16	1	0	0	0	1	1	8.0
		18	0	0	0	0	1	1	21.0
		14-15	1	0	0	0	1	1	6.0
		16	1	1	0	0	0	0	0.0
	Perkins	17	3	0	0	0	1	1	10.0
		18	0	0	0	0	0	4	13.0
		19	0	0	0	0	1	0	0.0
		10 & Under	1	0	0	0	1	1	10.0
		11-13	3	0	0	0	3	3	20.7
	Dod 147:11	14-15	7	4	3	0	12	12	11.2
	Red Willow	16	7	2	5	0	7	7	12.0
		17	5	3	1	0	10	11	10.7
		18	2	1	2	0	7	12	11.0

¹ Age at which the probation term began. ² Age at the first admission to out-of-home placement. ³ Age as of the file date for motion to revoke. ⁴ Age as of the disposition date for motion to revoke.

⁵ Age as of the disposition date for discharge from probation.

			Juvenile Pro	obation Act Cou	ivity - Youth inty	by Gender			
District	County	Cohort	Placed on Probation	Out-of- home Placement	Motions to Revoke	Probation Revoked	Satisfacto- ry Release	Average l Proba	
			# of Youth	# of Youth	# of Youth	# of Youth	# of Youth	# of Youth	Months
	Chase	Female	0	0	0	0	1	1	6.0
	Citase	Male	7	0	0	0	7	7	6.6
	Dawson	Female	26	15	10	0	29	34	9.6
	Dawson	Male	55	15	31	1	83	111	13.9
	Dundy	Female	0	0	0	0	1	1	5.0
	Dulldy	Male	1	0	0	0	0	0	0.0
	Frontier	Female	1	0	0	0	1	1	3.0
		Male	2	5	3	0	2	2	5.5
	Furnas	Female	1	1	0	0	2	2	7.0
		Male	6	6	1	0	11	12	12.2
	Gosper	Female	2	0	0	0	3	3	5.3
		Male	4	0	0	0	3	3	6.0
D11	Hayes	Male	1	0	0	0	0	0	0.0
D11	Hitchcock	Female	0	1	0	0	1	1	10.0
	HILCHCOCK	Male	2	0	0	0	1	1	6.0
	Hooker	Male	1	0	0	0	0	0	0.0
	Keith	Female	3	2	1	0	2	2	4.5
	Keitii	Male	12	5	0	0	7	10	7.8
	Lincoln	Female	37	14	13	1	27	41	9.9
	Lincoln	Male	89	43	39	2	47	72	10.9
	McPherson	Female	1	0	0	0	1	1	8.0
	Out of State	Male	1	0	0	0	3	3	17.7
	Perkins	Female	1	0	0	0	1	2	10.0
	Perkins	Male	4	1	0	0	2	4	12.0
	D - 1 147:11	Female	4	1	2	0	12	15	11.5
	Red Willow	Male	21	9	9	0	28	31	11.9

	Juvenile Probation Activity - Youth by Race											
				County	У							
District	County	Cohort	Placed on Probation	Out-of- home Placement	Motions to Revoke	Probation Revoked	Satisfacto- ry Release	Average l Proba	Length of ation*			
			# of Youth	# of Youth	# of Youth	# of Youth	# of Youth	# of Youth	Months			
	Chase	White	2	0	0	0	1	1	6.0			
	Chase	Other	5	0	0	0	7	7	6.6			
		Asian/P.I.	0	0	0	0	3	3	14.0			
	Dawson	Black	3	1	4	0	2	5	23.8			
	Dawson	White	32	14	12	1	32	37	10.6			
		Other	46	15	25	0	75	100	13.1			
	Dundy	White	1	0	0	0	1	1	5.0			
	Frontier	White	3	5	3	0	3	3	4.7			
	Furnas	White	7	6	1	0	12	13	11.5			
	Fullias	Other	0	1	0	0	1	1	11.0			
	Gosper	Black	0	0	0	0	1	1	5.0			
		Other	6	0	0	0	5	5	5.8			
	Hayes	White	1	0	0	0	0	0	0.0			
D11	Hitchcock	White	2	1	0	0	2	2	8.0			
DII	Hooker	White	1	0	0	0	0	0	0.0			
		Black	0	0	0	0	1	1	22.0			
	Keith	White	14	7	1	0	7	10	5.9			
		Other	1	0	0	0	1	1	6.0			
		Am. Indian	3	4	0	0	0	3	13.7			
	T · 1	Black	5	1	1	0	2	3	7.0			
	Lincoln	White	107	48	41	3	66	97	10.2			
		Other	11	4	10	0	6	10	13.7			
	McPherson	White	1	0	0	0	1	1	8.0			
	Out of State	White	1	0	0	0	3	3	17.7			
	D 1:	White	5	1	0	0	3	5	10.8			
	Perkins	Other	0	0	0	0	0	1	14.0			
	D 1 147:11	White	20	7	8	0	37	43	12.0			
	Red Willow	Other	5	3	3	0	3	3	7.3			

Juvenile Probation Activity - Youth by Ethnicity County										
District	County	Cohort	Placed on Probation	Out-of- home Placement	Motions to Revoke	Probation Revoked	Satisfactory Release	Average L Probat		
			# of Youth	# of Youth	# of Youth	# of Youth	# of Youth	# of Youth	Months	
	Chase	Hispanic Origin	5	0	0	0	7	7	6.57	
	Chase	Non-Hispanic	2	0	0	0	1	1	6.00	
	Dawson	Hispanic Origin	51	19	29	0	77	102	13.10	
	Dawson	Non-Hispanic	30	11	12	1	35	43	12.36	
	Dundy	Non-Hispanic	1	0	0	0	1	1	5.00	
	Frontier	Non-Hispanic	3	5	3	0	3	3	4.67	
	Furnas	Hispanic Origin	0	0	0	0	1	1	11.00	
		Non-Hispanic	7	7	1	0	12	13	11.46	
	Gosper	Hispanic Origin	6	0	0	0	5	5	5.80	
		Non-Hispanic	0	0	0	0	1	1	5.00	
	Hayes	Non-Hispanic	1	0	0	0	0	0	0	
D11	Hitchcock	Non-Hispanic	2	1	0	0	2	2	8.00	
	Hooker	Non-Hispanic	1	0	0	0	0	0	0	
	Keith	Hispanic Origin	2	1	0	0	2	2	4.50	
	Reitii	Non-Hispanic	13	6	1	0	7	10	7.80	
	Lincoln	Hispanic Origin	20	8	13	2	14	23	11.43	
	Lincom	Non-Hispanic	106	49	39	1	60	90	10.28	
	McPherson	Non-Hispanic	1	0	0	0	1	1	8.00	
	Out of State	Non-Hispanic	1	0	0	0	3	3	17.67	
	Perkins	Hispanic Origin	0	0	0	0	0	1	14.00	
	Perkins	Non-Hispanic	5	1	0	0	3	5	10.80	
	Red Willow	Hispanic Origin	5	2	3	0	2	2	5.00	
	Red Willow	Non-Hispanic	20	8	8	0	38	44	12.05	

[District 11
	247

Part (e) Juveniles Access to Counsel

Nebraska Revised Statute 24-1007 (e) juveniles with and without access to counsel in juvenile and adult court, both appointed and retained.

The Juveniles Access to Counsel table displays the percent of juveniles represented by an attorney in criminal cases from county court and district court and juvenile cases from county court and separate juvenile court. Data includes new cases filed and cases transfered from one county to another during calendar year 2016. Cases filed in 2016 may not have reached the sentencing/adjudication stage of proceedings.

Juveniles Access to Counsel District											
				Criminal C	Court Cases			Juvenile C	Court Cases		
District	Demo- graphic	Cohort	Total Criminal Court Cases	# Without Counsel	# With Counsel	% With Counsel	Total Juvenile Court Cases	# Without Counsel	# With Counsel	% With Counsel	
	Age Group	10 and under	0	0	0	0%	15	8	7	47%	
		11-13	12	11	1	8%	72	20	52	72%	
		14-15	32	31	1	3%	172	77	95	55%	
		16	43	38	5	12%	151	69	82	54%	
		17	100	61	39	39%	138	58	80	58%	
D11		Female	62	56	6	10%	142	68	74	52%	
	Gender	Male	120	85	35	29%	399	160	239	60%	
		Unknown	5	0	5	100%	7	4	3	43%	
		Black	6	5	1	17%	11	3	8	73%	
	Race/Eth-	Hispanic	24	18	6	25%	146	54	92	63%	
	nicity	White	135	103	32	24%	324	146	178	55%	
		Unknown	22	15	7	32%	67	29	38	57%	
Distr	rict Total		187	141	46	25%	548	232	316	58%	

			Juven	iles Access t	o Counsel b	y Age Grou	ıp				
					County						
			Criminal Court Cases				Juvenile Court Cases				
District	County	Cohort	Total Cases	# Without Counsel	# With Counsel	% With Counsel	Total Cases	# Without Counsel	# With Counsel	% With Counsel	
	Arthur	16	1	1	0	0%	0	0	0	0%	
		14-15	1	1	0	0%	8	6	2	25%	
	Chase	16	0	0	0	0%	13	9	4	31%	
		17	1	1	0	0%	2	1	1	50%	
		10 and under	0	0	0	0%	5	1	4	80%	
	D	11-13	0	0	0	0%	21	6	15	71%	
	Dawson	14-15	5	5	0	0%	61	24	37	61%	
		16	7	7	0	0%	45	12	33	73%	
		17	13	4	9	69%	59	16	43	73%	
	Dundy	14-15	0	0	0	0%	2	2	0	0%	
		16	2	2	0	0%	1	0	1	100%	
		17	1	1	0	0%	0	0	0	0%	
Dii	Frontier	11-13	0	0	0	0%	1	0	1	100%	
D11		16	1	1	0	0%	2	1	1	50%	
		17	1	1	0	0%	1	1	0	0%	
		11-13	0	0	0	0%	3	1	2	67%	
	Enumas	14-15	0	0	0	0%	7	1	6	86%	
	Furnas	16	1	0	1	100%	5	3	2	40%	
		17	4	3	1	25%	1	0	1	100%	
		11-13	0	0	0	0%	1	0	1	100%	
	Cooper	14-15	1	1	0	0%	3	1	2	67%	
	Gosper	16	2	1	1	50%	2	1	1	50%	
		17	0	0	0	0%	1	1	0	0%	
	Hayes	17	0	0	0	0%	1	1	0	0%	
	Hitchcock	14-15	0	0	0	0%	1	1	0	0%	
	ППСПСОСК	16	1	0	1	100%	1	0	1	100%	
	Hooker	14-15	0	0	0	0%	1	1	0	0%	

Juveniles Access to Counsel by Age Group County										
					Court Cases			Juvenile Co	urt Cases	
District	County	Cohort	Total Cases	# Without Counsel	# With Counsel	% With Counsel	Total Cases	# Without Counsel	# With Counsel	% With Counsel
		10 and under	0	0	0	0%	2	2	0	0%
	_	11-13	0	0	0	0%	1	0	1	100%
	Keith	14-15	0	0	0	0%	6	4	2	33%
		16	0	0	0	0%	21	12	9	43%
		17	0	0	0	0%	25	16	9	36%
	Lincoln	10 and under	0	0	0	0%	3	1	2	67%
q		11-13	12	11	1	8%	40	9	31	78%
D11 Continued		14-15	21	20	1	5%	62	21	41	66%
Conti		16	24	22	2	8%	45	21	24	53%
111 (17	73	45	28	38%	37	17	20	54%
Ω		14-15	0	0	0	0%	2	2	0	0%
	Perkins	16	0	0	0	0%	2	2	0	0%
		17	2	2	0	0%	2	2	0	0%
		10 and under	0	0	0	0%	5	4	1	20%
	Red Wil-	11-13	0	0	0	0%	5	4	1	20%
	low	14-15	4	4	0	0%	19	14	5	26%
		16	4	4	0	0%	14	8	6	43%
		17	5	4	1	20%	9	3	6	67%

			Juven	iles Access	to Counse	el by Gendo	er			
				(County					
				Criminal (Court Cases			Juvenile Co	urt Cases	
District	County	Cohort	Total Cases	# Without Counsel	# With Counsel	% With Counsel	Total Cases	# Without Counsel	# With Counsel	% With Counsel
	Arthur	Male	1	1	0	0%	0	0	0	0%
		Female	0	0	0	0%	5	4	1	20%
	Chase	Male	2	2	0	0%	17	11	6	35%
		Unknown	0	0	0	0%	1	1	0	0%
		Female	8	8	0	0%	54	20	34	63%
	Dawson	Male	15	8	7	47%	134	39	95	71%
		Unknown	2	0	2	100%	3	0	3	100%
	D 1	Female	1	1	0	0%	1	1	0	0%
	Dundy	Male	2	2	0	0%	2	1	1	50%
	Frontier	Female	1	1	0	0%	1	1	0	0%
		Male	1	1	0	0%	3	1	2	67%
	Furnas	Female	1	1	0	0%	1	0	1	100%
	Furas	Male	4	2	2	50%	15	5	10	67%
D11	Gosper	Female	1	1	0	0%	2	2	0	0%
DII		Male	2	1	1	50%	5	1	4	80%
	Hayes	Unknown	0	0	0	0%	1	1	0	0%
	Hitchcock	Male	1	0	1	100%	2	1	1	50%
	Hooker	Male	0	0	0	0%	1	1	0	0%
	Keith	Female	0	0	0	0%	16	8	8	50%
		Male	0	0	0	0%	39	26	13	33%
	Lincoln	Female	42	36	6	14%	49	21	28	57%
		Male	85	62	23	27%	138	48	90	65%
		Unknown	3	0	3	100%	0	0	0	0%
	Perkins	Female	1	1	0	0%	1	1	0	0%
		Male	1	1	0	0%	5	5	0	0%
	Red Willow	Female	7	7	0	0%	12	10	2	17%
		Male	6	5	1	17%	38	21	17	45%
		Unknown	0	0	0	0%	2	2	0	0%

Juveniles Access to Counsel by Race/Ethnicity County										
				Criminal (Court Cases			Juvenile Co	urt Cases	
District	County	Cohort	Total Cases	# Without Counsel	# With Counsel	% With Counsel	Total Cases	# Without Counsel	# With Counsel	% With Counsel
	Arthur	White	1	1	0	0%	0	0	0	0%
	Classia	Hispanic	1	1	0	0%	13	9	4	31%
	Chase	White	1	1	0	0%	10	7	3	30%
		Black	1	0	1	100%	5	1	4	80%
	D	Hispanic	9	5	4	44%	100	31	69	69%
	Dawson	White	6	4	2	33%	37	10	27	73%
		Unknown	9	7	2	22%	49	17	32	65%
	D 1	White	3	3	0	0%	2	1	1	50%
	Dundy	Unknown	0	0	0	0%	1	1	0	0%
	П .:	White	1	1	0	0%	4	2	2	50%
	Frontier	Unknown	1	1	0	0%	0	0	0	0%
	Furnas	Hispanic	1	1	0	0%	1	1	0	0%
		White	4	2	2	50%	15	4	11	73%
	Gosper	Hispanic	0	0	0	0%	2	0	2	100%
		White	2	1	1	50%	3	2	1	33%
D11		Unknown	1	1	0	0%	2	1	1	50%
	Hayes	Unknown	0	0	0	0%	1	1	0	0%
	Hitchcock	White	1	0	1	100%	2	1	1	50%
	Hooker	White	0	0	0	0%	1	1	0	0%
		Black	0	0	0	0%	2	1	1	50%
	TZ 1/1	Hispanic	0	0	0	0%	4	3	1	25%
	Keith	White	0	0	0	0%	45	28	17	38%
		Unknown	0	0	0	0%	4	2	2	50%
		Black	5	5	0	0%	4	1	3	75%
	·	Hispanic	10	8	2	20%	20	6	14	70%
	Lincoln	White	106	81	25	24%	160	60	100	63%
		Unknown	9	4	5	56%	3	2	1	33%
	Perkins	White	2	2	0	0%	6	6	0	0%
		Hispanic	3	3	0	0%	6	4	2	33%
	Red Willow	White	8	7	1	13%	39	24	15	38%
		Unknown	2	2	0	0%	7	5	2	29%

District 11
253

Part (a) Adjudication of Juvenile Petitions - District 12

Nebraska Revised Statute 24-1007 (a) Juveniles prosecuted in juvenile court under subdivision (1), (2), (3), or (4) of section 43-247, including the total number of filings and adjudications.

The Juvenile Petitions and Adjudications tables report the number of new juvenile cases and corresponding percent of adjudications by case type and demographic for cases filed in 2016. The data consists of both county court and separate juvenile court cases. Cases with multiple charges, pleas or findings are counted once per case. Supplemental petitions are not included in this data set. Cases filed in November or December of 2016 may not have reached the adjudication stage of proceedings.

	Number of Juvenile Cases and Adjudication by Case Type District													
Dis-	Demo-	Ti	affic Offe	nse	St	atus Offer	nse	M	isdemean	or		Felony		
trict	graphic	# Cases	# Admit	% Admit										
	10 and under	0	0	0%	2	0	0%	1	1	100%	1	0	0%	
	11-13	0	0	0%	12	9	75%	35	29	83%	5	4	80%	
	14-15	1	0	0%	24	20	83%	79	54	68%	8	6	75%	
	16	2	2	100%	16	10	63%	51	43	84%	6	3	50%	
	17	0	0	0%	6	6	100%	55	49	89%	3	3	100%	
D12	Female	2	1	50%	31	22	71%	74	54	73%	1	1	100%	
D12	Male	1	1	100%	29	23	79%	144	121	84%	22	15	68%	
	Unknown	0	0	0%	0	0	0%	3	1	33%	0	0	0%	
	Am. Indian	0	0	0%	1	1	100%	32	26	81%	2	2	100%	
	Hispanic	0	0	0%	0	0	0%	30	25	83%	1	1	100%	
	White	2	2	100%	5	3	60%	81	65	80%	7	5	71%	
	Other	0	0	0%	0	0	0%	3	2	67%	0	0	0%	
	Unknown	1	0	0%	54	41	76%	75	58	77%	13	8	62%	
Dis	District Total 3 2 67% 60 45 75% 221 176 80% 23 16 70%													

			Juv	venile Ca	ses and A		ion by C ounty	ase Type	and Age	Group				
ಕ		_	Tra	affic Offer	nse		itus Offei	nse	M	isdemear	nor		Felony	
District	County	Age Group	# Cases	# Admit	% Admit	# Cases	# Admit	% Admit	# Cases	# Admit	% Admit	# Cases	# Admit	% Admit
	D	11-13	0	0	0%	1	1	100%	0	0	0%	0	0	0%
	Banner	17	0	0	0%	0	0	0%	1	1	100%	0	0	0%
		11-13	0	0	0%	1	1	100%	1	1	100%	0	0	0%
	Box Butte	16	0	0	0%	0	0	0%	4	4	100%	0	0	0%
		17	0	0	0%	0	0	0%	3	3	100%	0	0	0%
		10 and under	0	0	0%	0	0	0%	0	0	0%	1	0	0%
		11-13	0	0	0%	0	0	0%	0	0	0%	1	0	0%
	Cheyenne	14-15	0	0	0%	1	0	0%	3	2	67%	1	0	0%
		16	0	0	0%	0	0	0%	5	3	60%	0	0	0%
		17	0	0	0%	0	0	0%	2	2	100%	0	0	0%
	Dawes	10 and under	0	0	0%	2	0	0%	0	0	0%	0	0	0%
		11-13	0	0	0%	1	0	0%	1	1	100%	1	1	100%
		14-15	0	0	0%	2	2	100%	11	8	73%	0	0	0%
		16	2	2	100%	1	0	0%	6	4	67%	0	0	0%
		17	0	0	0%	0	0	0%	14	12	86%	0	0	0%
7		11-13	0	0	0%	0	0	0%	2	0	0%	0	0	0%
D12		14-15	0	0	0%	0	0	0%	2	0	0%	0	0	0%
	Garden	16	0	0	0%	0	0	0%	1	1	100%	0	0	0%
		17	0	0	0%	0	0	0%	1	0	0%	0	0	0%
	17: 1 11	16	0	0	0%	0	0	0%	2	2	100%	0	0	0%
	Kimball	17	0	0	0%	0	0	0%	3	2	67%	0	0	0%
		14-15	0	0	0%	1	1	100%	6	2	33%	1	1	100%
	Morrill	16	0	0	0%	0	0	0%	2	2	100%	0	0	0%
		17	0	0	0%	0	0	0%	3	3	100%	0	0	0%
		11-13	0	0	0%	9	7	78%	27	24	89%	3	3	100%
	C u pl c	14-15	1	0	0%	19	16	84%	42	32	76%	4	3	75%
	Scotts Bluff	16	0	0	0%	14	10	71%	26	23	88%	5	2	40%
		17	0	0	0%	6	6	100%	26	24	92%	2	2	100%
		10 and under	0	0	0%	0	0	0%	1	1	100%	0	0	0%
	01 1	11-13	0	0	0%	0	0	0%	4	3	75%	0	0	0%
	Sheridan	14-15	0	0	0%	1	1	100%	15	10	67%	2	2	100%
		16	0	0	0%	1	0	0%	5	4	80%	1	1	100%
		17	0	0	0%	0	0	0%	2	2	100%	1	1	100%

	Juvenile Cases and Adjudication by Case Type and Gender County													
ict			Tra	affic Offer	nse	Sta	itus Offer	nse	Mi	isdemear	or		Felony	
District	County	Gender	# Cases	# Admit	% Admit	# Cases	# Admit	% Admit	# Cases	# Admit	% Admit	# Cases	# Admit	% Admit
	D	Female	0	0	0%	1	1	100%	0	0	0%	0	0	0%
	Banner	Male	0	0	0%	0	0	0%	1	1	100%	0	0	0%
	Box Butte	Female	0	0	0%	0	0	0%	2	2	100%	0	0	0%
	Box Butte	Male	0	0	0%	1	1	100%	6	6	100%	0	0	0%
	-1	Female	0	0	0%	0	0	0%	3	2	67%	0	0	0%
	Chey- enne	Male	0	0	0%	1	0	0%	6	4	67%	3	0	0%
	enne	Unknown	0	0	0%	0	0	0%	1	1	100%	0	0	0%
	Dawes	Female	1	1	100%	6	2	33%	14	9	64%	0	0	0%
		Male	1	1	100%	0	0	0%	18	16	89%	1	1	100%
D12	Garden	Female	0	0	0%	0	0	0%	5	1	20%	0	0	0%
	Garden	Male	0	0	0%	0	0	0%	1	0	0%	0	0	0%
	Kimball	Male	0	0	0%	0	0	0%	5	4	80%	0	0	0%
	Morrill	Female	0	0	0%	0	0	0%	2	1	50%	0	0	0%
	MOTTIII	Male	0	0	0%	1	1	100%	9	6	67%	1	1	100%
	0	Female	1	0	0%	23	19	83%	38	33	87%	0	0	0%
	Scotts Bluff	Male	0	0	0%	25	20	80%	81	70	86%	14	10	71%
	Diuii	Unknown	0	0	0%	0	0	0%	2	0	0%	0	0	0%
	Sheridan	Female	0	0	0%	1	0	0%	10	6	60%	1	1	100%
	Sheridan	Male	0	0	0%	1	1	100%	17	14	82%	3	3	100%

	Juvenile Cases and Adjudication by Case Type and Race/Ethnicity													
						С	ounty							
ict			Tra	affic Offe	nse	Sta	tus Offer	nse	M	isdemear	or		Felony	
District	County	Race	# Cases	# Admit	% Admit									
	_	White	0	0	0%	0	0	0%	1	1	100%	0	0	0%
	Banner	Unknown	0	0	0%	1	1	100%	0	0	0%	0	0	0%
	D D 44	Am. Indian	0	0	0%	0	0	0%	1	1	100%	0	0	0%
	Box Butte	White	0	0	0%	1	1	100%	5	5	100%	0	0	0%
		Unknown	0	0	0%	0	0	0%	2	2	100%	0	0	0%
	Cl	White	0	0	0%	1	0	0%	9	7	78%	2	0	0%
	Cheyenne	Unknown	0	0	0%	0	0	0%	1	0	0%	1	0	0%
	Dawes	Am. Indian	0	0	0%	0	0	0%	3	2	67%	0	0	0%
		Hispanic	0	0	0%	0	0	0%	2	2	100%	0	0	0%
		White	2	2	100%	0	0	0%	23	20	87%	1	1	100%
		Unknown	0	0	0%	6	2	33%	4	1	25%	0	0	0%
	Garden	White	0	0	0%	0	0	0%	4	0	0%	0	0	0%
D12		Unknown	0	0	0%	0	0	0%	2	1	50%	0	0	0%
D12	Kimball	White	0	0	0%	0	0	0%	5	4	80%	0	0	0%
		Hispanic	0	0	0%	0	0	0%	2	1	50%	0	0	0%
	Morrill	White	0	0	0%	1	1	100%	8	6	75%	1	1	100%
		Unknown	0	0	0%	0	0	0%	1	0	0%	0	0	0%
		Am. Indian	0	0	0%	1	1	100%	7	6	86%	0	0	0%
	Scotts	Hispanic	0	0	0%	0	0	0%	26	22	85%	1	1	100%
	Bluff	White	0	0	0%	0	0	0%	23	21	91%	1	1	100%
		Other	0	0	0%	0	0	0%	2	1	50%	0	0	0%
		Unknown	1	0	0%	47	38	81%	63	53	84%	12	8	67%
		Am. Indian	0	0	0%	0	0	0%	21	17	81%	2	2	100%
	Sheridan	White	0	0	0%	2	1	50%	3	1	33%	2	2	100%
		Other	0	0	0%	0	0	0%	1	1	100%	0	0	0%
		Unknown	0	0	0%	0	0	0%	2	1	50%	0	0	0%

Part (b) Juveniles Prosecuted in Adult Criminal Court - Case Type

Nebraska Revised Statute 24-1007 (b) Juveniles prosecuted in adult criminal court for felonies, misdemeanors, and traffic offenses. The information shall include juveniles sentenced to terms in adult jails and prisons and juveniles placed on adult probation.

Juveniles Prosecuted in Adult Criminal Court tables consist of criminal and traffic cases in county court and criminal cases in district court that reached the point of sentencing in 2016. Cases with multiple charges are counted once per case and reported as the most severe offense. Cases for juveniles ages 13 and below must be filed and stay in juvenile court; however, judges have the authority to allow these cases in criminal court. Therefore, only juveniles ages 14 through 17 at the time of the offense appear in adult criminal court data, with rare exceptions.

	Juveniles Prosecuted in Adult Criminal Court by Case Type District												
			All Cases		Traffic		Misdemeanor		Felony				
District	Demographic	Cohort	#	% of Total*	#	% of Cohort	#	% of Cohort	#	% of Cohort			
		14-15	2	15%	1	100%	1	10%	0	0%			
	Age Group	16	2	15%	0	0%	2	20%	0	0%			
		17	9	69%	0	0%	7	70%	2	100%			
	Gender	Female	2	15%	1	100%	1	10%	0	0%			
D12	Gender	Male	11	85%	0	0%	9	90%	2	100%			
		Am. Indian	3	27%	0	0%	3	33%	0	0%			
	Daga/Ethminita	Hispanic	6	55%	1	100%	5	56%	0	0%			
	Race/Ethnicity	White	2	18%	0	0%	1	11%	1	100%			
		Unknown	2		0		1		1				
Dis	District Total 13 100% 1 100% 10 100% 2 100%												

^{*}Percent of total cases is calculated using the valid percent within the demographic (does not include cases with unknown gender or unknown race/ethnicity).

Jı	Juveniles Prosecuted in Adult Criminal Court by Case Type and Age Group County												
rict	0 1	0.1	All Cases	Traffic	Misdemeanor	Felony							
District	County	Cohort	# Cases	# Cases	# Cases	# Cases							
	Kimball	14-15	1	1	0	0							
		16	1	0	1	0							
D12	Scotts Bluff	17	9	0	7	2							
	Sheridan	14-15	1	0	1	0							
		16	1	0	1	0							

	Juveniles Prosecuted in Adult Criminal Court by Case Type and Gender County												
rict	C 4	6.1.4	All Cases	Traffic	Misdemeanor	Felony							
District	County	Cohort	# Cases	# Cases	# Cases	# Cases							
	Kimball	Female	1	1	0	0							
	Kiiiibaii	Male	1	0	1	0							
D12	Scotts Bluff	Female	1	0	1	0							
D12	Scotts Bluff	Male	8	0	6	2							
	Sheridan	Male	2	0	2	0							
	Sheridan	Male	1	0	1	0							

	Juveniles Prosecuted in Adult Criminal Court by Case Type and Race/Ethnicity County												
rict	0 4	0.1	All Cases	Traffic	Misdemeanor	Felony							
County		Cohort	# Cases	# Cases	# Cases	# Cases							
	Kimball	Hispanic	1	1	0	0							
	Kiiiibaii	White	1	0	1	0							
		Indian	2	0	2	0							
D12	C 44 - Dl - 47	Hispanic	5	0	5	0							
D12	Scotts Bluff	White	1	0	0	1							
		Unknown	1	0	0	1							
	Sheridan	Indian	1	0	1	0							
	Sneridan	Unknown	1	0	1	0							

Part (b) Juveniles Prosecuted in Adult Criminal Court - Sentence

Nebraska Revised Statute 24-1007 (b) Juveniles prosecuted in adult criminal court for felonies, misdemeanors, and traffic offenses. The information shall include juveniles sentenced to terms in adult jails and prisons and juveniles placed on adult probation.

Juveniles Prosecuted in Adult Criminal Court tables include criminal and traffic cases in county court and criminal cases in district court that reached the point of sentencing in 2016. If multiple sentencing types occur within a case (ex. probation/jail), all sentencing types are included.

	Juveniles Prosecuted in Adult Criminal Court by Sentence District												
			A	All Cases	Pro	bation		Jail	P	rison			
District	Demographic	Cohort	#	% of Total*	#	% of Cohort	#	% of Cohort	#	% of Cohort			
		14-15	1	3%	0	0%	0	0%	1	100%			
	Age Group	16	7	22%	3	43%	2	29%	2	29%			
		17	24	75%	9	38%	15	63%	0	0%			
	C 1	Female	2	13%	1	50%	1	50%	0	0%			
D12	Gender	Male	13	87%	5	38%	8	62%	0	0%			
		Am. Indian	3	25%	1	33%	2	67%	0	0%			
	D /F41 : -:4	Hispanic	7	58%	2	29%	5	71%	0	0%			
	Race/Ethnicity	White	2	17%	1	50%	1	50%	0	0%			
		Unknown	3		2	67%	1	33%	0	0%			
Dis	District Total 15 100% 6 38% 9 53% 0 9%												

^{*}Percent of total cases is calculated using the valid percent within demographic (does not include cases with unknown gender or unknown race/ethnicity).

	Juveniles Prosecuted in Adult Criminal Court by Sentence and Age Group County												
District	Country	Cohort	All Cases	Probation	Jail	Prison							
District	County	Collort	# Cases	# Cases	# Cases	# Cases							
	77: 1 11	14-15	1	1	0	0							
	Kimball	16	1	1	0	0							
D12	Scotts Bluff	17	11	2	9	0							
	Sheridan	14-15	1	1	0	0							
		16	1	1	0	0							

	Juveniles Prosecuted in Adult Criminal Court by Sentence and Gender County												
District	Country	Cohort	All Cases	Probation	Jail	Prison							
District	County	Collort	# Cases	# Cases	# Cases	# Cases							
	Kimball	Female	1	1	0	0							
	Kiiiibaii	Male	1	1	0	0							
D12	C " Pl "	Female	1	0	1	0							
	Scotts Bluff	Male	10	2	8	0							
	Sheridan	Male	2	2	0	0							

Juveniles Prosecuted in Adult Criminal Court by Sentence and Race/Ethnicity County												
District	County	Cohort	All Cases	Probation	Jail	Prison						
District	County	Collort	# Cases	# Cases	# Cases	# Cases						
	77: 1 11	Hispanic	1	1	0	0						
	Kimball	White	1	1	0	0						
		Am. Indian	2	0	2	0						
D12		Hispanic	6	1	5	0						
D12	Scotts Bluff	White	1	0	1	0						
		Unknown	2	1	1	0						
	Sheridan	Am. Indian	1	1	0	0						
	Sheridan	Unknown	1	1	0	0						

Part (c) Motions to Transfer Courts and Transfers

Nebraska Revised Statute 24-1007 (c) The number of motions to transfer and the number of cases transferred to adult court from juvenile court and from adult criminal court to juvenile court.

The data for Motions to Transfer Cases and Cases Transferred consists of county court and district court adult criminal cases and county court and separate juvenile court juvenile cases within the same county. Motions to transfer cases and cases transferred that were entered in 2016 were included in the file. Cases may have been filed previously and transferred in 2016. There can be multiple motions to transfer a case and all are reported; transfers occur once per case.

	Motions to Transfer Courts and Transfers District													
5				*	Court to Court				Court to e Court					
District	Demographic	Cohort	Motion to	o Transfer	Trans	ferred	Motion to	o Transfer	Trans	ferred				
			#	%	#	%	#	%	#	%				
		11-13	0	0%	0	0%	0	0%	1	5%				
	Age Group	14-15	0	0%	0	0%	0	0%	3	14%				
		16	6	100%	1	50%	1	13%	4	18%				
		17	0	0%	1	50%	7	88%	14	64%				
D12		Female	0	0%	1	50%	3	38%	9	43%				
D12	Gender	Male	6	100%	1	50%	5	63%	12	57%				
		Unknown	0	0%	0	0%	0	0%	1	5%				
		Hispanic	0	0%	0	0%	1	14%	8	44%				
	Race/Ethnicity	White	6	100%	1	100%	6	86%	10	56%				
		Unknown	0		1		1		4					
Dis	strict Total		6	100%	2	100%	8	100%	22	100%				

Motions to Transfer Courts and Transfers by Age Group County												
			Juvenile Court	to Adult Court	Adult Court to	Juvenile Court						
District	County	Cohort	Motion to Transfer	Transferred	Motion to Transfer	Transferred						
	Kimball	17	0	0	0	1						
		11-13	0	0	0	1						
D10	0 44 Pl 6	14-15	0	0	0	3						
D12	Scotts Bluff	16	6	1	1	4						
		17	0	1	7	12						
	Sheridan	17	0	0	0	1						

	Motions to Transfer Courts and Transfers by Gender County												
			Juvenile Court	to Adult Court	Adult Court to	Juvenile Court							
District	County	Cohort	Motion to Transfer	Transferred	Motion to Transfer	Transferred							
	Kimball	Male	0	0	0	1							
	Scotts Bluff	Female	0	1	3	9							
D12		Male	6	1	5	10							
		Unknown	0	0	0	1							
	Sheridan	Male	0	0	0	1							

Motions to Transfer Courts and Transfers by Race/Ethnicity County												
			Juvenile Court	to Adult Court	Adult Court to	Juvenile Court						
District	County Cohort		Motion to Transfer	Transferred	Motion to Transfer	Transferred						
	Kimball	White	0	0	0	1						
		Hispanic	0	0	1	8						
D12	Scotts Bluff	White	6	1	6	8						
		Unknown	0	1	1	4						
	Sheridan	White	0	0	0	1						

Part (d) Probation - Cases

Nebraska Revised Statute 24-1007 (d) Juveniles placed on juvenile probation, the number of juveniles on probation in out-of-home care, the number of juveniles completing probation, the number of motions to revoke probation and probation revocations, and the average length of time on probation.

Juvenile Probation Activity - <u>Cases</u> tables consist of juvenile probation cases in county court and separate juvenile court that had the following activities during the year: placed on probation, out-of-home placement, motions to revoke, probation revoked, or satisfactory release. Probation cases may have multiple motions to revoke probation and multiple probation revocations. Cases may have been ordered to probation in previous years. All probation types are included.

	Juvenile Probation Activity - Cases District											
Dis-	Demo- graphic	Cohort	Placed on Probation		Out-of-home Placement		Motions to Revoke		Probation Revoked		Satisfactory Release	
trict		Collort	# of Cases	% of Total*	# of Cases	% of Total*	# of Cases	% of Total*	# of Cases	% of Total*	# of Cases	% of Total*
		10 & under	2	1%	0	0%	1	1%	0	0%	2	1%
		11-13	69	20%	0	0%	18	21%	0	0%	64	22%
	Age Group	14-15	117	34%	4	67%	33	39%	1	33%	91	31%
	Group	16	77	22%	1	17%	19	22%	1	33%	66	23%
		17	80	23%	1	17%	14	16%	1	33%	66	23%
		F	109	33%	1	17%	35	42%	0	0%	111	40%
	Gender	M	226	67%	5	83%	49	58%	3	100%	170	60%
D12		Unknown	10		0		1		0		8	
		Am. Indian	0	0%	0	0%	8	17%	0	0%	0	0%
		Black	1	1%	0	0%	0	0%	0	0%	3	2%
	Race/	Hispanic	44	28%	0	0%	16	33%	1	100%	48	26%
	Ethnic- ity	White	111	70%	4	100%	24	50%	0	0%	134	72%
		Other	2	1%	0	0%	0	0%	0	0%	1	1%
		Unknown	150		1		37		2		91	
	Dist	rict Total	308	100%	5	100%	85	100%	3	100%	277	100%

^{*}Percent of total cases is calculated using the valid percent (cases with unknown gender or unknown race/ethnicity are not included).

Juvenile Probation Activity - Cases
by Age Group
County

	County Placed on Out-of-home Motions to Probation Satisfactory													
District	County	Age Group	Placed on Probation	Out-of-home Placement	Motions to Revoke	Probation Revoked	Satisfactory Release							
		11-13	1	0	0	0	0							
	Banner	14-15	1	0	0	0	0							
		11-13	4	0	0	0	5							
		14-15	4	1	3	0	2							
	Box Butte	16	6	0	0	0	6							
		17	8	0	0	0	5							
		11-13	1	0	1	0	2							
		14-15	4	2	0	0	4							
	Cheyenne	16	6	1	1	0	6							
		17	7	0	0	0	5							
		10 & under	0	0	1	0	0							
		11-13	2	0	0	0	1							
	Dawes	14-15	8	0	1	0	1							
		16	9	0	0	0	9							
		17	11	0	0	0	9							
	Deuel	16	1	0	0	0	0							
	Garden	14-15	0	0	1	0	2							
		16	0	0	0	0	1							
		17	0	0	0	0	1							
D12		11-13	0	0	0	0	3							
	Kimball	14-15	0	0	0	0	1							
		16	2	0	0	0	3							
		17	3	1	0	0	9							
		11-13	2	0	0	0	5							
	Morrill	14-15	4	0	0	0	3							
	WOTTIII	16	2	0	0	0	4							
		17	3	0	0	0	4							
		10 & under	1	0	0	0	1							
		11-13	55	0	17	0	46							
	Scotts Bluff	14-15	83	1	27	1	70							
		16	47	0	17	1	31							
		17	45	0	13	1	31							
		10 & under	1	0	0	0	1							
		11-13	4	0	0	0	2							
	Sheridan	14-15	13	0	1	0	7							
		16	4	0	1	0	6							
		17	3	0	1	0	1							
	Sioux	14-15	0	0	0	0	1							
		17	0	0	0	0	1							

Juvenile Probation Activity - Cases by Gender County												
District	County	Gender	Placed on Probation	Out-of-home Placement	Motions to Revoke	Probation Revoked	Satisfactory Release					
	D	Male	1	0	0	0	0					
	Banner	Unknown	1	0	0	0	0					
		Female	10	1	1	0	9					
	Box Butte	Male	11	0	1	0	9					
		Unknown	1	0	1	0	0					
		Female	5	0	0	0	5					
	Cheyenne	Male	12	3	2	0	11					
		Unknown	1	0	0	0	1					
	Dawes	Female	10	0	1	0	6					
		Male	20	0	1	0	14					
	Deuel	Male	1	0	0	0	0					
	Garden	Female	0	0	0	0	1					
D12	Garden	Male	0	0	1	0	3					
	Kimball	Female	1	0	0	0	7					
	Kimbali	Male	4	1	0	0	9					
		Female	1	0	0	0	7					
	Morrill	Male	9	0	0	0	8					
		Unknown	1	0	0	0	1					
		Female	76	0	32	0	70					
	Scotts Bluff	Male	149	1	42	3	104					
		Unknown	6	0	0	0	5					
		Female	6	0	1	0	4					
	Sheridan	Male	19	0	2	0	12					
		Unknown	0	0	0	0	1					
	Sioux	Female	0	0	0	0	2					

		Juven		Activity - Cas	ses									
	by Race/Ethnicity County													
District	County	Race/Ethnicity	Placed on Probation	Out-of-home Placement	Motions to Revoke	Probation Revoked	Satisfactory Release							
	Banner	Unknown	2	0	0	0	0							
		Am. Indian	2	0	0	0	3							
	Box Butte	White	14	0	0	0	12							
		Unknown	6	1	3	0	3							
		Hispanic	0	0	0	0	1							
	Cheyenne	White	17	3	2	0	15							
		Unknown	1	0	0	0	1							
		Am. Indian	2	0	0	0	1							
		Black	0	0	0	0	1							
	Dawes	Hispanic	2	0	0	0	0							
		White	24	0	2	0	17							
		Unknown	2	0	0	0	1							
	Deuel	Unknown	1	0	0	0	0							
	Garden	White	0	0	1	0	4							
	Kimball	Black	1	0	0	0	1							
D12		Hispanic	0	0	0	0	2							
D12		White	4	1	0	0	13							
		Hispanic	1	0	0	0	3							
	Morrill	White	9	0	0	0	11							
		Unknown	1	0	0	0	2							
		Am. Indian	13	1	6	0	3							
		Hispanic	41	0	16	1	41							
	Scotts Bluff	White	38	0	18	0	53							
		Other	2	0	0	0	0							
		Unknown	137	0	34	2	82							
		Am. Indian	20	0	2	0	5							
		Hispanic	0	0	0	0	1							
	Sheridan	White	5	0	1	0	8							
		Other	0	0	0	0	1							
		Unknown	0	0	0	0	2							
	C: -	Black	0	0	0	0	1							
	Sioux	White	0	0	0	0	1							

Part (d) Probation - Youth

Nebraska Revised Statute 24-1007 (d) Juveniles placed on juvenile probation, the number of juveniles on probation in out-of-home care, the number of juveniles completing probation, the number of motions to revoke probation and probation revocations, and the average length of time on probation.

The Juvenile Probation Activity - <u>Youth</u> data is provided from the Administrative Office of Probation's case management system, Nebraska Probation Application for Community Safety (NPACS). The table reports the number and percent of youth with various activity during the year. Youth are counted once in each category, regardless of the number of out-of-home placements, motions to revoke, or cases they may have in the court system. Age groups report age at the time of arrest, with the exception of the average length of probation, which reports age at the time of exit from probation.

	Juvenile Probation Activity - Youth District													
District	Demo- graphic	Cohort	Place Proba		Out-of Places	F-home ment ²	Motio Revo		Prob Revo		Satisfa Rele	actory ase ⁵		e Length bation*
Dist			# of Youth	% of Total	# of Youth	% of Total	# of Youth	% of Total	# of Youth	% of Total	# of Youth	% of Total	# of Youth	Months
		10 & Under	0	0%	0	0%	0	0%	0	0%	1	1%	1	14.0
		11-13	20	14%	8	11%	2	4%	0	0%	13	7%	14	9.9
	Age Group	14-15	38	26%	19	25%	13	25%	0	0%	27	14%	31	10.4
		16	35	24%	18	24%	10	19%	0	0%	39	20%	43	16.1
		17	43	29%	23	31%	17	33%	2	40%	57	30%	73	13.3
		18+	11	7%	7	9%	10	19%	3	60%	56	29%	98	16.4
	Gender	Female	54	37%	24	32%	15	29%	1	20%	65	34%	89	11.8
2	Gender	Male	93	63%	51	68%	37	71%	4	80%	128	66%	171	15.7
D12		Am. Indian	26	18%	13	17%	8	15%	1	20%	26	13%	47	20.5
		Asian/P.I.	1	1%	0	0%	0	0%	0	0%	0	0%	0	0.0
	Race	Black	4	3%	2	3%	0	0%	0	0%	3	2%	4	9.8
		White	76	52%	40	53%	21	40%	1	20%	101	52%	127	12.6
		Other	40	27%	20	27%	23	44%	3	60%	63	33%	82	13.9
	Ethnicity	Hispanic Origin	50	34%	22	29%	24	46%	4	80%	67	35%	92	13.5
	Ethnicity	Non- Hispanic	97	66%	53	71%	28	54%	1	20%	126	65%	168	15.0
	Distric	t Total	147	100%	75	100%	52	100%	5	100%	193	100%	260	14.4

^{*}The Juvenile Court's jurisdicition terminates at the age of majority. The age group for 18 year olds average length of probation includes 18 and 19 year olds.

¹ Age at which the probation term began. ² Age at the first admission to out-of-home placement.

³ Age as of the file date for motion to revoke. ⁴ Age as of the disposition date for motion to revoke.

⁵ Age as of the disposition date for discharge from probation.

^{*}The Juvenile Court's jurisdicition terminates at the age of majority. The age group for 18 year olds average length of probation includes 18 and 19 year olds.

Youth Level of Service/Case Management Inventory (YLS/CMI) is an assessment tool used to determine the level of risk and appropriate placement for youth on probation. The following table shows the classification results of youth upon entry and exit from probation.

Classification based on Youth Level of Service/ Case Management Inventory Level											
District	Risk Category	Initial Cla	ssification	Final Classification							
District	Tubic Gutegory	#	%	#	%						
	Juvenile Community-Based Resource (Low, Moderate Low Risk)	69	47%	150	58%						
D12	Juvenile Community-Based Intervention (High, Moderate High Risk)	78	53%	110	42%						
	Total Youth	147	100%	260	100%						

^{*}No YLS/CMI assessment completed prior to termination of probation due to a brief probation term or successful completion of pre-adjudicated services.

As a part of the Interstate Compact on the Placement of Children (ICPC), Nebraska monitors youth from out of state. These are notated in county tables as "out of state."

	Juvenile Probation Activity - Youth by Age Group County												
Dis- trict	County	Cohort	Placed on Probation ¹	Out-of- home Placement ²	Motions to Revoke ³	Probation Revoked ⁴	Satisfactory Release ⁵	Average I Proba					
			# of Youth	# of Youth	# of Youth	# of Youth	# of Youth	# of Youth	Months				
		11-13	1	1	0	0	0	0	0.0				
	Banner	14-15	1	0	0	0	0	0	0.0				
		16	0	0	1	0	0	0	0.0				
		11-13	2	1	0	0	1	1	4.0				
	Box Butte	14-15	2	1	1	0	1	1	6.0				
		16	2	1	0	0	0	0	0.0				
		17	4	1	0	0	1	1	5.0				
		18	3	0	0	0	4	4	3.8				
		11-13	1	0	0	0	0	0	0.0				
D12		14-15	2	2	1	0	1	1	6.0				
D12	Chayyamma	16	5	3	0	0	5	5	23.2				
	Cheyenne	17	7	2	2	0	2	3	9.0				
		18	1	1	0	0	5	7	14.6				
		19	0	0	0	0	1	0	0.0				
		11-13	1	1	0	0	0	0	0.0				
		14-15	1	0	0	0	2	2	14.0				
	Dawes	16	1	0	0	0	0	0	0.0				
		17	6	0	0	0	1	2	8.5				
		18	0	0	0	0	0	4	26.0				
	Deuel	16	1	0	0	0	0	0	0.0				

		J	uvenile Prol	bation Activi		y Age Grou	p		
	1			Cou	nty				
Dis- trict	County	Cohort	Placed on Probation ¹	Out-of- home Placement ²	Motions to Revoke ³	Probation Revoked ⁴	Satisfactory Release ⁵	Average I Proba	
			# of Youth	# of Youth	# of Youth	# of Youth	# of Youth	# of Youth	Months
		14-15	0	0	0	0	1	1	11.0
	Garden	16	0	0	0	0	1	1	11.0
	Garden	17	0	0	0	0	1	1	8.0
		18	0	0	0	0	1	1	12.0
		14-15	0	0	0	0	1	1	8.0
	Kimball	16	1	0	0	0	3	3	13.0
	Kiiiibaii	17	2	2	1	0	4	5	6.8
		18	0	1	1	0	5	5	4.4
		11-13	2	0	0	0	4	4	10.5
		14-15	1	1	0	0	0	0	0.0
	Morrill	16	1	0	0	0	0	0	0.0
		17	2	0	0	0	3	3	13.3
		18	0	0	1	0	1	1	7.0
	Out of State	16	1	0	0	0	1	1	12.0
D12		17	1	1	0	0	2	3	7.7
Cont.		18	0	0	0	0	1	4	12.8
		10 & Under	0	0	0	0	1	1	14.0
		11-13	12	5	2	0	7	8	9.5
		14-15	30	15	11	0	21	25	10.6
	Scotts Bluff	16	23	14	9	0	28	31	15.2
		17	21	16	14	2	42	54	15.0
		18	7	5	8	3	31	64	15.9
		19	0	0	0	0	1	0	0.0
		11-13	1	0	0	0	1	1	16.0
		14-15	1	0	0	0	0	0	0.0
	Sheridan	16	0	0	0	0	1	2	22.0
	Sileridan	17	0	1	0	0	1	1	0.0
		18	0	0	0	0	2	6	44.3
		19	0	0	0	0	2	0	0.0
	Sioux	18	0	0	0	0	2	2	6.0

¹ Age at which the probation term began. ² Age at the first admission to out-of-home placement.

³ Age as of the file date for motion to revoke. ⁴ Age as of the disposition date for motion to revoke.

⁵ Age as of the disposition date for discharge from probation.

^{*}The Juvenile Court's jurisdicition terminates at the age of majority. The age group for 18 year olds average length of probation includes 18 and 19 year olds.

	Juvenile Probation Activity - Youth by Gender County												
District	County	Cohort	Placed on Probation	Out-of- home Placement	Motions to Revoke	Probation Revoked	Satisfacto- ry Release	Average l Proba	Length of ation*				
			# of Youth	# of Youth	# of Youth	# of Youth	# of Youth	# of Youth	Months				
	Banner	Female	1	1	0	0	0	0	0.0				
	Daimei	Male	1	0	1	0	0	0	0.0				
	Box Butte	Female	6	1	1	0	2	2	5.0				
		Male	7	3	0	0	5	5	4.0				
	Cheyenne	Female	3	1	0	0	5	5	6.8				
	Glicyclinic	Male	13	7	3	0	9	11	19.7				
	Dawes	Female	1	0	0	0	0	0	0.0				
		Male	8	1	0	0	3	8	18.6				
	Deuel	Male	1	0	0	0	0	0	0.0				
	Garden	Female	0	0	0	0	1	1	11.0				
D12		Male	0	0	0	0	3	3	10.3				
	Kimball	Female	0	0	0	0	5	5	9.6				
	Kiiiibaii	Male	3	3	2	0	8	9	6.1				
	Morrill	Female	0	0	1	0	3	3	14.3				
	WIOTTIII	Male	6	1	0	0	5	5	9.2				
	Out of State	Male	2	1	0	0	4	8	10.8				
	Scotts Bluff	Female	42	20	13	1	46	69	12.4				
	Scous Diuif	Male	51	35	31	4	85	114	15.7				
	Sheridan	Female	1	1	0	0	1	2	29.0				
	Sileridan	Male	1	0	0	0	6	8	37.1				
	Sioux	Female	0	0	0	0	2	2	6.0				

		J	uvenile Prol	oation Activ County		oy Race			
District	County	Cohort	Placed on Probation	homo		Probation Revoked	Satisfacto- ry Release	Average I Proba	
			# of Youth	# of Youth	# of Youth	# of Youth	# of Youth	# of Youth	Months
	Banner	White	1	1	0	0	0	0	0.0
	Danner	Other	1	0	1	0	0	0	0.0
		Am. Indian	6	2	1	0	3	3	4.0
	Box Butte	Black	1	0	0	0	0	0	0.0
	Dox Dutte	White	5	2	0	0	4	4	4.5
		Other	1	0	0	0	0	0	0.0
		Am. Indian	3	0	0	0	0	0	0.0
	Cheyenne	White	10	6	2	0	13	15	16.3
	,	Other	3	2	1	0	1	1	6.0
	Dawes	Am. Indian	1	0	0	0	0	0	0.0
		Black	2	1	0	0	1	1	25.0
		White	5	0	0	0	2	7	17.7
		Other	1	0	0	0	0	0	0.0
	Deuel	Asian/P.I.	1	0	0	0	0	0	0.0
	Garden	White	0	0	0	0	4	4	10.5
D12	Kimball	Am. Indian	0	0	0	0	1	1	31.0
D12		White	3	3	2	0	10	11	5.5
		Other	0	0	0	0	2	2	6.0
		Am. Indian	1	0	0	0	1	1	8.0
	Morrill	White	4	1	0	0	4	4	9.5
		Other	1	0	1	0	3	3	14.3
		Am. Indian	1	0	0	0	0	0	0.0
		Black	1	0	0	0	0	1	2.0
	Out of State	White	0	1	0	0	3	6	12.0
		Other	0	0	0	0	1	1	12.0
		Am. Indian	12	11	7	1	16	34	17.6
	Scotts Bluff	White	48	26	17	1	59	74	13.3
		Other	33	18	20	3	56	75	14.3
		Am. Indian	2	0	0	0	5	8	39.3
	Sheridan	Black	0	1	0	0	0	0	0.0
		White	0	0	0	0	2	2	12.0
	Sioux	Black	0	0	0	0	2	2	6.0

		Juven	ile Probatio	n Activity - County	Youth by E	thnicity			
District	County	Cohort	Placed on Probation	Out-of- home Placement	Motions to Revoke	Probation Revoked	Satisfactory Release	Average L Probat	
			# of Youth	# of Youth	# of Youth	# of Youth	# of Youth	# of Youth	Months
	Dannan	Hispanic Origin	1	0	1	0	0	0	0
	Banner	Non-Hispanic	1	1	0	0	0	0	0
	Box Butte	Hispanic Origin	1	0	0	0	1	1	6.00
		Non-Hispanic	12	4	1	0	6	6	4.00
	Cheyenne	Hispanic Origin	4	2	1	0	2	2	9.50
	Cheyenne	Non-Hispanic	12	6	2	0	12	14	16.57
	Dawes	Hispanic Origin	2	1	0	0	0	0	0
		Non-Hispanic	7	0	0	0	3	8	18.63
	Deuel	Non-Hispanic	1	0	0	0	0	0	0
D12	Garden	Non-Hispanic	0	0	0	0	4	4	10.50
D12	Kimball	Hispanic Origin	0	0	0	0	3	3	5.33
	Kiiiibaii	Non-Hispanic	3	3	2	0	10	11	7.91
	Morrill	Hispanic Origin	2	0	0	0	3	3	14.67
	WIOTTH	Non-Hispanic	4	1	1	0	5	5	9.00
	Out of State	Hispanic Origin	0	0	0	0	2	4	13.00
	Out of state	Non-Hispanic	2	1	0	0	2	4	8.50
	Scotts Bluff	Hispanic Origin	40	19	22	4	56	79	14.01
	Scotts Diuli	Non-Hispanic	53	36	22	1	75	104	14.86
	Sheridan	Non-Hispanic	2	1	0	0	7	10	36.22
	Sioux	Non-Hispanic	0	0	0	0	2	2	6.00

Part (e) Juveniles Access to Counsel

Nebraska Revised Statute 24-1007 (e) juveniles with and without access to counsel in juvenile and adult court, both appointed and retained.

The Juveniles Access to Counsel table displays the percent of juveniles represented by an attorney in criminal cases from county court and district court and juvenile cases from county court and separate juvenile court. Data includes new cases filed and cases transfered from one county to another during calendar year 2016. Cases filed in 2016 may not have reached the sentencing/adjudication stage of proceedings.

				Juveniles	Access to District	Counsel				
				Criminal C	Court Cases			Juvenile C	ourt Cases	
District	Demo- graphic	Cohort	Total Criminal Court Cases	# Without Counsel	# With Counsel	% With Counsel	Total Juvenile Court Cases	# Without Counsel	# With Counsel	% With Counsel
		10 and under	0	0	0	0%	7	3	4	57%
		11-13	0	0	0	0%	65	35	30	46%
	Age Group	14-15	9	9	0	0%	133	75	58	44%
		16	26	23	3	12%	95	58	37	39%
		17	76	51	25	33%	77	35	42	55%
		Female	40	31	9	23%	137	80	57	42%
D14	Gender	Male	67	50	17	25%	238	124	114	48%
D12		Unknown	4	2	2	50%	2	2	0	0%
		Am. Indian	13	10	3	23%	41	20	21	51%
		Black	2	2	0	0%	0	0	0	0%
	Race/Eth-	Hispanic	23	19	4	17%	36	24	12	33%
	nicity	White	47	35	12	26%	117	55	62	53%
		Other	0	0	0	0%	3	2	1	33%
		Unknown	26	17	9	35%	180	105	75	42%
	Distric	t Total	111	83	28	25%	377	206	171	45%

			Juven	iles Access t	o Counsel b	y Age Grou	p				
					County						
				Criminal (Court Cases	1		<u> </u>	ile Court Cases		
District	County	Cohort	Total Cases	# Without Counsel	# With Counsel	% With Counsel	Total Cases	# Without Counsel	# With Counsel	% With Counsel	
		11-13	0	0	0	0%	1	1	0	0%	
	Banner	16	1	1	0	0%	0	0	0	0%	
		17	1	1	0	0%	1	1	0	0%	
		11-13	0	0	0	0%	3	0	3	100%	
	D D (1	14-15	1	1	0	0%	2	0	2	100%	
	Box Butte	16	2	2	0	0%	5	4	1	20%	
		17	2	2	0	0%	4	1	3	75%	
	Cheyenne	10 and under	0	0	0	0%	1	0	1	100%	
		11-13	0	0	0	0%	1	0	1	100%	
		14-15	1	1	0	0%	6	0	6	100%	
		16	0	0	0	0%	6	2	4	67%	
		17	4	3	1	25%	5	0	5	100%	
D12		10 and under	0	0	0	0%	3	2	1	33%	
	_	11-13	0	0	0	0%	3	2	1	33%	
	Dawes	14-15	0	0	0	0%	14	12	2	14%	
		16	4	3	1	25%	15	8	7	47%	
		17	3	1	2	67%	16	13	3	19%	
	Deuel	17	1	1	0	0%	0	0	0	0%	
		11-13	0	0	0	0%	2	0	2	100%	
	C 1	14-15	0	0	0	0%	4	1	3	75%	
	Garden	16	0	0	0	0%	1	0	1	100%	
		17	1	1	0	0%	1	0	1	100%	
		10 and under	0	0	0	0%	1	0	1	100%	
	Kimball	11-13	0	0	0	0%	1	0	1	100%	
		16	0	0	0	0%	2	0	2	100%	
		17	1	1	0	0%	4	0	4	100%	

			Juveni		o Counsel b County	y Age Grou	ıp				
			Criminal Court Cases					Juvenile Court Cases			
District	County	Cohort	Total Cases	# Without Counsel	# With Counsel	% With Counsel	Total Cases	# Without Counsel	# With Counsel	% With Counsel	
		14-15	0	0	0	0%	9	5	4	44%	
	Morrill	16	1	1	0	0%	3	1	2	67%	
		17	1	1	0	0%	3	1	2	67%	
	Scotts Bluff	10 and under	0	0	0	0%	1	0	1	100%	
p		11-13	0	0	0	0%	50	29	21	42%	
D12 Continued		14-15	4	4	0	0%	80	48	32	40%	
Cont		16	15	13	2	13%	54	37	17	31%	
12 (17	48	30	18	38%	40	17	23	58%	
Д		10 and under	0	0	0	0%	1	1	0	0%	
	01 11	11-13	0	0	0	0%	4	3	1	25%	
	Sheridan	14-15	3	3	0	0%	18	9	9	50%	
		16	3	3	0	0%	9	6	3	33%	
		17	14	10	4	29%	3	2	1	33%	

			Juven		to Counse County	el by Gendo	er			
				Criminal (Court Cases			Juvenile Co	urt Cases	
District	County	Cohort	Total Cases	# Without Counsel	# With Counsel	% With Counsel	Total Cases	# Without Counsel	# With Counsel	% With Counsel
	D	Female	0	0	0	0%	1	1	0	0%
	Banner	Male	2	2	0	0%	1	1	0	0%
	D D 11	Female	4	4	0	0%	5	1	4	80%
	Box Butte	Male	1	1	0	0%	9	4	5	56%
		Female	2	2	0	0%	5	0	5	100%
	Cheyenne	Male	1	1	0	0%	13	1	12	92%
		Unknown	2	1	1	50%	1	1	0	0%
	Dawes	Female	3	1	2	67%	22	20	2	9%
		Male	4	3	1	25%	29	17	12	41%
	Deuel	Unknown	1	1	0	0%	0	0	0	0%
D12	0 1	Female	0	0	0	0%	5	0	5	100%
	Garden	Male	1	1	0	0%	3	1	2	67%
	77: 1 11	Female	0	0	0	0%	1	0	1	100%
	Kimball	Male	1	1	0	0%	7	0	7	100%
	3.6 :11	Female	0	0	0	0%	2	2	0	0%
	Morrill	Male	2	2	0	0%	13	5	8	62%
		Female	19	15	4	21%	83	47	36	43%
	Scotts Bluff	Male	47	32	15	32%	141	83	58	41%
		Unknown	1	0	1	100%	1	1	0	0%
	Cl: 1	Female	12	9	3	25%	13	9	4	31%
	Sheridan	Male	8	7	1	13%	22	12	10	45%

	Juveniles Access to Counsel by Race/Ethnicity County											
				Criminal (Court Cases		Juvenile Court Cases					
District	County	Cohort	Total Cases	# Without Counsel	# With Counsel	% With Counsel	Total Cases	# Without Counsel	# With Counsel	% With Counsel		
	D	White	1	1	0	0%	1	1	0	0%		
	Banner	Unknown	1	1	0	0%	1	1	0	0%		
		Am. Indian	0	0	0	0%	2	0	2	100%		
	D D44 -	Hispanic	3	3	0	0%	0	0	0	0%		
	Box Butte	White	1	1	0	0%	6	3	3	50%		
		Unknown	1	1	0	0%	6	2	4	67%		
	01	White	3	3	0	0%	17	1	16	94%		
	Cheyenne	Unknown	2	1	1	50%	2	1	1	50%		
		Am. Indian	1	1	0	0%	3	3	0	0%		
		Black	1	1	0	0%	0	0	0	0%		
	Dawes	Hispanic	0	0	0	0%	3	2	1	33%		
		White	3	1	2	67%	33	22	11	33%		
		Unknown	2	1	1	50%	12	10	2	17%		
	Deuel	Unknown	1	1	0	0%	0	0	0	0%		
	Garden	White	1	1	0	0%	5	1	4	80%		
Dia		Unknown	0	0	0	0%	3	0	3	100%		
D12	77, 1 11	Hispanic	0	0	0	0%	1	0	1	100%		
	Kimball	White	1	1	0	0%	7	0	7	100%		
		Hispanic	0	0	0	0%	2	1	1	50%		
	Morrill	White	2	2	0	0%	12	5	7	58%		
		Unknown	0	0	0	0%	1	1	0	0%		
		Am. Indian	3	2	1	33%	11	2	9	82%		
		Black	1	1	0	0%	0	0	0	0%		
	0 101 .0	Hispanic	19	15	4	21%	30	21	9	30%		
	Scotts Bluff	White	29	20	9	31%	29	19	10	34%		
		Other	0	0	0	0%	2	1	1	50%		
		Unknown	15	9	6	40%	153	88	65	42%		
		Am. Indian	9	7	2	22%	25	15	10	40%		
		Hispanic	1	1	0	0%	0	0	0	0%		
	Sheridan	White	6	5	1	17%	7	3	4	57%		
		Other	0	0	0	0%	1	1	0	0%		
		Unknown	4	3	1	25%	2	2	0	0%		

Appendix i, Nebraska Revised Statute 24-1007

Revised Statutes » Chapter 24 » 24-1007

24-1007. State Court Administrator; compile judicial workload statistics; how; juveniles in Nebraska's justice system; annual report; contents.

- (1) The State Court Administrator shall compile uniform and accurate statistics which will assist in the evaluation of judicial workloads. The judicial workload statistics shall be based on caseload numbers weighted by category of case. The judicial workload statistics shall be compiled annually for each district, county, and separate juvenile court judicial district in the state.
- (2) The State Court Administrator shall develop and provide an annual report to the Legislature and the Governor on juveniles in Nebraska's justice system. The report to the Legislature shall be provided electronically. For purposes of this section, juvenile has the same meaning as in section 43-245. The report shall include, but not be limited to, geographic and demographic information on the following:
- (a) Juveniles prosecuted in juvenile court under subdivision (1), (2), (3)(b), or (4) of section 43-247, including the total number of filings and adjudications;
- (b) Juveniles prosecuted in adult criminal court for felonies, misdemeanors, and traffic offenses. The information shall include juveniles sentenced to terms in adult jails and prisons and juveniles placed on adult probation;
- (c) The number of motions to transfer and the number of cases transferred to adult court from juvenile court and from adult criminal court to juvenile court;
- (d) Juveniles placed on juvenile probation, the number of juveniles on probation in out-of-home care, the number of juveniles completing probation, the number of motions to revoke probation and probation revocations, and the average length of time on probation;
- (e) Juveniles with and without access to counsel in juvenile and adult court, both appointed and retained; and
- (f) Rates of recidivism.

Source Laws 1995, LB 189, § 5; Laws 2014, LB464, § 3.

Appendix ii, Probation Definitions

ADMINISTRATIVE OFFICE OF PROBATION

P.O. Box 98910 Lincoln, NE 68509 Phone: (402) 471-2141

January 20, 2017

The attached information was collected from the Administrative Office of Probation's case management system. Traditional probationers and Problem Solving Court probationers are included in this analysis. The following are explanations of data in the designated Excel tabs.

Final Annual Juvenile Tables

This tab is a preliminary table based on the example that you provided. Per the additional request last year, we included tables regarding classification based on the Youth Level of Service/ Case Management Inventory (YLS/CMI) score. The first table (Youth Placed on Probation – Initial Classification based on YLS/CMI Level) provides an analysis of the number of youth whose first YLS/CMI score would place them in the Juvenile Community-Based Resource (JCBR) classification, or the Juvenile Community-Based Intervention (JCBI) classification. JCBR are commonly referred to as the low risk youth and their cases are managed accordingly, while the JCBI youth have more supervision requirements to address their high risk. Some youth do not have an YLS/CMI assessment completed before their probation is terminated. This can be due to a brief probation term, or successful completion of pre-adjudicated services.

Age is calculated throughout the various data points as relevant to that data. For example, the age at admission to an out of home placement for Youth A, may be different than the age at discharge for the same youth.

Data is organized in the following manner:

- CY16 Placed on Probation: list of all youth that were formally placed on Probation between January 1, 2016 and December 31, 2016. Age is represented by the age the youth was at the time that their probation term started in 2016. Probationer classification is also provided for analysis. This classification is based off of the case management standards for the corresponding YLS/CMI risk assessment tool. For example, if a youth scores "Low" on the YLS/CMI assessment, they are listed JCBR. If a youth scores moderate high, high or very high they are classified as JCBI.
- 2. CY 16 Placed Out of Home: this information is a listing of all youth who were placed in an out of home placement (OHP) at some point during the 2016 year. This information represents the number of youth that were out of home, not the number of placements. For example, one youth may be out of home in detention, move to a shelter and eventually transition home. The youth would be counted once even though they had two different OHP. Age upon admission to the first OHP during the calendar year is listed. A total of 1,750 youth were in OHP during the 2016 calendar year. One youth was placed in OHP on their 19th birthday prior to being released from Probation. That youth was included in the placed at 18 years old age bracket and then the appropriate gender, race and ethnicity group.
- 3. *CY 16 Motion to Revoke*: list of all youth that received a motion to revoke on any of their active cases in 2016. A youth may have multiple court cases being processed concurrently, but the youth would only be counted once in this report. Age is calculated at the time that the motion to revoke was created.
- 4. *CY 16 Revocations Only*: this information is a list of youth that had probation revoked on one or more cases. Individual youth are counted and not the number of cases that were revoked. When a motion to revoke is filed, the court has several options that they can pursue

Page $\mathbb{1}$

ADMINISTRATIVE OFFICE OF PROBATION

P.O. Box 98910 Lincoln, NE 68509 Phone: (402) 471-2141

including: revoking the probation case and terminating the probation term, extending the probation term, sending the youth to YRTC and continuing probation after that placement, or dismissing the motion to revoke. For this category, only those youth whose cases were revoked and terminated are included. Further details regarding revocations can be found in the Juvenile Probation's Detailed Analysis. Age is calculated at the time that the motion to revoke was created.

- 5. CY 16 Successful Discharge: list of youth who were successfully discharged from Probation, during 2016, on one or more court cases. Successful completion includes completion of preadjudication, pre-disposition, traditional probation, early release and YRTC probation. Age is calculated at two different points: age at probation start and age of discharge. Length of Probation is provided in months. Some youth may be listed as discharged from probation without an official start date. These are youth that may have completed pre-adjudication or pre-dispositional services. These youth are not officially disposed to probation but there is a court case completion/discharge date entered because the court case is closed. Some youth will also appear to be discharged at 19 or later due to the time lapse between court proceeding and case closure. Youth can also be discharged past 19 years old if Nebraska Probation is providing interstate probation supervision.
- 6. CY 16 All Discharges YLS: this information contains a listing of youth that were discharged during the 2016 year. Age is presented at time of probation start (which may be prior to CY16), and age at time of discharge. Length of probation is displayed in months. Some youth may be listed as discharged from probation without an official start date. These are youth that may have completed pre-adjudication or pre-dispositional services. These youth are not officially disposed to probation but there is a court case completion/discharge date entered because the court case is closed. A final YLS/CMI score and classification is also provided for any analysis on the number of youth that were discharged at each level. It is not uncommon for there to be more youth at a JCBR level discharged as opposed to JCBI. This is due to the process of stepping high risk youth down to a lower supervision level before discharging them from probation.

Please Note:

Age calculations in the calendar year 2016 analysis are different than previously provided. Due to feedback received after the calendar year 2015 analysis, this year's report is more reflective of Probation's methodology and philosophy. For example, reporting age at arrest/citation was a common reporting practice in the past. However, there are a variety of factors that affect how long ago that first arrest/citation occurred and how old the probationer is during their probation supervision. There were significantly less 18 year old probationers in the prior year report due to this different in age calculation. This report, as well as future reports, will represent age in the following ways:

- 1. Youth placed on probation: age at which their probation term began during that calendar year.
- 2. Out of home placement: age at the first admission to out of home placement during that calendar year.
- 3. Motions to Revoke: age at which the motion to revoke was filed/created during that calendar year.
- 4. Probation Revoked: age on the date which the disposition for the motion to revoke was applied during that calendar year.

Page 2

ADMINISTRATIVE OFFICE OF PROBATION

P.O. Box 98910 Lincoln, NE 68509 Phone: (402) 471-2141

- 5. Satisfactory Release: age on the date which the disposition for discharge from probation occurred during that calendar year.
- 6. Initial Risk Level: age at which their probation term began during that calendar year. Youth are assessed just prior to or after they begin their probation term. For consistency, the age when they began their probation term was calculated.
- 7. Final Risk Level: age on the date which the disposition for discharge from probation occurred during that calendar year. Youth may be assessed within six months of their release. For consistency, the age when they were discharged from probation was calculated and reported in regards to their final risk assessment level.
- 8. Length of Probation: age on the date which the disposition for discharge from probation occurred during that calendar year.

Page 3