

In Compliance with Nebraska Revised Statute 24-1007

Nebraska Juvenile Justice System Statistical Annual Report: 2018



Table of Contents

| Introduction | 1 |
|--|------|
| Part (a) Juvenile Petitions and Adjudications | 2 |
| Part (b) Juveniles Prosecuted in Adult Criminal Court - Case Type | 4 |
| Part (b) Juveniles Prosecuted in Adult Criminal Court - Sentence | 6 |
| Part (c) Motions to Transfer Cases and Cases Transferred | . 8 |
| Part (d) Juvenile Probation Activity - Youth | 12 |
| Part (d) Juvenile Probation - Risk Level and Length of Probation | 14 |
| Part (e) Juveniles Access to Counsel | . 16 |
| Part (f) Juvenile Rates of Recidivism | . 18 |
| District 1 | 23 |
| District 2 | 46 |
| District 3 | 68 |
| District 4 | 75 |
| District 5 | 82 |
| District 6 | 107 |
| District 7 | 129 |
| District 8 | 151 |
| District 9 | 174 |
| District 10 | 196 |
| District 11 | 219 |
| District 12 | 244 |
| Appendix I - Nebraska Revised Statute 24-1007 | 268 |
| Appendix II - Administrative Office of Probation | 269 |
| Appendix III - 8 1-1001 Uniform definitions of recidivism for Nebraska State Probation and Nebraska Problem-Solving Courts | 271 |

Introduction

The Nebraska Juvenile Justice System 2018 Statistical Annual Report meets the requirements of Nebraska Revised Statute § 24-1007 (2014). This report is compiled by the Administrative Office of the Courts and Probation (AOCP). The report contains statistics on Juvenile Justice (status offense and juvenile delinquency) cases and on juveniles prosecuted in the adult court system. A status offense is an act that is prohibited because of the juvenile status of the person, but that is not illegal if committed by an adult. Juvenile delinquency cases involve a violation of a law applicable regardless of juvenile or adult status. This report provides statistical information on juveniles in the justice system. The data presented show caseload statistics by case type, geography and demographics.

The data in this report was extracted from the Supreme Court's Judicial User System to Improve Court Efficiency (JUSTICE), a case-based data storage system comprised of clerk entries of information from relevant court documents. Tables with court data report statistics on cases for youth ages 17 and under at the time of the offense. The Part (d) Juvenile Probation Activity tables are provided from the case management system, Nebraska Probation Application for Community Safety (NPACS). These tables report activity for juveniles ages 18 and under receiving probation services in the year.

The report contains a statewide section and 12 judicial district sections. Each district section has district summary tables followed by county data for that judicial district. If there is no data for a county, that county is not included in the table. All geographic tables include demographic statistics by age, gender and race/ethnicity if there is data for that group. If not expressly written on trial court forms, age, gender and/or race/ethnicity may be unknown to court personnel responsible for JUSTICE data entry and will be included as "Unknown" in this report.

For the majority of the report, age demographic groupings are based on the age of the juvenile at the time of the offense. Exceptions are noted in the report. Age groups used in this report are: 10 & Under; 11-13; 14-15; 16; and 17 and are based on Nebraska Revised Statute 43-246.01 and 43-247 regarding critical ages in juvenile court jurisdiction.

The number of "Unknown" demographics are not included in the percentage calculation in tables where percentages are calculated for demographic groups as a percentage of the total. This allows the "valid" percent to be displayed where demographics are known. In these instances, the percent column remains blank for the "Unknown" category. The "Unknown" group will have a percent value in tables where the percentage is calculated using the total cases for the demographic group.

Part (a) Juvenile Petitions and Adjudications

Nebraska Revised Statute 24-1007 (a) Juveniles prosecuted in juvenile court under subdivision (1), (2), (3)(b), or (4) of section 43-247, including the total number of filings and adjudications.

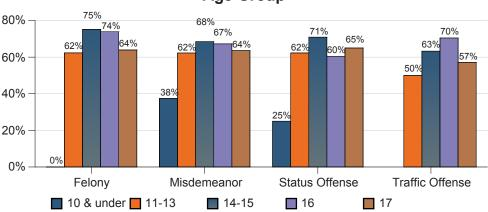
The Juvenile Petitions and Adjudications tables report the number of new juvenile cases and corresponding percent of adjudications by case type and demographic group for cases filed in 2018. The data consists of both county court and separate juvenile court cases. Only the most serious offense is counted for cases with multiple charges, pleas or findings. Cases are counted in the Admit column if at least one charge was admitted to in court. Supplemental petitions are not included in this data set. Age is reported as the age of the juvenile at the time of the offense. Cases filed in November or December of 2018 may not have reached the adjudication stage of proceedings. Juvenile cases where the age is unknown, if any, are included in the report.

Out of 4,063 Juvenile cases statewide, 2,691 (66%) were adjudicated as Admit in 2018.

| | | | , | Juvenile | e Petitio | ns and | Adjudio | cation by | y Case | Type S | tatewide | Э | | | | |
|--------------------|------------|-------|-----------|------------|-----------|----------|------------|-----------|---------|------------|----------|--------|------------|-------|-------|------------|
| Demo- | Calaant | Traf | ffic Offe | nse | Sta | tus Offe | nse | Mis | sdemear | nor | | Felony | | | Total | |
| graphic | Cohort | Cases | Admit | % Admit | Cases | Admit | % Admit | Cases | Admit | % Admit | Cases | Admit | % Admit | Cases | Admit | % Admit |
| | 10 & under | 0 | 0 | 0% | 8 | 2 | 25% | 8 | 3 | 38% | 1 | 0 | 0% | 17 | 5 | 29% |
| | 11-13 | 2 | 1 | 50% | 114 | 71 | 62% | 294 | 183 | 62% | 69 | 43 | 62% | 479 | 298 | 62% |
| Age Group | 14-15 | 49 | 31 | 63% | 275 | 195 | 71% | 913 | 625 | 68% | 177 | 133 | 75% | 1,414 | 984 | 70% |
| O. Cup | 16 | 44 | 31 | 70% | 167 | 101 | 60% | 733 | 493 | 67% | 111 | 82 | 74% | 1,055 | 707 | 67% |
| | 17 | 49 | 28 | 57% | 120 | 78 | 65% | 796 | 506 | 64% | 133 | 85 | 64% | 1,098 | 697 | 63% |
| | Female | 53 | 36 | 68% | 311 | 193 | 62% | 860 | 571 | 66% | 77 | 55 | 71% | 1,301 | 855 | 66% |
| Gender | Male | 88 | 52 | 59% | 360 | 248 | 69% | 1,829 | 1,197 | 65% | 411 | 285 | 69% | 2,688 | 1,782 | 66% |
| | Unknown | 3 | 3 | 100% | 13 | 6 | 46% | 55 | 42 | 76% | 3 | 3 | 100% | 74 | 54 | 73% |
| | Am. Indian | 1 | 1 | 100% | 15 | 11 | 73% | 63 | 32 | 51% | 10 | 7 | 70% | 89 | 51 | 57% |
| | Asian/P.I. | 1 | 1 | 100% | 8 | 6 | 75% | 15 | 11 | 73% | 5 | 5 | 100% | 29 | 23 | 79% |
| | Black | 3 | 2 | 67% | 62 | 47 | 76% | 318 | 177 | 56% | 92 | 62 | 67% | 475 | 288 | 61% |
| Race/ Ethnicity | Hispanic | 48 | 27 | 56% | 82 | 58 | 71% | 435 | 324 | 74% | 48 | 39 | 81% | 613 | 448 | 73% |
| Lamioney | White | 82 | 54 | 66% | 240 | 170 | 71% | 1,223 | 827 | 68% | 191 | 128 | 67% | 1,736 | 1,179 | 68% |
| | Other | 0 | 0 | 0% | 5 | 4 | 80% | 40 | 28 | 70% | 4 | 4 | 100% | 49 | 36 | 73% |
| | Unknown | 9 | 6 | 67% | 272 | 151 | 56% | 650 | 411 | 63% | 141 | 98 | 70% | 1,072 | 666 | 62% |
| Total Cas | ses | 144 | 91 | 63% | 684 | 447 | 65% | 2,744 | 1,810 | 66% | 491 | 343 | 70% | 4,063 | 2,691 | 66% |

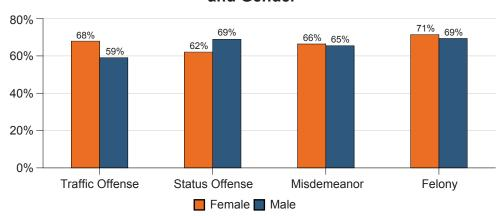
Overall 66% of cases were adjudicated as admit. Among age groups, ages 14 - 15 (70%) are more likely to admit than all but 16 year olds. Among races, Hispanics (73%) are more likely to admit than Blacks (61%) or Whites (68%) and Whites are more likely to admit than Blacks. No difference was found between case type or gender.

Percent of Cases Adjudicated as Admit by Case Type and Age Group



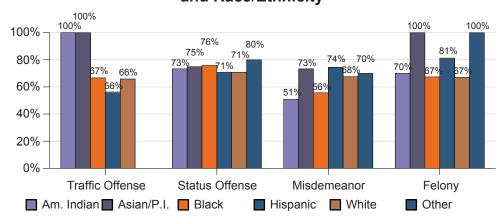
Gender

Percent of Cases Adjudicated as Admit by Case Type and Gender



Race/Ethnicity

Percent of Cases Adjudicated as Admit by Case Type and Race/Ethnicity



Part (b) Juveniles Prosecuted in Adult Criminal Court - Case Type

Nebraska Revised Statute 24-1007 (b) Juveniles prosecuted in adult criminal court for felonies, misdemeanors, and traffic offenses. The information shall include juveniles sentenced to terms in adult jails and prisons and juveniles placed on adult probation.

Juveniles Prosecuted in Adult Criminal Court tables consist of criminal and traffic cases in county court and criminal cases in district court that reached the point of sentencing in 2017. Cases with multiple charges are counted once per case and reported as the most severe offense. Cases for juveniles ages 13 and below must be filed and stay in juvenile court. Exceptions are some traffic case types where the county attorney has the option to file in criminal or juvenile court and instances where the offense was discovered after the juvenile was an adult. Therefore, the vast majority of juvenile cases appearing in adult criminal court data are for ages 14 through 17 at the time of the offense.

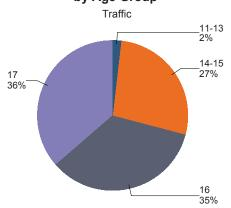
Of the 220 cases of juveniles prosecuted in adult criminal court, 25% were traffic cases, 42% were misdemeanor cases, and 33% were felonies.

| J | uveniles Pı | osecute | | dult Crir tatewide | | ourt by (| Case Ty | pe | |
|----------------|-------------|----------------|---------------|-----------------------|---|----------------|---|----------------|---|
| | | All C | ases | Tra | ıffic | Misder | neanor | Fel | ony |
| Demographic | Cohort | Total Cases | % of Total | Total Cases | % of Total for Case Type Group | Total Cases | % of Total for Case Type Group | Total Cases | % of Total for Case Type Group |
| Age Group | 11-13 | 2 | 1% | 1 | 2% | 1 | 1% | 0 | |
| | 14-15 | 25 | 11% | 15 | 27% | 4 | 4% | 6 | 8% |
| | 16 | 50 | 23% | 19 | 35% | 19 | 20% | 12 | 17% |
| | 17 | 143 | 65% | 20 | 36% | 69 | 74% | 54 | 75% |
| Gender | Female | 39 | 18% | 16 | 29% | 18 | 20% | 5 | 7% |
| | Male | 173 | 82% | 39 | 71% | 70 | 80% | 64 | 93% |
| | Unknown | 8 | | 0 | | 5 | | 3 | |
| Race/Ethnicity | Am. Indian | 3 | 2% | 1 | 2% | 0 | | 2 | 3% |
| | Asian/P.I. | 6 | 3% | 2 | 4% | 4 | 5% | 0 | |
| | Black | 41 | 21% | 2 | 4% | 16 | 20% | 23 | 36% |
| | Hispanic | 56 | 29% | 19 | 40% | 22 | 28% | 15 | 23% |
| | White | 85 | 45% | 24 | 50% | 37 | 47% | 24 | 38% |
| | Unknown | 29 | | 7 | | 14 | | 8 | |
| Total Cases | | 220 | 100% | 55 | 25% | 93 | 42% | 72 | 33% |

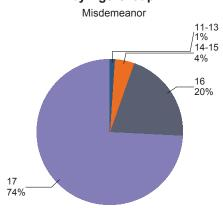
^{*} The percent of total cases by demographic is calculated using the valid percent (does not include cases with unknown gender or unknown race/ethnicity).

There were 220 Juvenile cases prosecuted in adult criminal court in 2018. Among age groups, 17 year old's are most likely to have misdemeanor (74%) or felony (75%) offenses in adult criminal court than other age groups. Overall, males (93%), are more likely than females (7%) to have cases in adult court. There is no real difference among races in adult criminal court.

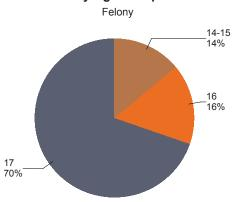
Juveniles in Adult Criminal Court by Age Group



Juveniles in Adult Criminal Court by Age Group



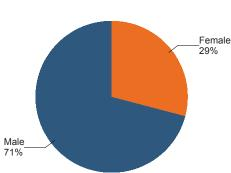
Juveniles in Adult Criminal Court by Age Group



Gender

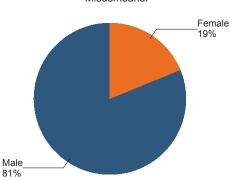
Juveniles in Adult Criminal Court by Gender



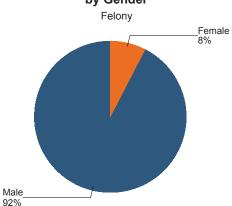


Juveniles in Adult Criminal Court by Gender

Misdemeanor



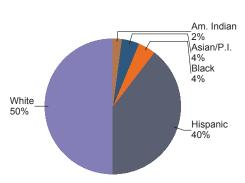
Juveniles in Adult Criminal Court by Gender



Race/Ethnicity

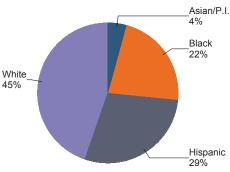
Juveniles in Adult Criminal Court by Race/Ethnicity

Traffic



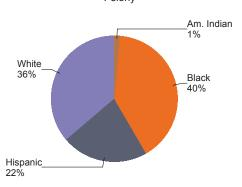
Juveniles in Adult Criminal Court by Race/Ethnicity

Misdemeanor



Juveniles in Adult Criminal Court by Race/Ethnicity

Felony



Part (b) Juveniles Prosecuted in Adult Criminal Court - Sentence

Nebraska Revised Statute 24-1007 (b) Juveniles prosecuted in adult criminal court for felonies, misdemeanors, and traffic offenses. The information shall include juveniles sentenced to terms in adult jails and prisons and juveniles placed on adult probation.

Juveniles Prosecuted in Adult Criminal Court tables include criminal and traffic cases in county court and criminal cases in district court that reached the point of sentencing in 2018. All sentencing types are included where multiple sentencing types

Of the 220 cases prosecuted in adult criminal court, 66% were sentenced to probation, 28% to jail and 12% to prison.

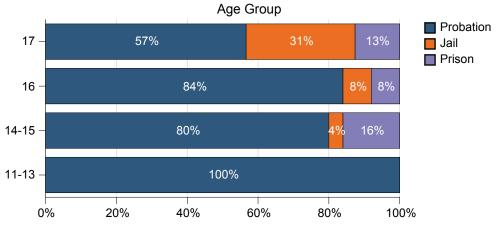
occur within a case (ex. probation/jail). Youth who are sentenced to probation in Adult Court are supervised by Adult Probation. Age is calculated from the age at offense, not the age at sentencing.

| Juveniles Prosecuted in Adult Criminal Court by Sentencing Statewide | | | | | | | | | | | | | |
|---|------------|-----------------------|---------------|-----------------------|----------------|-----------------------|----------------|-----------------------|----------------|--|--|--|--|
| | | Total C | ases | Proba | ition | Ja | iil | Pris | son | | | | |
| Demographic | Cohort | Number of Cases | % of Total | Number of Cases | % of Cohort | Number of Cases | % of Cohort | Number of Cases | % of Cohort | | | | |
| | 11-13 | 2 | 1% | 2 | 100% | 0 | 0% | 0 | 0% | | | | |
| Ago Croup | 14-15 | 25 | 11% | 20 | 80% | 3 | 12% | 4 | 16% | | | | |
| Age Group | 16 | 50 | 23% | 42 | 84% | 5 | 10% | 5 | 10% | | | | |
| | 17 | 143 | 65% | 81 | 57% | 54 | 38% | 18 | 13% | | | | |
| | Female | 39 | 18% | 30 | 77% | 8 | 21% | 2 | 5% | | | | |
| Gender | Male | 173 | 82% | 110 | 64% | 50 | 29% | 25 | 14% | | | | |
| | Unknown | 8 | | 5 | | 4 | | 0 | | | | | |
| | Am. Indian | 3 | 2% | 2 | 67% | 1 | 33% | 0 | 0% | | | | |
| | Asian/P.I. | 6 | 3% | 6 | 100% | 0 | 0% | 0 | 0% | | | | |
| Doog/Ethnicity | Black | 41 | 21% | 12 | 29% | 17 | 41% | 13 | 32% | | | | |
| Race/Ethnicity | Hispanic | 56 | 29% | 40 | 71% | 13 | 23% | 7 | 12% | | | | |
| | White | 85 | 45% | 63 | 74% | 18 | 21% | 7 | 8% | | | | |
| | Unknown | 29 | | 22 | | 13 | | 0 | | | | | |
| Total Ca | ases | 220 | 100% | 145 | 66% | 62 | 28% | 27 | 12% | | | | |

^{*}The percent of total cases by demographic is calculated using the valid percent (does not include cases with unknown gender or unknown race/ethnicity).

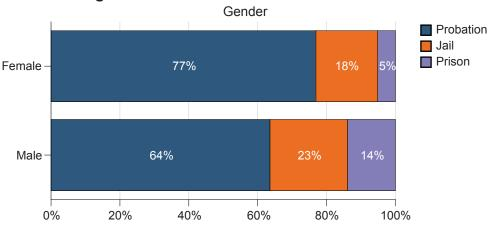
In adult criminal court 65% of cases were for 17 year olds. Males comprised 82% and Whites 45% of total cases. The most likely to be sentenced to probation were 16 year olds (84%). Hispanics (71%) and Whites (74%) are more likely than Blacks (29%) to be sentenced to probation. Jail sentences were more likely given to youth who were 17 years old (38%) at the time of the offense. Blacks (41%) are more likely than Whites (21%) to be sentenced to jail. Prison sentences are more likely to be given to Blacks, (32%) than to Hispanics (12%) or whites (8%).

Sentencing of Juveniles Prosecuted in Adult Criminal Court



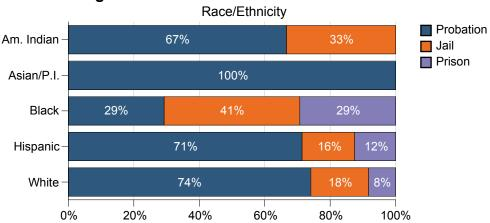
Gender

Sentencing of Juveniles Prosecuted in Adult Criminal Court



Race/Ethnicity

Sentencing of Juveniles Prosecuted in Adult Criminal Court



Part (c) Motions to Transfer Cases and Cases Transferred

Nebraska Revised Statute 24-1007 (c) The number of motions to transfer and the number of cases transferred to adult court from juvenile court and from adult criminal court to juvenile court.

The data represents motions to transfer filed in 2018 and transfers between court types which occurred in 2018. Therefore, the exact same subset of cases may not be represented in both columns. There can be multiple motions to transfer within a single case which, if filed in the same calendar year, would all be included in the counts below. Some cases may have a motion to transfer, but no transfer actually occurs.

| | Motion | is to Trar | | Cases and Statewide | Cases | s Transfe | rred | | |
|----------------|------------|---------------------------|---------------|------------------------|---------------|---------------------------|---------------|-------------|---------------|
| | Juvenile (| Court to Ad | ult Coui | -t | | Adult C | Court to | Juvenile Co | ourt |
| Demographic | Cohort | Motions to Transfer | % of Total | Transfers | % of Total | Motions to Transfer | % of Total | Transfers | % of Total |
| | 11-13 | 1 | 1% | 0 | | 0 | | 0 | |
| Ago Croup | 14-15 | 11 | 12% | 0 | | 13 | 12% | 28 | 24% |
| Age Group | 16 | 10 | 11% | 0 | | 42 | 40% | 34 | 29% |
| | 17 | 66 | 75% | 26 | 100% | 51 | 48% | 54 | 47% |
| | Female | 12 | 14% | 1 | 4% | 12 | 12% | 36 | 31% |
| Gender | Male | 75 | 86% | 25 | 96% | 92 | 88% | 80 | 69% |
| | Unknown | 1 | | 0 | | 2 | | 0 | |
| | Am. Indian | 2 | 3% | 0 | | 4 | 4% | 1 | 1% |
| | Asian/P.I. | 0 | | 0 | | 1 | 1% | 3 | 3% |
| | Black | 17 | 24% | 4 | 20% | 46 | 46% | 7 | 7% |
| Race/Ethnicity | Hispanic | 18 | 25% | 9 | 45% | 23 | 23% | 11 | 10% |
| | White | 33 | 46% | 7 | 35% | 25 | 25% | 83 | 78% |
| | Other | 1 | 1% | 0 | | 0 | | 1 | 1% |
| | Unknown | 17 | | 6 | | 7 | | 10 | |
| Total Cases | | 88 | | 26 | | 106 | | 116 | |

^{*}The percent of total cases by demographic is calculated using the valid percent within demographic (does not include cases with unknown gender or unknown race/ethnicity).

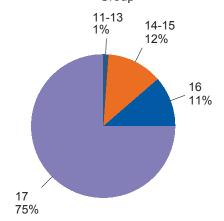
In Juvenile Court, 75% of motions to transfer were for 17 year olds. 100% of cases transferred were in this age group. Males comprised 86% of motions to transfer and 96% of transfers. 46% of motions to transfer were for whites as were 35% of transfers. In juvenile court, 48% of motions to transfer were for 17 year olds, 88% were for males, and 46% were for blacks. Of cases transferred, 47% were for 17 year olds, 69% were for males, and 78% were for whites, while only 7% were for blacks.

Juvenile court had 88 motions to transfer to adult court filed in 2018, and 26 cases transferred to adult court.

Adult court had 106 motions to transfer to juvenile court filed, and 116 cases transferred to juvenile court in the year.

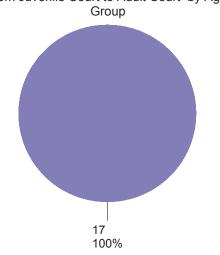
Motions to Transfer

From Juvenile Court to Adult Court by Age Group



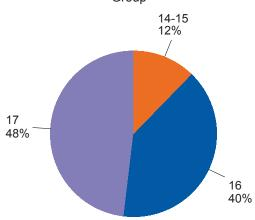
Transfers

From Juvenile Court to Adult Court by Age



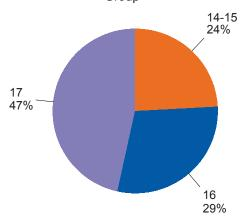
Motions to Transfer

From Adult Court to Juvenile Court by Age Group



Transfers

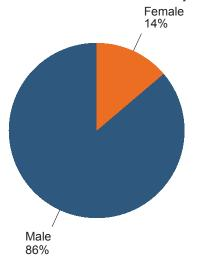
From Adult Court to Juvenile Court by Age Group



Gender

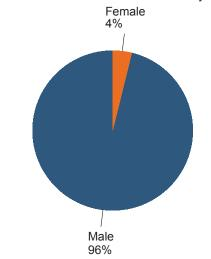
Motions to Transfer

From Juvenile Court to Adult Court by Gender



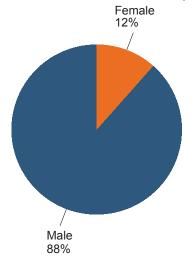
Transfers

From Juvenile Court to Adult Court by Gender



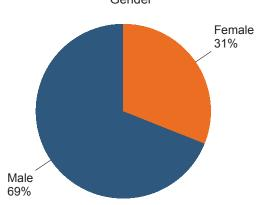
Motions to Transfer

From Adult Court to Juvenile Court by Gender



Transfers

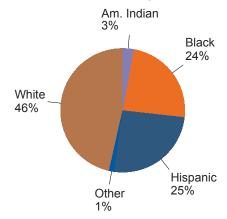
From Adult Court to Juvenile Court by Gender



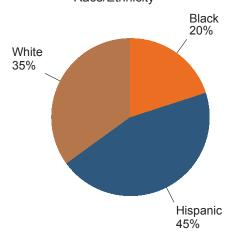
Race/Ethnicity

Motions to Transfer

From Juvenile Court to Adult Court by Race/Ethnicity

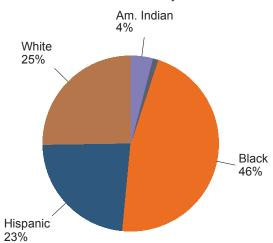


TransferFrom Juvenile Court to Adult Court by Race/Ethnicity



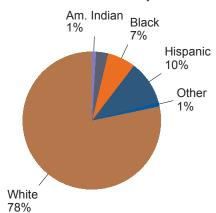
Motions to Transfer

From Adult Court to Juvenile Court by Race/Ethnicity



Transfers

From Adult Court to Juvenile Court by Race/Ethnicity



Part (d) Juvenile Probation Activity - Youth

Nebraska Revised Statute 24-1007 (d) Juveniles placed on juvenile probation, the number of juveniles on probation in out-of-home care, the number of juveniles completing probation, the number of motions to revoke probation and probation revocations, and the average length of time on probation.

The Juvenile Probation Activity - Youth data is provided from the case management system, Nebraska Probation Application for Community Safety (NPACS). The table reports the number and percent of youth with various activity during the year. Youth are counted once in each category, regardless of the number of out-of-home placements, motions to revoke, or cases they may have in the year. Age groups are calculated specific to the activity as footnoted.

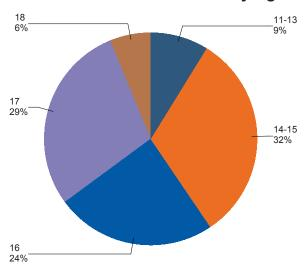
| | | | | ile Pro Statewi | | Activity uth | / | | | | |
|-------------|--------------|---------------|---------------|--------------------|----------------|-----------------|----------------|---------------|---------------|-------------------------|---------------|
| Demographic | Cohort | Place Prob | | | -home ement | Motic Rev | ons to roke | Prob Revo | | Satisfactory Release | |
| | | # of Youth | % of Total | # of Youth | % of Total | # of Youth | % of Total | # of Youth | % of Total | # of Youth | % of Total |
| Age Group | 10 & under | 0 | 0% | 0 | 0% | 0 | 0% | 0 | 0% | 3 | 0% |
| | 11-13 | 224 | 9% | 113 | 7% | 41 | 4% | 0 | 0% | 254 | 10% |
| | 14-15 | 808 | 32% | 482 | 30% | 259 | 23% | 1 | 6% | 851 | 33% |
| | 16 | 621 | 24% | 412 | 26% | 267 | 23% | 5 | 28% | 627 | 24% |
| | 17 | 735 | 29% | 423 | 26% | 350 | 30% | 7 | 39% | 683 | 27% |
| | 18 | 159 | 6% | 176 | 11% | 233 | 20% | 5 | 28% | 145 | 6% |
| | 19 & over | 0 | 0% | 1 | 0% | 0 | 0% | 0 | 0% | 0 | 0% |
| Gender | Female | 826 | 32% | 508 | 32% | 357 | 31% | 4 | 22% | 873 | 34% |
| | Male | 1,721 | 68% | 1,099 | 68% | 793 | 69% | 14 | 78% | 1,690 | 66% |
| Race | Am. Indian | 120 | 5% | 96 | 6% | 72 | 6% | 3 | 17% | 112 | 4% |
| | Asian/P.I. | 30 | 1% | 18 | 1% | 13 | 1% | 0 | 0% | 27 | 1% |
| | Black | 396 | 16% | 384 | 24% | 209 | 18% | 0 | 0% | 427 | 17% |
| | White | 1,542 | 61% | 856 | 53% | 635 | 55% | 14 | 78% | 1,590 | 62% |
| | Other | 459 | 18% | 253 | 16% | 221 | 19% | 1 | 6% | 407 | 16% |
| Ethnicity | Hispanic | 660 | 26% | 383 | 24% | 321 | 28% | 2 | 11% | 600 | 23% |
| | Not Hispanic | 1,887 | 74% | 1,224 | 76% | 829 | 72% | 16 | 89% | 1,963 | 77% |
| Total Youth | | 2,547 | 100% | 1,607 | 100% | 1,150 | 100% | 18 | 100% | 2,563 | 100% |

^{1.} Age at which the probation term began. 2. Age at the first admission to out-of-home placement. 3. Age as of the file date for motion to revoke. 4. Age as of the disposition date for motion to revoke. 5. Age as of the disposition date for discharge from probation.

Three out of ten (32%) youth placed on probation were 14 - 15 years of age, two thirds (68%) were male and 61% were white. Of the 1,606 youth with an out-of-home placement in the year, 30% were 14 - 15 year olds, 68% were male, and 53% were white. There were 1,150 motions to revoke probation, 30% of which were for 17 year olds, 69% for males, and 55% for whites. Only 18 youth had their probation revoked in the year. A total of 2,563 youth had a satisfactory release from probation. Of these, 33% were 14-15 years old, 66% were male and 62% were white. Hispanic origin comprised close to a quarter of the population, ranging from 28% with a motion to revoke probation to 23% with a satisfactory release.

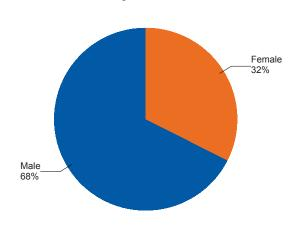
In 2018, 2,547
youth were
placed on
probation, 2,563
had a
satisfactory
release, and 18
cases had
probation
revoked.

Youth Placed on Probation by Age



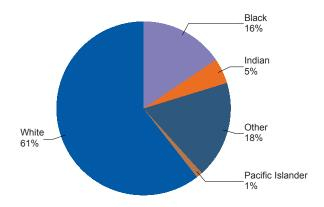
Gender

Youth Placed on Probation by Gender



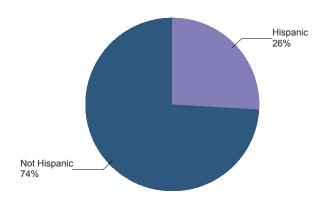
Race

Youth Placed on Probation by Race



Ethnicity

Youth Placed on Probation by Ethnicity



Part (d) Juvenile Probation - Risk Level and Length of Probation

Nebraska Revised Statute 24-1007 (d) Juveniles placed on juvenile probation, the number of juveniles on probation in out-of-home care, the number of juveniles completing probation, the number of motions to revoke probation and probation revocations, and the average length of time on probation.

Youth Level of Service/Case Management Inventory (YLS/CMI) is an assessment tool used to systematically measure risk for recidivism and appropriate supervision intensity for youth on probation. The following table shows the classification results of youth that entered into Probation in 2018, and another set of youth that discharged from Probation in 2018. Youth that are assessed at low or moderate low risk are matched to JCBR supervision and those assessed at high or moderate high risk are matched to JCBI supervision intensity.

| | | Youth Ris | k Leve | ls and Length | of Pro | bation | | | |
|------------------|--------------|----------------------------------|---------------|--------------------|--------------|------------------------------------|--------------------|----------------|--------------------|
| _ | | In | itial Risl | k Level | | Final Risk | Level | | ength of pation |
| Demo- graphic | Cohort | JCBR/ Low/ Moderate Low | JCBI/ High | No Assessment** | JCBR/ Low | JCBI/ High/ Moderate High | No Assessment** | Total Youth | Months |
| | 11-13 | 142 | 79 | 4 | 66 | 19 | 1 | 86 | 8.8 |
| | 14-15 | 465 | 332 | 14 | 282 | 96 | 11 | 389 | 9.1 |
| Age Group | 16 | 364 | 246 | 16 | 313 | 138 | 7 | 458 | 11.4 |
| | 17 | 402 | 316 | 23 | 457 | 248 | 14 | 719 | 12.8 |
| | 18 | 92 | 64 | 4 | 527 | 489 | 8 | 1,024 | 15.7 |
| Gender | Female | 512 | 301 | 18 | 620 | 287 | 13 | 920 | 12.0 |
| Gender | Male | 953 | 736 | 43 | 1,025 | 703 | 28 | 1,756 | 13.4 |
| | Am. Indian | 68 | 49 | 3 | 61 | 70 | 2 | 133 | 14.1 |
| | Asian/P.I. | 19 | 9 | 2 | 17 | 9 | 2 | 28 | 14.5 |
| Race | Black | 209 | 180 | 7 | 245 | 198 | 7 | 450 | 15.2 |
| | White | 895 | 625 | 35 | 1,034 | 555 | 22 | 1,611 | 12.4 |
| | Other | 274 | 174 | 14 | 288 | 158 | 8 | 454 | 12.3 |
| Ethnicit: | Hispanic | 371 | 280 | 14 | 401 | 230 | 12 | 643 | 12.1 |
| Ethnicity | Not Hispanic | 1,094 | 757 | 47 | 1,244 | 760 | 29 | 2,033 | 13.2 |
| District Tot | al | 1,465 | 1,037 | 61 | 1,645 | 990 | 41 | 2,676 | 12.9 |

^{*} The Juvenile Court's jurisdicition terminates at the age of majority. The age group for 18 year olds average length of probation includes 18 and 19 year olds.

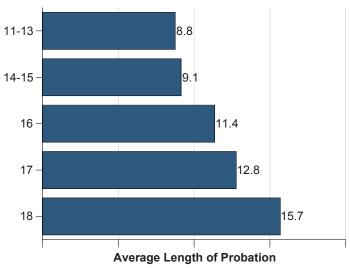
There were a total of 2,563 youth placed on probation in 2018. Of these, 1,465 (57%) were assessed with a low/moderate initial risk assessment, while 1,037 or 40% had a high level of risk. A final risk assessment was given to 2,676 youth. Of these, 1,645 or 62% were low risk, while 37% were high risk. The average length of probation was 12.9 months. Among demographics, the groups with the highest average length of probation were youth 18 years of age with an average of 15.6 months, males with 13.5 months, Blacks with 15.2 months and Not Hispanic with 13.2 months.

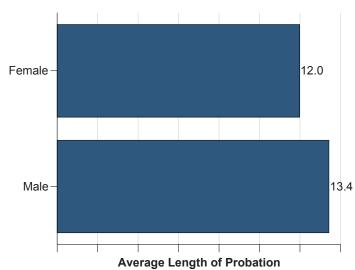
Of the 2,676 youth exiting probation in 2018, the average length of probation was 12.9 months.

District tables may not sum to statewide totals due to youth that are from "Out of State" instead of assigned to a specific court county.

^{**} No YLS/CMI assessment completed prior to termination of probation due to a brief probation term or successful completion of pre-dispositional services.1 Age at which probation term began.2 Age as of the disposition date for discharge from probation 3 Age as of the disposition date for discharge from probation

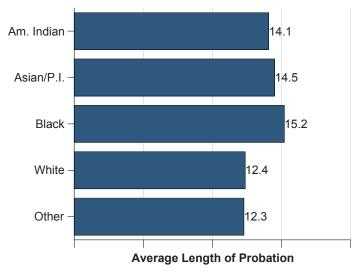
Gender

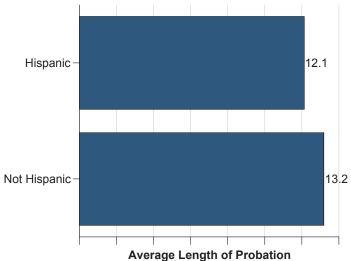




Race

Ethnicity





Part (e) Juveniles Access to Counsel

Nebraska Revised Statute 24-1007 (e) juveniles with and without access to counsel in juvenile and adult court, both appointed and retained.

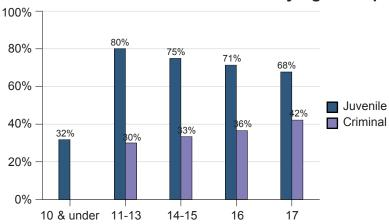
The Juveniles Access to Counsel table displays the percent of juveniles represented by an attorney in criminal cases from county court and district court and juvenile cases from county court and separate juvenile court. Data includes new cases filed and cases transfered from one county to another during calendar year 2017. Cases filed in 2017 may not have reached the sentencing/adjudication stage of proceedings. Cases for juveniles ages 13 and below must be filed and stay in juvenile court. Exceptions are some traffic case types where the county attorney has the option to file in criminal or juvenile court and instances where the offense was discovered after the juvenile was an adult. Therefore, the vast majority of juvenile cases appearing in adult criminal court data are for ages 14 through 17 at the time of the offense. Age is reported as the age of the juvenile at the time of the offense.

Four out of ten (40%)
juvenile cases in criminal
court had access to
counsel, while almost three
fourths (72%) of cases in
juvenile court had access to
counsel.

| Juvenile Access to Counsel Statewide | | | | | | | | | | | | | |
|--------------------------------------|------------|-------------------------------------|-------------------------|-------------------|-------------------|-------------------------------------|-------------------------|-------------------|-------------------|--|--|--|--|
| | | | Criminal C | ourt Cases | ; | | Juvenile C | ourt Cases | ; | | | | |
| Demographic | Cohort | Total Criminal Court Cases | # Without Counsel | # With Counsel | % With Counsel | Total Juvenile Court Cases | # Without Counsel | # With Counsel | % With Counsel | | | | |
| | 10 & under | | | | | 22 | 15 | 7 | 32% | | | | |
| | 11-13 | 20 | 14 | 6 | 30% | 679 | 135 | 544 | 80% | | | | |
| Age Group | 14-15 | 108 | 72 | 36 | 33% | 2,075 | 521 | 1,554 | 75% | | | | |
| | 16 | 400 | 254 | 146 | 36% | 1,545 | 443 | 1,102 | 71% | | | | |
| | 17 | 859 | 497 | 362 | 42% | 1,554 | 502 | 1,052 | 68% | | | | |
| | Female | 329 | 241 | 88 | 27% | 1,818 | 525 | 1,293 | 71% | | | | |
| Gender | Male | 1,030 | 582 | 448 | 43% | 3,936 | 1,032 | 2,904 | 74% | | | | |
| | Unknown | 28 | 14 | 14 | 50% | 121 | 59 | 62 | 51% | | | | |
| | Am. Indian | 13 | 5 | 8 | 62% | 117 | 25 | 92 | 79% | | | | |
| | Asian/P.I. | 19 | 12 | 7 | 37% | 41 | 5 | 36 | 88% | | | | |
| | Black | 227 | 77 | 150 | 66% | 850 | 51 | 799 | 94% | | | | |
| Race/Ethnicity | Hispanic | 259 | 137 | 122 | 47% | 845 | 293 | 552 | 65% | | | | |
| | White | 713 | 520 | 193 | 27% | 2,335 | 721 | 1,614 | 69% | | | | |
| | Other | 6 | 4 | 2 | 33% | 81 | 6 | 75 | 93% | | | | |
| | Unknown | 150 | 82 | 68 | 45% | 1,606 | 515 | 1,091 | 68% | | | | |
| Total Cases | | 1,387 | 837 | 550 | 40% | 5,875 | 1,616 | 4,259 | 72% | | | | |

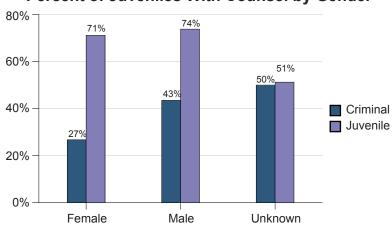
In criminal court, no real differences were found between age groups. Females (27%) are less likely than males (43%) to have counsel. Blacks (66%) are more likely to have counsel in criminal court than Hispanics (47%) and whites (27%). In Juvenile court, 11-13 year olds (80%) are most likely to have counsel than other age groups. Males (74%) are more likely to have counsel than females (71%). Blacks (93%) are more likely than all races but Asian/P.I. (88%) to have counsel in juvenile court.

Percent of Juveniles With Counsel by Age Group



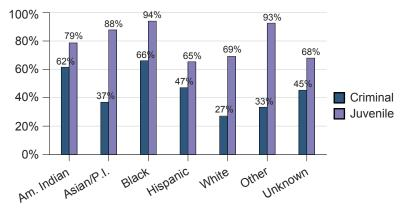
Gender

Percent of Juveniles With Counsel by Gender



Race/Ethnicity

Percent of Juveniles With Counsel by Race/Ethnicity



Part (f) Juvenile Rates of Recidivism

Nebraska Revised Statute 24-1007 (f) Rates of recidivism.

The recidivism table is based on probation youth that were successfully discharged in 2017 and whether or not the youth received a new adjudication and/or adult conviction within one year of their probation discharge date. See Appendix III § 1-1001. Uniform definitions of recidivism for Nebraska State Probation and Nebraska Problem-Solving Courts for a complete definition of recidivism. The data is a combination of the Administrative Office of the Courts and Probation's separate databases. Probation youth recidivism is counted once per youth with the most serious offense reported. The Nebraska Supreme Court definition of recidivism is found in Appendix II.

Overall, 433 youth recidivated in 2018.

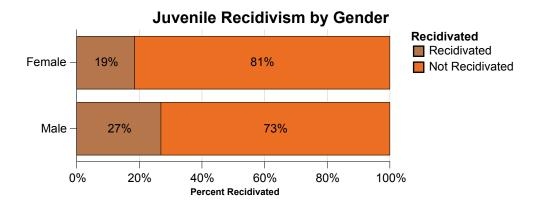
| | Juvenile Recidiv | ism Rates | | |
|-------------|-----------------------------------|-------------|--------------------|------------------------|
| Demo- | | | Total | |
| graphic | Cohort | Recidivated | Not Recidivated | Percent Recidivated |
| | 11-13 | 10 | 47 | 18% |
| | 14-15 | 61 | 247 | 20% |
| Ago Croup | 16 | 69 | 262 | 21% |
| Age Group | 17 | 118 | 386 | 23% |
| | 18 | 149 | 393 | 27% |
| | 19 & over | 26 | 51 | 34% |
| Gender | Female | 124 | 546 | 19% |
| Gender | Male | 309 | 840 | 27% |
| | American Indian Or Alaskan Native | 15 | 34 | 31% |
| | Asian Or Pacific Islander | 2 | 15 | 12% |
| Race | Black | 72 | 195 | 27% |
| | Other | 74 | 223 | 25% |
| | White | 270 | 919 | 23% |
| Ethnicity | Hispanic | 102 | 289 | 26% |
| Ethnicity | Not Hispanic | 331 | 1,097 | 23% |
| Total Youth | | 433 | 1,386 | 24% |

Overall, 24% of youth that were discharged in 2017 recidivated within a year. Youth 18 years of age (27%) are more likely to recidivate than youth ages 14-15 (20%) and 16 (21%). Males (27%) are more likely than females (19%) to recidivate. No real difference was found by race or ethnicity.

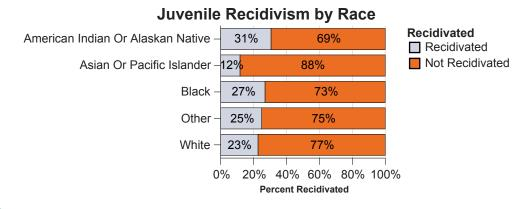
Age is reported as the age at discharge from Probation.

Juvenile Recidivism by Age Group Recidivated 11-13 -82% 18% Recidivated 14-15 20% 80% Not Recidivated 16 -21% 79% 17 -23% 77% 18 27% 73% 34% 66% 19 & over 80% 0% 20% 40% 60% 100% **Percent Recidivated**

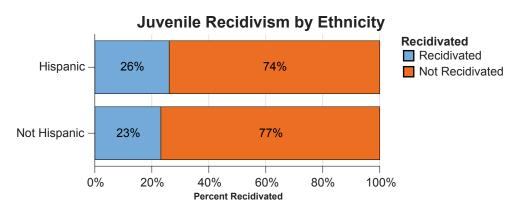
Gender



Race

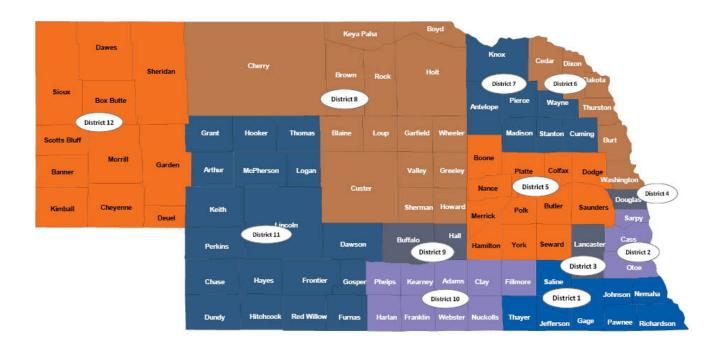


Ethnicity

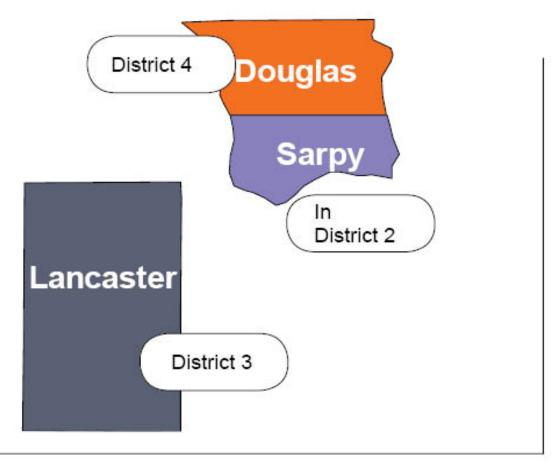


District Sections

The report includes data from both adult and juvenile case types, from all of the Nebraska county courts, district courts and separate juvenile courts statewide. Lancaster, Douglas and Sarpy counties hear juvenile cases in a separate juvenile court. All other counties hear juvenile cases in county courts. Where data in the report is broken out into districts, it is reported by districts as shown below.



Separate Juvenile Courts



Nebraska Revised Statute 43-2,111

Each county of this state having a population of seventy-five thousand or more inhabitants shall constitute a separate juvenile court judicial district. There shall be established in each such juvenile court judicial district of this state a separate juvenile court whenever the establishment thereof shall be authorized by a majority of the electors of any such county voting thereon. The court so established shall be a court of record.

District 1

Part (a) Juvenile Petitions and Adjudications

Nebraska Revised Statute 24-1007 (a) Juveniles prosecuted in juvenile court under subdivision (1), (2), (3)(b), or (4) of section 43-247, including the total number of filings and adjudications.

The Juvenile Petitions and Adjudications tables report the number of new juvenile cases and corresponding percent of adjudications by case type and demographic group for cases filed in 2018. The data consists of both county court and separate juvenile court cases. Only the most serious offense is counted for cases with multiple charges, pleas or findings. Cases are counted in the Admit column if at least one charge was admitted to in court. Supplemental petitions are not included in this data set. Cases filed in November or December of 2018 may not have reached the adjudication stage of proceedings. Juvenile cases where the age is unknown, if any, are included in the report.

| | | J | uvenil | e Petiti | | d Adjuo Distric | | n by Ca | ıse Typ | e | | | |
|--------------------|------------|-------|------------|------------|-------|--------------------|------------|---------|---------|------------|-------|--------|------------|
| Dome | | Tra | ffic Offer | nse | Sta | tus Offei | nse | Mis | sdemear | nor | | Felony | |
| Demo- graphic | Cohort | Cases | Admit | % Admit | Cases | Admit | % Admit | Cases | Admit | % Admit | Cases | Admit | % Admit |
| | 10 & under | 0 | 0 | 0% | 1 | 1 | 100% | 2 | 2 | 100% | 0 | 0 | 0% |
| | 11-13 | 0 | 0 | 0% | 10 | 5 | 50% | 18 | 14 | 78% | 4 | 4 | 100% |
| Age Group | 14-15 | 1 | 1 | 100% | 23 | 15 | 65% | 59 | 44 | 75% | 6 | 5 | 83% |
| J. 5 up | 16 | 0 | 0 | 0% | 13 | 7 | 54% | 45 | 31 | 69% | 6 | 4 | 67% |
| | 17 | 0 | 0 | 0% | 13 | 6 | 46% | 70 | 51 | 73% | 9 | 8 | 89% |
| | Female | 0 | 0 | 0% | 23 | 13 | 57% | 64 | 47 | 73% | 4 | 4 | 100% |
| Gender | Male | 0 | 0 | 0% | 34 | 19 | 56% | 118 | 86 | 73% | 21 | 17 | 81% |
| | Unknown | 1 | 1 | 100% | 3 | 2 | 67% | 12 | 9 | 75% | 0 | 0 | 0% |
| | Asian/P.I. | 0 | 0 | 0% | 0 | 0 | 0% | 1 | 1 | 100% | 0 | 0 | 0% |
| | Black | 0 | 0 | 0% | 0 | 0 | 0% | 2 | 2 | 100% | 1 | 1 | 100% |
| Race/ Ethnicity | Hispanic | 0 | 0 | 0% | 2 | 1 | 50% | 33 | 29 | 88% | 0 | 0 | 0% |
| | White | 0 | 0 | 0% | 6 | 5 | 83% | 39 | 30 | 77% | 3 | 3 | 100% |
| | Unknown | 1 | 1 | 100% | 52 | 28 | 54% | 119 | 80 | 67% | 21 | 17 | 81% |
| District T | otal | 1 | 1 | 100% | 60 | 34 | 57% | 194 | 142 | 73% | 25 | 21 | 84% |

| | | | Juvenil | | s and A ounty a | | | y Case ' | Type, | | | | |
|----------------|------------|-------|-------------|------------|--------------------|----------|------------|----------|---------|------------|-------|--------|------------|
| | | Tra | ffic Offe | nse | Sta | tus Offe | nse | Mis | sdemear | nor | | Felony | |
| County | Age Group | Cases | Admit | % Admit | Cases | Admit | % Admit | Cases | Admit | % Admit | Cases | Admit | % Admit |
| | 10 & under | 0 | 0 | 0% | 1 | 1 | 100% | 0 | 0 | 0% | 0 | 0 | 0% |
| | 11-13 | 0 | 0 | 0% | 6 | 2 | 33% | 5 | 2 | 40% | 2 | 2 | 100% |
| Gage | 14-15 | 0 | 0 | 0% | 17 | 11 | 65% | 13 | 6 | 46% | 2 | 1 | 50% |
| | 16 | 0 | 0 | 0% | 9 | 4 | 44% | 21 | 12 | 57% | 4 | 2 | 50% |
| | 17 | 0 | 0 | 0% | 10 | 4 | 40% | 27 | 19 | 70% | 7 | 7 | 100% |
| | 11-13 | 0 | 0 | 0% | 1 | 0 | 0% | 1 | 0 | 0% | 2 | 2 | 100% |
| 1.66 | 14-15 | 0 | 0 | 0% | 2 | 0 | 0% | 13 | 9 | 69% | 2 | 2 | 100% |
| Jefferson | 16 | 0 | 0 | 0% | 1 | 1 | 100% | 6 | 5 | 83% | 1 | 1 | 100% |
| | 17 | 0 | 0 | 0% | 1 | 1 | 100% | 9 | 8 | 89% | 1 | 1 | 100% |
| | 14-15 | 0 | 0 | 0% | 0 | 0 | 0% | 1 | 1 | 100% | 0 | 0 | 0% |
| Johnson | 16 | 0 | 0 | 0% | 1 | 0 | 0% | 1 | 1 | 100% | 0 | 0 | 0% |
| | 17 | 0 | 0 | 0% | 1 | 0 | 0% | 3 | 2 | 67% | 0 | 0 | 0% |
| | 11-13 | 0 | 0 | 0% | 1 | 1 | 100% | 1 | 1 | 100% | 0 | 0 | 0% |
| Nemaha | 14-15 | 0 | 0 | 0% | 0 | 0 | 0% | 2 | 1 | 50% | 0 | 0 | 0% |
| | 17 | 0 | 0 | 0% | 0 | 0 | 0% | 2 | 2 | 100% | 0 | 0 | 0% |
| | 11-13 | 0 | 0 | 0% | 0 | 0 | 0% | 2 | 2 | 100% | 0 | 0 | 0% |
| _ | 14-15 | 0 | 0 | 0% | 1 | 1 | 100% | 0 | 0 | 0% | 0 | 0 | 0% |
| Pawnee | 16 | 0 | 0 | 0% | 1 | 1 | 100% | 2 | 2 | 100% | 0 | 0 | 0% |
| | 17 | 0 | 0 | 0% | 0 | 0 | 0% | 1 | 1 | 100% | 0 | 0 | 0% |
| | 10 & under | 0 | 0 | 0% | 0 | 0 | 0% | 2 | 2 | 100% | 0 | 0 | 0% |
| | 11-13 | 0 | 0 | 0% | 1 | 1 | 100% | 4 | 4 | 100% | 0 | 0 | 0% |
| Richardson | 14-15 | 0 | 0 | 0% | 1 | 1 | 100% | 2 | 2 | 100% | 0 | 0 | 0% |
| | 16 | 0 | 0 | 0% | 0 | 0 | 0% | 2 | 1 | 50% | 0 | 0 | 0% |
| | 17 | 0 | 0 | 0% | 1 | 1 | 100% | 4 | 2 | 50% | 0 | 0 | 0% |
| | 11-13 | 0 | 0 | 0% | 0 | 0 | 0% | 5 | 5 | 100% | 0 | 0 | 0% |
| 0-15 | 14-15 | 0 | 0 | 0% | 1 | 1 | 100% | 26 | 23 | 88% | 2 | 2 | 100% |
| Saline | 16 | 0 | 0 | 0% | 0 | 0 | 0% | 13 | 10 | 77% | 1 | 1 | 100% |
| | 17 | 0 | 0 | 0% | 0 | 0 | 0% | 23 | 16 | 70% | 1 | 0 | 0% |
| | 11-13 | 0 | 0 | 0% | 1 | 1 | 100% | 0 | 0 | 0% | 0 | 0 | 0% |
| The | 14-15 | 1 | 1 | 100% | 1 | 1 | 100% | 2 | 2 | 100% | 0 | 0 | 0% |
| Thayer | 16 | 0 | 0 | 0% | 1 | 1 | 100% | 0 | 0 | 0% | 0 | 0 | 0% |
| | 17 | 0 | 0 | 0% | 0 | 0 | 0% | 1 | 1 | 100% | 0 | 0 | 0% |
| District Total | al | 1 | 1 | 100% | 60 | 34 | 57% | 194 | 142 | 73% | 25 | 21 | 84% |

| | | | Juveni | le Case | es and <i>A</i> County | | | oy Case | Type, | | | | |
|---------------|---------|-------|------------|------------|---------------------------|----------|------------|---------|---------|------------|-------|--------|------------|
| | | Tra | ffic Offer | nse | Sta | tus Offe | nse | Mis | sdemear | nor | | Felony | |
| County | Gender | Cases | Admit | % Admit | Cases | Admit | % Admit | Cases | Admit | % Admit | Cases | Admit | % Admit |
| | Female | 0 | 0 | 0% | 18 | 8 | 44% | 28 | 15 | 54% | 3 | 3 | 100% |
| Gage | Male | 0 | 0 | 0% | 25 | 14 | 56% | 37 | 23 | 62% | 12 | 9 | 75% |
| | Unknown | 0 | 0 | 0% | 0 | 0 | 0% | 1 | 1 | 100% | 0 | 0 | 0% |
| | Female | 0 | 0 | 0% | 1 | 1 | 100% | 11 | 8 | 73% | 1 | 1 | 100% |
| Jefferson | Male | 0 | 0 | 0% | 3 | 1 | 33% | 10 | 9 | 90% | 5 | 5 | 100% |
| | Unknown | 0 | 0 | 0% | 1 | 0 | 0% | 8 | 5 | 62% | 0 | 0 | 0% |
| lohnoon | Female | 0 | 0 | 0% | 0 | 0 | 0% | 1 | 1 | 100% | 0 | 0 | 0% |
| Johnson | Male | 0 | 0 | 0% | 2 | 0 | 0% | 4 | 3 | 75% | 0 | 0 | 0% |
| | Female | 0 | 0 | 0% | 1 | 1 | 100% | 0 | 0 | 0% | 0 | 0 | 0% |
| Nemaha | Male | 0 | 0 | 0% | 0 | 0 | 0% | 4 | 3 | 75% | 0 | 0 | 0% |
| | Unknown | 0 | 0 | 0% | 0 | 0 | 0% | 1 | 1 | 100% | 0 | 0 | 0% |
| Davisas | Female | 0 | 0 | 0% | 1 | 1 | 100% | 0 | 0 | 0% | 0 | 0 | 0% |
| Pawnee | Male | 0 | 0 | 0% | 1 | 1 | 100% | 5 | 5 | 100% | 0 | 0 | 0% |
| Richardson | Female | 0 | 0 | 0% | 1 | 1 | 100% | 3 | 2 | 67% | 0 | 0 | 0% |
| Richardson | Male | 0 | 0 | 0% | 2 | 2 | 100% | 11 | 9 | 82% | 0 | 0 | 0% |
| | Female | 0 | 0 | 0% | 1 | 1 | 100% | 19 | 19 | 100% | 0 | 0 | 0% |
| Saline | Male | 0 | 0 | 0% | 0 | 0 | 0% | 47 | 34 | 72% | 4 | 3 | 75% |
| | Unknown | 0 | 0 | 0% | 0 | 0 | 0% | 1 | 1 | 100% | 0 | 0 | 0% |
| | Female | 0 | 0 | 0% | 0 | 0 | 0% | 2 | 2 | 100% | 0 | 0 | 0% |
| Thayer | Male | 0 | 0 | 0% | 1 | 1 | 100% | 0 | 0 | 0% | 0 | 0 | 0% |
| | Unknown | 1 | 1 | 100% | 2 | 2 | 100% | 1 | 1 | 100% | 0 | 0 | 0% |
| District Tota | al | 1 | 1 | 100% | 60 | 34 | 57% | 194 | 142 | 73% | 25 | 21 | 84% |

| Juvenile Cases and Adjudication by Case Type, County and Race/Ethnicity | | | | | | | | | | | | | |
|--|------------|-------|------------|------------|----------------|-------|-------------|-------|-------|------------|-------|-------|------------|
| | | Tra | ffic Offer | nse | Status Offense | | Misdemeanor | | nor | Felony | | | |
| County | Race | Cases | Admit | % Admit | Cases | Admit | % Admit | Cases | Admit | % Admit | Cases | Admit | % Admit |
| Gage | Unknown | 0 | 0 | 0% | 43 | 22 | 51% | 66 | 39 | 59% | 15 | 12 | 80% |
| | Asian/P.I. | 0 | 0 | 0% | 0 | 0 | 0% | 1 | 1 | 100% | 0 | 0 | 0% |
| 1-66 | Black | 0 | 0 | 0% | 0 | 0 | 0% | 1 | 1 | 100% | 1 | 1 | 100% |
| Jefferson | Hispanic | 0 | 0 | 0% | 1 | 0 | 0% | 0 | 0 | 0% | 0 | 0 | 0% |
| | Unknown | 0 | 0 | 0% | 4 | 2 | 50% | 27 | 20 | 74% | 5 | 5 | 100% |
| His | Hispanic | 0 | 0 | 0% | 0 | 0 | 0% | 1 | 1 | 100% | 0 | 0 | 0% |
| Johnson | White | 0 | 0 | 0% | 1 | 0 | 0% | 3 | 3 | 100% | 0 | 0 | 0% |
| | Unknown | 0 | 0 | 0% | 1 | 0 | 0% | 1 | 0 | 0% | 0 | 0 | 0% |
| | Black | 0 | 0 | 0% | 0 | 0 | 0% | 1 | 1 | 100% | 0 | 0 | 0% |
| Nemaha | White | 0 | 0 | 0% | 0 | 0 | 0% | 2 | 1 | 50% | 0 | 0 | 0% |
| | Unknown | 0 | 0 | 0% | 1 | 1 | 100% | 2 | 2 | 100% | 0 | 0 | 0% |
| Pawnee | White | 0 | 0 | 0% | 2 | 2 | 100% | 5 | 5 | 100% | 0 | 0 | 0% |
| | Hispanic | 0 | 0 | 0% | 0 | 0 | 0% | 1 | 1 | 100% | 0 | 0 | 0% |
| Richardson | White | 0 | 0 | 0% | 3 | 3 | 100% | 10 | 8 | 80% | 0 | 0 | 0% |
| | Unknown | 0 | 0 | 0% | 0 | 0 | 0% | 3 | 2 | 67% | 0 | 0 | 0% |
| | Hispanic | 0 | 0 | 0% | 1 | 1 | 100% | 31 | 27 | 87% | 0 | 0 | 0% |
| Saline | White | 0 | 0 | 0% | 0 | 0 | 0% | 19 | 13 | 68% | 3 | 3 | 100% |
| | Unknown | 0 | 0 | 0% | 0 | 0 | 0% | 17 | 14 | 82% | 1 | 0 | 0% |
| Thayer | Unknown | 1 | 1 | 100% | 3 | 3 | 100% | 3 | 3 | 100% | 0 | 0 | 0% |
| District Total | al | 1 | 1 | 100% | 60 | 34 | 57% | 194 | 142 | 73% | 25 | 21 | 84% |

District 1

Part (b) Juveniles Prosecuted in Adult Criminal Court - Case Type

Nebraska Revised Statute 24-1007 (b) Juveniles prosecuted in adult criminal court for felonies, misdemeanors, and traffic offenses. The information shall include juveniles sentenced to terms in adult jails and prisons and juveniles placed on adult probation.

Juveniles Prosecuted in Adult Criminal Court tables consist of criminal and traffic cases in county court and criminal cases in district court that reached the point of sentencing in 2018. Cases with multiple charges are counted once per case and reported as the most severe offense. Cases for juveniles ages 13 and below must be filed and stay in juvenile court; however, judges have the authority to allow these cases in criminal court. Therefore, only juveniles ages 14 through 17 at the time of the offense appear in adult criminal court data, with rare exceptions.

| Juveniles Prosecuted in Adult Criminal Court by Case Type District | | | | | | | | | |
|--|----------|----------------|---------------|----------------|---|----------------|---|--|--|
| | | All Cases | | Traffic | | Misdemeanor | | | |
| Demographic | Cohort | Total Cases | % of Total | Total Cases | % of Total for Case Type Group | Total Cases | % of Total for Case Type Group | | |
| Age Group | 14-15 | 3 | 50% | 3 | 100% | 0 | | | |
| | 17 | 3 | 50% | 0 | | 3 | 100% | | |
| Gender | Male | 6 | 100% | 3 | 100% | 3 | 100% | | |
| Race/Ethnicity | Hispanic | 1 | 33% | 0 | | 1 | 100% | | |
| | White | 2 | 67% | 2 | 100% | 0 | | | |
| | Unknown | 3 | | 1 | | 2 | | | |
| District Total | | 6 | 100% | 3 | 50% | 3 | 50% | | |

| Juveniles Prosecuted in Adult Criminal Court by Case Type, County and Age Group | | | | | | | | |
|---|----------------------|--------------|---------|-------------|--------|--|--|--|
| County | Age Group | All Cases | Traffic | Misdemeanor | Felony | | | |
| | | # | # | # | # | | | |
| Richardson | 14-15 | 2 | 2 | 0 | 0 | | | |
| Saline | 17 | 3 | 0 | 3 | 0 | | | |
| Thayer | Thayer 14-15 1 1 0 0 | | | | | | | |
| District Tota | 6 | 3 | 3 | 0 | | | | |

| Juveniles Prosecuted in Adult Criminal Court by Case Type, County and Gender | | | | | | | |
|--|-----------------|--------------|---------|-------------|--------|--|--|
| County | Gender | All Cases | Traffic | Misdemeanor | Felony | | |
| | | # | # | # | # | | |
| Richardson | Male | 2 | 2 | 0 | 0 | | |
| Saline | Male | 3 | 0 | 3 | 0 | | |
| Thayer | ayer Male 1 1 0 | | | | | | |
| District Tota | 6 | 3 | 3 | 0 | | | |

| Juveniles Prosecuted in Adult Criminal Court by Case Type, County and Race/Ethnicity | | | | | | | |
|--|----------------|--------------|---------|-------------|--|--|--|
| County | Race | All Cases | Traffic | Misdemeanor | | | |
| | | # | # | # | | | |
| Richardson | White | 2 | 2 | 0 | | | |
| Saline | Hispanic | 1 | 0 | 1 | | | |
| Sallile | Unknown | 2 | 0 | 2 | | | |
| Thayer | Thayer Unknown | | 1 | 0 | | | |
| District Tota | al | 6 | 3 | 3 | | | |

District 1

Part (b) Juveniles Prosecuted in Adult Criminal Court - Sentence

Nebraska Revised Statute 24-1007 (b) Juveniles prosecuted in adult criminal court for felonies, misdemeanors, and traffic offenses. The information shall include juveniles sentenced to terms in adult jails and prisons and juveniles placed on adult probation.

Juveniles Prosecuted in Adult Criminal Court tables include criminal and traffic cases in county court and criminal cases in district court that reached the point of sentencing in 2018. All sentencing types are included where multiple sentencing types occur within a case (ex. probation/jail). Age is calculated from the age at offense, not the age at sentencing.

| Juveniles Prosecuted in Adult Criminal Court by Sentencing District | | | | | | | | | |
|--|----------|-----------------------|---------------|-----------------------|----------------|-----------------------|----------------|-----------------------|----------------|
| | | Total Cases | | Probation | | Jail | | Prison | |
| Demographic | Cohort | Number of Cases | % of Total | Number of Cases | % of Cohort | Number of Cases | % of Cohort | Number of Cases | % of Cohort |
| Ago Croup | 14-15 | 3 | 50% | 3 | 100% | 0 | 0% | 0 | 0% |
| Age Group | 17 | 3 | 50% | 1 | 33% | 3 | 100% | 0 | 0% |
| Gender | Male | 6 | 100% | 4 | 67% | 3 | 50% | 0 | 0% |
| | Hispanic | 1 | 33% | 0 | 0% | 1 | 100% | 0 | 0% |
| Race/Ethnicity | White | 2 | 67% | 2 | 100% | 0 | 0% | 0 | 0% |
| | Unknown | 3 | | 2 | | 2 | | 0 | |
| Total Ca | ses | 6 | 100% | 4 | 67% | 3 | 50% | 0 | 0% |

| Juveniles Prosecuted in Adult Criminal Court by Sentence, County and Age Group | | | | | | | | |
|--|-------------|--|---|-----------------------|-----------------------|--|--|--|
| | Λαο | Age roup Of Cases Probation Total Cases Probation Number of Cases Number of Cases | | Jail | Prison | | | |
| County | Group | | | Number of Cases | Number of Cases | | | |
| Richardson | 14-15 | 2 | 2 | 0 | 0 | | | |
| Saline | 17 | 3 | 1 | 3 | 0 | | | |
| Thayer | r 14-15 1 1 | | 1 | 0 | 0 | | | |
| District Tota | al | 6 | 4 | 3 | 0 | | | |

Juveniles Prosecuted in Adult Criminal Court by Sentence, County and Gender

| | | Total Cases | Probation | Jail | Prison | |
|---------------|--------|-----------------------|-----------------|-----------------------|-----------------------|--|
| County | Gender | Number of Cases | Number of Cases | Number of Cases | Number of Cases | |
| Richardson | Male | 2 | 2 | 0 | 0 | |
| Saline | Male | 3 | 1 | 3 | 0 | |
| Thayer Male | | 1 | 1 | 0 | 0 | |
| District Tota | al | 6 | 4 | 3 | 0 | |

Juveniles Prosecuted in Adult Criminal Court by Sentence, County and Race/Ethnicity

| | | Total Cases | Probation | Jail | Prison |
|----------------|----------|-----------------------|-----------------|-----------------------|-----------------------|
| County | Race | Number of Cases | Number of Cases | Number of Cases | Number of Cases |
| Richardson | White | 2 | 2 | 0 | 0 |
| Saline | Hispanic | 1 | 0 | 1 | 0 |
| Salifie | Unknown | 2 | 1 | 2 | 0 |
| Thayer | Unknown | 1 | 1 | 0 | 0 |
| District Total | | 6 | 4 | 3 | 0 |

Part (c) Motions to Transfer Cases and Cases Transferred

Nebraska Revised Statute 24-1007 (c) The number of motions to transfer and the number of cases transferred to adult court from juvenile court and from adult criminal court to juvenile court.

The data for Motions to Transfer Cases and Cases Transferred consists of county court and district court adult criminal cases and county court and separate juvenile court juvenile cases within the same county. Motions to transfer cases and cases transferred that were entered in 2018 were included in the file. Cases may have been filed previously and transferred in 2018. There can be multiple motions to transfer a case and all are reported; transfers occur once per case.

| | Motions to Transfer Courts and Transfers District | | | | | | | | | | | |
|----------------|---|---|---------------|------------------------------|---------------|---|---------------|---------------------------|---------------|--|--|--|
| | | Juver | nile Cour | rt to Adult C | ourt | Adu | lt Court | to Juvenile Cou | rt | | | |
| Demographic | Cohort | Motion to Transfer Juv to Adult | % of Total | Transfers Juv to Adult | % of Total | Motion to Transfer Adult to Juv | % of Total | Transfers Adult to Juv | % of Total | | | |
| Age Group | 17 | 9 | 100% | 6 | 100% | 0 | | 2 | 100% | | | |
| Candar | Female | 0 | | 0 | | 0 | | 1 | 50% | | | |
| Gender | Male | 9 | 100% | 6 | 100% | 0 | | 1 | 50% | | | |
| | Hispanic | 4 | 67% | 2 | 67% | 0 | | 1 | 50% | | | |
| Race/Ethnicity | White | 2 | 33% | 1 | 33% | 0 | | 1 | 50% | | | |
| | Unknown | 3 | | 3 | | 0 | | 0 | | | | |
| District Total | | 9 | | 6 | | 0 | | 2 | | | | |

|] | Motion | | sfer Courts y and Age C | | nsfers, |
|----------|---------------------------|--------------------------|----------------------------|--------------------------|---------------------|
| | ourt to Juvenile Court | | | | |
| County | Age Group | Motion to Transfer | Cases Transfered | Motion to Transfer | Cases Transfered |
| Saline | 17 | 9 | 6 | 0 | 2 |
| District | Total | 9 | 6 | 0 | 2 |

| | Motions | | sfer Courts ty and Gen | | nsfers, |
|----------|---------|--------------------------|---------------------------|--------------------------|---------------------------|
| | | | le Court to It Court | | ourt to Juvenile Court |
| County | Gender | Motion to Transfer | Cases Transfered | Motion to Transfer | Cases Transfered |
| Saline | Female | 0 | 0 | 0 | 1 |
| Saille | Male | 9 | 6 | 0 | 1 |
| District | Total | 9 | 6 | 0 | 2 |

| | | | fer Courts a d Race/Etl | | sfers, |
|----------|--------------------|--------------------------|----------------------------|--------------------------|---------------------------|
| | | | le Court to It Court | | ourt to Juvenile Court |
| County | Race/ Ethnicity | Motion to Transfer | Cases Transfered | Motion to Transfer | Cases Transfered |
| | Hispanic | 4 | 2 | 0 | 1 |
| Saline | White | 2 | 1 | 0 | 1 |
| | Unknown | 3 | 3 | 0 | 0 |
| District | Total | 9 | 6 | 0 | 2 |

Part (d) Juvenile Probation Activity

Nebraska Revised Statute 24-1007 (d) Juveniles placed on juvenile probation, the number of juveniles on probation in out-of-home care, the number of juveniles completing probation, the number of motions to revoke probation and probation revocations, and the average length of time on probation.

The Juvenile Probation Activity data is provided from the case management system, Nebraska Probation Application for Community Safety (NPACS). The table reports the number and percent of youth with various activity in 2018. Youth are counted once in each category, regardless of the number of out-of-home placements, motions to revoke, or cases they may have in the court system. Age groups are calculated specific to the activity as footnoted.

| | | Juveni | | bation . strict | Activit | у | | | |
|----------------|--------------|---------------|---------------|--------------------|----------------|---------------|----------------|----------------|----------------|
| Domographic | Cobort | Place Prob | | | -home ement | Motic Rev | ons to roke | Satisf Rele | actory ease |
| Demographic | Cohort | # of Youth | % of Total | # of Youth | % of Total | # of Youth | % of Total | # of Youth | % of Total |
| | 11-13 | 33 | 14% | 21 | 21% | 12 | 12% | 38 | 18% |
| | 14-15 | 73 | 31% | 37 | 36% | 26 | 26% | 65 | 31% |
| Age Group | 16 | 55 | 23% | 20 | 20% | 22 | 22% | 50 | 23% |
| | 17 | 58 | 24% | 19 | 19% | 29 | 29% | 48 | 23% |
| | 18 | 19 | 8% | 5 | 5% | 12 | 12% | 12 | 6% |
| Gender | Female | 83 | 35% | 31 | 30% | 33 | 33% | 68 | 32% |
| Gender | Male | 155 | 65% | 71 | 70% | 68 | 67% | 145 | 68% |
| Race | Hispanic | 35 | 15% | 16 | 16% | 19 | 19% | 38 | 18% |
| Race | Not Hispanic | 203 | 85% | 86 | 84% | 82 | 81% | 175 | 82% |
| Ethnicity | Hispanic | 35 | 15% | 16 | 16% | 19 | 19% | 38 | 18% |
| Ethnicity | Not Hispanic | | 85% | 86 | 84% | 82 | 81% | 175 | 82% |
| District Total | | 238 | 100% | 102 | 100% | 101 | 100% | 213 | 100% |

^{1.} Age at which the probation term began. 2. Age at the first admission to out-of-home placement. 3. Age as of the file date for motion to revoke. 4. Age as of the disposition date for motion to revoke. 5. Age as of the disposition date for discharge from probation.

Part (d) Juvenile Probation - Youth Risk Level and Length of Probation

Nebraska Revised Statute 24-1007 (d) Juveniles placed on juvenile probation, the number of juveniles on probation in out-of-home care, the number of juveniles completing probation, the number of motions to revoke probation and probation revocations, and the average length of time on probation.

Youth Level of Service/Case Management Inventory (YLS/CMI) is an assessment tool used to determine the level of risk and appropriate placement for youth on probation. The following table shows the classification results of youth upon entry and exit from probation. Youth that are determined to be low or moderate low risk go through Juvenile Community-Based Resource (JCBR/Low/Moderate Low), those determined to be high or moderate high risk go through Juvenile Community-Based Intervention (JCBI/High/Moderate HighRisk)

| | Youth | Risk Leve | ls and | Length of Pro | bation | | | | |
|------------------|--------------|----------------------------------|---------------|--------------------|--------------|------------------------------------|----------------------------|--------|--|
| | | In | itial Risl | k Level | Final F | Risk Level | Avg Length of Probation | | |
| Demo- graphic | Cohort | JCBR/ Low/ Moderate Low | JCBI/ High | No Assessment** | JCBR/ Low | JCBI/ High/ Moderate High | Total Youth | Months | |
| | 11-13 | 14 | 2 | 1 | 8 | 0 | 8 | 8.1 | |
| | 14-15 | 23 | 15 | 0 | 18 | 6 | 10.7 | | |
| Age Group | 16 | 23 | 7 | 0 | 29 | 7 | 36 | 9.5 | |
| | 17 | 21 | 11 | 0 | 16 | 11 | 27 | 9.1 | |
| | 18 | 5 | 5 | 0 | 27 | 14 | 41 | 12.8 | |
| Candan | Female | 30 | 14 | 0 | 22 | 13 | 35 | 10.0 | |
| Gender | Male | 56 | 26 | 1 | 76 | 25 | 101 | 10.7 | |
| | Am. Indian | 1 | 0 | 0 | 2 | 0 | 2 | 7.5 | |
| Dana | Black | 2 | 4 | 0 | 5 | 2 | 7 | 11.7 | |
| Race | White | 72 | 32 | 1 | 74 | 32 | 106 | 10.5 | |
| | Other | 11 | 4 | 0 | 17 | 4 | 21 | 10.7 | |
| Ethnicity | Hispanic | 15 | 5 | 0 | 20 | 6 | 26 | 10.7 | |
| Ethnicity | Not Hispanic | 71 | 35 | 1 | 78 | 32 | 110 | 10.5 | |
| District Tot | al | 86 | 40 | 1 | 98 | 38 | 136 | 10.6 | |

^{*} The Juvenile Court's jurisdicition terminates at the age of majority. The age group for 18 year olds average length of probation includes 18 and 19 year olds.

The Juvenile Court's jurisdiction terminates at the age of majority. The age group for 18 year olds average length of probation includes 18 and 19 year olds.

^{**} No YLS/CMI assessment completed prior to termination of probation due to a brief probation term or successful completion of pre-dispositional services.1 Age at which probation term began.2 Age as of the disposition date for discharge from probation 3 Age as of the disposition date for discharge from probation

^{**} No YLS/CMI assessment completed prior to termination of probation due to a brief probation term or successful completion of pre-dispositional services. 1 Age at which probation term began. 2 Age as of the disposition date for discharge from probation. 3 Age as of the disposition date for discharge from probation.

Part (e) Juveniles Access to Counsel

Nebraska Revised Statute 24-1007 (e) juveniles with and without access to counsel in juvenile and adult court, both appointed and retained.

The Juveniles Access to Counsel table displays the percent of juveniles represented by an attorney in criminal cases from county court and district court and juvenile cases from county court and separate juvenile court. Data includes new cases filed and cases transferred from one county to another during calendar year 2018. Cases filed in 2018 may not have reached the sentencing/adjudication stage of proceedings.

| | | | Juvenile | Access t District | | el | | | |
|-------------------|------------|-------------------------------------|-------------------------|----------------------|-------------------|-------------------------------------|-------------------------|-------------------|-------------------|
| | | | Criminal C | ourt Cases | ; | | Juvenile C | ourt Cases | ; |
| Demographic | Cohort | Total Criminal Court Cases | # Without Counsel | # With Counsel | % With Counsel | Total Juvenile Court Cases | # Without Counsel | # With Counsel | % With Counsel |
| | 10 & under | | | | | 3 | 2 | 1 | 33% |
| | 11-13 | | | | | 33 | 15 | 18 | 55% |
| Age Group | 14-15 | 3 | 3 | 0 | 0% | 105 | 63 | 42 | 40% |
| Age Group Gender | 16 | 4 | 4 | 0 | 0% | 74 | 47 | 27 | 36% |
| | 17 | 22 | 14 | 8 | 36% | 100 | 65 | 35 | 35% |
| | Female | 2 | 1 | 1 | 50% | 103 | 69 | 34 | 33% |
| Gender | Male | 23 | 16 | 7 | 30% | 195 | 108 | 87 | 45% |
| | Unknown | 4 | 4 | 0 | 0% | 17 | 15 | 2 | 12% |
| | Asian/P.I. | | | | | 1 | 1 | 0 | 0% |
| | Black | 1 | 1 | 0 | 0% | 3 | 3 | 0 | 0% |
| Race/Ethnicity | Hispanic | 4 | 2 | 2 | 50% | 43 | 30 | 13 | 30% |
| | White | 13 | 12 | 1 | 8% | 55 | 34 | 21 | 38% |
| | Unknown | 11 | 6 | 5 | 45% | 213 | 124 | 89 | 42% |
| District Total | | 29 | 21 | 8 | 28% | 315 | 192 | 123 | 39% |

| Count Cases Counsel Counsel Count Cases Counsel Co | | | | | le Access | | | | | |
|--|------------|------------|-------------------|------------|------------|---------|-------------------|------------|------------|-------------------|
| County Age Group Total Criminal Counsel Counsel # With Counsel Counsel % With Counsel Total Luverille Counsel # With Counsel Counsel Without Cases Counsel Counsel Without Cases Counsel Counsel Without Cases Counsel Counsel Counsel Without Cases Counsel Counsel Without Cases Counsel 11 0 1 100% 14-15 1 1 1 1 2 1 2 1 2 2 2 0 0 11 1 0 0 2 < | | | | by Cot | ınty and | Age Gro | up | | | |
| County Regroup Age Group Counted Counsel Counsel Counsel Without Cases Without Cases % With Counsel Juvenile Counted Counsel Without Cases Counsel Land Counsel C | | | | Criminal C | ourt Cases | 5 | | Juvenile C | ourt Cases | • |
| Gage 11-13 Image: Control of the contro | County | Age Group | Criminal Court | Without | | | Juvenile Court | Without | | % With Counsel |
| Gage 14-15 Company Com | | 10 & under | | | | | 1 | 0 | 1 | 100% |
| 16 | | 11-13 | | | | | 13 | 5 | 8 | 62% |
| 17 | Gage | 14-15 | | | | | 35 | 17 | 18 | 51% |
| Hard | | 16 | 2 | 2 | 0 | 0% | 42 | 21 | 21 | 50% |
| Jefferson 14-15 | | 17 | 4 | 3 | 1 | 25% | 48 | 28 | 20 | 42% |
| The series of the late The la | | 11-13 | | | | | 4 | 3 | 1 | 25% |
| 16 | 1. 66 | 14-15 | | | | | 19 | 13 | 6 | 32% |
| 14-15 | Jetterson | 16 | | | | | 8 | 6 | 2 | 25% |
| Johnson 16 | | 17 | 2 | 2 | 0 | 0% | 11 | 11 | 0 | 0% |
| Nemaha | | 14-15 | | | | | 1 | 0 | 1 | 100% |
| Nemaha 11-13 1 1 0 0% 2 2 0 0% 14-15 1 1 0 0% 2 2 0 0% Pawnee 11-13 2 2 0 0% 2 2 0 0% 14-15 1 1 0 0% 3 3 0 0% 16 1 1 0 0% 3 3 0 0% 17 1 1 0 0% 3 3 0 0% 11-13 1 0 0% 3 3 0 0% 11-13 1 0 0% 3 3 0 0% 11-13 2 2 0 0% 5 2 3 60% 11-13 3 0 0% 5 2 3 60% 11-13 3 0 0% 5 2 3 60% 11-13 3 0 0 | Johnson | 16 | | | | | 2 | 1 | 1 | 50% |
| Nemaha 14-15 1 1 0 0% 2 2 0 0% 16 1 1 0 0% 2 2 0 0% Pawnee 11-13 2 0 2 100% 14-15 1 1 0 0% 3 3 0 0% 16 1 1 0 0% 3 3 0 0% Richardson 14-15 2 2 0 0% 3 3 0 0% 11-13 4 0 0% 5 2 3 60% 16 2 2 0 0% 5 2 3 60% 11-13 3 0 0% 5 5 0 0% Saline 16 1 3 3 19% 17 10 3 7 70% 28 16 12 43% Thaver 11-13 3 < | 1 | 17 | | | | | 4 | 1 | 3 | 75% |
| Nemaha 16 1 1 0 0% 2 2 0 0% Pawnee 11-13 2 0 0 2 2 0 0% 14-15 1 1 0 0% 3 3 0 0% 16 1 1 0 0% 3 3 0 0% 17 1 1 0 0% 3 3 0 0% 11-13 2 2 2 2 0 0% 16 2 2 2 0 0% 17 2 2 0 0% 5 2 3 60% 16 2 2 0 0% 5 5 0 0% 11-13 3 3 7 70% 28 16 12 43% 11-13 1 1 1 0 0% 0% 0% 0% 0% 0% 0% 0% 0% 0% 0% 0% | | 11-13 | | | | | 2 | 2 | 0 | 0% |
| Pawnee 16 | | 14-15 | 1 | 1 | 0 | 0% | 2 | 2 | 0 | 0% |
| Pawnee 11-13 | Nemaha | 16 | 1 | 1 | 0 | 0% | | | | |
| Pawnee | | 17 | 2 | 2 | 0 | 0% | 2 | 2 | 0 | 0% |
| Pawnee 16 1 1 0 0% 3 3 0 0% 17 17 10 3 7 70% 28 16 12 43% 17 10 0 0% 17 10 0 0% 18 10 0 0% 18 10 0 0% 19 10 0 0% 19 10 0 0% 10 0 0% 10 0 0 0 0 0 0 0 0 0 0 | | 11-13 | | | | | 2 | 0 | 2 | 100% |
| Richardson Facility Saline 16 | _ | 14-15 | | | | | 1 | 1 | 0 | 0% |
| Richardson 11-13 | Pawnee | 16 | 1 | 1 | 0 | 0% | 3 | 3 | 0 | 0% |
| Richardson 11-13 | | 17 | | | | | 1 | 1 | 0 | 0% |
| Richardson 14-15 2 2 0 0% 5 2 3 60% 16 2 2 0 0% 17 2 2 0 0% 5 5 0 0% 11-13 5 2 3 60% 14-15 37 24 13 35% 16 16 13 3 19% 11-13 1 1 0 0% 11-13 11-13 11 1 0 0% 11-13 11-13 11 1 0 0% 11-13 11-13 11 1 0 0% 11-13 11-13 11-13 11-13 11-13 11-13 11-13 11-13 11-13 11-15 11-1 | | 10 & under | | | | | 2 | 2 | 0 | 0% |
| 16 2 2 0 0% 17 2 2 0 0% 5 5 0 0% 11-13 5 2 3 60% 14-15 37 24 13 35% 16 13 3 19% 17 10 3 7 70% 28 16 12 43% 11-13 1 1 0 0% Thayer 5 4 1 20% | | 11-13 | | | | | 6 | 2 | 4 | 67% |
| 17 2 2 0 0% 5 5 0 0% Saline 11-13 5 2 3 60% 14-15 37 24 13 35% 16 16 13 3 19% 17 10 3 7 70% 28 16 12 43% 11-13 1 1 0 0% Thayer 5 4 1 20% | Richardson | 14-15 | 2 | 2 | 0 | 0% | 5 | 2 | 3 | 60% |
| Saline 11-13 5 2 3 60% 14-15 37 24 13 35% 16 16 16 13 3 19% 17 10 3 7 70% 28 16 12 43% 11-13 1 1 0 0% Thayer 5 4 1 20% | | 16 | | | | | 2 | 2 | 0 | 0% |
| Saline 14-15 37 24 13 35% 16 16 16 13 3 19% 17 10 3 7 70% 28 16 12 43% 11-13 1 1 0 0% Thayer 5 4 1 20% | | 17 | 2 | 2 | 0 | 0% | 5 | 5 | 0 | 0% |
| Saline 16 17 10 3 7 70% 28 16 12 43% 11-13 1 1 1 0 0% Thayer | | 11-13 | | | | | 5 | 2 | 3 | 60% |
| 16 16 13 3 19% 17 10 3 7 70% 28 16 12 43% 11-13 1 1 0 0% 14-15 5 4 1 20% | 0-1:- | 14-15 | | | | | 37 | 24 | 13 | 35% |
| 11-13 1 1 0 0% 14-15 5 4 1 20% | Saline | 16 | | | | | 16 | 13 | 3 | 19% |
| 14-15 5 4 1 20% | | 17 | 10 | 3 | 7 | 70% | 28 | 16 | 12 | 43% |
| Thayer | | 11-13 | | | | | 1 | 1 | 0 | 0% |
| 16 1 1 0 0% | Th | 14-15 | | | | | 5 | 4 | 1 | 20% |
| | ınayer | 16 | | | | | 1 | 1 | 0 | 0% |
| 17 2 2 0 0% 1 1 0 0% | | 17 | 2 | 2 | 0 | 0% | 1 | 1 | 0 | 0% |

| | Juvenile Access to Counsel by County and Age Group | | | | | | | | | |
|----------------|---|-------------------------------------|-------------------------|-------------------|-------------------|-------------------------------------|-------------------------|-------------------|-------------------|--|
| | Criminal Court Cases Juvenile Court Cases | | | | | | | | | |
| County | Age Group | Total Criminal Court Cases | # Without Counsel | # With Counsel | % With Counsel | Total Juvenile Court Cases | # Without Counsel | # With Counsel | % With Counsel | |
| District Total | al | 29 | 21 | 8 | 28% | 315 | 192 | 123 | 39% | |

| | Juvenile Access to Counsel by County and Gender | | | | | | | | | |
|---------------|--|-------------------------------------|-------------------------|-------------------|-------------------|-------------------------------------|-------------------------|-------------------|-------------------|--|
| | | | Criminal C | ourt Cases | • | , | Juvenile C | ourt Cases | , | |
| County | Gender | Total Criminal Court Cases | # Without Counsel | # With Counsel | % With Counsel | Total Juvenile Court Cases | # Without Counsel | # With Counsel | % With Counsel | |
| | Female | | | | | 55 | 33 | 22 | 40% | |
| Gage | Male | 2 | 1 | 1 | 50% | 83 | 37 | 46 | 55% | |
| | Unknown | 4 | 4 | 0 | 0% | 1 | 1 | 0 | 0% | |
| | Female | | | | | 13 | 10 | 3 | 23% | |
| Jefferson | Male | 2 | 2 | 0 | 0% | 19 | 14 | 5 | 26% | |
| | Unknown | | | | | 10 | 9 | 1 | 10% | |
| lahmaan | Female | | | | | 1 | 1 | 0 | 0% | |
| Johnson | Male | | | | | 6 | 1 | 5 | 83% | |
| | Female | 1 | 1 | 0 | 0% | 1 | 1 | 0 | 0% | |
| Nemaha | Male | 3 | 3 | 0 | 0% | 4 | 4 | 0 | 0% | |
| | Unknown | | | | | 1 | 1 | 0 | 0% | |
| Davisas | Female | | | | | 1 | 1 | 0 | 0% | |
| Pawnee | Male | 1 | 1 | 0 | 0% | 6 | 4 | 2 | 33% | |
| Dieberdeen | Female | | | | | 6 | 4 | 2 | 33% | |
| Richardson | Male | 4 | 4 | 0 | 0% | 14 | 14 9 5 36 | | | |
| | Female | 1 | 0 | 1 | 100% | 23 | 16 | 7 | 30% | |
| Saline | Male | 9 | 3 | 6 | 67% | 62 | 38 | 24 | 39% | |
| | Unknown | | | | | 1 | 1 | 0 | 0% | |
| | Female | | | | | 3 | 3 | 0 | 0% | |
| Thayer | Male | 2 | 2 | 0 | 0% | 1 | 1 | 0 | 0% | |
| Unknown | | | | | | 4 | 3 | 1 | 25% | |
| District Tota | al | 29 | 21 | 8 | 28% | 315 | 192 | 123 | 39% | |

| | | | | lle Access ty and R | | | | | |
|---------------|--------------------|---|-------------------------|------------------------|-------------------|-------------------------------------|-------------------------|----------------------------|-------------------|
| | | Criminal Court Cases Juvenile Court Cases | | | | | , | | |
| County | Race/ Ethnicity | Total Criminal Court Cases | # Without Counsel | # With Counsel | % With Counsel | Total Juvenile Court Cases | # Without Counsel | # With Counsel | % With Counsel |
| Cara | White | 2 | 1 | 1 | 50% | | | | |
| Gage | Unknown | 4 | 4 | 0 | 0% | 139 | 71 | 68 | 49% |
| | Asian/P.I. | | | | | 1 | 1 | 0 | 0% |
| | Black | | | | | 2 | 2 | 0 | 0% |
| Jefferson | Hispanic | | | | | 1 | 1 | 0 | 0% |
| | White | 1 | 1 | 0 | 0% | | | | |
| | Unknown | 1 | 1 | 0 | 0% | 38 | 29 | 9 | 24% |
| Johnson | Hispanic | | | | | 1 | 0 | 1 | 100% |
| | White | | | | | 4 | 2 | 2 | 50% |
| | Unknown | | | | | 2 | 0 | # With Counsel 68 0 0 0 1 | 100% |
| | Black | 1 | 1 | 0 | 0% | 1 | 1 | 0 | 0% |
| Nemaha | White | 3 | 3 | 0 | 0% | 2 | 2 | 0 | 0% |
| | Unknown | | | | | 3 | 3 | 0 | 0% |
| Pawnee | White | 1 | 1 | 0 | 0% | 7 | 5 | 2 | 29% |
| | Hispanic | | | | | 1 | 0 | 1 | 100% |
| Richardson | White | 4 | 4 | 0 | 0% | 14 | 10 | 4 | 29% |
| | Unknown | | | | | 5 | 3 | 2 | 40% |
| | Hispanic | 3 | 1 | 2 | 67% | 40 | 29 | 11 | 28% |
| Saline | White | 1 | 1 | 0 | 0% | 28 | 15 | 13 | 46% |
| | Unknown | 6 | 1 | 5 | 83% | 18 | 11 | 7 | 39% |
| | Hispanic | 1 | 1 | 0 | 0% | | | | |
| Thayer | White | 1 | 1 | 0 | 0% | | | | |
| | Unknown | | | | | 8 | 7 | 1 | 12% |
| District Tota | al | 29 | 21 | 8 | 28% | 315 | 192 | 123 | 39% |

Part (a) Juvenile Petitions and Adjudications

Nebraska Revised Statute 24-1007 (a) Juveniles prosecuted in juvenile court under subdivision (1), (2), (3)(b), or (4) of section 43-247, including the total number of filings and adjudications.

The Juvenile Petitions and Adjudications tables report the number of new juvenile cases and corresponding percent of adjudications by case type and demographic group for cases filed in 2018. The data consists of both county court and separate juvenile court cases. Only the most serious offense is counted for cases with multiple charges, pleas or findings. Cases are counted in the Admit column if at least one charge was admitted to in court. Supplemental petitions are not included in this data set. Cases filed in November or December of 2018 may not have reached the adjudication stage of proceedings. Juvenile cases where the age is unknown, if any, are included in the report.

| | Juvenile Petitions and Adjudication by Case Type District | | | | | | | | | | | |
|--------------------|--|-------|----------|------------|-------|-------------|------------|-------|--------|------------|--|--|
| Dama | | Sta | tus Offe | nse | Mis | Misdemeanor | | | Felony | | | |
| Demo- graphic | Cohort | Cases | Admit | % Admit | Cases | Admit | % Admit | Cases | Admit | % Admit | | |
| | 10 & under | 2 | 0 | 0% | 1 | 0 | 0% | 0 | 0 | 0% | | |
| | 11-13 | 5 | 3 | 60% | 17 | 10 | 59% | 6 | 3 | 50% | | |
| Age Group | 14-15 | 25 | 19 | 76% | 81 | 50 | 62% | 24 | 18 | 75% | | |
| O. Gup | 16 | 17 | 6 | 35% | 59 | 33 | 56% | 11 | 11 | 100% | | |
| | 17 | 13 | 6 | 46% | 75 | 39 | 52% | 14 | 10 | 71% | | |
| | Female | 29 | 9 | 31% | 71 | 41 | 58% | 7 | 6 | 86% | | |
| Gender | Male | 33 | 25 | 76% | 159 | 88 | 55% | 47 | 35 | 74% | | |
| | Unknown | 0 | 0 | 0% | 3 | 3 | 100% | 1 | 1 | 100% | | |
| | Am. Indian | 3 | 2 | 67% | 1 | 0 | 0% | 0 | 0 | 0% | | |
| | Asian/P.I. | 1 | 1 | 100% | 0 | 0 | 0% | 1 | 1 | 100% | | |
| | Black | 4 | 2 | 50% | 24 | 9 | 38% | 16 | 12 | 75% | | |
| Race/ Ethnicity | Hispanic | 0 | 0 | 0% | 2 | 0 | 0% | 0 | 0 | 0% | | |
| | White | 18 | 12 | 67% | 143 | 88 | 62% | 19 | 14 | 74% | | |
| | Other | 2 | 2 | 100% | 27 | 18 | 67% | 4 | 4 | 100% | | |
| | Unknown | 34 | 15 | 44% | 36 | 17 | 47% | 15 | 11 | 73% | | |
| District T | otal | 62 | 34 | 55% | 233 | 132 | 57% | 55 | 42 | 76% | | |

| | Juvenile Cases and Adjudication by Case Type, County and Age Group | | | | | | | | | | | |
|----------|---|-------|-----------|------------|-------------|-------|------------|--------|-------|------------|--|--|
| | | Sta | tus Offei | nse | Misdemeanor | | | Felony | | | | |
| County | Age Group | Cases | Admit | % Admit | Cases | Admit | % Admit | Cases | Admit | % Admit | | |
| | 10 & under | 2 | 0 | 0% | 1 | 0 | 0% | 0 | 0 | 0% | | |
| | 11-13 | 1 | 1 | 100% | 3 | 1 | 33% | 2 | 1 | 50% | | |
| Cass | 14-15 | 7 | 4 | 57% | 10 | 6 | 60% | 5 | 5 | 100% | | |
| | 16 | 1 | 1 | 100% | 9 | 7 | 78% | 1 | 1 | 100% | | |
| | 17 | 1 | 0 | 0% | 14 | 9 | 64% | 3 | 2 | 67% | | |
| | 11-13 | 0 | 0 | 0% | 2 | 1 | 50% | 2 | 0 | 0% | | |
| Otan | 14-15 | 4 | 3 | 75% | 9 | 2 | 22% | 1 | 0 | 0% | | |
| Otoe | 16 | 7 | 2 | 29% | 3 | 0 | 0% | 2 | 2 | 100% | | |
| | 17 | 2 | 0 | 0% | 6 | 1 | 17% | 2 | 1 | 50% | | |
| | 11-13 | 4 | 2 | 50% | 12 | 8 | 67% | 2 | 2 | 100% | | |
| Corny | 14-15 | 14 | 12 | 86% | 62 | 42 | 68% | 18 | 13 | 72% | | |
| Sarpy | 16 | 9 | 3 | 33% | 47 | 26 | 55% | 8 | 8 | 100% | | |
| | 17 | 10 | 6 | 60% | 55 | 29 | 53% | 9 | 7 | 78% | | |
| District | Total | 62 | 34 | 55% | 233 | 132 | 57% | 55 | 42 | 76% | | |

| Juvenile Cases and Adjudication by Case Type, County and Gender | | | | | | | | | | | |
|--|---------|-------|----------------|------------|-------|-------------|------------|-------|--------|------------|--|
| | | Sta | Status Offense | | | Misdemeanor | | | Felony | | |
| County | Gender | Cases | Admit | % Admit | Cases | Admit | % Admit | Cases | Admit | % Admit | |
| Cooo | Female | 5 | 1 | 20% | 11 | 4 | 36% | 0 | 0 | 0% | |
| Cass | Male | 7 | 5 | 71% | 26 | 19 | 73% | 11 | 9 | 82% | |
| Otas | Female | 10 | 3 | 30% | 7 | 3 | 43% | 2 | 1 | 50% | |
| Otoe | Male | 3 | 2 | 67% | 13 | 1 | 8% | 5 | 2 | 40% | |
| | Female | 14 | 5 | 36% | 53 | 34 | 64% | 5 | 5 | 100% | |
| Sarpy | Male | 23 | 18 | 78% | 120 | 68 | 57% | 31 | 24 | 77% | |
| - | Unknown | 0 | 0 | 0% | 3 | 3 | 100% | 1 | 1 | 100% | |
| District | Total | 62 | 34 | 55% | 233 | 132 | 57% | 55 | 42 | 76% | |

| | Juvenile Cases and Adjudication by Case Type, County and Race/Ethnicity | | | | | | | | | | | |
|----------|--|-------|----------|------------|-------|-------------|------------|-------|--------|------------|--|--|
| | | Sta | tus Offe | nse | Mis | Misdemeanor | | | Felony | | | |
| County | Race | Cases | Admit | % Admit | Cases | Admit | % Admit | Cases | Admit | % Admit | | |
| | Black | 0 | 0 | 0% | 1 | 0 | 0% | 3 | 3 | 100% | | |
| Cass | White | 4 | 4 | 100% | 24 | 16 | 67% | 1 | 1 | 100% | | |
| | Unknown | 8 | 2 | 25% | 12 | 7 | 58% | 7 | 5 | 71% | | |
| | Hispanic | 0 | 0 | 0% | 1 | 0 | 0% | 0 | 0 | 0% | | |
| Otoe | White | 0 | 0 | 0% | 4 | 0 | 0% | 2 | 0 | 0% | | |
| | Unknown | 13 | 5 | 38% | 15 | 4 | 27% | 5 | 3 | 60% | | |
| | Am. Indian | 3 | 2 | 67% | 1 | 0 | 0% | 0 | 0 | 0% | | |
| | Asian/P.I. | 1 | 1 | 100% | 0 | 0 | 0% | 1 | 1 | 100% | | |
| | Black | 4 | 2 | 50% | 23 | 9 | 39% | 13 | 9 | 69% | | |
| Sarpy | Hispanic | 0 | 0 | 0% | 1 | 0 | 0% | 0 | 0 | 0% | | |
| | White | 14 | 8 | 57% | 115 | 72 | 63% | 16 | 13 | 81% | | |
| | Other | 2 | 2 | 100% | 27 | 18 | 67% | 4 | 4 | 100% | | |
| | Unknown | 13 | 8 | 62% | 9 | 6 | 67% | 3 | 3 | 100% | | |
| District | Total | 62 | 34 | 55% | 233 | 132 | 57% | 55 | 42 | 76% | | |

Part (b) Juveniles Prosecuted in Adult Criminal Court - Case Type

Nebraska Revised Statute 24-1007 (b) Juveniles prosecuted in adult criminal court for felonies, misdemeanors, and traffic offenses. The information shall include juveniles sentenced to terms in adult jails and prisons and juveniles placed on adult probation.

Juveniles Prosecuted in Adult Criminal Court tables consist of criminal and traffic cases in county court and criminal cases in district court that reached the point of sentencing in 2018. Cases with multiple charges are counted once per case and reported as the most severe offense. Cases for juveniles ages 13 and below must be filed and stay in juvenile court; however, judges have the authority to allow these cases in criminal court. Therefore, only juveniles ages 14 through 17 at the time of the offense appear in adult criminal court data, with rare exceptions.

| Juveniles Prosecuted in Adult Criminal Court by Case Type District | | | | | | | | | | | |
|--|----------|----------------|---------------|----------------|---|----------------|---|----------------|---|--|--|
| | | All Cases | | Traffic | | Misdemeanor | | Felony | | | |
| Demographic | Cohort | Total Cases | % of Total | Total Cases | % of Total for Case Type Group | Total Cases | % of Total for Case Type Group | Total Cases | % of Total for Case Type Group | | |
| Age Group | 14-15 | 1 | 17% | 0 | | 0 | | 1 | 33% | | |
| | 16 | 1 | 17% | 0 | | 1 | 100% | 0 | | | |
| | 17 | 4 | 67% | 2 | 100% | 0 | | 2 | 67% | | |
| Gender | Female | 1 | 17% | 1 | 50% | 0 | | 0 | | | |
| | Male | 5 | 83% | 1 | 50% | 1 | 100% | 3 | 100% | | |
| Race/Ethnicity | Hispanic | 1 | 17% | 1 | 50% | 0 | | 0 | | | |
| | White | 5 | 83% | 1 | 50% | 1 | 100% | 3 | 100% | | |
| District Total | | 6 | 100% | 2 | 33% | 1 | 17% | 3 | 50% | | |

| Juveniles Prosecuted in Adult Criminal Court by Case Type, County and Age Group | | | | | | | | | |
|---|--------------|--------------|---------|-------------|--------|--|--|--|--|
| County | Age Group | All Cases | Traffic | Misdemeanor | Felony | | | | |
| | | # | # | # | # | | | | |
| | 14-15 | 1 | 0 | 0 | 1 | | | | |
| Sarpy | 16 | 1 | 0 | 1 | 0 | | | | |
| | 17 | 4 | 4 2 0 | | 2 | | | | |
| District Total | | 6 | 2 | 1 | 3 | | | | |

| Juveniles Prosecuted in Adult Criminal Court by Case Type, County and Gender | | | | | | | | | |
|--|--------|--------------|---------|-------------|--------|--|--|--|--|
| County | Gender | All Cases | Traffic | Misdemeanor | Felony | | | | |
| | | # | # | # | # | | | | |
| Sarny | Female | 1 | 1 | 0 | 0 | | | | |
| Sarpy Male | | 5 | 1 | 1 | 3 | | | | |
| District Total 6 2 1 3 | | | | | | | | | |

| Juveniles Prosecuted in Adult Criminal Court by Case Type, County and Race/Ethnicity | | | | | | | | | |
|--|----------|-------|---|---|---|--|--|--|--|
| County Race All Cases Traffic Misdemeanor Felony | | | | | | | | | |
| | | # | # | # | # | | | | |
| Sarny | Hispanic | 1 | 1 | 0 | 0 | | | | |
| Sarpy | White | 5 1 1 | | 1 | 3 | | | | |
| District | Total | 6 | 2 | 1 | 3 | | | | |

Part (b) Juveniles Prosecuted in Adult Criminal Court - Sentence

Nebraska Revised Statute 24-1007 (b) Juveniles prosecuted in adult criminal court for felonies, misdemeanors, and traffic offenses. The information shall include juveniles sentenced to terms in adult jails and prisons and juveniles placed on adult probation.

Juveniles Prosecuted in Adult Criminal Court tables include criminal and traffic cases in county court and criminal cases in district court that reached the point of sentencing in 2018. All sentencing types are included where multiple sentencing types occur within a case (ex. probation/jail). Age is calculated from the age at offense, not the age at sentencing.

| Juveniles Prosecuted in Adult Criminal Court by Sentencing District | | | | | | | | | | | |
|--|----------|-----------------------|---------------|-----------------------|----------------|-----------------------|----------------|-----------------------|----------------|--|--|
| | | Total Cases | | Probation | | Jail | | Prison | | | |
| Demographic | Cohort | Number of Cases | % of Total | Number of Cases | % of Cohort | Number of Cases | % of Cohort | Number of Cases | % of Cohort | | |
| | 14-15 | 1 | 17% | 0 | 0% | 1 | 100% | 0 | 0% | | |
| Age Group | 16 | 1 | 17% | 0 | 0% | 1 | 100% | 0 | 0% | | |
| | 17 | 4 | 67% | 1 | 25% | 3 | 75% | 0 | 0% | | |
| Gender | Female | 1 | 17% | 0 | 0% | 1 | 100% | 0 | 0% | | |
| Gender | Male | 5 | 83% | 1 | 20% | 4 | 80% | 0 | 0% | | |
| Doog/Ethnisity | Hispanic | 1 | 17% | 0 | 0% | 1 | 100% | 0 | 0% | | |
| Race/Ethnicity | White | 5 | 83% | 1 | 20% | 4 | 80% | 0 | 0% | | |
| Total Cas | ses | 6 | 100% | 1 | 17% | 5 | 83% | 0 | 0% | | |

Juveniles Prosecuted in Adult Criminal Court by Sentence, County and Age Group Total Jail Prison Cases Probation Age County Number Number Number Group Number of of of of Cases Cases Cases Cases 14-15 1 0 1 Sarpy 16 1 0 1 0 17 4 1 3 0

1

6

District Total

5

0

| Juven | Juveniles Prosecuted in Adult Criminal Court by Sentence, County and Gender | | | | | | | | | | |
|----------------------|---|-----------------------|-----------------|-----------------------|-----------------------|--|--|--|--|--|--|
| | | Total Cases | Probation | Jail | Prison | | | | | | |
| County | Gender | Number of Cases | Number of Cases | Number of Cases | Number of Cases | | | | | | |
| Corpy | Female | 1 | 0 | 1 | 0 | | | | | | |
| Sarpy | Male | 5 | 1 | 4 | 0 | | | | | | |
| District Total 6 1 5 | | | | | | | | | | | |

| Juven | Juveniles Prosecuted in Adult Criminal Court by Sentence, County and Race/Ethnicity | | | | | | | | | |
|----------|---|-----------------------|-----------------|-----------------------|-----------------------|--|--|--|--|--|
| | | Total Cases | Probation | Jail | Prison | | | | | |
| County | Race | Number of Cases | Number of Cases | Number of Cases | Number of Cases | | | | | |
| Corny | Hispanic | 1 | 0 | 1 | 0 | | | | | |
| Sarpy | White | 1 | 4 | 0 | | | | | | |
| District | Total | 6 | 1 | 5 | 0 | | | | | |

Part (c) Motions to Transfer Cases and Cases Transferred

Nebraska Revised Statute 24-1007 (c) The number of motions to transfer and the number of cases transferred to adult court from juvenile court and from adult criminal court to juvenile court.

The data for Motions to Transfer Cases and Cases Transferred consists of county court and district court adult criminal cases and county court and separate juvenile court juvenile cases within the same county. Motions to transfer cases and cases transferred that were entered in 2018 were included in the file. Cases may have been filed previously and transferred in 2018. There can be multiple motions to transfer a case and all are reported; transfers occur once per case.

| | Motions to Transfer Courts and Transfers District | | | | | | | | | | |
|----------------|---|---|---------------|------------------------------|-------------------------------|---|---------------|---------------------------|---------------|--|--|
| | | Juven | t to Adult Co | ourt | Adult Court to Juvenile Court | | | | | | |
| Demographic | Cohort | Motion to Transfer Juv to Adult | % of Total | Transfers Juv to Adult | % of Total | Motion to Transfer Adult to Juv | % of Total | Transfers Adult to Juv | % of Total | | |
| | 14-15 | 2 | 100% | 0 | | 1 | 50% | 1 | 17% | | |
| Age Group | 16 | 0 | | 0 | | 0 | | 2 | 33% | | |
| | 17 | 0 | | 0 | | 1 | 50% | 3 | 50% | | |
| Condor | Female | 0 | | 0 | | 0 | | 2 | 33% | | |
| Gender | Male | 2 | 100% | 0 | | 2 | 100% | 4 | 67% | | |
| | Black | 2 | 100% | 0 | | 0 | | 0 | | | |
| Race/Ethnicity | White | 0 | | 0 | | 2 | 100% | 5 | 83% | | |
| | Other | 0 | | 0 | | 0 | | 1 | 17% | | |
| District Total | | 2 | | 0 | | 2 | | 6 | | | |

|] | Motions to Transfer Courts and Transfers, County and Age Group | | | | | | | | | | | |
|----------|---|--------------------------|-------------------------|----------------------------------|---------------------|--|--|--|--|--|--|--|
| | | | le Court to It Court | Adult Court to Juvenile Court | | | | | | | | |
| County | Age Group | Motion to Transfer | Cases Transfered | Motion to Transfer | Cases Transfered | | | | | | | |
| Cass | 14-15 | 2 | 0 | 0 | 0 | | | | | | | |
| | 14-15 | 0 | 0 | 1 | 1 | | | | | | | |
| Sarpy | 16 | 0 | 0 | 0 | 2 | | | | | | | |
| | 17 | 0 0 | | 1 | 3 | | | | | | | |
| District | Total | 2 | 0 | 2 | 6 | | | | | | | |

| | Motions to Transfer Courts and Transfers, County and Gender | | | | | | | | | | | |
|----------|--|---|---|----------------------------------|---------------------|--|--|--|--|--|--|--|
| | | | le Court to It Court | Adult Court to Juvenile Court | | | | | | | | |
| County | County Gender | | Motion to Transfer Cases Transfered | | Cases Transfered | | | | | | | |
| Cass | Male | 2 | 0 | 0 | 0 | | | | | | | |
| Carny | Female | 0 | 0 | 0 | 2 | | | | | | | |
| Sarpy | Male | 0 | 0 | 2 | 4 | | | | | | | |
| District | Total | 2 | 0 | 2 | 6 | | | | | | | |

| | Motions to Transfer Courts and Transfers, County and Race/Ethnicity | | | | | | | | | | | |
|----------|--|---|-------------------------|----------------------------------|---------------------|--|--|--|--|--|--|--|
| | | | le Court to It Court | Adult Court to Juvenile Court | | | | | | | | |
| County | County Race/ Ethnicity | | Cases Transfered | Motion to Transfer | Cases Transfered | | | | | | | |
| Cass | Black | 2 | 0 | 0 | 0 | | | | | | | |
| Sarny | White | 0 | 0 | 2 | 5 | | | | | | | |
| Sarpy | Other | 0 | 0 | 0 | 1 | | | | | | | |
| District | District Total | | 0 | 2 | 6 | | | | | | | |

Part (d) Juvenile Probation Activity

Nebraska Revised Statute 24-1007 (d) Juveniles placed on juvenile probation, the number of juveniles on probation in out-of-home care, the number of juveniles completing probation, the number of motions to revoke probation and probation revocations, and the average length of time on probation.

The Juvenile Probation Activity data is provided from the case management system, Nebraska Probation Application for Community Safety (NPACS). The table reports the number and percent of youth with various activity in 2018. Youth are counted once in each category, regardless of the number of out-of-home placements, motions to revoke, or cases they may have in the court system. Age groups are calculated specific to the activity as footnoted.

| | Juvenile Probation Activity District | | | | | | | | | | | |
|----------------|---|---------------|---------------|--------------------------|---------------|---------------|---------------|-------------------------|---------------|--|--|--|
| Demographic | Cohort | Place Prob | | Out-of-home Placement | | Motic Rev | | Satisfactory Release | | | | |
| | Cohort | # of Youth | % of Total | # of Youth | % of Total | # of Youth | % of Total | # of Youth | % of Total | | | |
| | 11-13 | 13 | 3% | 13 | 6% | 0 | 0% | 6 | 2% | | | |
| | 14-15 | 111 | 27% | 60 | 27% | 16 | 15% | 93 | 25% | | | |
| Age Group | 16 | 101 | 25% | 60 | 27% | 28 | 27% | 103 | 28% | | | |
| | 17 | 143 | 35% | 64 | 29% | 33 | 31% | 134 | 37% | | | |
| | 18 | 38 | 9% | 24 | 11% | 28 | 27% | 30 | 8% | | | |
| Gender | Female | 119 | 29% | 70 | 32% | 35 | 33% | 98 | 27% | | | |
| Gender | Male | 287 | 71% | 151 | 68% | 70 | 67% | 268 | 73% | | | |
| Race | Hispanic | 59 | 15% | 34 | 15% | 21 | 20% | 37 | 10% | | | |
| Race | Not Hispanic | 347 | 85% | 187 | 85% | 84 | 80% | 329 | 90% | | | |
| E45:-: | Hispanic | 59 | 15% | 34 | 15% | 21 | 20% | 37 | 10% | | | |
| Ethnicity | Not Hispanic | 347 | 85% | 187 | 85% | 84 | 80% | 329 | 90% | | | |
| District Total | District Total | | 100% | 221 | 100% | 105 | 100% | 366 | 100% | | | |

^{1.} Age at which the probation term began. 2. Age at the first admission to out-of-home placement. 3. Age as of the file date for motion to revoke. 4. Age as of the disposition date for motion to revoke. 5. Age as of the disposition date for discharge from probation.

Part (d) Juvenile Probation - Youth Risk Level and Length of Probation

Nebraska Revised Statute 24-1007 (d) Juveniles placed on juvenile probation, the number of juveniles on probation in out-of-home care, the number of juveniles completing probation, the number of motions to revoke probation and probation revocations, and the average length of time on probation.

Youth Level of Service/Case Management Inventory (YLS/CMI) is an assessment tool used to determine the level of risk and appropriate placement for youth on probation. The following table shows the classification results of youth upon entry and exit from probation. Youth that are determined to be low or moderate low risk go through Juvenile Community-Based Resource (JCBR/Low/Moderate Low), those determined to be high or moderate high risk go through Juvenile Community-Based Intervention (JCBI/High/Moderate HighRisk)

| | Youth Risk Levels and Length of Probation | | | | | | | | | | | |
|------------------|---|----------------------------------|---------------|--------------------|--------------|------------------------------------|--------------------|----------------------------|--------|--|--|--|
| | | In | itial Risl | < Level | | Final Risk | Level | Avg Length of Probation | | | | |
| Demo- graphic | Cohort | JCBR/ Low/ Moderate Low | JCBI/ High | No Assessment** | JCBR/ Low | JCBI/ High/ Moderate High | No Assessment** | Total Youth | Months | | | |
| | 11-13 | 5 | 2 | 0 | 1 | 1 | 0 | 2 | 4.5 | | | |
| | 14-15 | 35 | 22 | 0 | 10 | 9 | 0 | 19 | 8.1 | | | |
| Age Group | 16 | 30 | 20 | 3 | 22 | 16 | 0 | 38 | 9.6 | | | |
| | 17 | 36 | 33 | 5 | 47 | 22 | 3 | 72 | 6.7 | | | |
| | 18 | 9 | 10 | 0 | 46 | 39 | 2 | 87 | 12.4 | | | |
| Gender | Female | 36 | 24 | 2 | 40 | 20 | 0 | 60 | 9.9 | | | |
| Gender | Male | 79 | 63 | 6 | 86 | 67 | 5 | 158 | 9.6 | | | |
| | Am. Indian | 1 | 3 | 0 | 1 | 4 | 0 | 5 | 12.8 | | | |
| | Asian/P.I. | 1 | 0 | 0 | 1 | 0 | 0 | 1 | 4.0 | | | |
| Race | Black | 6 | 7 | 0 | 4 | 3 | 0 | 7 | 9.3 | | | |
| | White | 86 | 62 | 6 | 108 | 64 | 4 | 176 | 9.9 | | | |
| | Other | 21 | 15 | 2 | 12 | 16 | 1 | 29 | 8.2 | | | |
| Ethnicity | Hispanic | 20 | 11 | 1 | 10 | 17 | 0 | 27 | 10.1 | | | |
| Ellillolty | Not Hispanic | 95 | 76 | 7 | 116 | 70 | 5 | 191 | 9.6 | | | |
| District Tot | al | 115 | 87 | 8 | 126 | 87 | 5 | 218 | 9.7 | | | |

^{*} The Juvenile Court's jurisdicition terminates at the age of majority. The age group for 18 year olds average length of probation includes 18 and 19 year olds.

The Juvenile Court's jurisdiction terminates at the age of majority. The age group for 18 year olds average length of probation includes 18 and 19 year olds.

^{**} No YLS/CMI assessment completed prior to termination of probation due to a brief probation term or successful completion of pre-dispositional services.1 Age at which probation term began.2 Age as of the disposition date for discharge from probation 3 Age as of the disposition date for discharge from probation

^{**} No YLS/CMI assessment completed prior to termination of probation due to a brief probation term or successful completion of pre-dispositional services. 1 Age at which probation term began. 2 Age as of the disposition date for discharge from probation. 3 Age as of the disposition date for discharge from probation.

Part (e) Juveniles Access to Counsel

Nebraska Revised Statute 24-1007 (e) juveniles with and without access to counsel in juvenile and adult court, both appointed and retained.

The Juveniles Access to Counsel table displays the percent of juveniles represented by an attorney in criminal cases from county court and district court and juvenile cases from county court and separate juvenile court. Data includes new cases filed and cases transferred from one county to another during calendar year 2018. Cases filed in 2018 may not have reached the sentencing/adjudication stage of proceedings.

| | Juvenile Access to Counsel District | | | | | | | | | | | |
|----------------|--|-------------------------------------|-------------------------|-------------------|-------------------|-------------------------------------|-------------------------|-------------------|-------------------|--|--|--|
| | | | Criminal C | ourt Cases | ; | | Juvenile C | ourt Cases | ; | | | |
| Demographic | Cohort | Total Criminal Court Cases | # Without Counsel | # With Counsel | % With Counsel | Total Juvenile Court Cases | # Without Counsel | # With Counsel | % With Counsel | | | |
| | 10 & under | | | | | 4 | 3 | 1 | 25% | | | |
| | 11-13 | 5 | 1 | 4 | 80% | 48 | 0 | 48 | 100% | | | |
| Age Group | 14-15 | 3 | 2 | 1 | 33% | 203 | 9 | 194 | 96% | | | |
| | 16 | 42 | 33 | 9 | 21% | 146 | 6 | 140 | 96% | | | |
| | 17 | 69 | 52 | 17 | 25% | 176 | 5 | 171 | 97% | | | |
| | Female | 34 | 27 | 7 | 21% | 182 | 9 | 173 | 95% | | | |
| Gender | Male | 85 | 61 | 24 | 28% | 387 | 14 | 373 | 96% | | | |
| | Unknown | | | | | 8 | 0 | 8 | 100% | | | |
| | Am. Indian | | | | | 7 | 0 | 7 | 100% | | | |
| | Asian/P.I. | 1 | 1 | 0 | 0% | 4 | 0 | 4 | 100% | | | |
| | Black | 14 | 10 | 4 | 29% | 76 | 0 | 76 | 100% | | | |
| Race/Ethnicity | Hispanic | 5 | 4 | 1 | 20% | 5 | 1 | 4 | 80% | | | |
| | White | 95 | 71 | 24 | 25% | 289 | 9 | 280 | 97% | | | |
| | Other | 2 | 1 | 1 | 50% | 49 | 0 | 49 | 100% | | | |
| | Unknown | 2 | 1 | 1 | 50% | 147 | 13 | 134 | 91% | | | |
| District Total | | 119 | 88 | 31 | 26% | 577 | 23 | 554 | 96% | | | |

| | Juvenile Access to Counsel by County and Age Group | | | | | | | | | | | | |
|----------|---|-------------------------------------|-------------------------|-------------------|-------------------|-------------------------------------|-------------------------|-------------------|-------------------|--|--|--|--|
| | | | Criminal C | ourt Cases | ; | | Juvenile C | ourt Cases | i | | | | |
| County | Age Group | Total Criminal Court Cases | # Without Counsel | # With Counsel | % With Counsel | Total Juvenile Court Cases | # Without Counsel | # With Counsel | % With Counsel | | | | |
| | 10 & under | | | | | 3 | 3 | 0 | 0% | | | | |
| | 11-13 | | | | | 8 | 0 | 8 | 100% | | | | |
| Cass | 14-15 | | | | | 32 | 6 | 26 | 81% | | | | |
| | 16 | | | | | 19 | 4 | 15 | 79% | | | | |
| | 17 | 3 | 3 | 0 | 0% | 28 | 4 | 24 | 86% | | | | |
| | 11-13 | | | | | 4 | 0 | 4 | 100% | | | | |
| Otoe | 14-15 | 1 | 1 | 0 | 0% | 15 | 3 | 12 | 80% | | | | |
| Otoe | 16 | | | | | 13 | 2 | 11 | 85% | | | | |
| | 17 | 2 | 2 | 0 | 0% | 10 | 1 | 9 | 90% | | | | |
| | 10 & under | | | | | 1 | 0 | 1 | 100% | | | | |
| | 11-13 | 5 | 1 | 4 | 80% | 36 | 0 | 36 | 100% | | | | |
| Sarpy | 14-15 | 2 | 1 | 1 | 50% | 156 | 0 | 156 | 100% | | | | |
| | 16 | 42 | 33 | 9 | 21% | 114 | 0 | 114 | 100% | | | | |
| | 17 | 64 | 47 | 17 | 27% | 138 | 0 | 138 | 100% | | | | |
| District | Total | 119 | 88 | 31 | 26% | 577 | 23 | 554 | 96% | | | | |

| | Juvenile Access to Counsel by County and Gender | | | | | | | | | | | | |
|----------|--|-------------------------------------|-------------------------|-------------------|-------------------|-------------------------------------|-------------------------|-------------------|-------------------|--|--|--|--|
| | | | Criminal C | ourt Cases | ; | | Juvenile C | ourt Cases | | | | | |
| County | Gender | Total Criminal Court Cases | # Without Counsel | # With Counsel | % With Counsel | Total Juvenile Court Cases | # Without Counsel | # With Counsel | % With Counsel | | | | |
| Cana | Female | | | | | 26 | 5 | 21 | 81% | | | | |
| Cass | Male | 3 | 3 | 0 | 0% | 64 | 12 | 52 | 81% | | | | |
| Otoe | Female | 1 | 1 | 0 | 0% | 19 | 4 | 15 | 79% | | | | |
| Otoe | Male | 2 | 2 | 0 | 0% | 23 | 2 | 21 | 91% | | | | |
| | Female | 33 | 26 | 7 | 21% | 137 | 0 | 137 | 100% | | | | |
| Sarpy | Male | 80 | 56 | 24 | 30% | 300 | 0 | 300 | 100% | | | | |
| | Unknown | | | | | 8 | 0 | 8 | 100% | | | | |
| District | Total | 119 | 88 | 31 | 26% | 577 | 23 | 554 | 96% | | | | |

| | Juvenile Access to Counsel by County and Race/Ethnicity | | | | | | | | | | | | | |
|----------|--|-------------------------------------|-------------------------|-------------------|-------------------|-------------------------------------|-------------------------|-------------------|-------------------|--|--|--|--|--|
| | | | Criminal C | ourt Cases | 3 | | Juvenile C | ourt Cases | ; | | | | | |
| County | Race/ Ethnicity | Total Criminal Court Cases | # Without Counsel | # With Counsel | % With Counsel | Total Juvenile Court Cases | # Without Counsel | # With Counsel | % With Counsel | | | | | |
| | Asian/P.I. | | | | | 1 | 0 | 1 | 100% | | | | | |
| Cass | Black | 1 | 1 | 0 | 0% | 5 | 0 | 5 | 100% | | | | | |
| Cass | White | 2 | 2 | 0 | 0% | 43 | 8 | 35 | 81% | | | | | |
| | Unknown | | | | | 41 | 9 | 32 | 78% | | | | | |
| | Black | 1 | 1 | 0 | 0% | | | | | | | | | |
| Otoe | Hispanic | | | | | 1 | 1 | 0 | 0% | | | | | |
| Otoe | White | 2 | 2 | 0 | 0% | 6 | 1 | 5 | 83% | | | | | |
| | Unknown | | | | | 35 | 4 | 31 | 89% | | | | | |
| | Am. Indian | | | | | 7 | 0 | 7 | 100% | | | | | |
| | Asian/P.I. | 1 | 1 | 0 | 0% | 3 | 0 | 3 | 100% | | | | | |
| | Black | 12 | 8 | 4 | 33% | 71 | 0 | 71 | 100% | | | | | |
| Sarpy | Hispanic | 5 | 4 | 1 | 20% | 4 | 0 | 4 | 100% | | | | | |
| | White | 91 | 67 | 24 | 26% | 240 | 0 | 240 | 100% | | | | | |
| | Other | 2 | 1 | 1 | 50% | 49 | 0 | 49 | 100% | | | | | |
| | Unknown | 2 | 1 | 1 | 50% | 71 | 0 | 71 | 100% | | | | | |
| District | Total | 119 | 88 | 31 | 26% | 577 | 23 | 554 | 96% | | | | | |

Part (a) Juvenile Petitions and Adjudications

Nebraska Revised Statute 24-1007 (a) Juveniles prosecuted in juvenile court under subdivision (1), (2), (3)(b), or (4) of section 43-247, including the total number of filings and adjudications.

The Juvenile Petitions and Adjudications tables report the number of new juvenile cases and corresponding percent of adjudications by case type and demographic group for cases filed in 2018. The data consists of both county court and separate juvenile court cases. Only the most serious offense is counted for cases with multiple charges, pleas or findings. Cases are counted in the Admit column if at least one charge was admitted to in court. Supplemental petitions are not included in this data set. Cases filed in November or December of 2018 may not have reached the adjudication stage of proceedings. Juvenile cases where the age is unknown, if any, are included in the report.

| | Juvenile Petitions and Adjudication by Case Type District | | | | | | | | | | | | |
|------------|--|-------|----------|------------|-------|---------|------------|-------|--------|------------|--|--|--|
| Demo- | | Sta | tus Offe | nse | Mis | sdemear | nor | | Felony | | | | |
| graphic | Cohort | Cases | Admit | % Admit | Cases | Admit | % Admit | Cases | Admit | % Admit | | | |
| | 11-13 | 19 | 8 | 42% | 27 | 15 | 56% | 9 | 2 | 22% | | | |
| Age | 14-15 | 34 | 10 | 29% | 70 | 39 | 56% | 15 | 7 | 47% | | | |
| Group | 16 | 12 | 5 | 42% | 56 | 20 | 36% | 10 | 5 | 50% | | | |
| | 17 | 1 | 0 | 0% | 52 | 27 | 52% | 12 | 5 | 42% | | | |
| | Female | 26 | 10 | 38% | 74 | 35 | 47% | 7 | 3 | 43% | | | |
| Gender | Male | 40 | 13 | 32% | 131 | 66 | 50% | 38 | 15 | 39% | | | |
| | Unknown | 0 | 0 | 0% | 0 | 0 | 0% | 1 | 1 | 100% | | | |
| | Am. Indian | 3 | 1 | 33% | 6 | 0 | 0% | 0 | 0 | 0% | | | |
| | Asian/P.I. | 1 | 0 | 0% | 1 | 1 | 100% | 1 | 1 | 100% | | | |
| Race/ | Black | 10 | 4 | 40% | 57 | 24 | 42% | 14 | 4 | 29% | | | |
| Ethnicity | Hispanic | 9 | 1 | 11% | 22 | 11 | 50% | 6 | 3 | 50% | | | |
| | White | 35 | 14 | 40% | 110 | 62 | 56% | 22 | 10 | 45% | | | |
| | Unknown | 8 | 3 | 38% | 9 | 3 | 33% | 3 | 1 | 33% | | | |
| District T | otal | 66 | 23 | 35% | 205 | 101 | 49% | 46 | 19 | 41% | | | |

Part (b) Juveniles Prosecuted in Adult Criminal Court - Case Type

Nebraska Revised Statute 24-1007 (b) Juveniles prosecuted in adult criminal court for felonies, misdemeanors, and traffic offenses. The information shall include juveniles sentenced to terms in adult jails and prisons and juveniles placed on adult probation.

Juveniles Prosecuted in Adult Criminal Court tables consist of criminal and traffic cases in county court and criminal cases in district court that reached the point of sentencing in 2018. Cases with multiple charges are counted once per case and reported as the most severe offense. Cases for juveniles ages 13 and below must be filed and stay in juvenile court; however, judges have the authority to allow these cases in criminal court. Therefore, only juveniles ages 14 through 17 at the time of the offense appear in adult criminal court data, with rare exceptions.

| Juveniles Prosecuted in Adult Criminal Court by Case Type District | | | | | | | | | | | | |
|--|---------|----------------|---------------|----------------|---|----------------|---|--|--|--|--|--|
| | | All C | ases | Misder | neanor | Fel | ony | | | | | |
| Demographic | Cohort | Total Cases | % of Total | Total Cases | % of Total for Case Type Group | Total Cases | % of Total for Case Type Group | | | | | |
| Age Group | 14-15 | 2 | 18% | 0 | | 2 | 25% | | | | | |
| | 16 | 2 | 18% | 0 | | 2 | 25% | | | | | |
| | 17 | 7 | 64% | 3 | 100% | 4 | 50% | | | | | |
| Gender | Female | 2 | 20% | 1 | 50% | 1 | 12% | | | | | |
| | Male | 8 | 80% | 1 | 50% | 7 | 88% | | | | | |
| | Unknown | 1 | | 1 | | 0 | | | | | | |
| Race/Ethnicity | Black | 3 | 30% | 0 | | 3 | 38% | | | | | |
| | White | 7 | 70% | 2 | 100% | 5 | 62% | | | | | |
| | Unknown | 1 | | 1 | | 0 | | | | | | |
| District Total | | 11 | 100% | 3 | 27% | 8 | 73% | | | | | |

Part (b) Juveniles Prosecuted in Adult Criminal Court - Sentence

Nebraska Revised Statute 24-1007 (b) Juveniles prosecuted in adult criminal court for felonies, misdemeanors, and traffic offenses. The information shall include juveniles sentenced to terms in adult jails and prisons and juveniles placed on adult probation.

Juveniles Prosecuted in Adult Criminal Court tables include criminal and traffic cases in county court and criminal cases in district court that reached the point of sentencing in 2018. All sentencing types are included where multiple sentencing types occur within a case (ex. probation/jail). Age is calculated from the age at offense, not the age at sentencing.

| | Juvenile | es Prosec | uted in | Adult Cr Distric | | ourt by S | entencir | ıg | |
|----------------|----------|-----------------------|---------------|-----------------------|----------------|-----------------------|----------------|-----------------------|----------------|
| | | Total C | ases | Proba | ition | Ja | ail | Pris | son |
| Demographic | Cohort | Number of Cases | % of Total | Number of Cases | % of Cohort | Number of Cases | % of Cohort | Number of Cases | % of Cohort |
| | 14-15 | 2 | 18% | 1 | 50% | 1 | 50% | 1 | 50% |
| Age Group | 16 | 2 | 18% | 0 | 0% | 1 | 50% | 1 | 50% |
| | 17 | 7 | 64% | 2 | 29% | 5 | 71% | 0 | 0% |
| | Female | 2 | 20% | 0 | 0% | 2 | 100% | 0 | 0% |
| Gender | Male | 8 | 80% | 2 | 25% | 5 | 62% | 2 | 25% |
| | Unknown | 1 | | 1 | | 0 | | 0 | |
| | Black | 3 | 30% | 0 | 0% | 2 | 67% | 1 | 33% |
| Race/Ethnicity | White | 7 | 70% | 2 | 29% | 5 | 71% | 1 | 14% |
| | Unknown | 1 | | 1 | | 0 | | 0 | |
| Total Ca | ses | 11 | 100% | 3 | 27% | 7 | 64% | 2 | 18% |

Part (c) Motions to Transfer Cases and Cases Transferred

Nebraska Revised Statute 24-1007 (c) The number of motions to transfer and the number of cases transferred to adult court from juvenile court and from adult criminal court to juvenile court.

The data for Motions to Transfer Cases and Cases Transferred consists of county court and district court adult criminal cases and county court and separate juvenile court juvenile cases within the same county. Motions to transfer cases and cases transferred that were entered in 2018 were included in the file. Cases may have been filed previously and transferred in 2018. There can be multiple motions to transfer a case and all are reported; transfers occur once per case.

| | I | Motions t | o Trai | nsfer Cour District | rts and | l Transfe | rs | | |
|----------------|------------|---|---------------|------------------------------|---------------|---|---------------|---------------------------|---------------|
| | | Juven | ile Coui | rt to Adult C | ourt | Adul | t Court | to Juvenile Cou | rt |
| Demographic | Cohort | Motion to Transfer Juv to Adult | % of Total | Transfers Juv to Adult | % of Total | Motion to Transfer Adult to Juv | % of Total | Transfers Adult to Juv | % of Total |
| | 14-15 | 1 | 25% | 0 | | 2 | 11% | 0 | |
| Age Group | 16 | 0 | | 0 | | 7 | 37% | 1 | 10% |
| | 17 | 3 | 75% | 0 | | 10 | 53% | 9 | 90% |
| Gender | Female | 1 | 25% | 0 | | 2 | 11% | 4 | 40% |
| Gender | Male | 3 | 75% | 0 | | 17 | 89% | 6 | 60% |
| | Am. Indian | 0 | | 0 | | 2 | 11% | 0 | |
| | Black | 2 | 50% | 0 | | 14 | 74% | 1 | 11% |
| Race/Ethnicity | Hispanic | 0 | | 0 | | 1 | 5% | 0 | |
| | White | 2 | 50% | 0 | | 2 | 11% | 8 | 89% |
| | Unknown | 0 | | 0 | | 0 | | 1 | |
| District Total | | 4 | | 0 | | 19 | | 10 | |

Part (d) Juvenile Probation Activity

Nebraska Revised Statute 24-1007 (d) Juveniles placed on juvenile probation, the number of juveniles on probation in out-of-home care, the number of juveniles completing probation, the number of motions to revoke probation and probation revocations, and the average length of time on probation.

The Juvenile Probation Activity data is provided from the case management system, Nebraska Probation Application for Community Safety (NPACS). The table reports the number and percent of youth with various activity in 2018. Youth are counted once in each category, regardless of the number of out-of-home placements, motions to revoke, or cases they may have in the court system. Age groups are calculated specific to the activity as footnoted.

| | | Juveni | | oation . trict | Activit | у | | | |
|----------------|--------------|---------------|---------------|--------------------------|---------------|---------------|---------------|-----------------|---------------|
| Domographic | Cobort | Place Prob | | Out-of-home Placement | | Motic Rev | | Satisfa Rele | • |
| Demographic | Cohort | # of Youth | % of Total | # of Youth | % of Total | # of Youth | % of Total | # of Youth | % of Total |
| | 11-13 | 46 | 8% | 18 | 3% | 4 | 1% | 68 | 10% |
| | 14-15 | 160 | 28% | 162 | 28% | 70 | 20% | 260 | 38% |
| Age Group | 16 | 142 | 25% | 148 | 25% | 88 | 25% | 144 | 21% |
| | 17 | 150 | 27% | 160 | 27% | 122 | 35% | 166 | 24% |
| | 18 | 64 | 11% | 98 | 17% | 64 | 18% | 44 | 6% |
| Gender | Female | 188 | 33% | 190 | 32% | 130 | 37% | 270 | 40% |
| Gender | Male | 374 | 67% | 396 | 68% | 218 | 63% | 412 | 60% |
| Race | Hispanic | 90 | 16% | 118 | 20% | 72 | 21% | 134 | 20% |
| Race | Not Hispanic | 472 | 84% | 468 | 80% | 276 | 79% | 548 | 80% |
| Ethnicity | Hispanic | 90 | 16% | 118 | 20% | 72 | 21% | 134 | 20% |
| Ethnicity | Not Hispanic | 472 | 84% | 468 | 80% | 276 | 79% | 548 | 80% |
| District Total | | 562 | 100% | 586 | 100% | 348 | 100% | 682 | 100% |

^{1.} Age at which the probation term began. 2. Age at the first admission to out-of-home placement. 3. Age as of the file date for motion to revoke. 4. Age as of the disposition date for motion to revoke. 5. Age as of the disposition date for discharge from probation.

Part (d) Juvenile Probation - Youth Risk Level and Length of Probation

Nebraska Revised Statute 24-1007 (d) Juveniles placed on juvenile probation, the number of juveniles on probation in out-of-home care, the number of juveniles completing probation, the number of motions to revoke probation and probation revocations, and the average length of time on probation.

Youth Level of Service/Case Management Inventory (YLS/CMI) is an assessment tool used to determine the level of risk and appropriate placement for youth on probation. The following table shows the classification results of youth upon entry and exit from probation. Youth that are determined to be low or moderate low risk go through Juvenile Community-Based Resource (JCBR/Low/Moderate Low), those determined to be high or moderate high risk go through Juvenile Community-Based Intervention (JCBI/High/Moderate HighRisk)

| | | Youth Ris | k Leve | ls and Length | of Pro | bation | | | |
|------------------|--------------|----------------------------------|---------------|--------------------|--------------|------------------------------------|--------------------|----------------------------|--------|
| | | In | itial Risl | (Level | | Final Risk | Level | Avg Length of Probation | |
| Demo- graphic | Cohort | JCBR/ Low/ Moderate Low | JCBI/ High | No Assessment** | JCBR/ Low | JCBI/ High/ Moderate High | No Assessment** | Total Youth | Months |
| | 11-13 | 18 | 5 | 0 | 7 | 1 | 0 | 8 | 4.9 |
| | 14-15 | 51 | 29 | 0 | 38 | 6 | 1 | 45 | 10.4 |
| Age Group | 16 | 52 | 16 | 3 | 53 | 13 | 0 | 66 | 12.2 |
| | 17 | | 25 | 4 | 82 | 36 | 1 | 119 | 18.3 |
| | 18 | 20 | 11 | 1 | 107 | 99 | 1 | 207 | 21.9 |
| Gender | Female | 62 | 28 | 4 | 118 | 46 | 1 | 165 | 18.1 |
| Gender | Male | 125 | 58 | 4 | 169 | 109 | 2 | 280 | 17.7 |
| | Am. Indian | 18 | 7 | 1 | 17 | 11 | 1 | 29 | 15.4 |
| | Asian/P.I. | 4 | 0 | 0 | 3 | 6 | 0 | 9 | 23.0 |
| Race | Black | 45 | 22 | 0 | 59 | 44 | 1 | 104 | 17.7 |
| | White | 107 | 50 | 3 | 186 | 79 | 1 | 266 | 16.8 |
| | Other | 13 | 7 | 4 | 22 | 15 | 0 | 37 | 25.2 |
| Ethnicity | Hispanic | 23 | 20 | 2 | 58 | 31 | 2 | 91 | 17.4 |
| Ethnicity | Not Hispanic | 164 | 66 | 6 | 229 | 124 | 1 | 354 | 18.0 |
| District Tot | al | 187 | 86 | 8 | 287 | 155 | 3 | 445 | 17.9 |

^{*} The Juvenile Court's jurisdicition terminates at the age of majority. The age group for 18 year olds average length of probation includes 18 and 19 year olds.

The Juvenile Court's jurisdiction terminates at the age of majority. The age group for 18 year olds average length of probation includes 18 and 19 year olds.

^{**} No YLS/CMI assessment completed prior to termination of probation due to a brief probation term or successful completion of pre-dispositional services.1 Age at which probation term began.2 Age as of the disposition date for discharge from probation 3 Age as of the disposition date for discharge from probation

^{**} No YLS/CMI assessment completed prior to termination of probation due to a brief probation term or successful completion of pre-dispositional services. 1 Age at which probation term began. 2 Age as of the disposition date for discharge from probation. 3 Age as of the disposition date for discharge from probation.

Part (e) Juveniles Access to Counsel

Nebraska Revised Statute 24-1007 (e) juveniles with and without access to counsel in juvenile and adult court, both appointed and retained.

The Juveniles Access to Counsel table displays the percent of juveniles represented by an attorney in criminal cases from county court and district court and juvenile cases from county court and separate juvenile court. Data includes new cases filed and cases transferred from one county to another during calendar year 2018. Cases filed in 2018 may not have reached the sentencing/adjudication stage of proceedings.

| | | | Juvenile | e Access t District | | el | | | | | |
|----------------|------------|-------------------------------------|-------------------------|------------------------|-------------------|-------------------------------------|-------------------------|-------------------|-------------------|--|--|
| | | | Criminal C | ourt Cases | ; | | Juvenile Court Cases | | | | |
| Demographic | Cohort | Total Criminal Court Cases | # Without Counsel | # With Counsel | % With Counsel | Total Juvenile Court Cases | # Without Counsel | # With Counsel | % With Counsel | | |
| | 11-13 | | | | | 69 | 2 | 67 | 97% | | |
| Ago Croup | 14-15 | 11 | 2 | 9 | 82% | 162 | 7 | 155 | 96% | | |
| Age Group | 16 | 74 | 53 | 21 | 28% | 104 | 11 | 93 | 89% | | |
| | 17 | 153 | 93 | 60 | 39% | 94 | 11 | 83 | 88% | | |
| | Female | 59 | 41 | 18 | 31% | 151 | 10 | 141 | 93% | | |
| Gender | Male | 178 | 107 | 71 | 40% | 277 | 21 | 256 | 92% | | |
| | Unknown | 1 | 0 | 1 | 100% | 1 | 0 | 1 | 100% | | |
| | Am. Indian | 6 | 1 | 5 | 83% | 10 | 0 | 10 | 100% | | |
| | Asian/P.I. | 6 | 4 | 2 | 33% | 4 | 1 | 3 | 75% | | |
| Daga/Ethniaitu | Black | 51 | 19 | 32 | 63% | 103 | 4 | 99 | 96% | | |
| Race/Ethnicity | Hispanic | 27 | 17 | 10 | 37% | 54 | 1 | 53 | 98% | | |
| \ | White | 133 | 102 | 31 | 23% | 223 | 21 | 202 | 91% | | |
| | Unknown | 15 | 5 | 10 | 67% | 35 | 4 | 31 | 89% | | |
| District Total | | 238 | 148 | 90 | 38% | 429 | 31 | 398 | 93% | | |

Part (a) Juvenile Petitions and Adjudications

Nebraska Revised Statute 24-1007 (a) Juveniles prosecuted in juvenile court under subdivision (1), (2), (3)(b), or (4) of section 43-247, including the total number of filings and adjudications.

The Juvenile Petitions and Adjudications tables report the number of new juvenile cases and corresponding percent of adjudications by case type and demographic group for cases filed in 2018. The data consists of both county court and separate juvenile court cases. Only the most serious offense is counted for cases with multiple charges, pleas or findings. Cases are counted in the Admit column if at least one charge was admitted to in court. Supplemental petitions are not included in this data set. Cases filed in November or December of 2018 may not have reached the adjudication stage of proceedings. Juvenile cases where the age is unknown, if any, are included in the report.

| | | J | uvenil | e Petiti | | d Adju Distric | | n by Ca | ise Typ | e | | | |
|--------------------|------------|-------|------------|------------|----------------|-------------------|------------|-------------|---------|------------|--------|-------|------------|
| Dama | | Tra | ffic Offer | nse | Status Offense | | | Misdemeanor | | | Felony | | |
| Demo- graphic | Cohort | Cases | Admit | % Admit | Cases | Admit | % Admit | Cases | Admit | % Admit | Cases | Admit | % Admit |
| | 11-13 | 0 | 0 | 0% | 4 | 4 | 100% | 48 | 26 | 54% | 15 | 13 | 87% |
| Age | 14-15 | 4 | 2 | 50% | 65 | 47 | 72% | 159 | 94 | 59% | 46 | 36 | 78% |
| Group | 16 | 0 | 0 | 0% | 58 | 37 | 64% | 93 | 66 | 71% | 20 | 15 | 75% |
| | 17 | 3 | 2 | 67% | 44 | 28 | 64% | 87 | 50 | 57% | 25 | 18 | 72% |
| Condor | Female | 1 | 1 | 100% | 85 | 53 | 62% | 111 | 63 | 57% | 18 | 10 | 56% |
| Gender | Male | 6 | 3 | 50% | 86 | 63 | 73% | 276 | 173 | 63% | 88 | 72 | 82% |
| | Am. Indian | 1 | 1 | 100% | 4 | 3 | 75% | 11 | 5 | 45% | 4 | 3 | 75% |
| | Asian/P.I. | 0 | 0 | 0% | 6 | 5 | 83% | 9 | 5 | 56% | 1 | 1 | 100% |
| | Black | 2 | 1 | 50% | 42 | 35 | 83% | 182 | 101 | 55% | 53 | 39 | 74% |
| Race/ Ethnicity | Hispanic | 3 | 1 | 33% | 42 | 32 | 76% | 78 | 52 | 67% | 19 | 16 | 84% |
| | White | 1 | 1 | 100% | 46 | 38 | 83% | 105 | 72 | 69% | 29 | 23 | 79% |
| | Other | 0 | 0 | 0% | 3 | 2 | 67% | 2 | 1 | 50% | 0 | 0 | 0% |
| | Unknown | 0 | 0 | 0% | 28 | 1 | 4% | 0 | 0 | 0% | 0 | 0 | 0% |
| District T | otal | 7 | 4 | 57% | 171 | 116 | 68% | 387 | 236 | 61% | 106 | 82 | 77% |

Part (b) Juveniles Prosecuted in Adult Criminal Court - Case Type

Nebraska Revised Statute 24-1007 (b) Juveniles prosecuted in adult criminal court for felonies, misdemeanors, and traffic offenses. The information shall include juveniles sentenced to terms in adult jails and prisons and juveniles placed on adult probation.

Juveniles Prosecuted in Adult Criminal Court tables consist of criminal and traffic cases in county court and criminal cases in district court that reached the point of sentencing in 2018. Cases with multiple charges are counted once per case and reported as the most severe offense. Cases for juveniles ages 13 and below must be filed and stay in juvenile court; however, judges have the authority to allow these cases in criminal court. Therefore, only juveniles ages 14 through 17 at the time of the offense appear in adult criminal court data, with rare exceptions.

| | Juve | eniles Pr | | ed in Ao Case Ty District | рe | ninal Co | ourt | | |
|----------------|----------------|----------------|---------------|---------------------------------|---|----------------|---|----------------|---|
| | | All C | ases | Tra | ıffic | Misder | neanor | Fel | ony |
| Demographic | Cohort | Total Cases | % of Total | Total Cases | % of Total for Case Type Group | Total Cases | % of Total for Case Type Group | Total Cases | % of Total for Case Type Group |
| Age Group | 14-15 | 3 | 3% | 0 | | 1 | 2% | 2 | 7% |
| | 16 | 36 | 33% | 17 | 57% | 13 | 25% | 6 | 22% |
| | 17 | 69 | 64% | 13 | 43% | 37 | 73% | 19 | 70% |
| Gender | Female | 23 | 21% | 9 | 30% | 12 | 24% | 2 | 7% |
| | Male | 85 | 79% | 21 | 70% | 39 | 76% | 25 | 93% |
| Race/Ethnicity | Am. Indian | 2 | 2% | 0 | | 0 | | 2 | 7% |
| | Asian/ P.I. | 6 | 6% | 2 | 7% | 4 | 8% | 0 | |
| | Black | 34 | 32% | 2 | 7% | 14 | 27% | 18 | 67% |
| | Hispanic | 24 | 23% | 8 | 29% | 12 | 24% | 4 | 15% |
| | White | 40 | 38% | 16 | 57% | 21 | 41% | 3 | 11% |
| | Unknown | 2 | | 2 | | 0 | | 0 | |
| District Total | | 108 | 100% | 30 | 28% | 51 | 47% | 27 | 25% |

Part (b) Juveniles Prosecuted in Adult Criminal Court - Sentence

Nebraska Revised Statute 24-1007 (b) Juveniles prosecuted in adult criminal court for felonies, misdemeanors, and traffic offenses. The information shall include juveniles sentenced to terms in adult jails and prisons and juveniles placed on adult probation.

Juveniles Prosecuted in Adult Criminal Court tables include criminal and traffic cases in county court and criminal cases in district court that reached the point of sentencing in 2018. All sentencing types are included where multiple sentencing types occur within a case (ex. probation/jail). Age is calculated from the age at offense, not the age at sentencing.

| | Juvenile | s Prosecı | uted in | Adult Cri District | | ourt by Se | entencin | g | |
|----------------|------------|-----------------------|---------------|-----------------------|----------------|-----------------------|----------------|-----------------------|----------------|
| | | Total C | ases | Probation | | Ja | nil | Prison | |
| Demographic | Cohort | Number of Cases | % of Total | Number of Cases | % of Cohort | Number of Cases | % of Cohort | Number of Cases | % of Cohort |
| | 14-15 | 3 | 3% | 1 | 33% | 1 | 33% | 2 | 67% |
| Age Group | 16 | 36 | 33% | 33 | 92% | 1 | 3% | 3 | 8% |
| | 17 | 69 | 64% | 45 | 65% | 16 | 23% | 9 | 13% |
| Gender | Female | 23 | 21% | 19 | 83% | 3 | 13% | 1 | 4% |
| Geridei | Male | 85 | 79% | 60 | 71% | 15 | 18% | 13 | 15% |
| | Am. Indian | 2 | 2% | 2 | 100% | 0 | 0% | 0 | 0% |
| | Asian/P.I. | 6 | 6% | 6 | 100% | 0 | 0% | 0 | 0% |
| Bass/Ethnisity | Black | 34 | 32% | 11 | 32% | 12 | 35% | 12 | 35% |
| Race/Ethnicity | Hispanic | 24 | 23% | 21 | 88% | 5 | 21% | 0 | 0% |
| | White | 40 | 38% | 37 | 92% | 1 | 2% | 2 | 5% |
| | Unknown | 2 | | 2 | | 0 | | 0 | |
| Total Ca | ases | 108 | 100% | 79 | 73% | 18 | 17% | 14 | 13% |

Part (c) Motions to Transfer Cases and Cases Transferred

Nebraska Revised Statute 24-1007 (c) The number of motions to transfer and the number of cases transferred to adult court from juvenile court and from adult criminal court to juvenile court.

The data for Motions to Transfer Cases and Cases Transferred consists of county court and district court adult criminal cases and county court and separate juvenile court juvenile cases within the same county. Motions to transfer cases and cases transferred that were entered in 2018 were included in the file. Cases may have been filed previously and transferred in 2018. There can be multiple motions to transfer a case and all are reported; transfers occur once per case.

| | | Motions | to Tra | nsfer Cou District | | l Transfe | rs | | |
|----------------|------------|---|---------------|------------------------------|---------------|---|---------------|---------------------------|---------------|
| | | Juven | ile Cou | rt to Adult C | ourt | Adul | t Court | to Juvenile Cou | rt |
| Demographic | Cohort | Motion to Transfer Juv to Adult | % of Total | Transfers Juv to Adult | % of Total | Motion to Transfer Adult to Juv | % of Total | Transfers Adult to Juv | % of Total |
| | 14-15 | 0 | | 0 | | 8 | 14% | 2 | 20% |
| Age Group | 16 | 1 | 8% | 0 | | 29 | 52% | 4 | 40% |
| | 17 | 12 | 92% | 4 | 100% | 19 | 34% | 4 | 40% |
| Gender | Female | 1 | 8% | 0 | | 7 | 12% | 1 | 10% |
| Gender | Male | 12 | 92% | 4 | 100% | 49 | 88% | 9 | 90% |
| | Am. Indian | 0 | | 0 | | 2 | 4% | 1 | 10% |
| Doog/Ethnicity | Black | 8 | 62% | 2 | 50% | 30 | 54% | 5 | 50% |
| Race/Ethnicity | Hispanic | 2 | 15% | 1 | 25% | 16 | 29% | 2 | 20% |
| | White | 3 | 23% | 1 | 25% | 8 | 14% | 2 | 20% |
| District Total | | 13 | | 4 | | 56 | | 10 | |

Part (d) Juvenile Probation Activity

Nebraska Revised Statute 24-1007 (d) Juveniles placed on juvenile probation, the number of juveniles on probation in out-of-home care, the number of juveniles completing probation, the number of motions to revoke probation and probation revocations, and the average length of time on probation.

The Juvenile Probation Activity data is provided from the case management system, Nebraska Probation Application for Community Safety (NPACS). The table reports the number and percent of youth with various activity in 2018. Youth are counted once in each category, regardless of the number of out-of-home placements, motions to revoke, or cases they may have in the court system. Age groups are calculated specific to the activity as footnoted.

| | | Juveni | | oation . strict | Activit | у | | | |
|----------------|-------------------|---------------|---------------|--------------------------|---------------|----------------------|---------------|-------------------------|---------------|
| Domographio | Cohort | Place Prob | | Out-of-home Placement | | Motions to Revoke | | Satisfactory Release | |
| Demographic | Conort | # of Youth | % of Total | # of Youth | % of Total | # of Youth | % of Total | | % of Total |
| | 11-13 | 72 | 6% | 66 | 6% | 6 | 1% | 62 | 5% |
| | 14-15 | 414 | 33% | 346 | 32% | 146 | 23% | 366 | 31% |
| Ago Croup | 16 | 326 | 26% | 308 | 28% | 154 | 25% | 334 | 29% |
| Age Group | 17 | 376 | 30% | 266 | 24% | 190 | 30% | 350 | 30% |
| | 18 | 70 | 6% | 108 | 10% | 128 | 21% | 52 | 4% |
| | 19 & over | 0 | 0% | 2 | 0% | 0 | 0% | 0 | 0% |
| Gender | Female | 398 | 32% | 318 | 29% | 204 | 33% | 386 | 33% |
| Gender | Male | 860 | 68% | 778 | 71% | 420 | 67% | 778 | 67% |
| Page | Hispanic | 372 | 30% | 260 | 24% | 172 | 28% | 276 | 24% |
| Race | Race Not Hispanic | | 70% | 836 | 76% | 452 | 72% | 888 | 76% |
| Ethnicity | Hispanic | 372 | 30% | 260 | 24% | 172 | 28% | 276 | 24% |
| Ethinolty | Not Hispanic | 886 | 70% | 836 | 76% | 452 | 72% | 888 | 76% |
| District Total | | 1,258 | 100% | 1,096 | 100% | 624 | 100% | 1,164 | 100% |

^{1.} Age at which the probation term began. 2. Age at the first admission to out-of-home placement. 3. Age as of the file date for motion to revoke. 4. Age as of the disposition date for motion to revoke. 5. Age as of the disposition date for discharge from probation.

Part (d) Juvenile Probation - Youth Risk Level and Length of Probation

Nebraska Revised Statute 24-1007 (d) Juveniles placed on juvenile probation, the number of juveniles on probation in out-of-home care, the number of juveniles completing probation, the number of motions to revoke probation and probation revocations, and the average length of time on probation.

Youth Level of Service/Case Management Inventory (YLS/CMI) is an assessment tool used to determine the level of risk and appropriate placement for youth on probation. The following table shows the classification results of youth upon entry and exit from probation. Youth that are determined to be low or moderate low risk go through Juvenile Community-Based Resource (JCBR/Low/Moderate Low), those determined to be high or moderate high risk go through Juvenile Community-Based Intervention (JCBI/High/Moderate HighRisk)

| | | Youth Ris | k Leve | ls and Length | of Pro | bation | | | |
|------------------|--------------|----------------------------------|---------------|--------------------|--------------|------------------------------------|--------------------|----------------------------|--------|
| | | ln | itial Risl | (Level | | Final Risk | Level | Avg Length of Probation | |
| Demo- graphic | Cohort | JCBR/ Low/ Moderate Low | JCBI/ High | No Assessment** | JCBR/ Low | JCBI/ High/ Moderate High | No Assessment** | Total Youth | Months |
| | 11-13 | 19 | 16 | 1 | 4 | 1 | 0 | 5 | 4.0 |
| | 14-15 | 119 | 87 | 1 | 53 | 18 | 1 | 72 | 9.2 |
| Age Group | 16 | 94 | 69 | 0 | 64 | 33 | 0 | 97 | 11.9 |
| | 17 10 | | 86 | 0 | 127 | 81 | 2 | 210 | 13.1 |
| | 18 | 20 | 14 | 1 | 113 | 136 | 2 | 251 | 14.2 |
| Gender | Female | 128 | 70 | 1 | 153 | 78 | 2 | 233 | 10.8 |
| Gender | Male | 226 | 202 | 2 | 208 | 191 | 3 | 402 | 14.0 |
| | Am. Indian | 10 | 8 | 0 | 10 | 15 | 0 | 25 | 12.9 |
| | Asian/P.I. | 9 | 7 | 0 | 7 | 3 | 1 | 11 | 10.3 |
| Race | Black | 117 | 121 | 2 | 140 | 127 | 1 | 268 | 14.8 |
| | White | 134 | 97 | 0 | 119 | 81 | 2 | 202 | 12.0 |
| | Other | 84 | 39 | 1 | 85 | 43 | 1 | 129 | 10.1 |
| Ethnicity | Hispanic | 111 | 74 | 1 | 98 | 57 | 2 | 157 | 11.0 |
| Ethnicity | Not Hispanic | 243 | 198 | 2 | 263 | 212 | 3 | 478 | 13.4 |
| District Tot | al | 354 | 272 | 3 | 361 | 269 | 5 | 635 | 12.7 |

^{*} The Juvenile Court's jurisdicition terminates at the age of majority. The age group for 18 year olds average length of probation includes 18 and 19 year olds.

The Juvenile Court's jurisdiction terminates at the age of majority. The age group for 18 year olds average length of probation includes 18 and 19 year olds.

^{**} No YLS/CMI assessment completed prior to termination of probation due to a brief probation term or successful completion of pre-dispositional services.1 Age at which probation term began.2 Age as of the disposition date for discharge from probation 3 Age as of the disposition date for discharge from probation

^{**} No YLS/CMI assessment completed prior to termination of probation due to a brief probation term or successful completion of pre-dispositional services. 1 Age at which probation term began. 2 Age as of the disposition date for discharge from probation. 3 Age as of the disposition date for discharge from probation.

Part (e) Juveniles Access to Counsel

Nebraska Revised Statute 24-1007 (e) juveniles with and without access to counsel in juvenile and adult court, both appointed and retained.

The Juveniles Access to Counsel table displays the percent of juveniles represented by an attorney in criminal cases from county court and district court and juvenile cases from county court and separate juvenile court. Data includes new cases filed and cases transferred from one county to another during calendar year 2018. Cases filed in 2018 may not have reached the sentencing/adjudication stage of proceedings.

| | | | Juvenile | Access t District | o Counse | el | | | | | |
|----------------|------------|-------------------------------------|-------------------------|----------------------|-------------------|-------------------------------------|-------------------------|-------------------|-------------------|--|--|
| | | | Criminal C | ourt Cases | ; | Juvenile Court Cases | | | | | |
| Demographic | Cohort | Total Criminal Court Cases | # Without Counsel | # With Counsel | % With Counsel | Total Juvenile Court Cases | # Without Counsel | # With Counsel | % With Counsel | | |
| | 11-13 | | | | | 142 | 2 | 140 | 99% | | |
| Aca Craun | 14-15 | 18 | 1 | 17 | 94% | 548 | 22 | 526 | 96% | | |
| Age Group | 16 | 126 | 43 | 83 | 66% | 382 | 14 | 368 | 96% | | |
| | 17 | 245 | 95 | 150 | 61% | 342 | 18 | 324 | 95% | | |
| | Female | 91 | 47 | 44 | 48% | 412 | 21 | 391 | 95% | | |
| Gender | Male | 298 | 92 | 206 | 69% | 996 | 35 | 961 | 96% | | |
| | Unknown | | | | | 6 | 0 | 6 | 100% | | |
| | Am. Indian | 2 | 0 | 2 | 100% | 30 | 2 | 28 | 93% | | |
| | Asian/P.I. | 10 | 6 | 4 | 40% | 25 | 0 | 25 | 100% | | |
| | Black | 147 | 37 | 110 | 75% | 591 | 16 | 575 | 97% | | |
| Race/Ethnicity | Hispanic | 85 | 18 | 67 | 79% | 277 | 9 | 268 | 97% | | |
| | White | 138 | 72 | 66 | 48% | 398 | 16 | 382 | 96% | | |
| | Other | 3 | 2 | 1 | 33% | 17 | 0 | 17 | 100% | | |
| | Unknown | 4 | 4 | 0 | 0% | 76 | 13 | 63 | 83% | | |
| District Total | | 389 | 139 | 250 | 64% | 1,414 | 56 | 1,358 | 96% | | |

Part (a) Juvenile Petitions and Adjudications

Nebraska Revised Statute 24-1007 (a) Juveniles prosecuted in juvenile court under subdivision (1), (2), (3)(b), or (4) of section 43-247, including the total number of filings and adjudications.

The Juvenile Petitions and Adjudications tables report the number of new juvenile cases and corresponding percent of adjudications by case type and demographic group for cases filed in 2018. The data consists of both county court and separate juvenile court cases. Only the most serious offense is counted for cases with multiple charges, pleas or findings. Cases are counted in the Admit column if at least one charge was admitted to in court. Supplemental petitions are not included in this data set. Cases filed in November or December of 2018 may not have reached the adjudication stage of proceedings. Juvenile cases where the age is unknown, if any, are included in the report.

| | Juvenile Petitions and Adjudication by Case Type District | | | | | | | | | | | | |
|--------------------|--|-------|------------|------------|----------------|-------|------------|-------|--------|------------|--------|-------|------------|
| Dome | | Tra | ffic Offer | nse | Status Offense | | | Mis | demear | nor | Felony | | |
| Demo- graphic | Cohort | Cases | Admit | % Admit | Cases | Admit | % Admit | Cases | Admit | % Admit | Cases | Admit | % Admit |
| | 10 & under | 0 | 0 | 0% | 1 | 0 | 0% | 0 | 0 | 0% | 0 | 0 | 0% |
| | 11-13 | 1 | 0 | 0% | 6 | 6 | 100% | 28 | 15 | 54% | 7 | 7 | 100% |
| Age Group | 14-15 | 18 | 8 | 44% | 14 | 10 | 71% | 86 | 68 | 79% | 9 | 7 | 78% |
| Стопр | 16 | 18 | 10 | 56% | 9 | 9 | 100% | 74 | 54 | 73% | 9 | 8 | 89% |
| | 17 | 19 | 8 | 42% | 14 | 12 | 86% | 92 | 68 | 74% | 9 | 4 | 44% |
| | Female | 21 | 9 | 43% | 18 | 15 | 83% | 88 | 68 | 77% | 6 | 5 | 83% |
| Gender | Male | 34 | 16 | 47% | 22 | 20 | 91% | 186 | 134 | 72% | 28 | 21 | 75% |
| | Unknown | 1 | 1 | 100% | 4 | 2 | 50% | 6 | 3 | 50% | 0 | 0 | 0% |
| | Asian/P.I. | 0 | 0 | 0% | 0 | 0 | 0% | 0 | 0 | 0% | 1 | 1 | 100% |
| | Black | 0 | 0 | 0% | 0 | 0 | 0% | 7 | 5 | 71% | 1 | 1 | 100% |
| Race/ Ethnicity | Hispanic | 35 | 18 | 51% | 7 | 7 | 100% | 89 | 78 | 88% | 5 | 4 | 80% |
| | White | 20 | 8 | 40% | 28 | 26 | 93% | 170 | 111 | 65% | 24 | 17 | 71% |
| | Unknown | | 0 | 0% | 9 | 4 | 44% | 14 | 11 | 79% | 3 | 3 | 100% |
| District T | otal | 56 | 26 | 46% | 44 | 37 | 84% | 280 | 205 | 73% | 34 | 26 | 76% |

| | | | Juveni | | es and A ounty a | | | oy Case p | Type, | | | | |
|----------|------------|-------|-----------|------------|---------------------|----------|------------|--------------|---------|------------|-------|--------|------------|
| | | Tra | ffic Offe | nse | Sta | tus Offe | nse | Mis | sdemear | nor | | Felony | |
| County | Age Group | Cases | Admit | % Admit | Cases | Admit | % Admit | Cases | Admit | % Admit | Cases | Admit | % Admit |
| Boone | 14-15 | 0 | 0 | 0% | 0 | 0 | 0% | 2 | 2 | 100% | 0 | 0 | 0% |
| Боопе | 17 | 0 | 0 | 0% | 0 | 0 | 0% | 3 | 1 | 33% | 0 | 0 | 0% |
| | 11-13 | 0 | 0 | 0% | 2 | 2 | 100% | 1 | 1 | 100% | 0 | 0 | 0% |
| Butler | 14-15 | 0 | 0 | 0% | 0 | 0 | 0% | 1 | 1 | 100% | 0 | 0 | 0% |
| Dullei | 16 | 0 | 0 | 0% | 0 | 0 | 0% | 4 | 3 | 75% | 0 | 0 | 0% |
| | 17 | 0 | 0 | 0% | 0 | 0 | 0% | 10 | 10 | 100% | 0 | 0 | 0% |
| | 11-13 | 0 | 0 | 0% | 0 | 0 | 0% | 7 | 7 | 100% | 2 | 2 | 100% |
| Colfax | 14-15 | 5 | 5 | 100% | 1 | 1 | 100% | 20 | 20 | 100% | 1 | 1 | 100% |
| Collax | 16 | 8 | 6 | 75% | 0 | 0 | 0% | 23 | 22 | 96% | 0 | 0 | 0% |
| | 17 | 3 | 3 | 100% | 2 | 2 | 100% | 23 | 20 | 87% | 1 | 0 | 0% |
| | 11-13 | 0 | 0 | 0% | 0 | 0 | 0% | 0 | 0 | 0% | 1 | 1 | 100% |
| Hamilton | 14-15 | 0 | 0 | 0% | 2 | 2 | 100% | 15 | 13 | 87% | 1 | 1 | 100% |
| папшиоп | 16 | 0 | 0 | 0% | 2 | 2 | 100% | 6 | 5 | 83% | 1 | 1 | 100% |
| | 17 | 0 | 0 | 0% | 0 | 0 | 0% | 10 | 8 | 80% | 2 | 1 | 50% |
| | 11-13 | 0 | 0 | 0% | 1 | 1 | 100% | 0 | 0 | 0% | 0 | 0 | 0% |
| Marrial | 14-15 | 0 | 0 | 0% | 0 | 0 | 0% | 2 | 0 | 0% | 1 | 0 | 0% |
| Merrick | 16 | 0 | 0 | 0% | 0 | 0 | 0% | 5 | 3 | 60% | 0 | 0 | 0% |
| | 17 | 0 | 0 | 0% | 1 | 1 | 100% | 3 | 3 | 100% | 1 | 1 | 100% |
| | 14-15 | 0 | 0 | 0% | 0 | 0 | 0% | 1 | 0 | 0% | 0 | 0 | 0% |
| Nance | 16 | 0 | 0 | 0% | 0 | 0 | 0% | 0 | 0 | 0% | 1 | 1 | 100% |
| | 17 | 0 | 0 | 0% | 0 | 0 | 0% | 1 | 1 | 100% | 0 | 0 | 0% |
| | 11-13 | 1 | 0 | 0% | 0 | 0 | 0% | 16 | 6 | 38% | 1 | 1 | 100% |
| Diette | 14-15 | 12 | 2 | 17% | 6 | 3 | 50% | 26 | 17 | 65% | 0 | 0 | 0% |
| Platte | 16 | 9 | 3 | 33% | 0 | 0 | 0% | 19 | 10 | 53% | 1 | 1 | 100% |
| | 17 | 15 | 5 | 33% | 8 | 6 | 75% | 28 | 16 | 57% | 3 | 1 | 33% |
| Polk | 14-15 | 1 | 1 | 100% | 0 | 0 | 0% | 0 | 0 | 0% | 1 | 1 | 100% |
| | 11-13 | 0 | 0 | 0% | 2 | 2 | 100% | 0 | 0 | 0% | 2 | 2 | 100% |
| Courada | 14-15 | 0 | 0 | 0% | 2 | 2 | 100% | 3 | 3 | 100% | 0 | 0 | 0% |
| Saunders | 16 | 0 | 0 | 0% | 2 | 2 | 100% | 4 | 3 | 75% | 4 | 3 | 75% |
| | 17 | 0 | 0 | 0% | 2 | 2 | 100% | 2 | 1 | 50% | 0 | 0 | 0% |
| | 10 & under | 0 | 0 | 0% | 1 | 0 | 0% | 0 | 0 | 0% | 0 | 0 | 0% |
| 0 | 11-13 | 0 | 0 | 0% | 0 | 0 | 0% | 2 | 0 | 0% | 0 | 0 | 0% |
| Seward | 14-15 | 0 | 0 | 0% | 1 | 0 | 0% | 8 | 6 | 75% | 4 | 4 | 100% |
| | 16 | 1 | 1 | 100% | 3 | 3 | 100% | 5 | 5 | 100% | 1 | 1 | 100% |

| | Juvenile Cases and Adjudication by Case Type, County and Age Group | | | | | | | | | | | | | | |
|----------------------------------|---|---|-------|------------|-------|-------|------------|-------|-------|-------------|-------|-------|------------|--|--|
| Traffic Offense Status Offense M | | | | | | | | | | Misdemeanor | | | Felony | | |
| County | unty Age Group Cas | | Admit | % Admit | Cases | Admit | % Admit | Cases | Admit | % Admit | Cases | Admit | % Admit | | |
| Seward | 17 | 1 | 0 | 0% | 0 | 0 | 0% | 3 | 3 | 100% | 2 | 1 | 50% | | |
| | 11-13 | 0 | 0 | 0% | 1 | 1 | 100% | 2 | 1 | 50% | 1 | 1 | 100% | | |
| York | 14-15 | 0 | 0 | 0% | 2 | 2 | 100% | 8 | 6 | 75% | 1 | 0 | 0% | | |
| TOIK | 16 | 0 | 0 | 0% | 2 | 2 | 100% | 8 | 3 | 38% | 1 | 1 | 100% | | |
| | 17 | 0 | 1 | 1 | 100% | 9 | 5 | 56% | 0 | 0 | 0% | | | | |
| District To | District Total 56 26 46% 44 37 84% 280 205 73% 34 26 76% | | | | | | | | | 76% | | | | | |

| | | | Juven | ile Cas | | Adjudi y and (| | by Case | e Type, | | | | |
|-------------|---------|-------|------------|------------|-------|-------------------|------------|---------|---------|------------|-------|--------|------------|
| | | Tra | ffic Offer | nse | Sta | tus Offei | nse | Mis | sdemear | nor | | Felony | |
| County | Gender | Cases | Admit | % Admit | Cases | Admit | % Admit | Cases | Admit | % Admit | Cases | Admit | % Admit |
| Doone | Female | 0 | 0 | 0% | 0 | 0 | 0% | 2 | 2 | 100% | 0 | 0 | 0% |
| Boone | Male | 0 | 0 | 0% | 0 | 0 | 0% | 3 | 1 | 33% | 0 | 0 | 0% |
| Butler | Female | 0 | 0 | 0% | 1 | 1 | 100% | 7 | 7 | 100% | 0 | 0 | 0% |
| buller | Male | 0 | 0 | 0% | 1 | 1 | 100% | 9 | 8 | 89% | 0 | 0 | 0% |
| Colfax | Female | 5 | 4 | 80% | 2 | 2 | 100% | 17 | 16 | 94% | 0 | 0 | 0% |
| Collax | Male | 11 | 10 | 91% | 1 | 1 | 100% | 56 | 53 | 95% | 4 | 3 | 75% |
| Llowellton | Female | 0 | 0 | 0% | 1 | 1 | 100% | 9 | 7 | 78% | 1 | 1 | 100% |
| Hamilton | Male | 0 | 0 | 0% | 3 | 3 | 100% | 22 | 19 | 86% | 4 | 3 | 75% |
| | Female | 0 | 0 | 0% | 0 | 0 | 0% | 2 | 1 | 50% | 0 | 0 | 0% |
| Merrick | Male | 0 | 0 | 0% | 1 | 1 | 100% | 2 | 2 | 100% | 2 | 1 | 50% |
| | Unknown | 0 | 0 | 0% | 1 | 1 | 100% | 6 | 3 | 50% | 0 | 0 | 0% |
| Nance | Male | 0 | 0 | 0% | 0 | 0 | 0% | 2 | 1 | 50% | 1 | 1 | 100% |
| | Female | 15 | 4 | 27% | 7 | 5 | 71% | 32 | 21 | 66% | 0 | 0 | 0% |
| Platte | Male | 22 | 6 | 27% | 4 | 3 | 75% | 57 | 28 | 49% | 5 | 3 | 60% |
| | Unknown | 0 | 0 | 0% | 3 | 1 | 33% | 0 | 0 | 0% | 0 | 0 | 0% |
| D-II. | Male | 0 | 0 | 0% | 0 | 0 | 0% | 0 | 0 | 0% | 1 | 1 | 100% |
| Polk | Unknown | 1 | 1 | 100% | 0 | 0 | 0% | 0 | 0 | 0% | 0 | 0 | 0% |
| Carradana | Female | 0 | 0 | 0% | 3 | 3 | 100% | 4 | 3 | 75% | 0 | 0 | 0% |
| Saunders | Male | 0 | 0 | 0% | 5 | 5 | 100% | 5 | 4 | 80% | 6 | 5 | 83% |
| Coursed | Female | 1 | 1 | 100% | 3 | 2 | 67% | 5 | 4 | 80% | 3 | 3 | 100% |
| Seward | Male | 1 | 0 | 0% | 2 | 1 | 50% | 13 | 10 | 77% | 4 | 3 | 75% |
| Vouls | Female | 0 | 0 | 0% | 1 | 1 | 100% | 10 | 7 | 70% | 2 | 1 | 50% |
| York | Male | 0 | 0 | 0% | 5 | 5 | 100% | 17 | 8 | 47% | 1 | 1 | 100% |
| District To | otal | 56 | 26 | 46% | 44 | 37 | 84% | 280 | 205 | 73% | 34 | 26 | 76% |

| | | | Juven | | es and . unty an | | | by Case icity | е Туре, | | | | |
|-------------|------------|-------|-----------|------------|---------------------|----------|------------|------------------|---------|------------|-------|--------|------------|
| | | Tra | ffic Offe | nse | Sta | tus Offe | nse | Mis | sdemear | nor | | Felony | |
| County | Race | Cases | Admit | % Admit | Cases | Admit | % Admit | Cases | Admit | % Admit | Cases | Admit | % Admit |
| Boone | White | 0 | 0 | 0% | 0 | 0 | 0% | 5 | 3 | 60% | 0 | 0 | 0% |
| | Black | 0 | 0 | 0% | 0 | 0 | 0% | 1 | 1 | 100% | 0 | 0 | 0% |
| Butler | Hispanic | 0 | 0 | 0% | 0 | 0 | 0% | 5 | 4 | 80% | 0 | 0 | 0% |
| Dullei | White | 0 | 0 | 0% | 2 | 2 | 100% | 7 | 7 | 100% | 0 | 0 | 0% |
| | Unknown | 0 | 0 | 0% | 0 | 0 | 0% | 3 | 3 | 100% | 0 | 0 | 0% |
| | Hispanic | 13 | 11 | 85% | 3 | 3 | 100% | 52 | 51 | 98% | 1 | 1 | 100% |
| Colfax | White | 3 | 3 | 100% | 0 | 0 | 0% | 20 | 17 | 85% | 2 | 1 | 50% |
| | Unknown | 0 | 0 | 0% | 0 | 0 | 0% | 1 | 1 | 100% | 1 | 1 | 100% |
| | Hispanic | 0 | 0 | 0% | 0 | 0 | 0% | 2 | 2 | 100% | 0 | 0 | 0% |
| Hamilton | White | 0 | 0 | 0% | 4 | 4 | 100% | 28 | 23 | 82% | 4 | 3 | 75% |
| | Unknown | 0 | 0 | 0% | 0 | 0 | 0% | 1 | 1 | 100% | 1 | 1 | 100% |
| | Asian/P.I. | 0 | 0 | 0% | 0 | 0 | 0% | 0 | 0 | 0% | 1 | 1 | 100% |
| Merrick | Hispanic | 0 | 0 | 0% | 0 | 0 | 0% | 1 | 1 | 100% | 0 | 0 | 0% |
| | White | 0 | 0 | 0% | 2 | 2 | 100% | 9 | 5 | 56% | 1 | 0 | 0% |
| | Hispanic | 0 | 0 | 0% | 0 | 0 | 0% | 0 | 0 | 0% | 1 | 1 | 100% |
| Nance | White | 0 | 0 | 0% | 0 | 0 | 0% | 1 | 0 | 0% | 0 | 0 | 0% |
| | Unknown | 0 | 0 | 0% | 0 | 0 | 0% | 1 | 1 | 100% | 0 | 0 | 0% |
| | Black | 0 | 0 | 0% | 0 | 0 | 0% | 3 | 3 | 100% | 0 | 0 | 0% |
| Diette | Hispanic | 22 | 7 | 32% | 2 | 2 | 100% | 24 | 15 | 62% | 3 | 2 | 67% |
| Platte | White | 14 | 3 | 21% | 5 | 4 | 80% | 60 | 29 | 48% | 2 | 1 | 50% |
| | Unknown | 1 | 0 | 0% | 7 | 3 | 43% | 2 | 2 | 100% | 0 | 0 | 0% |
| D. II | White | 1 | 1 | 100% | 0 | 0 | 0% | 0 | 0 | 0% | 0 | 0 | 0% |
| Polk | Unknown | 0 | 0 | 0% | 0 | 0 | 0% | 0 | 0 | 0% | 1 | 1 | 100% |
| 0 | White | 0 | 0 | 0% | 8 | 8 | 100% | 6 | 5 | 83% | 6 | 5 | 83% |
| Saunders | Unknown | 0 | 0 | 0% | 0 | 0 | 0% | 3 | 2 | 67% | 0 | 0 | 0% |
| | Black | 0 | 0 | 0% | 0 | 0 | 0% | 1 | 1 | 100% | 0 | 0 | 0% |
| Course | Hispanic | 0 | 0 | 0% | 1 | 1 | 100% | 2 | 2 | 100% | 0 | 0 | 0% |
| Seward | White | 2 | 1 | 50% | 3 | 2 | 67% | 14 | 10 | 71% | 7 | 6 | 86% |
| | Unknown | 0 | 0 | 0% | 1 | 0 | 0% | 1 | 1 | 100% | 0 | 0 | 0% |
| | Black | 0 | 0 | 0% | 0 | 0 | 0% | 2 | 0 | 0% | 1 | 1 | 100% |
| Vanla | Hispanic | 0 | 0 | 0% | 1 | 1 | 100% | 3 | 3 | 100% | 0 | 0 | 0% |
| York | White | 0 | 0 | 0% | 4 | 4 | 100% | 20 | 12 | 60% | 2 | 1 | 50% |
| | Unknown | 0 | 0 | 0% | 1 | 1 | 100% | 2 | 0 | 0% | 0 | 0 | 0% |
| District To | otal | 56 | 26 | 46% | 44 | 37 | 84% | 280 | 205 | 73% | 34 | 26 | 76% |

Part (b) Juveniles Prosecuted in Adult Criminal Court - Case Type

Nebraska Revised Statute 24-1007 (b) Juveniles prosecuted in adult criminal court for felonies, misdemeanors, and traffic offenses. The information shall include juveniles sentenced to terms in adult jails and prisons and juveniles placed on adult probation.

Juveniles Prosecuted in Adult Criminal Court tables consist of criminal and traffic cases in county court and criminal cases in district court that reached the point of sentencing in 2018. Cases with multiple charges are counted once per case and reported as the most severe offense. Cases for juveniles ages 13 and below must be filed and stay in juvenile court; however, judges have the authority to allow these cases in criminal court. Therefore, only juveniles ages 14 through 17 at the time of the offense appear in adult criminal court data, with rare exceptions.

| Ju | Juveniles Prosecuted in Adult Criminal Court by Case Type District | | | | | | | | | | | | | |
|----------------|--|----------------|---------------|----------------|---|----------------|---|--|--|--|--|--|--|--|
| | | All C | ases | Misder | neanor | Fel | ony | | | | | | | |
| Demographic | Cohort | Total Cases | % of Total | Total Cases | % of Total for Case Type Group | Total Cases | % of Total for Case Type Group | | | | | | | |
| Age Group | 16 | 1 | 12% | 0 | | 1 | 20% | | | | | | | |
| | 17 | 7 | 88% | 3 | 100% | 4 | 80% | | | | | | | |
| Gender | Female | 1 | 12% | 0 | | 1 | 20% | | | | | | | |
| | Male | 7 | 88% | 3 | 100% | 4 | 80% | | | | | | | |
| Race/Ethnicity | Hispanic | 4 | 50% | 2 | 67% | 2 | 40% | | | | | | | |
| | White | 4 | 50% | 1 | 33% | 3 | 60% | | | | | | | |
| District Total | | 8 | 100% | 3 | 38% | 5 | 62% | | | | | | | |

| Juven | Juveniles Prosecuted in Adult Criminal Court by Case Type, County and Age Group | | | | | | | | | | | | |
|--------|---|-----------------|---|---|---|--|--|--|--|--|--|--|--|
| County | Group | | | | | | | | | | | | |
| | Gloup | group # # # # # | | | | | | | | | | | |
| Butler | 17 | 1 | 0 | 1 | 0 | | | | | | | | |
| Colfax | 17 | 3 | 0 | 1 | 2 | | | | | | | | |
| Platte | 17 | 1 | 0 | 1 | 0 | | | | | | | | |
| Seward | 16 1 0 0 1 | | | | | | | | | | | | |
| Seward | 17 2 0 0 2 | | | | | | | | | | | | |

5

8

District Total

| Juveni | Juveniles Prosecuted in Adult Criminal Court by Case Type, County and Gender | | | | | | | | | | | |
|------------------------|--|---------|---|---|---|--|--|--|--|--|--|--|
| County | County Gender All Cases Traffic Misdemeanor Felony | | | | | | | | | | | |
| | | # # # # | | | | | | | | | | |
| Butler | Male | 1 | 0 | 1 | 0 | | | | | | | |
| Colfax | Male | 3 | 0 | 1 | 2 | | | | | | | |
| Platte | Male | 1 | 0 | 1 | 0 | | | | | | | |
| Seward | Female | 1 | 0 | 0 | 1 | | | | | | | |
| Sewaru | Male 2 0 0 2 | | | | | | | | | | | |
| District Total 8 0 3 5 | | | | | | | | | | | | |

| Juvei | Juveniles Prosecuted in Adult Criminal Court by Case Type, County and Race/Ethnicity | | | | | | | | | | |
|--|--|---|---|---|--|--|--|--|--|--|--|
| County Race All Cases Misdemeanor Felony | | | | | | | | | | | |
| | # # # | | | | | | | | | | |
| Butler | Hispanic | 1 | 1 | 0 | | | | | | | |
| Colfax | Hispanic | 3 | 1 | 2 | | | | | | | |
| Platte | White | 1 | 1 | 0 | | | | | | | |
| Seward White 3 0 3 | | | | | | | | | | | |
| District Total 8 3 5 | | | | | | | | | | | |

Part (b) Juveniles Prosecuted in Adult Criminal Court - Sentence

Nebraska Revised Statute 24-1007 (b) Juveniles prosecuted in adult criminal court for felonies, misdemeanors, and traffic offenses. The information shall include juveniles sentenced to terms in adult jails and prisons and juveniles placed on adult probation.

Juveniles Prosecuted in Adult Criminal Court tables include criminal and traffic cases in county court and criminal cases in district court that reached the point of sentencing in 2018. All sentencing types are included where multiple sentencing types occur within a case (ex. probation/jail). Age is calculated from the age at offense, not the age at sentencing.

| | Juveniles Prosecuted in Adult Criminal Court by Sentencing District | | | | | | | | | | | |
|----------------|---|-----------------------|---------------|-----------------------|----------------|-----------------------|----------------|-----------------------|----------------|--|--|--|
| | | Total C | ases | Probation | | Jail | | Prison | | | | |
| Demographic | Cohort | Number of Cases | % of Total | Number of Cases | % of Cohort | Number of Cases | % of Cohort | Number of Cases | % of Cohort | | | |
| Ago Croup | 16 | 1 | 12% | 1 | 100% | 0 | 0% | 0 | 0% | | | |
| Age Group | 17 | 7 | 88% | 3 | 43% | 3 | 43% | 1 | 14% | | | |
| Gender | Female | 1 | 12% | 1 | 100% | 0 | 0% | 0 | 0% | | | |
| Gender | Male | 7 | 88% | 3 | 43% | 3 | 43% | 1 | 14% | | | |
| Deca/Ethnicity | Hispanic | 4 | 50% | 1 | 25% | 2 | 50% | 1 | 25% | | | |
| Race/Ethnicity | White | 4 | 50% | 3 | 75% | 1 | 25% | 0 | 0% | | | |
| Total Cas | Total Cases 8 100% 4 50% 3 38% 1 12% | | | | | | | | | | | |

| Juveni | Juveniles Prosecuted in Adult Criminal Court by Sentence, County and Age Group | | | | | | | | | | | |
|------------------------|--|-----------------------|-----------------|-----------------------|-----------------------|--|--|--|--|--|--|--|
| | Λαο | Total Cases | Probation | Jail | Prison | | | | | | | |
| County | Age Group | Number of Cases | Number of Cases | Number of Cases | Number of Cases | | | | | | | |
| Butler | 17 | 1 | 1 | 0 | 0 | | | | | | | |
| Colfax | 17 | 3 | 0 | 2 | 1 | | | | | | | |
| Platte | 17 | 1 | 0 | 1 | 0 | | | | | | | |
| Seward | 16 | 1 | 1 | 0 | 0 | | | | | | | |
| 17 2 2 0 0 | | | | | | | | | | | | |
| District Total 8 4 3 1 | | | | | | | | | | | | |

Juveniles Prosecuted in Adult Criminal Court by County and Gender Total Jail Prison Cases Probation County Gender Number Number Number Number of of of of Cases Cases Cases Cases Butler 1 0 0 Male 1 Colfax Male 3 0 2 1 Platte 1 0 Male 1 0 Female 1 1 0 0 Seward Male 2 2 0 0 **District Total** 4 8 3 1

Juveniles Prosecuted in Adult Criminal Court by County and Race/Ethnicity Total Jail Prison Cases Probation County Race Number Number Number Number of of of of Cases Cases Cases Cases Butler 0 0 Hispanic 1 1 Colfax Hispanic 3 0 2 1 White Platte 0 1 0 1 Seward White 3 3 0 0 **District Total** 8 4 3 1

Part (c) Motions to Transfer Cases and Cases Transferred

Nebraska Revised Statute 24-1007 (c) The number of motions to transfer and the number of cases transferred to adult court from juvenile court and from adult criminal court to juvenile court.

The data for Motions to Transfer Cases and Cases Transferred consists of county court and district court adult criminal cases and county court and separate juvenile court juvenile cases within the same county. Motions to transfer cases and cases transferred that were entered in 2018 were included in the file. Cases may have been filed previously and transferred in 2018. There can be multiple motions to transfer a case and all are reported; transfers occur once per case.

| | Motions to Transfer Courts and Transfers District | | | | | | | | | | | | |
|------------------------|--|---|---------------|------------------------------|---------------|---|---------------|---------------------------|---------------|--|--|--|--|
| | | Juver | nile Cour | rt to Adult C | ourt | Adult Court to Juvenile Court | | | | | | | |
| Demographic | Cohort | Motion to Transfer Juv to Adult | % of Total | Transfers Juv to Adult | % of Total | Motion to Transfer Adult to Juv | % of Total | Transfers Adult to Juv | % of Total | | | | |
| Ago Croup | 14-15 | 0 | | 0 | | 0 | | 2 | 67% | | | | |
| Age Group | 17 | 1 | 100% | 2 | 100% | 3 | 100% | 1 | 33% | | | | |
| Condor | Female | 0 | | 0 | | 0 | | 1 | 33% | | | | |
| Gender | Male | 1 | 100% | 2 | 100% | 3 | 100% | 2 | 67% | | | | |
| Doog/Ethnicity | Hispanic | 1 | 100% | 2 | 100% | 1 | 33% | 0 | | | | | |
| Race/Ethnicity | White | 0 | | 0 | | 2 | 67% | 3 | 100% | | | | |
| District Total 1 2 3 3 | | | | | | | | | | | | | |

| 1 | Motions to Transfer Courts and Transfers, County and Age Group | | | | | | | | | | | |
|----------|---|--|-------------------------|----------------------------------|---------------------|--|--|--|--|--|--|--|
| | | | le Court to It Court | Adult Court to Juvenile Court | | | | | | | | |
| County | Age Group | Motion to Transfer Cases Transfered | | Motion to Transfer | Cases Transfered | | | | | | | |
| Colfax | 17 | 1 | 2 | 1 | 0 | | | | | | | |
| Merrick | 14-15 | 0 | 0 | 0 | 1 | | | | | | | |
| Nance | 17 | 0 | 0 | 1 | 1 | | | | | | | |
| York | 14-15 | 0 | 0 | 0 | 1 | | | | | | | |
| TOIK | 17 | 0 | 0 | 1 | 0 | | | | | | | |
| District | Total | 1 | 2 | 3 | 3 | | | | | | | |

| | Motions to Transfer Courts and Transfers, County and Gender | | | | | | | | | | | |
|----------|--|--------------------------|-------------------------|----------------------------------|---------------------|--|--|--|--|--|--|--|
| | | | le Court to It Court | Adult Court to Juvenile Court | | | | | | | | |
| County | Gender | Motion to Transfer | to Cases | | Cases Transfered | | | | | | | |
| Colfax | Male | 1 | 2 | 1 | 0 | | | | | | | |
| Merrick | Female | 0 | 0 | 0 | 1 | | | | | | | |
| Nance | Nance Male | | 0 | 1 | 1 | | | | | | | |
| York | Male | 0 | 0 | 1 | 1 | | | | | | | |
| District | Total | 1 | 2 | 3 | 3 | | | | | | | |

| | | | fer Courts a nd Race/Etl | | sfers, | | |
|----------|--------------------|--------------------------|-----------------------------|----------------------------------|---------------------|--|--|
| | | | le Court to It Court | Adult Court to Juvenile Court | | | |
| County | Race/ Ethnicity | Motion to Transfer | to Cases | | Cases Transfered | | |
| Colfax | Hispanic | 1 | 2 | 1 | 0 | | |
| Merrick | White | 0 | 0 | 0 | 1 | | |
| Nance | Nance White | | 0 | 1 | 1 | | |
| York | White | 0 | 0 | 1 | 1 | | |
| District | District Total | | 2 | 3 | 3 | | |

Part (d) Juvenile Probation Activity

Nebraska Revised Statute 24-1007 (d) Juveniles placed on juvenile probation, the number of juveniles on probation in out-of-home care, the number of juveniles completing probation, the number of motions to revoke probation and probation revocations, and the average length of time on probation.

The Juvenile Probation Activity data is provided from the case management system, Nebraska Probation Application for Community Safety (NPACS). The table reports the number and percent of youth with various activity in 2018. Youth are counted once in each category, regardless of the number of out-of-home placements, motions to revoke, or cases they may have in the court system. Age groups are calculated specific to the activity as footnoted.

| | Juvenile Probation Activity District | | | | | | | | | | | |
|----------------|--------------------------------------|---------------|---------------|---------------|--------------------------|---------------|---------------|---------------|---------------|-------------------------|---------------|--|
| Domographia | | Place Prob | | | Out-of-home Placement | | ns to oke | Prob Revo | | Satisfactory Release | | |
| Demographic | Cohort | # of Youth | % of Total | # of Youth | % of Total | # of Youth | % of Total | # of Youth | % of Total | # of Youth | % of Total | |
| | 11-13 | 30 | 8% | 10 | 8% | 2 | 2% | 0 | 0% | 24 | 6% | |
| | 14-15 | 120 | 31% | 34 | 28% | 22 | 19% | 0 | 0% | 152 | 37% | |
| Age Group | 16 | 100 | 26% | 26 | 21% | 34 | 30% | 2 | 100% | 114 | 28% | |
| | 17 | 114 | 30% | 34 | 28% | 34 | 30% | 0 | 0% | 92 | 23% | |
| | 18 | 18 | 5% | 18 | 15% | 22 | 19% | 0 | 0% | 24 | 6% | |
| Gender | Female | 118 | 31% | 44 | 36% | 24 | 21% | 0 | 0% | 152 | 37% | |
| Gender | Male | 264 | 69% | 78 | 64% | 90 | 79% | 2 | 100% | 254 | 63% | |
| Dana | Hispanic | 120 | 31% | 48 | 39% | 46 | 40% | 0 | 0% | 136 | 33% | |
| Race | Not Hispanic | 262 | 69% | 74 | 61% | 68 | 60% | 2 | 100% | 270 | 67% | |
| Ethnicity | Hispanic | 120 | 31% | 48 | 39% | 46 | 40% | 0 | 0% | 136 | 33% | |
| Ethnicity | Not Hispanic | 262 | 69% | 74 | 61% | 68 | 60% | 2 | 100% | 270 | 67% | |
| District Total | | 382 | 100% | 122 | 100% | 114 | 100% | 2 | 100% | 406 | 100% | |

^{1.} Age at which the probation term began. 2. Age at the first admission to out-of-home placement. 3. Age as of the file date for motion to revoke. 4. Age as of the disposition date for motion to revoke. 5. Age as of the disposition date for discharge from probation.

Part (d) Juvenile Probation - Youth Risk Level and Length of Probation

Nebraska Revised Statute 24-1007 (d) Juveniles placed on juvenile probation, the number of juveniles on probation in out-of-home care, the number of juveniles completing probation, the number of motions to revoke probation and probation revocations, and the average length of time on probation.

Youth Level of Service/Case Management Inventory (YLS/CMI) is an assessment tool used to determine the level of risk and appropriate placement for youth on probation. The following table shows the classification results of youth upon entry and exit from probation. Youth that are determined to be low or moderate low risk go through Juvenile Community-Based Resource (JCBR/Low/Moderate Low), those determined to be high or moderate high risk go through Juvenile Community-Based Intervention (JCBI/High/Moderate HighRisk)

| | | Youth Ris | k Leve | ls and Length | of Pro | bation | | | |
|------------------|--------------|----------------------------------|---------------|--------------------|--------------|------------------------------------|--------------------|----------------------------|--------|
| _ | | In | itial Risl | < Level | | Final Risk | Level | Avg Length of Probation | |
| Demo- graphic | Cohort | JCBR/ Low/ Moderate Low | JCBI/ High | No Assessment** | JCBR/ Low | JCBI/ High/ Moderate High | No Assessment** | Total Youth | Months |
| | 11-13 | 9 | 6 | 0 | 2 | 1 | 0 | 3 | 5.7 |
| | 14-15 | 35 | 21 | 4 | 25 | 12 | 2 | 39 | 7.9 |
| Age Group | 16 | 30 | 16 | 4 | 31 | 14 | 2 | 47 | 12.4 |
| | 17 | 31 | 23 | 3 | 36 | 15 | 3 | 54 | 11.3 |
| | 18 | 7 | 2 | 0 | 27 | 29 | 1 | 57 | 12.8 |
| Gender | Female | 33 | 24 | 2 | 49 | 22 | 2 | 73 | 10.5 |
| Gender | Male | 79 | 44 | 9 | 72 | 49 | 6 | 127 | 11.8 |
| | Am. Indian | 0 | 1 | 0 | 0 | 5 | 0 | 5 | 21.2 |
| | Asian/P.I. | 0 | 0 | 1 | 0 | 0 | 0 | 4 | 9.0 |
| Race | Black | 2 | 2 | 0 | 1 | 2 | 1 | 149 | 11.1 |
| | White | 87 | 54 | 9 | 93 | 52 | 4 | 42 | 10.8 |
| | Other | 23 | 11 | 1 | 27 | 12 | 3 | 70 | 10.3 |
| Ethnicity | Hispanic | 31 | 28 | 1 | 43 | 24 | 3 | 130 | 11.8 |
| Ethnicity | Not Hispanic | 81 | 40 | 10 | 78 | 47 | 5 | 200 | 11.3 |
| District Total | | 112 | 68 | 11 | 121 | 71 | 8 | | |

^{*} The Juvenile Court's jurisdicition terminates at the age of majority. The age group for 18 year olds average length of probation includes 18 and 19 year olds.

The Juvenile Court's jurisdiction terminates at the age of majority. The age group for 18 year olds average length of probation includes 18 and 19 year olds.

^{**} No YLS/CMI assessment completed prior to termination of probation due to a brief probation term or successful completion of pre-dispositional services.1 Age at which probation term began.2 Age as of the disposition date for discharge from probation 3 Age as of the disposition date for discharge from probation

^{**} No YLS/CMI assessment completed prior to termination of probation due to a brief probation term or successful completion of pre-dispositional services. 1 Age at which probation term began. 2 Age as of the disposition date for discharge from probation. 3 Age as of the disposition date for discharge from probation.

Part (e) Juveniles Access to Counsel

Nebraska Revised Statute 24-1007 (e) juveniles with and without access to counsel in juvenile and adult court, both appointed and retained.

The Juveniles Access to Counsel table displays the percent of juveniles represented by an attorney in criminal cases from county court and district court and juvenile cases from county court and separate juvenile court. Data includes new cases filed and cases transferred from one county to another during calendar year 2018. Cases filed in 2018 may not have reached the sentencing/adjudication stage of proceedings.

| Juvenile Access to Counsel District | | | | | | | | | | | |
|--|------------|-------------------------------------|-------------------------|-------------------|-------------------|-------------------------------------|-------------------------|-------------------|-------------------|--|--|
| | | | Criminal C | ourt Cases | • | | Juvenile C | ourt Cases | • | | |
| Demographic | Cohort | Total Criminal Court Cases | # Without Counsel | # With Counsel | % With Counsel | Total Juvenile Court Cases | # Without Counsel | # With Counsel | % With Counsel | | |
| | 10 & under | | | | | 1 | 1 | 0 | 0% | | |
| | 11-13 | 1 | 1 | 0 | 0% | 47 | 20 | 27 | 57% | | |
| Age Group | 14-15 | 2 | 2 | 0 | 0% | 151 | 75 | 76 | 50% | | |
| | 16 | 5 | 5 | 0 | 0% | 128 | 70 | 58 | 45% | | |
| | 17 | 23 | 15 | 8 | 35% | 164 | 105 | 59 | 36% | | |
| | Female | 4 | 4 | 0 | 0% | 152 | 87 | 65 | 43% | | |
| Gender | Male | 25 | 17 | 8 | 32% | 316 | 174 | 142 | 45% | | |
| | Unknown | 2 | 2 | 0 | 0% | 23 | 10 | 13 | 57% | | |
| | Am. Indian | | | | | 1 | 0 | 1 | 100% | | |
| | Asian/P.I. | | | | | 1 | 0 | 1 | 100% | | |
| D/[the-i-it | Black | | | | | 9 | 6 | 3 | 33% | | |
| Race/Ethnicity | Hispanic | 11 | 4 | 7 | 64% | 150 | 99 | 51 | 34% | | |
| | White | 16 | 15 | 1 | 6% | 286 | 144 | 142 | 50% | | |
| | Unknown | 4 | 4 | 0 | 0% | 44 | 22 | 22 | 50% | | |
| District Total | | 31 | 23 | 8 | 26% | 491 | 271 | 220 | 45% | | |

| Boone 14-15 | | | | Juven | ile Acces | s to Cour | nsel | | | | |
|--|----------|------------|-------------------|------------|------------|-----------|----------------------|---------|----|-------------------|--|
| County Age Group Total criminal cases # with counsel wwith counsel counsel Total counsel # without cases counsel counsel Boone 14-15 17 - - - 6 1 5 83% Butler 11-13 - - - - 4 1 3 75% 16 1 1 0 0% 4 3 1 25% 67% 17 1 1 0 0% 4 3 1 25% 67% 17 1 1 0 0% 4 3 1 25% 6 7 4 44% 44 | | | | by Co | unty and | l Age Gro | oup | | | | |
| County Age Group Count Coases County Coases Without Counsel Counsel Counsel % Without Coases Without Counsel Counsel Without Coases Without Counsel % Without Counsel Without Counsel | | | | Criminal C | ourt Cases | 3 | Juvenile Court Cases | | | | |
| Bonne Bother 17 | County | Age Group | Criminal Court | Without | | | Juvenile Court | Without | | % With Counsel | |
| Butler 17 | Poono | 14-15 | | | | | 6 | 1 | 5 | 83% | |
| Butler Hamilton Hamil | Боопе | 17 | | | | | 4 | 1 | 3 | 75% | |
| Butler 16 | | 11-13 | | | | | 3 | 1 | 2 | 67% | |
| 16 | Dutlor | 14-15 | | | | | 2 | 2 | 0 | 0% | |
| Colfax 11-13 | buller | 16 | 1 | 1 | 0 | 0% | 4 | 3 | 1 | 25% | |
| Colfax 14-15 | | 17 | | | | | 11 | 8 | 3 | 27% | |
| Colfax | | 11-13 | | | | | 9 | 5 | 4 | 44% | |
| Hamilton | Colfov | 14-15 | 1 | 1 | 0 | 0% | 28 | 13 | 15 | 54% | |
| Hamilton Ham | Coltax | 16 | | | | | 33 | 19 | 14 | 42% | |
| Hamilton 14-15 | | 17 | 11 | 5 | 6 | 55% | 33 | 24 | 9 | 27% | |
| Hamilton 16 | | 11-13 | | | | | 1 | 0 | 1 | 100% | |
| 16 | 11 | 14-15 | | | | | 20 | 15 | 5 | 25% | |
| Merrick 11-13 | Hamilton | 16 | | | | | 12 | 9 | 3 | 25% | |
| Merrick 14-15 1 1 0 0% 5 2 3 60% 16 1 1 0 0% 6 1 5 83% 17 1 1 0 0% 8 3 5 62% Nance 16 1 1 0 0% 8 3 5 62% Nance 16 1 1 0 0% 2 1 1 100% 17 1 1 0 0% 2 1 1 50% 16 1 2 1 1 50% 68 46 22 32% Polk 14-15 4 0 4 100% 11-13 1 1 0 0% 5 0 5 100% Saunders 16 1 1 0 0% 5 0 5 100% | | 17 | 2 | 2 | 0 | 0% | 13 | 9 | 4 | 31% | |
| Merrick 16 1 1 0 0% 6 1 5 83% Nance 14-15 1 1 0 0% 8 3 5 62% Nance 14-15 1 1 0 0% 1 10% 16 1 1 0 0% 2 1 1 50% 11-13 2 0 13 7 35% 14-15 37 26 11 30% 16 37 26 11 30% 17 2 1 1 50% 68 46 22 32% Polk 14-15 4 0 4 100% 11-13 1 1 0 0% 5 0 5 10% 16 1 1 0 0% 12 3 9 75% 17 1 1 | | 11-13 | | | | | 1 | 0 | 1 | 100% | |
| 16 | Mamiala | 14-15 | 1 | 1 | 0 | 0% | 5 | 2 | 3 | 60% | |
| Nance 14-15 | Merrick | 16 | 1 | 1 | 0 | 0% | 6 | 1 | 5 | 83% | |
| Nance | | 17 | 1 | 1 | 0 | 0% | 8 | 3 | 5 | 62% | |
| 17 | | 14-15 | | | | | 1 | 1 | 0 | 0% | |
| Platte Platte 11-13 | Nance | 16 | | | | | 1 | 0 | 1 | 100% | |
| Platte 14-15 | | 17 | 1 | 1 | 0 | 0% | 2 | 1 | 1 | 50% | |
| Platte 16 17 2 1 150% 68 46 22 32% Polk 14-15 4 0 4 100% 11-13 1 0 0% 5 0 5 100% 14-15 7 2 5 71% 16 1 1 0 0% 12 3 9 75% 17 1 1 0 0% 5 1 4 80% 10 & under 11-13 1 1 0 0% 2 0% 10 & under 10 & 0% 11-13 | | 11-13 | | | | | 20 | 13 | 7 | 35% | |
| 16 | Diette | 14-15 | | | | | 51 | 31 | 20 | 39% | |
| Polk 14-15 4 0 4 100% Saunders 11-13 1 1 0 0% 5 0 5 100% 14-15 7 2 5 71% 16 1 1 0 0% 12 3 9 75% 17 1 1 0 0% 5 1 4 80% 10 & under 1 1 0 0% Seward 11-13 2 0 2 100% | Platte | 16 | | | | | 37 | 26 | 11 | 30% | |
| Saunders 11-13 1 1 0 0% 5 0 5 100% 14-15 7 2 5 71% 16 1 1 0 0% 12 3 9 75% 17 1 1 1 0 0% 5 1 4 80% 10 & under 11-13 2 0 2 0 2 100% | | 17 | 2 | 1 | 1 | 50% | 68 | 46 | 22 | 32% | |
| Saunders 14-15 7 2 5 71% 16 1 1 0 0% 12 3 9 75% 17 1 1 0 0% 5 1 4 80% Seward 11-13 2 0 2 100% | Polk | 14-15 | | | | | 4 | 0 | 4 | 100% | |
| Saunders 16 1 1 0 0% 12 3 9 75% 17 1 1 0 0% 5 1 4 80% 10 & under 1 1 0 0% 11-13 2 0 2 100% | | 11-13 | 1 | 1 | 0 | 0% | 5 | 0 | 5 | 100% | |
| 16 1 1 0 0% 12 3 9 75% 17 1 1 0 0% 5 1 4 80% 10 & under 1 1 0 0% Seward 11-13 2 0 2 100% | Saunders | 14-15 | | | | | 7 | 2 | 5 | 71% | |
| Seward 10 & under 1 1 0 0% 11-13 2 0 2 100% | | 16 | 1 | 1 | 0 | 0% | 12 | 3 | 9 | 75% | |
| Seward 11-13 2 0 2 100% | | 17 | 1 | 1 | 0 | 0% | 5 | 1 | 4 | 80% | |
| | | 10 & under | | | | | 1 | 1 | 0 | 0% | |
| 14-15 13 3 10 77% | Seward | 11-13 | | | | | 2 | 0 | 2 | 100% | |
| | | 14-15 | | | | | 13 | 3 | 10 | 77% | |

| | Juvenile Access to Counsel by County and Age Group | | | | | | | | | | | |
|-------------|---|-------------------------------------|-------------------------|-------------------|-------------------|-------------------------------------|-------------------------|-------------------|-------------------|--|--|--|
| | | | Criminal C | ourt Cases | ; | | Juvenile C | ourt Cases | • | | | |
| County | Age Group | Total Criminal Court Cases | # Without Counsel | # With Counsel | % With Counsel | Total Juvenile Court Cases | # Without Counsel | # With Counsel | % With Counsel | | | |
| Seward | 16 | 1 | 1 | 0 | 0% | 11 | 5 | 6 | 55% | | | |
| Sewaru | 17 | 1 | 1 | 0 | 0% | 8 | 2 | 6 | 75% | | | |
| | 11-13 | | | | | 6 | 1 | 5 | 83% | | | |
| V a al a | 14-15 | | | | | 14 | 5 | 9 | 64% | | | |
| York | 16 | 1 | 1 | 0 | 0% | 12 | 4 | 8 | 67% | | | |
| | 17 | 4 | 3 | 1 | 25% | 12 | 10 | 2 | 17% | | | |
| District To | otal | 31 | 23 | 8 | 26% | 491 | 271 | 220 | 45% | | | |

| | | | | | ss to Cou nd Gende | | | | |
|-------------|---------|-------------------------------------|-------------------------|-------------------|-----------------------|-------------------------------------|-------------------------|-------------------|-------------------|
| | | | Criminal C | ourt Cases | 3 | | Juvenile C | ourt Cases | ; |
| County | Gender | Total Criminal Court Cases | # Without Counsel | # With Counsel | % With Counsel | Total Juvenile Court Cases | # Without Counsel | # With Counsel | % With Counsel |
| Daana | Female | | | | | 3 | 0 | 3 | 100% |
| Boone | Male | | | | | 7 | 2 | 5 | 71% |
| Dutlor | Female | 1 | 1 | 0 | 0% | 10 | 4 | 6 | 60% |
| Butler | Male | | | | | 10 | 10 | 0 | 0% |
| | Female | 1 | 1 | 0 | 0% | 25 | 17 | 8 | 32% |
| Colfax | Male | 10 | 4 | 6 | 60% | 78 | 44 | 34 | 44% |
| | Unknown | 1 | 1 | 0 | 0% | | | | |
| Hamilton | Female | | | | | 13 | 8 | 5 | 38% |
| папшиоп | Male | 2 | 2 | 0 | 0% | 33 | 25 | 8 | 24% |
| | Female | 1 | 1 | 0 | 0% | 3 | 1 | 2 | 67% |
| Merrick | Male | 1 | 1 | 0 | 0% | 6 | 1 | 5 | 83% |
| | Unknown | 1 | 1 | 0 | 0% | 11 | 4 | 7 | 64% |
| Nance | Male | 1 | 1 | 0 | 0% | 4 | 2 | 2 | 50% |
| | Female | | | | | 63 | 41 | 22 | 35% |
| Platte | Male | 2 | 1 | 1 | 50% | 104 | 69 | 35 | 34% |
| | Unknown | | | | | 9 | 6 | 3 | 33% |
| Dalle | Male | | | | | 1 | 0 | 1 | 100% |
| Polk | Unknown | | | | | 3 | 0 | 3 | 100% |
| Caundors | Female | | | | | 8 | 2 | 6 | 75% |
| Saunders | Male | 3 | 3 | 0 | 0% | 21 | 4 | 17 | 81% |
| Causard | Female | | | | | 12 | 7 | 5 | 42% |
| Seward | Male | 2 | 2 | 0 | 0% | 23 | 4 | 19 | 83% |
| Vork | Female | 1 | 1 | 0 | 0% | 15 | 7 | 8 | 53% |
| TOIK | York | | 3 | 1 | 25% | 29 | 13 | 16 | 55% |
| District To | otal | 31 | 23 | 8 | 26% | 491 | 271 | 220 | 45% |

| | | | | ile Acces | | | | | |
|----------|--------------------|-------------------------------------|------------------------------|-------------------|-------------------|-------------------------------------|---------------------------------------|-------------------|-------------------|
| | | | | ity and R | | | | | |
| County | Race/ Ethnicity | Total Criminal Court Cases | Criminal C # Without Counsel | # With Counsel | % With Counsel | Total Juvenile Court Cases | Juvenile C # Without Counsel | # With Counsel | % With Counsel |
| | White | Cases | | | | 7 | 2 | 5 | 71% |
| Boone | Unknown | | | | | 3 | 0 | 3 | 100% |
| | Black | | | | | 1 | 1 | 0 | 0% |
| | Hispanic | | | | | 5 | 5 | 0 | 0% |
| Butler | White | | | | | 9 | 5 | 4 | 44% |
| | Unknown | 1 | 1 | 0 | 0% | 5 | 3 | 2 | 40% |
| | Black | | | | | 1 | 1 | 0 | 0% |
| | Hispanic | 9 | 3 | 6 | 67% | 73 | 47 | 26 | 36% |
| Colfax | White | 2 | 2 | 0 | 0% | 27 | 13 | 14 | 52% |
| | Unknown | 1 | 1 | 0 | 0% | 2 | 0 | 2 | 100% |
| | Hispanic | | | | | 2 | 2 | 0 | 0% |
| Hamilton | White | 2 | 2 | 0 | 0% | 42 | 30 | 12 | 29% |
| | Unknown | | | | | 2 | 1 | 1 | 50% |
| | Asian/P.I. | | | | | 1 | 0 | 1 | 100% |
| | Hispanic | | | | | 1 | 1 | 0 | 0% |
| Merrick | White | 2 | 2 | 0 | 0% | 18 | 5 | 13 | 72% |
| | Unknown | 1 | 1 | 0 | 0% | | | | |
| | Hispanic | | | | | 1 | 0 | 1 | 100% |
| Nance | White | 1 | 1 | 0 | 0% | 2 | 1 | 1 | 50% |
| | Unknown | | | | | 1 | 1 | 0 | 0% |
| | Black | | | | | 3 | 3 | 0 | 0% |
| | Hispanic | 2 | 1 | 1 | 50% | 60 | 40 | 20 | 33% |
| Platte | White | | | | | 98 | 62 | 36 | 37% |
| | Unknown | | | | | 15 | 11 | 4 | 27% |
| - | White | | | | | 2 | 0 | 2 | 100% |
| Polk | Unknown | | | | | 2 | 0 | 2 | 100% |
| | White | 2 | 2 | 0 | 0% | 23 | 4 | 19 | 83% |
| Saunders | Unknown | 1 | 1 | 0 | 0% | 6 | 2 | 4 | 67% |
| | Am. Indian | | | | | 1 | 0 | 1 | 100% |
| | Black | | | | | 1 | 0 | 1 | 100% |
| Seward | Hispanic | | | | | 3 | 1 | 2 | 67% |
| | White | 2 | 2 | 0 | 0% | 28 | 9 | 19 | 68% |
| | Unknown | | | | | 2 | 1 | 1 | 50% |

| | Juvenile Access to Counsel by County and Race/Ethnicity | | | | | | | | | | |
|-------------|--|-------------------------------------|--|------------|-----|----------------------|-----|-----|-------------------|--|--|
| | | | Criminal C | ourt Cases | 3 | Juvenile Court Cases | | | | | |
| County | Race/ Ethnicity | Total Criminal Court Cases | Criminal Without Coursel Counsel Coursel Coursel Counsel | | | | | | % With Counsel | | |
| | Black | | | | | 3 | 1 | 2 | 67% | | |
| York | Hispanic | | | | | 5 | 3 | 2 | 40% | | |
| TOIK | White | 5 | 4 | 1 | 20% | 30 | 13 | 17 | 57% | | |
| | Unknown | | | | | 6 | 3 | 3 | 50% | | |
| District To | otal | 31 | 23 | 8 | 26% | 491 | 271 | 220 | 45% | | |

Part (a) Juvenile Petitions and Adjudications

Nebraska Revised Statute 24-1007 (a) Juveniles prosecuted in juvenile court under subdivision (1), (2), (3)(b), or (4) of section 43-247, including the total number of filings and adjudications.

The Juvenile Petitions and Adjudications tables report the number of new juvenile cases and corresponding percent of adjudications by case type and demographic group for cases filed in 2018. The data consists of both county court and separate juvenile court cases. Only the most serious offense is counted for cases with multiple charges, pleas or findings. Cases are counted in the Admit column if at least one charge was admitted to in court. Supplemental petitions are not included in this data set. Cases filed in November or December of 2018 may not have reached the adjudication stage of proceedings. Juvenile cases where the age is unknown, if any, are included in the report.

| | Juvenile Petitions and Adjudication by Case Type District | | | | | | | | | | | | |
|--------------------|--|-------|------------|------------|----------------|-------|------------|-------|---------|------------|--------|-------|------------|
| Demo- | | Trat | ffic Offer | nse | Status Offense | | | Mis | sdemear | nor | Felony | | |
| graphic | Cohort | Cases | Admit | % Admit | Cases | Admit | % Admit | Cases | Admit | % Admit | Cases | Admit | % Admit |
| | 10 & under | 0 | 0 | 0% | 0 | 0 | 0% | 1 | 0 | 0% | 0 | 0 | 0% |
| | 11-13 | 0 | 0 | 0% | 11 | 5 | 45% | 27 | 17 | 63% | 4 | 2 | 50% |
| Age Group | 14-15 | 0 | 0 | 0% | 20 | 13 | 65% | 45 | 29 | 64% | 16 | 12 | 75% |
| Oroup | 16 | 1 | 1 | 100% | 12 | 5 | 42% | 53 | 28 | 53% | 8 | 7 | 88% |
| | 17 | 1 | 0 | 0% | 11 | 6 | 55% | 46 | 25 | 54% | 11 | 8 | 73% |
| | Female | 1 | 1 | 100% | 25 | 14 | 56% | 60 | 39 | 65% | 1 | 1 | 100% |
| Gender | Male | 1 | 0 | 0% | 29 | 15 | 52% | 107 | 58 | 54% | 37 | 27 | 73% |
| | Unknown | 0 | 0 | 0% | 0 | 0 | 0% | 5 | 2 | 40% | 1 | 1 | 100% |
| | Am. Indian | 0 | 0 | 0% | 0 | 0 | 0% | 6 | 3 | 50% | 4 | 3 | 75% |
| | Asian/P.I. | 0 | 0 | 0% | 0 | 0 | 0% | 2 | 2 | 100% | 0 | 0 | 0% |
| | Black | 0 | 0 | 0% | 0 | 0 | 0% | 7 | 5 | 71% | 1 | 1 | 100% |
| Race/ Ethnicity | Hispanic | 1 | 1 | 100% | 1 | 1 | 100% | 24 | 10 | 42% | 2 | 1 | 50% |
| _ a.m.o.ty | White | 0 | 0 | 0% | 12 | 7 | 58% | 45 | 24 | 53% | 13 | 11 | 85% |
| | Other | 0 | 0 | 0% | 0 | 0 | 0% | 1 | 1 | 100% | 0 | 0 | 0% |
| | Unknown | 1 | 0 | 0% | 41 | 21 | 51% | 87 | 54 | 62% | 19 | 13 | 68% |
| District T | otal | 2 | 1 | 50% | 54 | 29 | 54% | 172 | 99 | 58% | 39 | 29 | 74% |

| | | J | uvenil | | s and A ounty a | | | y Case ' | Гуре, | | | | |
|---------------|------------|-------|------------|------------|--------------------|----------|------------|----------|---------|------------|--------|-------|------------|
| | | Tra | ffic Offer | nse | Sta | tus Offe | nse | Mis | sdemear | nor | Felony | | |
| County | Age Group | Cases | Admit | % Admit | Cases | Admit | % Admit | Cases | Admit | % Admit | Cases | Admit | % Admit |
| | 11-13 | 0 | 0 | 0% | 1 | 0 | 0% | 6 | 1 | 17% | 0 | 0 | 0% |
| Duret | 14-15 | 0 | 0 | 0% | 3 | 1 | 33% | 4 | 1 | 25% | 1 | 0 | 0% |
| Burt | 16 | 0 | 0 | 0% | 0 | 0 | 0% | 5 | 4 | 80% | 0 | 0 | 0% |
| | 17 | 0 | 0 | 0% | 2 | 1 | 50% | 2 | 2 | 100% | 2 | 1 | 50% |
| | 10 & under | 0 | 0 | 0% | 0 | 0 | 0% | 1 | 0 | 0% | 0 | 0 | 0% |
| | 11-13 | 0 | 0 | 0% | 0 | 0 | 0% | 0 | 0 | 0% | 1 | 1 | 100% |
| Cedar | 14-15 | 0 | 0 | 0% | 0 | 0 | 0% | 2 | 1 | 50% | 1 | 1 | 100% |
| | 16 | 0 | 0 | 0% | 0 | 0 | 0% | 7 | 1 | 14% | 1 | 1 | 100% |
| | 17 | 0 | 0 | 0% | 0 | 0 | 0% | 8 | 1 | 12% | 0 | 0 | 0% |
| | 11-13 | 0 | 0 | 0% | 0 | 0 | 0% | 10 | 9 | 90% | 0 | 0 | 0% |
| Dalasta | 14-15 | 0 | 0 | 0% | 3 | 3 | 100% | 13 | 5 | 38% | 4 | 3 | 75% |
| Dakota | 16 | 0 | 0 | 0% | 0 | 0 | 0% | 8 | 4 | 50% | 0 | 0 | 0% |
| | 17 | 0 | 0 | 0% | 0 | 0 | 0% | 6 | 5 | 83% | 1 | 1 | 100% |
| | 11-13 | 0 | 0 | 0% | 0 | 0 | 0% | 2 | 2 | 100% | 0 | 0 | 0% |
| Dixon | 14-15 | 0 | 0 | 0% | 1 | 1 | 100% | 1 | 1 | 100% | 0 | 0 | 0% |
| | 16 | 1 | 1 | 100% | 0 | 0 | 0% | 0 | 0 | 0% | 0 | 0 | 0% |
| | 11-13 | 0 | 0 | 0% | 9 | 4 | 44% | 9 | 5 | 56% | 3 | 1 | 33% |
| Dadas | 14-15 | 0 | 0 | 0% | 13 | 8 | 62% | 24 | 20 | 83% | 5 | 4 | 80% |
| Dodge | 16 | 0 | 0 | 0% | 12 | 5 | 42% | 29 | 17 | 59% | 3 | 2 | 67% |
| | 17 | 1 | 0 | 0% | 8 | 5 | 62% | 23 | 13 | 57% | 7 | 5 | 71% |
| Thurston | 17 | 0 | 0 | 0% | 0 | 0 | 0% | 2 | 1 | 50% | 0 | 0 | 0% |
| | 11-13 | 0 | 0 | 0% | 1 | 1 | 100% | 0 | 0 | 0% | 0 | 0 | 0% |
| \\/a=b:t- | 14-15 | 0 | 0 | 0% | 0 | 0 | 0% | 1 | 1 | 100% | 5 | 4 | 80% |
| Washington | 16 | 0 | 0 | 0% | 0 | 0 | 0% | 4 | 2 | 50% | 4 | 4 | 100% |
| | 17 | 0 | 0 | 0% | 1 | 0 | 0% | 5 | 3 | 60% | 1 | 1 | 100% |
| District Tota | al | 2 | 1 | 50% | 54 | 29 | 54% | 172 | 99 | 58% | 39 | 29 | 74% |

| | | , | Juveni | | s and A County | | | y Case | Type, | | | | |
|---------------|------------------|-------|------------|------------|-------------------|----------------|------------|-------------|-------|------------|--------|-------|------------|
| | | Tra | ffic Offer | nse | Sta | Status Offense | | Misdemeanor | | | Felony | | |
| County | Gender | Cases | Admit | % Admit | Cases | Admit | % Admit | Cases | Admit | % Admit | Cases | Admit | % Admit |
| Desert | Female | 0 | 0 | 0% | 2 | 1 | 50% | 5 | 4 | 80% | 0 | 0 | 0% |
| Burt | Male | 0 | 0 | 0% | 4 | 1 | 25% | 12 | 4 | 33% | 3 | 1 | 33% |
| | Female | 0 | 0 | 0% | 0 | 0 | 0% | 5 | 2 | 40% | 0 | 0 | 0% |
| Cedar | Male | 0 | 0 | 0% | 0 | 0 | 0% | 9 | 0 | 0% | 3 | 3 | 100% |
| | Unknown | 0 | 0 | 0% | 0 | 0 | 0% | 4 | 1 | 25% | 0 | 0 | 0% |
| Dalasta | Female | 0 | 0 | 0% | 0 | 0 | 0% | 15 | 8 | 53% | 1 | 1 | 100% |
| Dakota | Male | 0 | 0 | 0% | 3 | 3 | 100% | 22 | 15 | 68% | 4 | 3 | 75% |
| | Female | 1 | 1 | 100% | 1 | 1 | 100% | 1 | 1 | 100% | 0 | 0 | 0% |
| Dixon | Male | 0 | 0 | 0% | 0 | 0 | 0% | 1 | 1 | 100% | 0 | 0 | 0% |
| | Unknown | 0 | 0 | 0% | 0 | 0 | 0% | 1 | 1 | 100% | 0 | 0 | 0% |
| 5 . | Female | 0 | 0 | 0% | 22 | 12 | 55% | 29 | 21 | 72% | 0 | 0 | 0% |
| Dodge | Male | 1 | 0 | 0% | 20 | 10 | 50% | 56 | 34 | 61% | 18 | 12 | 67% |
| Thurston | Female | 0 | 0 | 0% | 0 | 0 | 0% | 2 | 1 | 50% | 0 | 0 | 0% |
| | Female | 0 | 0 | 0% | 0 | 0 | 0% | 3 | 2 | 67% | 0 | 0 | 0% |
| Washington | Male | 0 | 0 | 0% | 2 | 1 | 50% | 7 | 4 | 57% | 9 | 8 | 89% |
| | Unknown | 0 | 0 | 0% | 0 | 0 | 0% | 0 | 0 | 0% | 1 | 1 | 100% |
| District Tota | District Total 2 | | | 50% | 54 | 29 | 54% | 172 | 99 | 58% | 39 | 29 | 74% |

| | | J | uvenil | | s and A | | | y Case ' ity | Туре, | | | | |
|---------------|------------|-------|-----------|------------|---------|----------------|------------|-----------------|---------|------------|--------|-------|------------|
| | | Tra | ffic Offe | nse | Sta | Status Offense | | | sdemear | nor | Felony | | |
| County | Race | Cases | Admit | % Admit | Cases | Admit | % Admit | Cases | Admit | % Admit | Cases | Admit | % Admit |
| | Am. Indian | 0 | 0 | 0% | 0 | 0 | 0% | 1 | 1 | 100% | 0 | 0 | 0% |
| | Black | 0 | 0 | 0% | 0 | 0 | 0% | 2 | 1 | 50% | 0 | 0 | 0% |
| Burt | Hispanic | 0 | 0 | 0% | 0 | 0 | 0% | 5 | 0 | 0% | 1 | 0 | 0% |
| | White | 0 | 0 | 0% | 6 | 2 | 33% | 8 | 6 | 75% | 2 | 1 | 50% |
| | Unknown | 0 | 0 | 0% | 0 | 0 | 0% | 1 | 0 | 0% | 0 | 0 | 0% |
| 0-4 | White | 0 | 0 | 0% | 0 | 0 | 0% | 17 | 3 | 18% | 3 | 3 | 100% |
| Cedar | Unknown | 0 | 0 | 0% | 0 | 0 | 0% | 1 | 0 | 0% | 0 | 0 | 0% |
| | Am. Indian | 0 | 0 | 0% | 0 | 0 | 0% | 4 | 2 | 50% | 4 | 3 | 75% |
| | Asian/P.I. | 0 | 0 | 0% | 0 | 0 | 0% | 2 | 2 | 100% | 0 | 0 | 0% |
| D. L. C. | Black | 0 | 0 | 0% | 0 | 0 | 0% | 5 | 4 | 80% | 0 | 0 | 0% |
| Dakota | Hispanic | 0 | 0 | 0% | 1 | 1 | 100% | 16 | 8 | 50% | 1 | 1 | 100% |
| | White | 0 | 0 | 0% | 2 | 2 | 100% | 9 | 6 | 67% | 0 | 0 | 0% |
| | Unknown | 0 | 0 | 0% | 0 | 0 | 0% | 1 | 1 | 100% | 0 | 0 | 0% |
| 5: | Hispanic | 1 | 1 | 100% | 0 | 0 | 0% | 0 | 0 | 0% | 0 | 0 | 0% |
| Dixon | White | 0 | 0 | 0% | 1 | 1 | 100% | 3 | 3 | 100% | 0 | 0 | 0% |
| | Hispanic | 0 | 0 | 0% | 0 | 0 | 0% | 2 | 2 | 100% | 0 | 0 | 0% |
| Dodge | White | 0 | 0 | 0% | 1 | 1 | 100% | 0 | 0 | 0% | 0 | 0 | 0% |
| | Unknown | 1 | 0 | 0% | 41 | 21 | 51% | 83 | 53 | 64% | 18 | 12 | 67% |
| Th(| Am. Indian | 0 | 0 | 0% | 0 | 0 | 0% | 1 | 0 | 0% | 0 | 0 | 0% |
| Thurston | White | 0 | 0 | 0% | 0 | 0 | 0% | 1 | 1 | 100% | 0 | 0 | 0% |
| | Black | 0 | 0 | 0% | 0 | 0 | 0% | 0 | 0 | 0% | 1 | 1 | 100% |
| | Hispanic | 0 | 0 | 0% | 0 | 0 | 0% | 1 | 0 | 0% | 0 | 0 | 0% |
| Washington | White | 0 | 0 | 0% | 2 | 1 | 50% | 7 | 5 | 71% | 8 | 7 | 88% |
| | Other | 0 | 0 | 0% | 0 | 0 | 0% | 1 | 1 | 100% | 0 | 0 | 0% |
| | Unknown | 0 | 0 | 0% | 0 | 0 | 0% | 1 | 0 | 0% | 1 | 1 | 100% |
| District Tota | ıl | 2 | 1 | 50% | 54 | 29 | 54% | 172 | 99 | 58% | 39 | 29 | 74% |

Part (b) Juveniles Prosecuted in Adult Criminal Court - Case Type

Nebraska Revised Statute 24-1007 (b) Juveniles prosecuted in adult criminal court for felonies, misdemeanors, and traffic offenses. The information shall include juveniles sentenced to terms in adult jails and prisons and juveniles placed on adult probation.

Juveniles Prosecuted in Adult Criminal Court tables consist of criminal and traffic cases in county court and criminal cases in district court that reached the point of sentencing in 2018. Cases with multiple charges are counted once per case and reported as the most severe offense. Cases for juveniles ages 13 and below must be filed and stay in juvenile court; however, judges have the authority to allow these cases in criminal court. Therefore, only juveniles ages 14 through 17 at the time of the offense appear in adult criminal court data, with rare exceptions.

| Juveniles Prosecuted in Adult Criminal Court by Case Type District | | | | | | | | | | |
|--|----------|----------------|---------------|----------------|---|----------------|---|--|--|--|
| | | All Cases | | Misder | neanor | Felony | | | | |
| Demographic | Cohort | Total Cases | % of Total | Total Cases | % of Total for Case Type Group | Total Cases | % of Total for Case Type Group | | | |
| Age Group | 14-15 | 2 | 14% | 1 | 9% | 1 | 33% | | | |
| | 16 | 1 | 7% | 1 | 9% | 0 | | | | |
| | 17 | 11 | 79% | 9 | 82% | 2 | 67% | | | |
| Gender | Female | 2 | 17% | 2 | 20% | 0 | | | | |
| | Male | 10 | 83% | 8 | 80% | 2 | 100% | | | |
| | Unknown | 2 | | 1 | | 1 | | | | |
| Race/Ethnicity | Black | 1 | 10% | 1 | 12% | 0 | | | | |
| | Hispanic | 2 | 20% | 2 | 25% | 0 | | | | |
| | White | 7 | 70% | 5 | 62% | 2 | 100% | | | |
| | Unknown | 4 | | 3 | | 1 | | | | |
| District Total | | 14 | 100% | 11 | 79% | 3 | 21% | | | |

| Juveniles Prosecuted in Adult Criminal Court by Case Type, County and Age Group | | | | | | | | | |
|---|-------|---|---|---|---|--|--|--|--|
| County Age Group All Cases Traffic Misdemeanor Felony | | | | | | | | | |
| | Group | # | # | # | # | | | | |
| Burt | 14-15 | 2 | 0 | 1 | 1 | | | | |
| Duit | 17 | 1 | 0 | 1 | 0 | | | | |
| Dakota | 17 | 6 | 0 | 5 | 1 | | | | |
| \/\ashington | 16 | 1 | 0 | 1 | 0 | | | | |
| Washington | 17 | 4 | 0 | 3 | 1 | | | | |
| District Total 14 0 11 3 | | | | | | | | | |

| Juveniles Prosecuted in Adult Criminal Court by Case Type, County and Gender | | | | | | | | | |
|--|---------|--------------|---------|-------------|--------|--|--|--|--|
| County | Gender | All Cases | Traffic | Misdemeanor | Felony | | | | |
| | | # | # | # | # | | | | |
| Burt | Male | 3 | 0 | 2 | 1 | | | | |
| | Female | 1 | 0 | 1 | 0 | | | | |
| Dakota | Male | 4 | 0 | 4 | 0 | | | | |
| | Unknown | 1 | 0 | 0 | 1 | | | | |
| | Female | 1 | 0 | 1 | 0 | | | | |
| Washington | Male | 3 | 0 | 2 | 1 | | | | |
| | Unknown | 1 | 0 | 1 | 0 | | | | |
| District Tota | I | 14 | 0 | 11 | 3 | | | | |

| Juveniles Prosecuted in Adult Criminal Court by Case Type, County and Race/Ethnicity | | | | | | | | | |
|--|----------|--------------|-------------|--------|--|--|--|--|--|
| County | Race | All Cases | Misdemeanor | Felony | | | | | |
| | | # | # | # | | | | | |
| Burt | White | 3 | 2 | 1 | | | | | |
| | Hispanic | 2 | 2 | 0 | | | | | |
| Dakota | White | 3 | 3 | 0 | | | | | |
| | Unknown | 1 | 0 | 1 | | | | | |
| | Black | 1 | 1 | 0 | | | | | |
| Washington | White | 1 | 0 | 1 | | | | | |
| | Unknown | 3 | 3 | 0 | | | | | |
| District Tota | ı | 14 | 11 | 3 | | | | | |

Part (b) Juveniles Prosecuted in Adult Criminal Court - Sentence

Nebraska Revised Statute 24-1007 (b) Juveniles prosecuted in adult criminal court for felonies, misdemeanors, and traffic offenses. The information shall include juveniles sentenced to terms in adult jails and prisons and juveniles placed on adult probation.

Juveniles Prosecuted in Adult Criminal Court tables include criminal and traffic cases in county court and criminal cases in district court that reached the point of sentencing in 2018. All sentencing types are included where multiple sentencing types occur within a case (ex. probation/jail). Age is calculated from the age at offense, not the age at sentencing.

| | Juveniles Prosecuted in Adult Criminal Court by Sentencing District | | | | | | | | | | |
|----------------|--|-----------------------|---------------|-----------------------|----------------|-----------------------|----------------|-----------------------|----------------|--|--|
| | | Total C | ases | Proba | ition | Ja | ail | Pris | son | | |
| Demographic | Cohort | Number of Cases | % of Total | Number of Cases | % of Cohort | Number of Cases | % of Cohort | Number of Cases | % of Cohort | | |
| | 14-15 | 2 | 14% | 1 | 50% | 0 | 0% | 1 | 50% | | |
| Age Group | 16 | 1 | 7% | 1 | 100% | 0 | 0% | 0 | 0% | | |
| | 17 | 11 | 79% | 6 | 55% | 5 | 45% | 0 | 0% | | |
| | Female | 2 | 17% | 2 | 100% | 0 | 0% | 0 | 0% | | |
| Gender | Male | 10 | 83% | 5 | 50% | 4 | 40% | 1 | 10% | | |
| | Unknown | 2 | | 1 | | 1 | | 0 | | | |
| | Black | 1 | 10% | 1 | 100% | 0 | 0% | 0 | 0% | | |
| Dogg/Ethnicity | Hispanic | 2 | 20% | 0 | 0% | 2 | 100% | 0 | 0% | | |
| Race/Ethnicity | White | 7 | 70% | 4 | 57% | 2 | 29% | 1 | 14% | | |
| | Unknown | 4 | | 3 | | 1 | | 0 | | | |
| Total Ca | ses | 14 | 100% | 8 | 57% | 5 | 36% | 1 | 7% | | |

Juveniles Prosecuted in Adult Criminal Court by County and Age Group Total Jail Prison Cases Probation Age County Number Number Number Group Number of of of of Cases Cases Cases Cases 14-15 2 0 1 1 Burt 17 1 1 0 0 Dakota 17 6 2 0 4 16 1 1 0 0 Washington 17 4 3 1 0 **District Total** 14 8 5 1

Juveniles Prosecuted in Adult Criminal Court by Sentence, County and Gender

| | | Total Cases | Probation | Jail | Prison |
|----------------|---------|-----------------------|-----------------|-----------------------|-----------------------|
| County | Gender | Number of Cases | Number of Cases | Number of Cases | Number of Cases |
| Burt | Male | 3 | 2 | 0 | 1 |
| | Female | 1 | 1 | 0 | 0 |
| Dakota | Male | 4 | 1 | 3 | 0 |
| | Unknown | 1 | 0 | 1 | 0 |
| | Female | 1 | 1 | 0 | 0 |
| Washington | Male | 3 | 2 | 1 | 0 |
| | Unknown | 1 | 1 | 0 | 0 |
| District Total | | 14 | 8 | 5 | 1 |

Juveniles Prosecuted in Adult Criminal Court by Sentence, County and Race/Ethnicity

| | | Total Cases | Probation | Jail | Prison |
|----------------|----------|-----------------------|-----------------|-----------------------|-----------------------|
| County | Race | Number of Cases | Number of Cases | Number of Cases | Number of Cases |
| Burt | White | 3 | 2 | 0 | 1 |
| | Hispanic | 2 | 0 | 2 | 0 |
| Dakota | White | 3 | 2 | 1 | 0 |
| | Unknown | 1 | 0 | 1 | 0 |
| | Black | 1 | 1 | 0 | 0 |
| Washington | White | 1 | 0 | 1 | 0 |
| | Unknown | 3 | 3 | 0 | 0 |
| District Total | | 14 | 8 | 5 | 1 |

Part (c) Motions to Transfer Cases and Cases Transferred

Nebraska Revised Statute 24-1007 (c) The number of motions to transfer and the number of cases transferred to adult court from juvenile court and from adult criminal court to juvenile court.

The data for Motions to Transfer Cases and Cases Transferred consists of county court and district court adult criminal cases and county court and separate juvenile court juvenile cases within the same county. Motions to transfer cases and cases transferred that were entered in 2018 were included in the file. Cases may have been filed previously and transferred in 2018. There can be multiple motions to transfer a case and all are reported; transfers occur once per case.

| | Motions to Transfer Courts and Transfers District | | | | | | | | | | | | | | |
|----------------|--|---|---------------|------------------------------|---------------|---|---------------|---------------------------|---------------|--|--|--|--|--|--|
| | | Juven | ile Cour | t to Adult Co | ourt | Adu | It Court | to Juvenile Cou | rt | | | | | | |
| Demographic | Cohort | Motion to Transfer Juv to Adult | % of Total | Transfers Juv to Adult | % of Total | Motion to Transfer Adult to Juv | % of Total | Transfers Adult to Juv | % of Total | | | | | | |
| Ago Croup | 16 | 0 | | 0 | | 1 | 33% | 0 | | | | | | | |
| Age Group | 17 | 2 | 100% | 0 | | 2 | 67% | 2 | 100% | | | | | | |
| Condon | Male | 2 | 100% | 0 | | 2 | 100% | 2 | 100% | | | | | | |
| Gender | Unknown | 0 | | 0 | | 1 | | 0 | | | | | | | |
| | Black | 1 | 50% | 0 | | 0 | | 0 | | | | | | | |
| D/[#:-i+- | Hispanic | 1 | 50% | 0 | | 1 | 50% | 0 | | | | | | | |
| Race/Ethnicity | White | 0 | | 0 | | 1 | 50% | 2 | 100% | | | | | | |
| | Unknown | 0 | | 0 | | 1 | | 0 | | | | | | | |
| District Total | | 2 | | 0 | | 3 | | 2 | | | | | | | |

| Mo | Motions to Transfer Courts and Transfers, County and Age Group | | | | | | | | | | | | |
|---------------|---|--------------------------|-------------------------|----------------------------------|---------------------|--|--|--|--|--|--|--|--|
| | | | le Court to It Court | Adult Court to Juvenile Court | | | | | | | | | |
| County | Age Group | Motion to Transfer | Cases Transfered | Motion to Transfer | Cases Transfered | | | | | | | | |
| Burt | 17 | 0 | 0 | 1 | 1 | | | | | | | | |
| Dakota | 16 | 0 | 0 | 1 | 0 | | | | | | | | |
| Dakola | 17 | 2 | 0 | 0 | 0 | | | | | | | | |
| Washington | 17 | 0 | 0 | 1 | 1 | | | | | | | | |
| District Tota | ıl | 2 | 0 | 3 | 2 | | | | | | | | |

| Ŋ | Motions to Transfer Courts and Transfers, County and Gender | | | | | | | | | | | | |
|---------------|--|--------------------------|-------------------------|----------------------------------|---------------------|--|--|--|--|--|--|--|--|
| | | | le Court to It Court | Adult Court to Juvenile Court | | | | | | | | | |
| County | Gender | Motion to Transfer | Cases Transfered | Motion to Transfer | Cases Transfered | | | | | | | | |
| Burt | Male | 0 | 0 | 1 | 1 | | | | | | | | |
| Dakota | Male | 2 | 0 | 1 | 0 | | | | | | | | |
| Washington | Male | 0 | 0 0 | | 1 | | | | | | | | |
| Washington | Unknown | 0 | 0 | 1 | 0 | | | | | | | | |
| District Tota | ıl | 2 | 0 | 3 | 2 | | | | | | | | |

| Ŋ | Motions to Transfer Courts and Transfers, County and Race/Ethnicity | | | | | | | | | | | | |
|---------------|--|--------------------------|-------------------------|--------------------------|---------------------------|--|--|--|--|--|--|--|--|
| | | | le Court to It Court | | ourt to Juvenile Court | | | | | | | | |
| County | Race/ Ethnicity | Motion to Transfer | Cases Transfered | Motion to Transfer | Cases Transfered | | | | | | | | |
| Burt | White | 0 | 0 | 1 | 1 | | | | | | | | |
| Dakota | Black | 1 | 0 | 0 | 0 | | | | | | | | |
| Dakola | Hispanic | 1 | 0 | 1 | 0 | | | | | | | | |
| Washington | White | 0 | 0 | 0 | 1 | | | | | | | | |
| vvasiiiigtoii | Unknown | 0 | 0 | 1 | 0 | | | | | | | | |
| District Tota | ıl | 2 | 0 | 3 | 2 | | | | | | | | |

Part (d) Juvenile Probation Activity

Nebraska Revised Statute 24-1007 (d) Juveniles placed on juvenile probation, the number of juveniles on probation in out-of-home care, the number of juveniles completing probation, the number of motions to revoke probation and probation revocations, and the average length of time on probation.

The Juvenile Probation Activity data is provided from the case management system, Nebraska Probation Application for Community Safety (NPACS). The table reports the number and percent of youth with various activity in 2018. Youth are counted once in each category, regardless of the number of out-of-home placements, motions to revoke, or cases they may have in the court system. Age groups are calculated specific to the activity as footnoted.

| | Juvenile Probation Activity District | | | | | | | | | | | | | |
|----------------|---|---------------|---------------|-----------------|---------------|---------------|---------------|---------------|---------------|-----------------|---------------|--|--|--|
| Damagraphia | Cabart | Place Prob | | Out-of Place | | Motic Rev | | Prob Revo | | Satisfa Rele | • | | | |
| Demographic | Cohort | # of Youth | % of Total | # of Youth | % of Total | # of Youth | % of Total | # of Youth | % of Total | # of Youth | % of Total | | | |
| | 11-13 | 34 | 11% | 10 | 6% | 6 | 4% | 0 | 0% | 36 | 11% | | | |
| | 14-15 | 78 | 26% | 44 | 26% | 32 | 22% | 0 | 0% | 80 | 24% | | | |
| Age Group | 16 | 74 | 25% | 38 | 23% | 22 | 15% | 6 | 33% | 104 | 32% | | | |
| | 17 | 90 | 30% | 54 | 32% | 42 | 29% | 4 | 22% | 90 | 27% | | | |
| | 18 | 20 | 7% | 22 | 13% | 42 | 29% | 8 | 44% | 20 | 6% | | | |
| Gender | Female | 120 | 41% | 50 | 30% | 36 | 25% | 6 | 33% | 140 | 42% | | | |
| Gender | Male | 176 | 59% | 118 | 70% | 108 | 75% | 12 | 67% | 190 | 58% | | | |
| Race | Hispanic | 72 | 24% | 30 | 18% | 24 | 17% | 0 | 0% | 64 | 19% | | | |
| Race | Not Hispanic | 224 | 76% | 138 | 82% | 120 | 83% | 18 | 100% | 266 | 81% | | | |
| Ethnicity | Hispanic | 72 | 24% | 30 | 18% | 24 | 17% | 0 | 0% | 64 | 19% | | | |
| Ethnicity | Not Hispanic | 224 | 76% | 138 | 82% | 120 | 83% | 18 | 100% | 266 | 81% | | | |
| District Total | | 296 | 100% | 168 | 100% | 144 | 100% | 18 | 100% | 330 | 100% | | | |

^{1.} Age at which the probation term began. 2. Age at the first admission to out-of-home placement. 3. Age as of the file date for motion to revoke. 4. Age as of the disposition date for motion to revoke. 5. Age as of the disposition date for discharge from probation.

Part (d) Juvenile Probation - Youth Risk Level and Length of Probation

Nebraska Revised Statute 24-1007 (d) Juveniles placed on juvenile probation, the number of juveniles on probation in out-of-home care, the number of juveniles completing probation, the number of motions to revoke probation and probation revocations, and the average length of time on probation.

Youth Level of Service/Case Management Inventory (YLS/CMI) is an assessment tool used to determine the level of risk and appropriate placement for youth on probation. The following table shows the classification results of youth upon entry and exit from probation. Youth that are determined to be low or moderate low risk go through Juvenile Community-Based Resource (JCBR/Low/Moderate Low), those determined to be high or moderate high risk go through Juvenile Community-Based Intervention (JCBI/High/Moderate HighRisk)

| | | Youth Ris | outh Risk Levels and Length of Probation | | | | | | | | |
|------------------|--------------|----------------------------------|--|--------------------|--------------|------------------------------------|--------------------|----------------|--------------------|--|--|
| | | In | itial Risl | < Level | | Final Risk | Level | | ength of pation | | |
| Demo- graphic | Cohort | JCBR/ Low/ Moderate Low | JCBI/ High | No Assessment** | JCBR/ Low | JCBI/ High/ Moderate High | No Assessment** | Total Youth | Months | | |
| | 11-13 | 11 | 5 | 1 | 2 | 1 | 0 | 3 | 12.0 | | |
| | 14-15 | 18 | 20 | 1 | 20 | 5 | 2 | 27 | 10.6 | | |
| Age Group | 16 | 20 | 15 | 2 | 9 | 4 | 1 | 14 | 12.9 | | |
| | 17 | 20 | 24 | 1 | 27 | 14 | 1 | 42 | 11.1 | | |
| | 18 | 4 | 4 | 2 | 39 | 27 | 1 | 67 | 18.8 | | |
| Gender | Female | 32 | 25 | 3 | 46 | 19 | 2 | 67 | 12.2 | | |
| Gender | Male | 41 | 43 | 4 | 51 | 32 | 3 | 86 | 16.4 | | |
| | Am. Indian | 3 | 5 | 2 | 6 | 9 | 1 | 16 | 17.7 | | |
| | Asian/P.I. | 2 | 2 | 1 | 1 | 0 | 1 | 2 | 27.0 | | |
| Race | Black | 6 | 3 | 1 | 5 | 2 | 1 | 8 | 13.8 | | |
| | White | 56 | 53 | 3 | 80 | 37 | 2 | 119 | 13.7 | | |
| | Other 6 5 | | 0 | 5 | 3 | 0 | 8 | 19.1 | | | |
| Cthnicity. | Hispanic | 18 | 18 | 0 | 19 | 9 | 0 | 28 | 13.6 | | |
| Ethnicity | Not Hispanic | 55 | 50 | 7 | 78 | 42 | 5 | 125 | 14.8 | | |
| District Tot | al | 73 | 68 | 7 | 97 | 51 | 5 | 153 | 14.6 | | |

^{*} The Juvenile Court's jurisdicition terminates at the age of majority. The age group for 18 year olds average length of probation includes 18 and 19 year olds.

The Juvenile Court's jurisdiction terminates at the age of majority. The age group for 18 year olds average length of probation includes 18 and 19 year olds.

^{**} No YLS/CMI assessment completed prior to termination of probation due to a brief probation term or successful completion of pre-dispositional services.1 Age at which probation term began.2 Age as of the disposition date for discharge from probation 3 Age as of the disposition date for discharge from probation

^{**} No YLS/CMI assessment completed prior to termination of probation due to a brief probation term or successful completion of pre-dispositional services. 1 Age at which probation term began. 2 Age as of the disposition date for discharge from probation. 3 Age as of the disposition date for discharge from probation.

Part (e) Juveniles Access to Counsel

Nebraska Revised Statute 24-1007 (e) juveniles with and without access to counsel in juvenile and adult court, both appointed and retained.

The Juveniles Access to Counsel table displays the percent of juveniles represented by an attorney in criminal cases from county court and district court and juvenile cases from county court and separate juvenile court. Data includes new cases filed and cases transferred from one county to another during calendar year 2018. Cases filed in 2018 may not have reached the sentencing/adjudication stage of proceedings.

| | Juvenile Access to Counsel District | | | | | | | | | | | | |
|----------------|--|-------------------------------------|-------------------------|-------------------|-------------------|-------------------------------------|-------------------------|-------------------|-------------------|--|--|--|--|
| | | | Criminal C | ourt Cases | • | | Juvenile C | ourt Cases | • | | | | |
| Demographic | Cohort | Total Criminal Court Cases | # Without Counsel | # With Counsel | % With Counsel | Total Juvenile Court Cases | # Without Counsel | # With Counsel | % With Counsel | | | | |
| | 10 & under | | | | | 1 | 1 | 0 | 0% | | | | |
| | 11-13 | 3 | 1 | 2 | 67% | 52 | 14 | 38 | 73% | | | | |
| Age Group | 14-15 | 9 | 7 | 2 | 22% | 102 | 30 | 72 | 71% | | | | |
| | 16 | 18 | 15 | 3 | 17% | 84 | 37 | 47 | 56% | | | | |
| | 17 | 51 | 35 | 16 | 31% | 77 | 34 | 43 | 56% | | | | |
| | Female | 19 | 16 | 3 | 16% | 104 | 46 | 58 | 56% | | | | |
| Gender | Male | 53 | 40 | 13 | 25% | 205 | 66 | 139 | 68% | | | | |
| | Unknown | 9 | 2 | 7 | 78% | 7 | 4 | 3 | 43% | | | | |
| | Am. Indian | | | | | 11 | 2 | 9 | 82% | | | | |
| | Asian/P.I. | | | | | 2 | 0 | 2 | 100% | | | | |
| | Black | 3 | 3 | 0 | 0% | 10 | 3 | 7 | 70% | | | | |
| Race/Ethnicity | Hispanic | 19 | 14 | 5 | 26% | 29 | 14 | 15 | 52% | | | | |
| | White | 43 | 34 | 9 | 21% | 79 | 45 | 34 | 43% | | | | |
| | Other | | | | | 1 | 0 | 1 | 100% | | | | |
| | Unknown | 16 | 7 | 9 | 56% | 184 | 52 | 132 | 72% | | | | |
| District Total | | 81 | 58 | 23 | 28% | 316 | 116 | 200 | 63% | | | | |

| | Juvenile Access to Counsel by County and Age Group | | | | | | | | | | | | |
|---------------|---|-------------------------------------|-------------------------|-------------------|-------------------|-------------------------------------|-------------------------|-------------------|-------------------|--|--|--|--|
| | | | Criminal C | ourt Cases | 3 | | Juvenile C | ourt Cases | ; | | | | |
| County | Age Group | Total Criminal Court Cases | # Without Counsel | # With Counsel | % With Counsel | Total Juvenile Court Cases | # Without Counsel | # With Counsel | % With Counsel | | | | |
| | 11-13 | | | | | 8 | 6 | 2 | 25% | | | | |
| Doort | 14-15 | 3 | 2 | 1 | 33% | 9 | 6 | 3 | 33% | | | | |
| Burt | 16 | | | | | 6 | 2 | 4 | 67% | | | | |
| | 17 | 6 | 4 | 2 | 33% | 6 | 3 | 3 | 50% | | | | |
| | 10 & under | | | | | 1 | 1 | 0 | 0% | | | | |
| | 11-13 | | | | | 1 | 0 | 1 | 100% | | | | |
| Cedar | 14-15 | | | | | 3 | 1 | 2 | 67% | | | | |
| | 16 | 3 | 3 | 0 | 0% | 8 | 7 | 1 | 12% | | | | |
| | 17 | | | | | 10 | 8 | 2 | 20% | | | | |
| | 11-13 | 1 | 1 | 0 | 0% | 10 | 0 | 10 | 100% | | | | |
| Dakota | 14-15 | 2 | 2 | 0 | 0% | 23 | 6 | 17 | 74% | | | | |
| Бакота | 16 | 2 | 0 | 2 | 100% | 8 | 4 | 4 | 50% | | | | |
| | 17 | 13 | 6 | 7 | 54% | 8 | 2 | 6 | 75% | | | | |
| | 11-13 | | | | | 2 | 2 | 0 | 0% | | | | |
| Diver | 14-15 | | | | | 3 | 1 | 2 | 67% | | | | |
| Dixon | 16 | | | | | 1 | 1 | 0 | 0% | | | | |
| | 17 | 1 | 1 | 0 | 0% | 1 | 0 | 1 | 100% | | | | |
| | 11-13 | | | | | 30 | 6 | 24 | 80% | | | | |
| Dadaa | 14-15 | 1 | 0 | 1 | 100% | 57 | 14 | 43 | 75% | | | | |
| Dodge | 16 | 5 | 5 | 0 | 0% | 51 | 16 | 35 | 69% | | | | |
| | 17 | 14 | 12 | 2 | 14% | 43 | 15 | 28 | 65% | | | | |
| Thurston | 16 | | | | | 2 | 2 | 0 | 0% | | | | |
| Thurston | 17 | | | | | 2 | 2 | 0 | 0% | | | | |
| | 11-13 | 2 | 0 | 2 | 100% | 1 | 0 | 1 | 100% | | | | |
| \\/ooh:==t== | 14-15 | 3 | 3 | 0 | 0% | 7 | 2 | 5 | 71% | | | | |
| Washington | 16 | 8 | 7 | 1 | 12% | 8 | 5 | 3 | 38% | | | | |
| | 17 | 17 | 12 | 5 | 29% | 7 | 4 | 3 | 43% | | | | |
| District Tota | ıl | 81 | 58 | 23 | 28% | 316 | 116 | 200 | 63% | | | | |

| | | | | le Access ounty an | | | | | |
|---------------|---------|-------------------------------------|-------------------------|-----------------------|-------------------|-------------------------------------|-------------------------|-------------------|-------------------|
| | | | Criminal C | ourt Cases | ; | | Juvenile C | ourt Cases | ; |
| County | Gender | Total Criminal Court Cases | # Without Counsel | # With Counsel | % With Counsel | Total Juvenile Court Cases | # Without Counsel | # With Counsel | % With Counsel |
| Desert | Female | 2 | 1 | 1 | 50% | 7 | 2 | 5 | 71% |
| Burt | Male | 7 | 5 | 2 | 29% | 22 | 15 | 7 | 32% |
| | Female | | | | | 6 | 5 | 1 | 17% |
| Cedar | Male | 3 | 3 | 0 | 0% | 12 | 9 | 3 | 25% |
| | Unknown | | | | | 5 | 3 | 2 | 40% |
| | Female | 4 | 3 | 1 | 25% | 18 | 5 | 13 | 72% |
| Dakota | Male | 12 | 6 | 6 | 50% | 31 | 7 | 24 | 77% |
| | Unknown | 2 | 0 | 2 | 100% | | | | |
| | Female | 1 | 1 | 0 | 0% | 4 | 2 | 2 | 50% |
| Dixon | Male | | | | | 2 | 1 | 1 | 50% |
| | Unknown | | | | | 1 | 1 | 0 | 0% |
| | Female | 6 | 5 | 1 | 17% | 63 | 27 | 36 | 57% |
| Dodge | Male | 12 | 12 | 0 | 0% | 118 | 24 | 94 | 80% |
| | Unknown | 2 | 0 | 2 | 100% | | | | |
| Thurston | Female | | | | | 3 | 3 | 0 | 0% |
| Thurston | Male | | | | | 1 | 1 | 0 | 0% |
| | Female | 6 | 6 | 0 | 0% | 3 | 2 | 1 | 33% |
| Washington | Male | 19 | 14 | 5 | 26% | 19 | 9 | 10 | 53% |
| | Unknown | 5 | 2 | 3 | 60% | 1 | 0 | 1 | 100% |
| District Tota | ıl | 81 | 58 | 23 | 28% | 316 | 116 | 200 | 63% |

| | | | Juvenil by Count | | to Couns | | | | |
|---------------|--------------------|-------------------------------------|-------------------------|-------------------|----------------|-------------------------------------|-------------------------|-------------------|-------------------|
| | | | Criminal C | • | · · | | Juvenile C | ourt Cases | . |
| County | Race/ Ethnicity | Total Criminal Court Cases | # Without Counsel | # With Counsel | % With Counsel | Total Juvenile Court Cases | # Without Counsel | # With Counsel | % With Counsel |
| | Am. Indian | | | | | 1 | 0 | 1 | 100% |
| | Black | | | | | 2 | 1 | 1 | 50% |
| Burt | Hispanic | 2 | 2 | 0 | 0% | 6 | 5 | 1 | 17% |
| | White | 6 | 4 | 2 | 33% | 19 | 10 | 9 | 47% |
| | Unknown | 1 | 0 | 1 | 100% | 1 | 1 | 0 | 0% |
| Cadan | White | 3 | 3 | 0 | 0% | 22 | 16 | 6 | 27% |
| Cedar | Unknown | | | | | 1 | 1 | 0 | 0% |
| | Am. Indian | | | | | 9 | 1 | 8 | 89% |
| | Asian/P.I. | | | | | 2 | 0 | 2 | 100% |
| D.L.C. | Black | 1 | 1 | 0 | 0% | 6 | 2 | 4 | 67% |
| Dakota | Hispanic | 10 | 6 | 4 | 40% | 19 | 5 | 14 | 74% |
| | White | 5 | 2 | 3 | 60% | 12 | 4 | 8 | 67% |
| | Unknown | 2 | 0 | 2 | 100% | 1 | 0 | 1 | 100% |
| Divon | Hispanic | | | | | 1 | 1 | 0 | 0% |
| Dixon | White | 1 | 1 | 0 | 0% | 6 | 3 | 3 | 50% |
| | Black | | | | | 1 | 0 | 1 | 100% |
| Dadas | Hispanic | 6 | 5 | 1 | 17% | 2 | 2 | 0 | 0% |
| Dodge | White | 12 | 12 | 0 | 0% | 1 | 1 | 0 | 0% |
| | Unknown | 2 | 0 | 2 | 100% | 177 | 48 | 129 | 73% |
| | Am. Indian | | | | | 1 | 1 | 0 | 0% |
| Thurston | White | | | | | 2 | 2 | 0 | 0% |
| | Unknown | | | | | 1 | 1 | 0 | 0% |
| | Black | 2 | 2 | 0 | 0% | 1 | 0 | 1 | 100% |
| | Hispanic | 1 | 1 | 0 | 0% | 1 | 1 | 0 | 0% |
| Washington | White | 16 | 12 | 4 | 25% | 17 | 9 | 8 | 47% |
| | Other | | | | | 1 | 0 | 1 | 100% |
| | Unknown | 11 | 7 | 4 | 36% | 3 | 1 | 2 | 67% |
| District Tota | ıl | 81 | 58 | 23 | 28% | 316 | 116 | 200 | 63% |

Part (a) Juvenile Petitions and Adjudications

Nebraska Revised Statute 24-1007 (a) Juveniles prosecuted in juvenile court under subdivision (1), (2), (3)(b), or (4) of section 43-247, including the total number of filings and adjudications.

The Juvenile Petitions and Adjudications tables report the number of new juvenile cases and corresponding percent of adjudications by case type and demographic group for cases filed in 2018. The data consists of both county court and separate juvenile court cases. Only the most serious offense is counted for cases with multiple charges, pleas or findings. Cases are counted in the Admit column if at least one charge was admitted to in court. Supplemental petitions are not included in this data set. Cases filed in November or December of 2018 may not have reached the adjudication stage of proceedings. Juvenile cases where the age is unknown, if any, are included in the report.

| | | J | uvenil | e Petiti | | d Adju Distric | | n by Ca | ise Typ | e | | | |
|--------------------|------------|-------|-----------|------------|-------|-------------------|------------|---------|---------|------------|-------|--------|------------|
| Dama | | Tra | ffic Offe | nse | Sta | tus Offe | nse | Mis | sdemear | nor | | Felony | |
| Demo- graphic | Cohort | Cases | Admit | % Admit | Cases | Admit | % Admit | Cases | Admit | % Admit | Cases | Admit | % Admit |
| | 11-13 | 0 | 0 | 0% | 2 | 2 | 100% | 19 | 17 | 89% | 3 | 2 | 67% |
| Age | 14-15 | 0 | 0 | 0% | 6 | 6 | 100% | 85 | 73 | 86% | 7 | 5 | 71% |
| Group | 16 | 1 | 1 | 100% | 5 | 5 | 100% | 80 | 71 | 89% | 3 | 3 | 100% |
| | 17 | 1 | 1 | 100% | 2 | 1 | 50% | 79 | 66 | 84% | 2 | 1 | 50% |
| | Female | 1 | 1 | 100% | 8 | 7 | 88% | 78 | 68 | 87% | 6 | 6 | 100% |
| Gender | Male | 1 | 1 | 100% | 7 | 7 | 100% | 174 | 149 | 86% | 9 | 5 | 56% |
| | Unknown | 0 | 0 | 0% | 0 | 0 | 0% | 11 | 10 | 91% | 0 | 0 | 0% |
| | Am. Indian | 0 | 0 | 0% | 0 | 0 | 0% | 7 | 6 | 86% | 0 | 0 | 0% |
| | Asian/P.I. | 0 | 0 | 0% | 0 | 0 | 0% | 1 | 1 | 100% | 0 | 0 | 0% |
| | Black | 0 | 0 | 0% | 2 | 2 | 100% | 10 | 9 | 90% | 3 | 2 | 67% |
| Race/ Ethnicity | Hispanic | 0 | 0 | 0% | 5 | 4 | 80% | 55 | 45 | 82% | 1 | 1 | 100% |
| _ annoity | White | 2 | 2 | 100% | 5 | 5 | 100% | 141 | 128 | 91% | 8 | 6 | 75% |
| | Other | 0 | 0 | 0% | 0 | 0 | 0% | 7 | 6 | 86% | 0 | 0 | 0% |
| | Unknown | 0 | 0 | 0% | 3 | 3 | 100% | 42 | 32 | 76% | 3 | 2 | 67% |
| District T | otal | 2 | 2 | 100% | 15 | 14 | 93% | 263 | 227 | 86% | 15 | 11 | 73% |

| | | | Juve | nile Ca | | | dication Age Gro | n by Ca oup | se Typ | e, | | | |
|------------|--------------|-------|-----------|------------|-------|----------|---------------------|----------------|---------|------------|-------|--------|------------|
| | Δ =: - | Tra | ffic Offe | nse | Sta | tus Offe | nse | Mis | sdemear | nor | | Felony | |
| County | Age Group | Cases | Admit | % Admit | Cases | Admit | % Admit | Cases | Admit | % Admit | Cases | Admit | % Admit |
| | 11-13 | 0 | 0 | 0% | 1 | 1 | 100% | 2 | 1 | 50% | 2 | 1 | 50% |
| Antolono | 14-15 | 0 | 0 | 0% | 2 | 2 | 100% | 9 | 8 | 89% | 1 | 1 | 100% |
| Antelope | 16 | 0 | 0 | 0% | 2 | 2 | 100% | 5 | 5 | 100% | 1 | 1 | 100% |
| | 17 | 0 | 0 | 0% | 0 | 0 | 0% | 7 | 7 | 100% | 0 | 0 | 0% |
| | 14-15 | 0 | 0 | 0% | 1 | 1 | 100% | 9 | 8 | 89% | 1 | 1 | 100% |
| Cuming | 16 | 0 | 0 | 0% | 0 | 0 | 0% | 5 | 4 | 80% | 0 | 0 | 0% |
| | 17 | 0 | 0 | 0% | 0 | 0 | 0% | 6 | 6 | 100% | 1 | 0 | 0% |
| | 14-15 | 0 | 0 | 0% | 0 | 0 | 0% | 1 | 1 | 100% | 0 | 0 | 0% |
| Knox | 16 | 1 | 1 | 100% | 0 | 0 | 0% | 8 | 8 | 100% | 0 | 0 | 0% |
| | 17 | 1 | 1 | 100% | 0 | 0 | 0% | 3 | 3 | 100% | 0 | 0 | 0% |
| | 11-13 | 0 | 0 | 0% | 0 | 0 | 0% | 13 | 13 | 100% | 0 | 0 | 0% |
| Madiaaa | 14-15 | 0 | 0 | 0% | 2 | 2 | 100% | 39 | 34 | 87% | 3 | 3 | 100% |
| Madison | 16 | 0 | 0 | 0% | 3 | 3 | 100% | 44 | 42 | 95% | 2 | 2 | 100% |
| | 17 | 0 | 0 | 0% | 2 | 1 | 50% | 45 | 37 | 82% | 0 | 0 | 0% |
| | 11-13 | 0 | 0 | 0% | 0 | 0 | 0% | 1 | 1 | 100% | 0 | 0 | 0% |
| Pierce | 14-15 | 0 | 0 | 0% | 0 | 0 | 0% | 0 | 0 | 0% | 1 | 0 | 0% |
| | 17 | 0 | 0 | 0% | 0 | 0 | 0% | 1 | 0 | 0% | 0 | 0 | 0% |
| | 11-13 | 0 | 0 | 0% | 1 | 1 | 100% | 2 | 1 | 50% | 0 | 0 | 0% |
| Stanton | 14-15 | 0 | 0 | 0% | 0 | 0 | 0% | 23 | 20 | 87% | 0 | 0 | 0% |
| Stanton | 16 | 0 | 0 | 0% | 0 | 0 | 0% | 14 | 12 | 86% | 0 | 0 | 0% |
| | 17 | 0 | 0 | 0% | 0 | 0 | 0% | 11 | 10 | 91% | 0 | 0 | 0% |
| | 11-13 | 0 | 0 | 0% | 0 | 0 | 0% | 1 | 1 | 100% | 1 | 1 | 100% |
| Wayne | 14-15 | 0 | 0 | 0% | 1 | 1 | 100% | 4 | 2 | 50% | 1 | 0 | 0% |
| vvayile | 16 | 0 | 0 | 0% | 0 | 0 | 0% | 4 | 0 | 0% | 0 | 0 | 0% |
| | 17 | 0 | 0 | 0% | 0 | 0 | 0% | 6 | 3 | 50% | 1 | 1 | 100% |
| District T | otal | 2 | 2 | 100% | 15 | 14 | 93% | 263 | 227 | 86% | 15 | 11 | 73% |

| | Juvenile Cases and Adjudication by Case Type, County and Gender | | | | | | | | | | | | |
|------------|--|-----------------|-------|----------------|-------|-------------|------------|-------|-------|------------|-------|-------|------------|
| | | Traffic Offense | | Status Offense | | Misdemeanor | | | | Felony | | | |
| County | Gender | Cases | Admit | % Admit | Cases | Admit | % Admit | Cases | Admit | % Admit | Cases | Admit | % Admit |
| Antolono | Female | 0 | 0 | 0% | 1 | 1 | 100% | 5 | 4 | 80% | 1 | 1 | 100% |
| Antelope | Male | 0 | 0 | 0% | 4 | 4 | 100% | 18 | 17 | 94% | 3 | 2 | 67% |
| Cuming | Female | 0 | 0 | 0% | 1 | 1 | 100% | 5 | 5 | 100% | 1 | 1 | 100% |
| | Male | 0 | 0 | 0% | 0 | 0 | 0% | 14 | 12 | 86% | 1 | 0 | 0% |
| | Unknown | 0 | 0 | 0% | 0 | 0 | 0% | 1 | 1 | 100% | 0 | 0 | 0% |
| | Female | 1 | 1 | 100% | 0 | 0 | 0% | 3 | 3 | 100% | 0 | 0 | 0% |
| Knox | Male | 1 | 1 | 100% | 0 | 0 | 0% | 8 | 8 | 100% | 0 | 0 | 0% |
| | Unknown | 0 | 0 | 0% | 0 | 0 | 0% | 1 | 1 | 100% | 0 | 0 | 0% |
| NA-alia-a- | Female | 0 | 0 | 0% | 5 | 4 | 80% | 43 | 39 | 91% | 4 | 4 | 100% |
| Madison | Male | 0 | 0 | 0% | 2 | 2 | 100% | 98 | 87 | 89% | 1 | 1 | 100% |
| Pierce | Male | 0 | 0 | 0% | 0 | 0 | 0% | 2 | 1 | 50% | 1 | 0 | 0% |
| | Female | 0 | 0 | 0% | 1 | 1 | 100% | 16 | 16 | 100% | 0 | 0 | 0% |
| Stanton | Male | 0 | 0 | 0% | 0 | 0 | 0% | 25 | 19 | 76% | 0 | 0 | 0% |
| | Unknown | 0 | 0 | 0% | 0 | 0 | 0% | 9 | 8 | 89% | 0 | 0 | 0% |
| VAZ | Female | 0 | 0 | 0% | 0 | 0 | 0% | 6 | 1 | 17% | 0 | 0 | 0% |
| Wayne | Male | 0 | 0 | 0% | 1 | 1 | 100% | 9 | 5 | 56% | 3 | 2 | 67% |
| District T | otal | 2 | 2 | 100% | 15 | 14 | 93% | 263 | 227 | 86% | 15 | 11 | 73% |

| | | | Juven | | es and <i>I</i> unty an | | | by Case icity | e Type, | | | | |
|------------|------------|-------|-----------|------------|----------------------------|----------|------------|------------------|---------|------------|-------|--------|-----------|
| | | Tra | ffic Offe | nse | Sta | tus Offe | nse | Mis | sdemear | nor | | Felony | |
| County | Race | Cases | Admit | % Admit | Cases | Admit | % Admit | Cases | Admit | % Admit | Cases | Admit | % Admi |
| Antelope | Black | 0 | 0 | 0% | 2 | 2 | 100% | 3 | 3 | 100% | 2 | 1 | 50% |
| Antelope | White | 0 | 0 | 0% | 3 | 3 | 100% | 20 | 18 | 90% | 2 | 2 | 100% |
| Cumina | Hispanic | 0 | 0 | 0% | 0 | 0 | 0% | 4 | 4 | 100% | 0 | 0 | 0% |
| Cuming | White | 0 | 0 | 0% | 1 | 1 | 100% | 16 | 14 | 88% | 2 | 1 | 50% |
| | Hispanic | 0 | 0 | 0% | 0 | 0 | 0% | 1 | 1 | 100% | 0 | 0 | 0% |
| Knox | White | 2 | 2 | 100% | 0 | 0 | 0% | 10 | 10 | 100% | 0 | 0 | 0% |
| | Unknown | 0 | 0 | 0% | 0 | 0 | 0% | 1 | 1 | 100% | 0 | 0 | 0% |
| Madison | Am. Indian | 0 | 0 | 0% | 0 | 0 | 0% | 7 | 6 | 86% | 0 | 0 | 0% |
| | Asian/P.I. | 0 | 0 | 0% | 0 | 0 | 0% | 1 | 1 | 100% | 0 | 0 | 0% |
| | Black | 0 | 0 | 0% | 0 | 0 | 0% | 6 | 5 | 83% | 0 | 0 | 0% |
| | Hispanic | 0 | 0 | 0% | 3 | 2 | 67% | 37 | 33 | 89% | 1 | 1 | 100% |
| | White | 0 | 0 | 0% | 1 | 1 | 100% | 50 | 49 | 98% | 2 | 2 | 100% |
| | Other | 0 | 0 | 0% | 0 | 0 | 0% | 5 | 5 | 100% | 0 | 0 | 0% |
| | Unknown | 0 | 0 | 0% | 3 | 3 | 100% | 35 | 27 | 77% | 2 | 2 | 100% |
| Pierce | White | 0 | 0 | 0% | 0 | 0 | 0% | 2 | 1 | 50% | 0 | 0 | 0% |
| rieice | Unknown | 0 | 0 | 0% | 0 | 0 | 0% | 0 | 0 | 0% | 1 | 0 | 0% |
| | Black | 0 | 0 | 0% | 0 | 0 | 0% | 1 | 1 | 100% | 0 | 0 | 0% |
| | Hispanic | 0 | 0 | 0% | 1 | 1 | 100% | 4 | 4 | 100% | 0 | 0 | 0% |
| Stanton | White | 0 | 0 | 0% | 0 | 0 | 0% | 38 | 33 | 87% | 0 | 0 | 0% |
| | Other | 0 | 0 | 0% | 0 | 0 | 0% | 2 | 1 | 50% | 0 | 0 | 0% |
| | Unknown | 0 | 0 | 0% | 0 | 0 | 0% | 5 | 4 | 80% | 0 | 0 | 0% |
| | Black | 0 | 0 | 0% | 0 | 0 | 0% | 0 | 0 | 0% | 1 | 1 | 100% |
| Moves | Hispanic | 0 | 0 | 0% | 1 | 1 | 100% | 9 | 3 | 33% | 0 | 0 | 0% |
| Wayne | White | 0 | 0 | 0% | 0 | 0 | 0% | 5 | 3 | 60% | 2 | 1 | 50% |
| | Unknown | 0 | 0 | 0% | 0 | 0 | 0% | 1 | 0 | 0% | 0 | 0 | 0% |
| District T | otal | 2 | 2 | 100% | 15 | 14 | 93% | 263 | 227 | 86% | 15 | 11 | 73% |

Part (b) Juveniles Prosecuted in Adult Criminal Court - Case Type

Nebraska Revised Statute 24-1007 (b) Juveniles prosecuted in adult criminal court for felonies, misdemeanors, and traffic offenses. The information shall include juveniles sentenced to terms in adult jails and prisons and juveniles placed on adult probation.

Juveniles Prosecuted in Adult Criminal Court tables consist of criminal and traffic cases in county court and criminal cases in district court that reached the point of sentencing in 2018. Cases with multiple charges are counted once per case and reported as the most severe offense. Cases for juveniles ages 13 and below must be filed and stay in juvenile court; however, judges have the authority to allow these cases in criminal court. Therefore, only juveniles ages 14 through 17 at the time of the offense appear in adult criminal court data, with rare exceptions.

| Juveniles Prosecuted in Adult Criminal Court by Case Type District | | | | | | | | | | |
|--|---------|----------------|---------------|----------------|---|--|--|--|--|--|
| | | All C | ases | Fel | Felony | | | | | |
| Demographic | Cohort | Total Cases | % of Total | Total Cases | % of Total for Case Type Group | | | | | |
| Age Group | 17 | 2 | 100% | 2 | 100% | | | | | |
| Gender | Male | 2 | 100% | 2 | 100% | | | | | |
| Race/Ethnicity | White | 1 | 100% | 1 | 100% | | | | | |
| | Unknown | 1 | | 1 | | | | | | |
| District Total | | 2 | 100% | 2 | 100% | | | | | |

| Juveniles Prosecuted in Adult Criminal Court by Case Type, County and Age Group | | | | | | | | | |
|---|--------------|-------------------|---------|---------------|--------|--|--|--|--|
| County | Age Group | All Cases # | Traffic | Misdemeanor # | Felony | | | | |
| Antelope | 17 | 1 | 0 | 0 | 1 | | | | |
| Madison | 17 | 1 | 0 | 0 | 1 | | | | |
| District Total | | 2 | 0 | 0 | 2 | | | | |

| Juveniles Prosecuted in Adult Criminal Court by Case Type, County and Gender | | | | | | | | |
|--|--------|--------------|---------|------------------|---|--|--|--|
| County | Gender | All Cases | Traffic | Misdemeanor Felo | | | | |
| | | # | # | # | # | | | |
| Antelope | Male | 1 | 0 | 0 | 1 | | | |
| Madison | Male | 1 | 0 | 0 | 1 | | | |
| District Total | | 2 | 0 | 0 | 2 | | | |

Juveniles Prosecuted in Adult Criminal Court by Case Type, County and Race/Ethnicity

| County | Race | All Cases | Felony | |
|------------|---------|--------------|--------|--|
| | | # | # | |
| Antelope | Unknown | 1 | 1 | |
| Madison | White | 1 | 1 | |
| District T | otal | 2 | 2 | |

Part (b) Juveniles Prosecuted in Adult Criminal Court - Sentence

Nebraska Revised Statute 24-1007 (b) Juveniles prosecuted in adult criminal court for felonies, misdemeanors, and traffic offenses. The information shall include juveniles sentenced to terms in adult jails and prisons and juveniles placed on adult probation.

Juveniles Prosecuted in Adult Criminal Court tables include criminal and traffic cases in county court and criminal cases in district court that reached the point of sentencing in 2018. All sentencing types are included where multiple sentencing types occur within a case (ex. probation/jail). Age is calculated from the age at offense, not the age at sentencing.

| | Juveniles Prosecuted in Adult Criminal Court by Sentencing District | | | | | | | | | | | |
|----------------|--|-----------------------|---------------|-----------------------|----------------|-----------------------|----------------|-----------------------|----------------|--|--|--|
| Demographic | | Total Cases | | Probation | | Jail | | Prison | | | | |
| | Cohort | Number of Cases | % of Total | Number of Cases | % of Cohort | Number of Cases | % of Cohort | Number of Cases | % of Cohort | | | |
| Age Group | 17 | 2 | 100% | 1 | 50% | 2 | 100% | 0 | 0% | | | |
| Gender | Male | 2 | 100% | 1 | 50% | 2 | 100% | 0 | 0% | | | |
| Dece/Ethnicity | White | 1 | 100% | 0 | 0% | 1 | 100% | 0 | 0% | | | |
| Race/Ethnicity | Unknown | 1 | | 1 | | 1 | | 0 | | | | |
| Total Ca | ses | 2 | 100% | 1 | 50% | 2 | 100% | 0 | 0% | | | |

| Juveniles Prosecuted in Adult Criminal Court by Sentence, County and Age Group | | | | | | | | | |
|--|-----------------|-----------------------|-----------------|-----------------------|-----------------------|--|--|--|--|
| | Total Cases Pro | | Probation | Jail | Prison | | | | |
| County | Group | Number of Cases | Number of Cases | Number of Cases | Number of Cases | | | | |
| Antelope | 17 | 1 | 1 | 1 | 0 | | | | |
| Madison | Madison 17 | | 0 | 1 | 0 | | | | |
| District T | otal | 2 | 1 | 2 | 0 | | | | |

| Juveniles Prosecuted in Adult Criminal Court by Sentence, County and Gender | | | | | | | | | |
|---|--------------|-----------------------|-----------------|-----------------------|-----------------------|--|--|--|--|
| | | Total Cases | Probation | Jail | Prison | | | | |
| County | Gender | Number of Cases | Number of Cases | Number of Cases | Number of Cases | | | | |
| Antelope | Male | 1 | 1 | 1 | 0 | | | | |
| Madison | Madison Male | | 0 | 1 | 0 | | | | |
| District T | otal | 2 | 1 | 2 | 0 | | | | |

Juveniles Prosecuted in Adult Criminal Court by Sentence, County and Race/Ethnicity

| County | | Total Cases | Probation | Jail | Prison |
|------------|---------|-----------------------|-----------------|-----------------------|-----------------------|
| | Race | Number of Cases | Number of Cases | Number of Cases | Number of Cases |
| Antelope | Unknown | 1 | 1 | 1 | 0 |
| Madison | White | 1 | 0 | 1 | 0 |
| District T | otal | 2 | 1 | 2 | 0 |

Part (c) Motions to Transfer Cases and Cases Transferred

Nebraska Revised Statute 24-1007 (c) The number of motions to transfer and the number of cases transferred to adult court from juvenile court and from adult criminal court to juvenile court.

The data for Motions to Transfer Cases and Cases Transferred consists of county court and district court adult criminal cases and county court and separate juvenile court juvenile cases within the same county. Motions to transfer cases and cases transferred that were entered in 2018 were included in the file. Cases may have been filed previously and transferred in 2018. There can be multiple motions to transfer a case and all are reported; transfers occur once per case.

| | Motions to Transfer Courts and Transfers District | | | | | | | | | | | |
|----------------|--|---|---------------|------------------------------|---------------|---|---------------|---------------------------|---------------|--|--|--|
| | | Juver | nile Cou | rt to Adult Co | ourt | Adult Court to Juvenile Court | | | | | | |
| Demographic | Cohort | Motion to Transfer Juv to Adult | % of Total | Transfers Juv to Adult | % of Total | Motion to Transfer Adult to Juv | % of Total | Transfers Adult to Juv | % of Total | | | |
| Age Group | 11-13 | 1 | 11% | 0 | | 0 | | 0 | | | | |
| | 14-15 | 1 | 11% | 0 | | 0 | | 0 | | | | |
| | 16 | 2 | 22% | 0 | | 1 | 100% | 0 | | | | |
| | 17 | 5 | 56% | 3 | 100% | 0 | | 1 | 100% | | | |
| Candar | Male | 8 | 100% | 3 | 100% | 1 | 100% | 1 | 100% | | | |
| Gender | Unknown | 1 | | 0 | | 0 | | 0 | | | | |
| | Black | 1 | 12% | 1 | 33% | 0 | | 0 | | | | |
| | Hispanic | 2 | 25% | 1 | 33% | 0 | | 0 | | | | |
| Race/Ethnicity | White | 4 | 50% | 1 | 33% | 0 | | 1 | 100% | | | |
| | Other | 1 | 12% | 0 | | 0 | | 0 | | | | |
| | Unknown | 1 | | 0 | | 1 | | 0 | | | | |
| District Total | | 9 | | 3 | | 1 | | 1 | | | | |

| N | Motions | | sfer Courts and Age G | | sfers, |
|------------|--------------|--------------------------|--------------------------|--------------------------|---------------------------|
| | | | le Court to It Court | | ourt to Juvenile Court |
| County | Age Group | Motion to Transfer | Cases Transfered | Motion to Transfer | Cases Transfered |
| Cuming | 17 | 0 | 0 | 0 | 1 |
| Knox | 14-15 | 1 | 0 | 0 | 0 |
| KIIUX | 16 | 1 | 0 | 0 | 0 |
| Madison | 16 | 0 | 0 | 1 | 0 |
| Madison | 17 | 4 | 2 | 0 | 0 |
| Pierce | 17 | 1 | 1 | 0 | 0 |
| Stanton | 16 | 1 | 0 | 0 | 0 |
| Wayne | 11-13 | 1 | 0 | 0 | 0 |
| District T | otal | 9 | 3 | 1 | 1 |

| | Motions t | | er Courts a and Gend | | fers, |
|------------|-----------|--------------------------|-------------------------|--------------------------|---------------------------|
| | | | le Court to It Court | | ourt to Juvenile Court |
| County | Gender | Motion to Transfer | Cases Transfered | Motion to Transfer | Cases Transfered |
| Cuming | Male | 0 | 0 | 0 | 1 |
| Knox | Male | 2 | 0 | 0 | 0 |
| Madison | Male | 4 | 2 | 1 | 0 |
| Pierce | Male | 1 | 1 | 0 | 0 |
| Stanton | Unknown | 1 | 0 | 0 | 0 |
| Wayne | Male | 1 | 0 | 0 | 0 |
| District T | otal | 9 | 3 | 1 | 1 |

| | | | er Courts a d Race/Eth | | fers, |
|------------|--------------------|--------------------------|---------------------------|--------------------------|---------------------------|
| | | | le Court to It Court | | ourt to Juvenile Court |
| County | Race/ Ethnicity | Motion to Transfer | Cases Transfered | Motion to Transfer | Cases Transfered |
| Cuming | White | 0 | 0 | 0 | 1 |
| Knox | White | 2 | 0 | 0 | 0 |
| | Black | 1 | 1 | 0 | 0 |
| Madison | Hispanic | 2 | 1 | 0 | 0 |
| | Unknown | 1 | 0 | 1 | 0 |
| Pierce | White | 1 | 1 | 0 | 0 |
| Stanton | White | 1 | 0 | 0 | 0 |
| Wayne | Other | 1 | 0 | 0 | 0 |
| District T | otal | 9 | 3 | 1 | 1 |

Part (d) Juvenile Probation Activity

Nebraska Revised Statute 24-1007 (d) Juveniles placed on juvenile probation, the number of juveniles on probation in out-of-home care, the number of juveniles completing probation, the number of motions to revoke probation and probation revocations, and the average length of time on probation.

The Juvenile Probation Activity data is provided from the case management system, Nebraska Probation Application for Community Safety (NPACS). The table reports the number and percent of youth with various activity in 2018. Youth are counted once in each category, regardless of the number of out-of-home placements, motions to revoke, or cases they may have in the court system. Age groups are calculated specific to the activity as footnoted.

| | | | Juveni | ile Prol Dis | oation . trict | Activit | y | | | | |
|----------------|--------------|---------------|---------------|-----------------|-------------------|----------------------|---------------|----------------------|---------------|-------------------------|---------------|
| Domographia | Cohort | Place Prob | | Out-of Place | | Motions to Revoke | | Probation Revoked | | Satisfactory Release | |
| Demographic | Cohort | # of Youth | % of Total | # of Youth | % of Total | # of Youth | % of Total | # of Youth | % of Total | # of Youth | % of Total |
| | 11-13 | 46 | 13% | 22 | 13% | 16 | 8% | 0 | 0% | 42 | 14% |
| | 14-15 | 102 | 29% | 52 | 30% | 42 | 21% | 2 | 17% | 96 | 32% |
| Age Group | 16 | 76 | 22% | 42 | 24% | 56 | 28% | 2 | 17% | 62 | 21% |
| | 17 | 104 | 30% | 40 | 23% | 48 | 24% | 6 | 50% | 84 | 28% |
| | 18 | 20 | 6% | 18 | 10% | 40 | 20% | 2 | 17% | 18 | 6% |
| Gender | Female | 106 | 30% | 58 | 33% | 64 | 32% | 2 | 17% | 90 | 30% |
| Gender | Male | 242 | 70% | 116 | 67% | 138 | 68% | 10 | 83% | 212 | 70% |
| Race | Hispanic | 94 | 27% | 54 | 31% | 60 | 30% | 4 | 33% | 58 | 19% |
| Race | Not Hispanic | 254 | 73% | 120 | 69% | 142 | 70% | 8 | 67% | 244 | 81% |
| Ethnicity | Hispanic | 94 | 27% | 54 | 31% | 60 | 30% | 4 | 33% | 58 | 19% |
| Ethnicity | Not Hispanic | 254 | 73% | 120 | 69% | 142 | 70% | 8 | 67% | 244 | 81% |
| District Total | | 348 | 100% | 174 | 100% | 202 | 100% | 12 | 100% | 302 | 100% |

^{1.} Age at which the probation term began. 2. Age at the first admission to out-of-home placement. 3. Age as of the file date for motion to revoke. 4. Age as of the disposition date for motion to revoke. 5. Age as of the disposition date for discharge from probation.

Part (d) Juvenile Probation - Youth Risk Level and Length of Probation

Nebraska Revised Statute 24-1007 (d) Juveniles placed on juvenile probation, the number of juveniles on probation in out-of-home care, the number of juveniles completing probation, the number of motions to revoke probation and probation revocations, and the average length of time on probation.

Youth Level of Service/Case Management Inventory (YLS/CMI) is an assessment tool used to determine the level of risk and appropriate placement for youth on probation. The following table shows the classification results of youth upon entry and exit from probation. Youth that are determined to be low or moderate low risk go through Juvenile Community-Based Resource (JCBR/Low/Moderate Low), those determined to be high or moderate high risk go through Juvenile Community-Based Intervention (JCBI/High/Moderate HighRisk)

| | Youth | Risk Level | | | | | | |
|------------------|--------------|----------------------------------|---------------|--------------------|--------------|------------------------------------|----------------|--------------------|
| | | In | itial Risl | k Level | Final F | Risk Level | | ength of pation |
| Demo- graphic | Cohort | JCBR/ Low/ Moderate Low | JCBI/ High | No Assessment** | JCBR/ Low | JCBI/ High/ Moderate High | Total Youth | Months |
| | 11-13 | 15 | 8 | 0 | 8 | 0 | 8 | 8.8 |
| | 14-15 | 32 | 19 | 0 | 27 | 8 | 35 | 8.0 |
| Age Group | 16 | 23 | 15 | 0 | 29 | 8 | 37 | 8.4 |
| | 17 | 39 | 12 | 1 | 27 | 9 | 36 | 11.5 |
| | 18 | 6 | 4 | 0 | 36 | 21 | 57 | 11.3 |
| Gender | Female | 37 | 16 | 0 | 37 | 13 | 50 | 9.6 |
| Gender | Male | 78 | 42 | 1 | 90 | 33 | 123 | 10.2 |
| | Am. Indian | 12 | 4 | 0 | 6 | 6 | 12 | 8.8 |
| | Asian/P.I. | 3 | 0 | 0 | 5 | 0 | 5 | 5.6 |
| Race | Black | 6 | 2 | 0 | 6 | 4 | 10 | 15.4 |
| | White | 86 | 46 | 1 | 94 | 32 | 126 | 9.6 |
| | Other | 8 | 6 | 0 | 16 | 4 | 20 | 11.9 |
| Ethnicity. | Hispanic | 24 | 22 | 1 | 29 | 12 | 41 | 10.0 |
| Ethnicity | Not Hispanic | 91 | 36 | 0 | 98 | 34 | 132 | 10.0 |
| District Tot | al | 115 | 58 | 1 | 127 | 46 | 173 | 10.0 |

^{*} The Juvenile Court's jurisdicition terminates at the age of majority. The age group for 18 year olds average length of probation includes 18 and 19 year olds.

The Juvenile Court's jurisdiction terminates at the age of majority. The age group for 18 year olds average length of probation includes 18 and 19 year olds.

^{**} No YLS/CMI assessment completed prior to termination of probation due to a brief probation term or successful completion of pre-dispositional services.1 Age at which probation term began.2 Age as of the disposition date for discharge from probation 3 Age as of the disposition date for discharge from probation

^{**} No YLS/CMI assessment completed prior to termination of probation due to a brief probation term or successful completion of pre-dispositional services. 1 Age at which probation term began. 2 Age as of the disposition date for discharge from probation. 3 Age as of the disposition date for discharge from probation.

Part (e) Juveniles Access to Counsel

Nebraska Revised Statute 24-1007 (e) juveniles with and without access to counsel in juvenile and adult court, both appointed and retained.

The Juveniles Access to Counsel table displays the percent of juveniles represented by an attorney in criminal cases from county court and district court and juvenile cases from county court and separate juvenile court. Data includes new cases filed and cases transferred from one county to another during calendar year 2018. Cases filed in 2018 may not have reached the sentencing/adjudication stage of proceedings.

| | | | Juvenile | Access t District | | el | | | | | |
|---------------------------------|------------|-------------------------------------|-------------------------|----------------------|-------------------|-------------------------------------|-------------------------|-------------------|-------------------|--|--|
| | | | Criminal C | ourt Cases | 3 | | Juvenile C | ourt Cases | • | | |
| Demographic | Cohort | Total Criminal Court Cases | # Without Counsel | # With Counsel | % With Counsel | Total Juvenile Court Cases | # Without Counsel | # With Counsel | % With Counsel | | |
| | 11-13 | | | | | 26 | 12 | 14 | 54% | | |
| Acro Croup | 14-15 | 1 | 113 | 70 | 43 | 38% | | | | | |
| Age Group 16 9 6 3 33% 99 58 41 | | | | | | | | | | | |
| | 17 | 21 | 16 | 5 | 24% | 90 | 60 | 30 | 33% | | |
| | Female | 7 | 6 | 1 | 14% | 100 | 67 | 33 | 33% | | |
| Gender | Male | 24 | 17 | 7 | 29% | 215 | 123 | 92 | 43% | | |
| | Unknown | | | | | 13 | 10 | 3 | 23% | | |
| | Am. Indian | | | | | 7 | 5 | 2 | 29% | | |
| | Asian/P.I. | | | | | 1 | 0 | 1 | 100% | | |
| | Black | 2 | 2 | 0 | 0% | 16 | 7 | 9 | 56% | | |
| Race/Ethnicity | Hispanic | 8 | 7 | 1 | 12% | 70 | 50 | 20 | 29% | | |
| | White | 15 | 11 | 4 | 27% | 168 | 101 | 67 | 40% | | |
| | Other | 1 | 1 | 0 | 0% | 8 | 4 | 4 | 50% | | |
| | Unknown | 5 | 2 | 3 | 60% | 58 | 33 | 25 | 43% | | |
| District Total | | 31 | 23 | 8 | 26% | 328 | 200 | 128 | 39% | | |

| | | | | | ess to Co nd Age G | | | | |
|------------|--------------|-------------------------------------|-------------------------|-------------------|-----------------------|-------------------------------------|-------------------------|-------------------|-------------------|
| | | | Criminal C | ourt Cases | 5 | | Juvenile C | ourt Cases | , |
| County | Age Group | Total Criminal Court Cases | # Without Counsel | # With Counsel | % With Counsel | Total Juvenile Court Cases | # Without Counsel | # With Counsel | % With Counsel |
| | 11-13 | | | | | 6 | 4 | 2 | 33% |
| A t l | 14-15 | 1 | 1 | 0 | 0% | 14 | 4 | 10 | 71% |
| Antelope | 16 | 1 | 1 | 0 | 0% | 8 | 5 | 3 | 38% |
| | 17 | 1 | 1 | 0 | 0% | 7 | 6 | 1 | 14% |
| | 14-15 | | | | | 12 | 10 | 2 | 17% |
| Cuming | 16 | 1 | 0 | 1 | 100% | 8 | 4 | 4 | 50% |
| | 17 | 1 | 1 | 0 | 0% | 7 | 3 | 4 | 57% |
| | 14-15 | | | | | 1 | 0 | 1 | 100% |
| Knox | 16 | | | | | 9 | 3 | 6 | 67% |
| | 17 | 2 | 2 | 0 | 0% | 5 | 4 | 1 | 20% |
| | 11-13 | | | | | 13 | 3 | 10 | 77% |
| Madiana | 14-15 | | | | | 49 | 30 | 19 | 39% |
| Madison | 16 | 6 | 4 | 2 | 33% | 54 | 29 | 25 | 46% |
| | 17 | 14 | 10 | 4 | 29% | 51 | 31 | 20 | 39% |
| | 11-13 | | | | | 1 | 1 | 0 | 0% |
| Pierce | 14-15 | | | | | 2 | 1 | 1 | 50% |
| | 17 | 1 | 0 | 1 | 100% | 1 | 0 | 1 | 100% |
| | 11-13 | | | | | 3 | 1 | 2 | 67% |
| 044 | 14-15 | | | | | 27 | 20 | 7 | 26% |
| Stanton | 16 | 1 | 1 | 0 | 0% | 14 | 12 | 2 | 14% |
| | 17 | | | | | 12 | 12 | 0 | 0% |
| | 11-13 | | | | | 3 | 3 | 0 | 0% |
| Mayra | 14-15 | | | | | 8 | 5 | 3 | 38% |
| Wayne | 16 | | | | | 6 | 5 | 1 | 17% |
| | 17 | 2 | 2 | 0 | 0% | 7 | 4 | 3 | 43% |
| District T | otal | 31 | 23 | 8 | 26% | 328 | 200 | 128 | 39% |

| | | | | | ss to Cou nd Gend | | | | | | |
|------------|---------|-------------------------------------|-------------------------|-------------------|----------------------|-------------------------------------|-------------------------|-------------------|-------------------|--|--|
| | | | Criminal C | ourt Cases | . | | Juvenile C | ourt Cases | | | |
| County | Gender | Total Criminal Court Cases | # Without Counsel | # With Counsel | % With Counsel | Total Juvenile Court Cases | # Without Counsel | # With Counsel | % With Counsel | | |
| Antolono | Female | 1 | 1 | 0 | 0% | 9 | 3 | 6 | 67% | | |
| Antelope | Male | 2 | 2 | 0 | 0% | 26 | 16 | 10 | 38% | | |
| | Female | | 9 | 6 | 3 | 33% | | | | | |
| Cuming | | | | | | | | | | | |
| | Unknown | | | | | 1 | 0 | 1 | 100% | | |
| | Female | 1 | 1 | 0 | 0% | 4 | 3 | 1 | 25% | | |
| Knox | Male | 1 | 1 | 0 | 0% | 10 | 4 | 6 | 60% | | |
| | Unknown | | | | | 1 | 0 | 1 | 100% | | |
| Madison | Female | 4 | 3 | 1 | 25% | 54 | 32 | 22 | 41% | | |
| Madison | Male | 16 | 11 | 5 | 31% | 113 | 61 | 52 | 46% | | |
| Pierce | Male | 1 | 0 | 1 | 100% | 4 | 2 | 2 | 50% | | |
| | Female | 1 | 1 | 0 | 0% | 17 | 16 | 1 | 6% | | |
| Stanton | Male | | | | | 28 | 19 | 9 | 32% | | |
| | Unknown | | | | | 11 | 10 | 1 | 9% | | |
| Wayne | Female | | | | | 7 | 7 | 0 | 0% | | |
| vvayrie | Male | 2 | 2 | 0 | 0% | 17 | 10 | 7 | 41% | | |
| District T | otal | 31 | 23 | 8 | 26% | 328 | 200 | 128 | 39% | | |

| | | | | | s to Cour lace/Eth | | | | |
|--------------|--------------------|-------------------------------------|-------------------------|-------------------|-----------------------|-------------------------------------|-------------------------|-------------------|-------------------|
| | | | Criminal C | ourt Cases | 5 | | Juvenile C | ourt Cases | |
| County | Race/ Ethnicity | Total Criminal Court Cases | # Without Counsel | # With Counsel | % With Counsel | Total Juvenile Court Cases | # Without Counsel | # With Counsel | % With Counsel |
| | Black | | | | | 7 | 3 | 4 | 57% |
| Antelope | Hispanic | 1 | 1 | 0 | 0% | | | | |
| | White | 2 | 2 | 0 | 0% | 28 | 16 | 12 | 43% |
| | Hispanic | 1 | 1 | 0 | 0% | 7 | 5 | 2 | 29% |
| Cuming | White | | | | | 20 | 12 | 8 | 40% |
| | Unknown | 1 | 0 | 1 | 100% | | | | |
| | Black | 1 | 1 | 0 | 0% | | | | |
| V nov | Hispanic | | | | | 1 | 0 | 1 | 100% |
| Knox | White | 1 | 1 | 0 | 0% | 13 | 6 | 7 | 54% |
| | Unknown | | | | | 1 | 1 | 0 | 0% |
| | Am. Indian | | | | | 7 | 5 | 2 | 29% |
| | Asian/P.I. | | | | | 1 | 0 | 1 | 100% |
| | Black | 1 | 1 | 0 | 0% | 7 | 2 | 5 | 71% |
| Madison | Hispanic | 5 | 4 | 1 | 20% | 44 | 29 | 15 | 34% |
| | White | 9 | 6 | 3 | 33% | 55 | 29 | 26 | 47% |
| | Other | 1 | 1 | 0 | 0% | 5 | 3 | 2 | 40% |
| | Unknown | 4 | 2 | 2 | 50% | 48 | 25 | 23 | 48% |
| D: | White | 1 | 0 | 1 | 100% | 3 | 1 | 2 | 67% |
| Pierce | Unknown | | | | | 1 | 1 | 0 | 0% |
| | Black | | | | | 1 | 1 | 0 | 0% |
| | Hispanic | | | | | 6 | 5 | 1 | 17% |
| Stanton | White | 1 | 1 | 0 | 0% | 41 | 33 | 8 | 20% |
| | Other | | | | | 2 | 1 | 1 | 50% |
| | Unknown | | | | | 6 | 5 | 1 | 17% |
| | Black | | | | | 1 | 1 | 0 | 0% |
| | Hispanic | 1 | 1 | 0 | 0% | 12 | 11 | 1 | 8% |
| Wayne | White | 1 | 1 | 0 | 0% | 8 | 4 | 4 | 50% |
| | Other | | | | | 1 | 0 | 1 | 100% |
| | Unknown | | | | | 2 | 1 | 1 | 50% |
| District T | otal | 31 | 23 | 8 | 26% | 328 | 200 | 128 | 39% |

Part (a) Juvenile Petitions and Adjudications

Nebraska Revised Statute 24-1007 (a) Juveniles prosecuted in juvenile court under subdivision (1), (2), (3)(b), or (4) of section 43-247, including the total number of filings and adjudications.

The Juvenile Petitions and Adjudications tables report the number of new juvenile cases and corresponding percent of adjudications by case type and demographic group for cases filed in 2018. The data consists of both county court and separate juvenile court cases. Only the most serious offense is counted for cases with multiple charges, pleas or findings. Cases are counted in the Admit column if at least one charge was admitted to in court. Supplemental petitions are not included in this data set. Cases filed in November or December of 2018 may not have reached the adjudication stage of proceedings. Juvenile cases where the age is unknown, if any, are included in the report.

| | | J | uvenil | e Petiti | ons and | d Adju Distric | | n by Ca | ıse Typ | e | | | |
|------------------|------------|-------|------------|------------|----------------|-------------------|------------|---------|---------|------------|-------|--------|------------|
| Dama | | Trat | ffic Offer | nse | Status Offense | | | Mis | sdemear | nor | | Felony | |
| Demo- graphic | Cohort | Cases | Admit | % Admit | Cases | Admit | % Admit | Cases | Admit | % Admit | Cases | Admit | % Admit |
| | 10 & under | 0 | 0 | 0% | 0 | 0 | 0% | 3 | 0 | 0% | 1 | 0 | 0% |
| | 11-13 | 0 | 0 | 0% | 5 | 1 | 20% | 6 | 1 | 17% | 5 | 2 | 40% |
| Age Group | 14-15 | 1 | 1 | 100% | 0 | 0 | 0% | 29 | 15 | 52% | 6 | 1 | 17% |
| | 16 | 0 | 0 | 0% | 2 | 0 | 0% | 21 | 9 | 43% | 4 | 4 | 100% |
| | 17 | 0 | 0 | 0% | 2 | 2 | 100% | 24 | 16 | 67% | 6 | 1 | 17% |
| | Female | 1 | 1 | 100% | 2 | 1 | 50% | 24 | 8 | 33% | 2 | 1 | 50% |
| Gender | Male | 0 | 0 | 0% | 5 | 1 | 20% | 57 | 32 | 56% | 20 | 7 | 35% |
| | Unknown | 0 | 0 | 0% | 2 | 1 | 50% | 2 | 1 | 50% | 0 | 0 | 0% |
| | Am. Indian | 0 | 0 | 0% | 0 | 0 | 0% | 4 | 2 | 50% | 0 | 0 | 0% |
| | Black | 0 | 0 | 0% | 0 | 0 | 0% | 0 | 0 | 0% | 1 | 0 | 0% |
| Race/ | Hispanic | 1 | 1 | 100% | 0 | 0 | 0% | 2 | 0 | 0% | 3 | 2 | 67% |
| Ethnicity | White | 0 | 0 | 0% | 5 | 2 | 40% | 58 | 30 | 52% | 10 | 5 | 50% |
| | Other | 0 | 0 | 0% | 0 | 0 | 0% | 2 | 1 | 50% | 0 | 0 | 0% |
| | Unknown | 0 | 0 | 0% | 4 | 1 | 25% | 17 | 8 | 47% | 8 | 1 | 12% |
| District T | otal | 1 | 1 | 100% | 9 | 3 | 33% | 83 | 41 | 49% | 22 | 8 | 36% |

| | | Tra | ffic Offe | nse | Sta | tus Offei | nse | Mis | demear | nor | | Felony | |
|-------------|------------|-------|-----------|------------|-------|-----------|------------|-------|--------|------------|-------|--------|------------|
| County | Age Group | Cases | Admit | % Admit | Cases | Admit | % Admit | Cases | Admit | % Admit | Cases | Admit | % Admit |
| | 11-13 | 0 | 0 | 0% | 0 | 0 | 0% | 1 | 0 | 0% | 0 | 0 | 0% |
| D | 14-15 | 0 | 0 | 0% | 0 | 0 | 0% | 2 | 2 | 100% | 0 | 0 | 0% |
| Brown | 16 | 0 | 0 | 0% | 0 | 0 | 0% | 4 | 2 | 50% | 1 | 1 | 100% |
| | 17 | 0 | 0 | 0% | 0 | 0 | 0% | 8 | 4 | 50% | 0 | 0 | 0% |
| | 11-13 | 0 | 0 | 0% | 0 | 0 | 0% | 1 | 1 | 100% | 0 | 0 | 0% |
| Ob | 14-15 | 0 | 0 | 0% | 0 | 0 | 0% | 4 | 1 | 25% | 0 | 0 | 0% |
| Cherry | 16 | 0 | 0 | 0% | 0 | 0 | 0% | 4 | 0 | 0% | 0 | 0 | 0% |
| | 17 | 0 | 0 | 0% | 0 | 0 | 0% | 5 | 5 | 100% | 0 | 0 | 0% |
| | 10 & under | 0 | 0 | 0% | 0 | 0 | 0% | 3 | 0 | 0% | 1 | 0 | 0% |
| | 11-13 | 0 | 0 | 0% | 2 | 0 | 0% | 2 | 0 | 0% | 1 | 0 | 0% |
| Custer | 14-15 | 0 | 0 | 0% | 0 | 0 | 0% | 4 | 0 | 0% | 2 | 0 | 0% |
| | 16 | 0 | 0 | 0% | 0 | 0 | 0% | 3 | 2 | 67% | 1 | 1 | 100% |
| | 17 | 0 | 0 | 0% | 2 | 2 | 100% | 2 | 1 | 50% | 4 | 1 | 25% |
| | 14-15 | 0 | 0 | 0% | 0 | 0 | 0% | 3 | 3 | 100% | 0 | 0 | 0% |
| Garfield | 16 | 0 | 0 | 0% | 0 | 0 | 0% | 1 | 1 | 100% | 0 | 0 | 0% |
| | 14-15 | 0 | 0 | 0% | 0 | 0 | 0% | 1 | 0 | 0% | 0 | 0 | 0% |
| Greeley | 17 | 0 | 0 | 0% | 0 | 0 | 0% | 2 | 2 | 100% | 0 | 0 | 0% |
| | 11-13 | 0 | 0 | 0% | 1 | 1 | 100% | 0 | 0 | 0% | 2 | 2 | 100% |
| | 14-15 | 1 | 1 | 100% | 0 | 0 | 0% | 5 | 5 | 100% | 1 | 1 | 100% |
| Holt | 16 | 0 | 0 | 0% | 0 | 0 | 0% | 2 | 1 | 50% | 2 | 2 | 100% |
| | 17 | 0 | 0 | 0% | 0 | 0 | 0% | 4 | 3 | 75% | 0 | 0 | 0% |
| | 11-13 | 0 | 0 | 0% | 1 | 0 | 0% | 2 | 0 | 0% | 2 | 0 | 0% |
| | 14-15 | 0 | 0 | 0% | 0 | 0 | 0% | 4 | 2 | 50% | 0 | 0 | 0% |
| Howard | 16 | 0 | 0 | 0% | 0 | 0 | 0% | 4 | 2 | 50% | 0 | 0 | 0% |
| | 17 | 0 | 0 | 0% | 0 | 0 | 0% | 0 | 0 | 0% | 1 | 0 | 0% |
| | 14-15 | 0 | 0 | 0% | 0 | 0 | 0% | 2 | 0 | 0% | 0 | 0 | 0% |
| Sherman | 16 | 0 | 0 | 0% | 1 | 0 | 0% | 2 | 1 | 50% | 0 | 0 | 0% |
| | 17 | 0 | 0 | 0% | 0 | 0 | 0% | 2 | 1 | 50% | 0 | 0 | 0% |
| | 11-13 | 0 | 0 | 0% | 1 | 0 | 0% | 0 | 0 | 0% | 0 | 0 | 0% |
| | 14-15 | 0 | 0 | 0% | 0 | 0 | 0% | 4 | 2 | 50% | 3 | 0 | 0% |
| Valley | 16 | 0 | 0 | 0% | 1 | 0 | 0% | 1 | 0 | 0% | 0 | 0 | 0% |
| | 17 | 0 | 0 | 0% | 0 | 0 | 0% | 1 | 0 | 0% | 1 | 0 | 0% |
| District To | otal | 1 | 1 | 100% | 9 | 3 | 33% | 83 | 41 | 49% | 22 | 8 | 36% |

| | | | Juven | ile Cas | | | cation Gender | by Case | e Type, | | | | |
|-------------|---------|-------|-----------|------------|-------|----------|------------------|---------|---------|------------|-------|--------|------------|
| | | Tra | ffic Offe | nse | Sta | tus Offe | nse | Mis | sdemear | nor | | Felony | |
| County | Gender | Cases | Admit | % Admit | Cases | Admit | % Admit | Cases | Admit | % Admit | Cases | Admit | % Admit |
| Brown | Female | 0 | 0 | 0% | 0 | 0 | 0% | 8 | 4 | 50% | 0 | 0 | 0% |
| DIOWII | Male | 0 | 0 | 0% | 0 | 0 | 0% | 7 | 4 | 57% | 1 | 1 | 100% |
| | Female | 0 | 0 | 0% | 0 | 0 | 0% | 6 | 1 | 17% | 0 | 0 | 0% |
| Cherry | Male | 0 | 0 | 0% | 0 | 0 | 0% | 7 | 6 | 86% | 0 | 0 | 0% |
| | Unknown | 0 | 0 | 0% | 0 | 0 | 0% | 1 | 0 | 0% | 0 | 0 | 0% |
| | Female | 0 | 0 | 0% | 2 | 1 | 50% | 4 | 1 | 25% | 0 | 0 | 0% |
| Custer | Male | 0 | 0 | 0% | 1 | 0 | 0% | 9 | 1 | 11% | 9 | 2 | 22% |
| | Unknown | 0 | 0 | 0% | 1 | 1 | 100% | 1 | 1 | 100% | 0 | 0 | 0% |
| Garfield | Male | 0 | 0 | 0% | 0 | 0 | 0% | 4 | 4 | 100% | 0 | 0 | 0% |
| 0 | Female | 0 | 0 | 0% | 0 | 0 | 0% | 1 | 0 | 0% | 0 | 0 | 0% |
| Greeley | Male | 0 | 0 | 0% | 0 | 0 | 0% | 2 | 2 | 100% | 0 | 0 | 0% |
| | Female | 1 | 1 | 100% | 0 | 0 | 0% | 2 | 1 | 50% | 1 | 1 | 100% |
| Holt | Male | 0 | 0 | 0% | 1 | 1 | 100% | 9 | 8 | 89% | 4 | 4 | 100% |
| | Female | 0 | 0 | 0% | 0 | 0 | 0% | 1 | 0 | 0% | 0 | 0 | 0% |
| Howard | Male | 0 | 0 | 0% | 1 | 0 | 0% | 9 | 4 | 44% | 3 | 0 | 0% |
| Sherman | Male | 0 | 0 | 0% | 1 | 0 | 0% | 6 | 2 | 33% | 0 | 0 | 0% |
| | Female | 0 | 0 | 0% | 0 | 0 | 0% | 2 | 1 | 50% | 1 | 0 | 0% |
| Valley | Male | 0 | 0 | 0% | 1 | 0 | 0% | 4 | 1 | 25% | 3 | 0 | 0% |
| | Unknown | 0 | 0 | 0% | 1 | 0 | 0% | 0 | 0 | 0% | 0 | 0 | 0% |
| District To | otal | 1 | 1 | 100% | 9 | 3 | 33% | 83 | 41 | 49% | 22 | 8 | 36% |

| | Juvenile Cases and Adjudication by Case Type, County and Race/Ethnicity | | | | | | | | | | | | |
|-------------|--|-----------------|-------|------------|-------|----------|------------|-------|---------|------------|-------|--------|------------|
| | | Traffic Offense | | | Sta | tus Offe | nse | Mis | sdemear | nor | | Felony | |
| County | Race | Cases | Admit | % Admit | Cases | Admit | % Admit | Cases | Admit | % Admit | Cases | Admit | % Admit |
| | Am. Indian | 0 | 0 | 0% | 0 | 0 | 0% | 1 | 1 | 100% | 0 | 0 | 0% |
| Brown | Hispanic | 0 | 0 | 0% | 0 | 0 | 0% | 2 | 0 | 0% | 0 | 0 | 0% |
| | White | 0 | 0 | 0% | 0 | 0 | 0% | 12 | 7 | 58% | 1 | 1 | 100% |
| | Am. Indian | 0 | 0 | 0% | 0 | 0 | 0% | 3 | 1 | 33% | 0 | 0 | 0% |
| Ch a mm r | White | 0 | 0 | 0% | 0 | 0 | 0% | 6 | 5 | 83% | 0 | 0 | 0% |
| Cherry | Other | 0 | 0 | 0% | 0 | 0 | 0% | 2 | 1 | 50% | 0 | 0 | 0% |
| | Unknown | 0 | 0 | 0% | 0 | 0 | 0% | 3 | 0 | 0% | 0 | 0 | 0% |
| Black | 0 | 0 | 0% | 0 | 0 | 0% | 0 | 0 | 0% | 1 | 0 | 0% | |
| 0 11 | Hispanic | 0 | 0 | 0% | 0 | 0 | 0% | 0 | 0 | 0% | 1 | 0 | 0% |
| Custer | White | 0 | 0 | 0% | 1 | 1 | 100% | 13 | 3 | 23% | 2 | 1 | 50% |
| | Unknown | 0 | 0 | 0% | 3 | 1 | 33% | 1 | 0 | 0% | 5 | 1 | 20% |
| Garfield | Unknown | 0 | 0 | 0% | 0 | 0 | 0% | 4 | 4 | 100% | 0 | 0 | 0% |
| Greeley | Unknown | 0 | 0 | 0% | 0 | 0 | 0% | 3 | 2 | 67% | 0 | 0 | 0% |
| | Hispanic | 1 | 1 | 100% | 0 | 0 | 0% | 0 | 0 | 0% | 2 | 2 | 100% |
| Holt | White | 0 | 0 | 0% | 1 | 1 | 100% | 11 | 9 | 82% | 3 | 3 | 100% |
| | White | 0 | 0 | 0% | 1 | 0 | 0% | 8 | 2 | 25% | 2 | 0 | 0% |
| Howard | Unknown | 0 | 0 | 0% | 0 | 0 | 0% | 2 | 2 | 100% | 1 | 0 | 0% |
| 01 | White | 0 | 0 | 0% | 1 | 0 | 0% | 5 | 2 | 40% | 0 | 0 | 0% |
| Sherman | Unknown | 0 | 0 | 0% | 0 | 0 | 0% | 1 | 0 | 0% | 0 | 0 | 0% |
| \/-II | White | 0 | 0 | 0% | 1 | 0 | 0% | 3 | 2 | 67% | 2 | 0 | 0% |
| Valley | Unknown | 0 | 0 | 0% | 1 | 0 | 0% | 3 | 0 | 0% | 2 | 0 | 0% |
| District To | otal | 1 | 1 | 100% | 9 | 3 | 33% | 83 | 41 | 49% | 22 | 8 | 36% |

Part (b) Juveniles Prosecuted in Adult Criminal Court - Case Type

Nebraska Revised Statute 24-1007 (b) Juveniles prosecuted in adult criminal court for felonies, misdemeanors, and traffic offenses. The information shall include juveniles sentenced to terms in adult jails and prisons and juveniles placed on adult probation.

Juveniles Prosecuted in Adult Criminal Court tables consist of criminal and traffic cases in county court and criminal cases in district court that reached the point of sentencing in 2018. Cases with multiple charges are counted once per case and reported as the most severe offense. Cases for juveniles ages 13 and below must be filed and stay in juvenile court; however, judges have the authority to allow these cases in criminal court. Therefore, only juveniles ages 14 through 17 at the time of the offense appear in adult criminal court data, with rare exceptions.

| Juveniles Prosecuted in Adult Criminal Court by Case Type District | | | | | | | | | |
|--|----------|----------------|---------------|----------------|---|--|--|--|--|
| | | All C | ases | Fel | ony | | | | |
| Demographic | Cohort | Total Cases | % of Total | Total Cases | % of Total for Case Type Group | | | | |
| Age Group | 17 | 5 | 100% | 5 | 100% | | | | |
| Gender | Male | 5 | 100% | 5 | 100% | | | | |
| Race/Ethnicity | Hispanic | 1 | 25% | 1 | 25% | | | | |
| | White | 3 | 75% | 3 | 75% | | | | |
| | Unknown | 1 | | 1 | | | | | |
| District Total | | 5 | 100% | 5 | 100% | | | | |

| Juveniles Prosecuted in Adult Criminal Court by Case Type, County and Age Group | | | | | | | | |
|---|--------------|-------------------|--------------|---------------|--------|--|--|--|
| County | Age Group | All Cases # | Traffic # | Misdemeanor # | Felony | | | |
| Custer | 17 | 5 | 0 | 0 | 5 | | | |
| District | Total | 5 | 0 | 0 | 5 | | | |

| Juveniles Prosecuted in Adult Criminal Court by Case Type, County and Gender | | | | | | | | | |
|--|--------|--------------|---------|-------------|--------|--|--|--|--|
| County | Gender | All Cases | Traffic | Misdemeanor | Felony | | | | |
| | | # | # | # | # | | | | |
| Custer | Male | le 5 0 0 | | 5 | | | | | |
| District | Total | 5 | 0 | 0 | 5 | | | | |

Juveniles Prosecuted in Adult Criminal Court by Case Type, County and Race/Ethnicity

| County | Race | All Cases | Felony | |
|----------|----------|--------------|--------|--|
| | | # | # | |
| | Hispanic | 1 | 1 | |
| Custer | White | 3 | 3 | |
| | Unknown | 1 | 1 | |
| District | Total | 5 | 5 | |

Part (b) Juveniles Prosecuted in Adult Criminal Court - Sentence

Nebraska Revised Statute 24-1007 (b) Juveniles prosecuted in adult criminal court for felonies, misdemeanors, and traffic offenses. The information shall include juveniles sentenced to terms in adult jails and prisons and juveniles placed on adult probation.

Juveniles Prosecuted in Adult Criminal Court tables include criminal and traffic cases in county court and criminal cases in district court that reached the point of sentencing in 2018. All sentencing types are included where multiple sentencing types occur within a case (ex. probation/jail). Age is calculated from the age at offense, not the age at sentencing.

| | Juveniles Prosecuted in Adult Criminal Court by Sentencing District | | | | | | | | | | |
|----------------|--|-----------------------|---------------|-----------------------|----------------|-----------------------|----------------|-----------------------|----------------|--|--|
| | | Total Cases | | Proba | Probation | | Jail | | Prison | | |
| Demographic | Cohort | Number of Cases | % of Total | Number of Cases | % of Cohort | Number of Cases | % of Cohort | Number of Cases | % of Cohort | | |
| Age Group | 17 | 5 | 100% | 0 | 0% | 3 | 60% | 2 | 40% | | |
| Gender | Male | 5 | 100% | 0 | 0% | 3 | 60% | 2 | 40% | | |
| | Hispanic | 1 | 25% | 0 | 0% | 0 | 0% | 1 | 100% | | |
| Race/Ethnicity | White | 3 | 75% | 0 | 0% | 2 | 67% | 1 | 33% | | |
| | Unknown | 1 | | 0 | | 1 | | 0 | | | |
| Total Ca | ses | 5 | 100% | 0 | 0% | 3 | 60% | 2 | 40% | | |

Juveniles Prosecuted in Adult Criminal Court by Sentence, County and Age Group Total Jail Prison Cases Probation Age County Number Number Number Group Number of of of of Cases Cases Cases Cases 5 17 3 2 Custer 0 **District Total** 5 0 3 2

| Juveni | Juveniles Prosecuted in Adult Criminal Court by Sentence, County and Gender | | | | | | | | | |
|----------|---|-----------------------|-----------------|-----------------------|-----------------------|--|--|--|--|--|
| | | Total Cases | Probation | Jail | Prison | | | | | |
| County | Gender | Number of Cases | Number of Cases | Number of Cases | Number of Cases | | | | | |
| Custer | Male | 5 | 0 | 3 | 2 | | | | | |
| District | Total | 5 | 0 | 3 | 2 | | | | | |

| Juveniles Prosecuted in Adult Criminal Court by Sentence, County and Race/Ethnicity | | | | | | | | | |
|---|----------|-----------------------|-----------------|-----------------------|-----------------------|--|--|--|--|
| | | Total Cases | Probation | Jail | Prison | | | | |
| County | Race | Number of Cases | Number of Cases | Number of Cases | Number of Cases | | | | |
| | Hispanic | 1 | 0 | 0 | 1 | | | | |
| Custer | White | 3 | 0 | 2 | 1 | | | | |
| | Unknown | 1 | 0 | 1 | 0 | | | | |
| District | Total | 5 | 0 | 3 | 2 | | | | |

Part (c) Motions to Transfer Cases and Cases Transferred

Nebraska Revised Statute 24-1007 (c) The number of motions to transfer and the number of cases transferred to adult court from juvenile court and from adult criminal court to juvenile court.

The data for Motions to Transfer Cases and Cases Transferred consists of county court and district court adult criminal cases and county court and separate juvenile court juvenile cases within the same county. Motions to transfer cases and cases transferred that were entered in 2018 were included in the file. Cases may have been filed previously and transferred in 2018. There can be multiple motions to transfer a case and all are reported; transfers occur once per case.

| | Motions to Transfer Courts and Transfers District | | | | | | | | | |
|----------------|--|---|---------------|------------------------------|---------------|---|---------------|---------------------------|---------------|--|
| | | Juven | ile Cou | rt to Adult C | ourt | Adu | It Court | to Juvenile Cour | t | |
| Demographic | Cohort | Motion to Transfer Juv to Adult | % of Total | Transfers Juv to Adult | % of Total | Motion to Transfer Adult to Juv | % of Total | Transfers Adult to Juv | % of Total | |
| | 14-15 | 4 | 31% | 0 | | 0 | | 2 | 25% | |
| Age Group | 16 | 3 | 23% | 0 | | 0 | | 2 | 25% | |
| | 17 | 6 | 46% | 3 | 100% | 3 | 100% | 4 | 50% | |
| | Female | 2 | 15% | 0 | | 0 | | 1 | 12% | |
| Gender | Male | 11 | 85% | 3 | 100% | 2 | 100% | 7 | 88% | |
| | Unknown | 0 | | 0 | | 1 | | 0 | | |
| | Black | 1 | 14% | 0 | | 0 | | 0 | | |
| Doog/Ethnicity | Hispanic | 1 | 14% | 1 | 50% | 0 | | 0 | | |
| Race/Ethnicity | White | 5 | 71% | 1 | 50% | 1 | 100% | 6 | 100% | |
| | Unknown | 6 | | 1 | | 2 | | 2 | | |
| District Total | | 13 | | 3 | | 3 | | 8 | | |

| I | Motions to Transfer Courts and Transfers, County and Age Group | | | | | | | | | | |
|------------|---|--------------------------|-------------------------|----------------------------------|---------------------|--|--|--|--|--|--|
| | | | le Court to It Court | Adult Court to Juvenile Court | | | | | | | |
| County | Age Group | Motion to Transfer | Cases Transfered | Motion to Transfer | Cases Transfered | | | | | | |
| Cherry | 17 | 0 | 0 | 0 | 2 | | | | | | |
| Custer | 16 | 1 | 0 | 0 | 1 | | | | | | |
| Custer | 17 | 4 | 2 | 0 | 0 | | | | | | |
| Garfield | 17 | 0 | 0 | 1 | 0 | | | | | | |
| Holt | 16 | 1 | 0 | 0 | 1 | | | | | | |
| HOIL | 17 | 0 | 0 | 0 | 2 | | | | | | |
| Howard | 17 | 0 | 0 | 2 | 0 | | | | | | |
| | 14-15 | 4 | 0 | 0 | 2 | | | | | | |
| Valley | 16 | 1 | 0 | 0 | 0 | | | | | | |
| | 17 | 2 | 1 | 0 | 0 | | | | | | |
| District 7 | Γotal | 13 | 3 | 3 | 8 | | | | | | |

| Motions to Transfer Courts and Transfers, County and Gender | | | | | | | | | | |
|--|---------|--------------------------|-------------------------|----------------------------------|---------------------|--|--|--|--|--|
| | | | le Court to It Court | Adult Court to Juvenile Court | | | | | | |
| County | Gender | Motion to Transfer | Cases Transfered | Motion to Transfer | Cases Transfered | | | | | |
| Cherry | Male | 0 | 0 | 0 | 2 | | | | | |
| Custer | Male | 5 | 2 | 0 | 1 | | | | | |
| Garfield | Unknown | 0 | 0 | 1 | 0 | | | | | |
| Holt | Female | 1 | 0 | 0 | 0 | | | | | |
| HOIL | Male | 0 | 0 | 0 | 3 | | | | | |
| Howard | Male | 0 | 0 | 2 | 0 | | | | | |
| Valley | Female | 1 | 0 | 0 | 1 | | | | | |
| Valley | Male | 6 | 1 | 0 | 1 | | | | | |
| District 7 | Total | 13 | 3 | 3 | 8 | | | | | |

| | Motions to Transfer Courts and Transfers, County and Race/Ethnicity | | | | | | | | | | |
|------------|--|----|-----------------------|----------------------------------|---------------------|--|--|--|--|--|--|
| | | | e Court to t Court | Adult Court to Juvenile Court | | | | | | | |
| County | County Race/ Ethnicity | | Cases Transfered | Motion to Transfer | Cases Transfered | | | | | | |
| Cherry | Unknown | 0 | 0 | 0 | 2 | | | | | | |
| | Black | 1 | 0 | 0 | 0 | | | | | | |
| Custer | Hispanic | 1 | 1 | 0 | 0 | | | | | | |
| Custer | White | 1 | 0 | 0 | 1 | | | | | | |
| | Unknown | 2 | 1 | 0 | 0 | | | | | | |
| Garfield | Unknown | 0 | 0 | 1 | 0 | | | | | | |
| Holt | White | 1 | 0 | 0 | 3 | | | | | | |
| Howard | White | 0 | 0 | 1 | 0 | | | | | | |
| noward | Unknown | 0 | 0 | 1 | 0 | | | | | | |
| Valley | White | 3 | 1 | 0 | 2 | | | | | | |
| Valley | Unknown | 4 | 0 | 0 | 0 | | | | | | |
| District 7 | Total | 13 | 3 | 3 | 8 | | | | | | |

Part (d) Juvenile Probation Activity

Nebraska Revised Statute 24-1007 (d) Juveniles placed on juvenile probation, the number of juveniles on probation in out-of-home care, the number of juveniles completing probation, the number of motions to revoke probation and probation revocations, and the average length of time on probation.

The Juvenile Probation Activity data is provided from the case management system, Nebraska Probation Application for Community Safety (NPACS). The table reports the number and percent of youth with various activity in 2018. Youth are counted once in each category, regardless of the number of out-of-home placements, motions to revoke, or cases they may have in the court system. Age groups are calculated specific to the activity as footnoted.

| | | | Juveni | | oation trict | Activit | у | | | | |
|----------------|--------------|---------------|---------------|-----------------|-----------------|---------------|----------------|---------------|---------------|-----------------|---------------|
| Domographia | Cohort | Place Prob | | Out-of Place | | Motic Rev | ons to roke | Prob Revo | | Satisfa Rele | • |
| Demographic | Cohort | # of Youth | % of Total | # of Youth | % of Total | # of Youth | % of Total | # of Youth | % of Total | # of Youth | % of Total |
| | 11-13 | 18 | 18% | 4 | 11% | 2 | 9% | 0 | 0% | 12 | 13% |
| | 14-15 | 34 | 35% | 16 | 44% | 4 | 18% | 0 | 0% | 30 | 33% |
| Age Group | 16 | 18 | 18% | 4 | 11% | 0 | 0% | 0 | 0% | 8 | 9% |
| | 17 | 22 | 22% | 8 | 22% | 4 | 18% | 2 | 100% | 32 | 36% |
| | 18 | 6 | 6% | 4 | 11% | 12 | 55% | 0 | 0% | 8 | 9% |
| Gender | Female | 22 | 22% | 10 | 28% | 4 | 18% | 0 | 0% | 18 | 20% |
| Gender | Male | 76 | 78% | 26 | 72% | 18 | 82% | 2 | 100% | 72 | 80% |
| Race | Hispanic | 8 | 8% | 0 | 0% | 0 | 0% | 0 | 0% | 8 | 9% |
| Race | Not Hispanic | 90 | 92% | 36 | 100% | 22 | 100% | 2 | 100% | 82 | 91% |
| Ethnicity | Hispanic | 8 | 8% | 0 | 0% | 0 | 0% | 0 | 0% | 8 | 9% |
| Ethnicity | Not Hispanic | 90 | 92% | 36 | 100% | 22 | 100% | 2 | 100% | 82 | 91% |
| District Total | | 98 | 100% | 36 | 100% | 22 | 100% | 2 | 100% | 90 | 100% |

^{1.} Age at which the probation term began. 2. Age at the first admission to out-of-home placement. 3. Age as of the file date for motion to revoke. 4. Age as of the disposition date for motion to revoke. 5. Age as of the disposition date for discharge from probation.

Part (d) Juvenile Probation - Youth Risk Level and Length of Probation

Nebraska Revised Statute 24-1007 (d) Juveniles placed on juvenile probation, the number of juveniles on probation in out-of-home care, the number of juveniles completing probation, the number of motions to revoke probation and probation revocations, and the average length of time on probation.

Youth Level of Service/Case Management Inventory (YLS/CMI) is an assessment tool used to determine the level of risk and appropriate placement for youth on probation. The following table shows the classification results of youth upon entry and exit from probation. Youth that are determined to be low or moderate low risk go through Juvenile Community-Based Resource (JCBR/Low/Moderate Low), those determined to be high or moderate high risk go through Juvenile Community-Based Intervention (JCBI/High/Moderate HighRisk)

| Y | outh Risk Le | evels and l | Length | of Pro | bation | | |
|------------------|--------------|----------------------------------|---------------|--------------|------------------------------------|----------------|-----------------|
| _ | | Initial Risk | Level | Final F | Risk Level | | ength of bation |
| Demo- graphic | Cohort | JCBR/ Low/ Moderate Low | JCBI/ High | JCBR/ Low | JCBI/ High/ Moderate High | Total Youth | Months |
| | 11-13 | 9 | 0 | 2 | 0 | 2 | 9.0 |
| | 14-15 | 16 | 1 | 6 | 0 | 6 | 6.0 |
| Age Group | 16 | 5 | 4 | 5 | 1 | 6 | 12.3 |
| | 17 | 10 | 1 | 6 | 2 | 8 | 14.1 |
| | 18 | 2 | 1 | 16 | 5 | 21 | 15.4 |
| Gender | Female | 11 | 0 | 9 | 0 | 9 | 12.6 |
| Gender | Male | 31 | 7 | 26 | 8 | 34 | 13.5 |
| | Am. Indian | 4 | 1 | 3 | 1 | 4 | 10.0 |
| Dana | Black | 1 | 0 | 0 | 1 | 1 | 39.0 |
| Race | White | 34 | 6 | 28 | 6 | 34 | 13.2 |
| | Other | 3 | 0 | 4 | 0 | 4 | 10.8 |
| Ethnicit. | Hispanic | 4 | 0 | 4 | 0 | 4 | 10.8 |
| Ethnicity | Not Hispanic | 38 | 7 | 31 | 8 | 39 | 13.6 |
| District Tot | al | 42 | 7 | 35 | 8 | 43 | 13.3 |

^{*} The Juvenile Court's jurisdicition terminates at the age of majority. The age group for 18 year olds average length of probation includes 18 and 19 year olds.

The Juvenile Court's jurisdiction terminates at the age of majority. The age group for 18 year olds average length of probation includes 18 and 19 year olds.

^{**} No YLS/CMI assessment completed prior to termination of probation due to a brief probation term or successful completion of pre-dispositional services.1 Age at which probation term began.2 Age as of the disposition date for discharge from probation 3 Age as of the disposition date for discharge from probation

^{**} No YLS/CMI assessment completed prior to termination of probation due to a brief probation term or successful completion of pre-dispositional services. 1 Age at which probation term began. 2 Age as of the disposition date for discharge from probation. 3 Age as of the disposition date for discharge from probation.

Part (e) Juveniles Access to Counsel

Nebraska Revised Statute 24-1007 (e) juveniles with and without access to counsel in juvenile and adult court, both appointed and retained.

The Juveniles Access to Counsel table displays the percent of juveniles represented by an attorney in criminal cases from county court and district court and juvenile cases from county court and separate juvenile court. Data includes new cases filed and cases transferred from one county to another during calendar year 2018. Cases filed in 2018 may not have reached the sentencing/adjudication stage of proceedings.

| | | | Juvenile | Access t District | | el | | | |
|----------------|------------|-------------------------------------|-------------------------|----------------------|-------------------|-------------------------------------|-------------------------|-------------------|-------------------|
| | | | Criminal C | ourt Cases | ; | | Juvenile C | ourt Cases | • |
| Demographic | Cohort | Total Criminal Court Cases | # Without Counsel | # With Counsel | % With Counsel | Total Juvenile Court Cases | # Without Counsel | # With Counsel | % With Counsel |
| | 10 & under | | | | | 5 | 4 | 1 | 20% |
| | 11-13 | 1 | 1 | 0 | 0% | 19 | 5 | 14 | 74% |
| Age Group | 14-15 | 5 | 5 | 0 | 0% | 40 | 21 | 19 | 48% |
| george | 16 | 15 | 13 | 2 | 13% | 29 | 17 | 12 | 41% |
| | 17 | 44 | 30 | 14 | 32% | 36 | 18 | 18 | 50% |
| | Female | 17 | 16 | 1 | 6% | 36 | 20 | 16 | 44% |
| Gender | Male | 47 | 33 | 14 | 30% | 87 | 42 | 45 | 52% |
| | Unknown | 1 | 0 | 1 | 100% | 6 | 3 | 3 | 50% |
| | Am. Indian | | | | | 7 | 5 | 2 | 29% |
| | Black | | | | | 1 | 0 | 1 | 100% |
| Dogo/Ethnicity | Hispanic | 4 | 3 | 1 | 25% | 6 | 4 | 2 | 33% |
| Race/Ethnicity | White | 42 | 34 | 8 | 19% | 78 | 38 | 40 | 51% |
| | Other | | | | | 2 | 1 | 1 | 50% |
| | Unknown | 19 | 12 | 7 | 37% | 35 | 17 | 18 | 51% |
| District Total | | 65 | 49 | 16 | 25% | 129 | 65 | 64 | 50% |

| | | | | ile Acces | | | | | |
|------------|------------|-------------------------------------|-------------------------|-------------------|-------------------|-------------------------------------|-------------------------|-------------------|-------------------|
| | | | by Co | unty and | Age Gro | oup | | | |
| | | | Criminal C | ourt Cases | ; | | Juvenile C | ourt Cases | 3 |
| County | Age Group | Total Criminal Court Cases | # Without Counsel | # With Counsel | % With Counsel | Total Juvenile Court Cases | # Without Counsel | # With Counsel | % With Counsel |
| | 11-13 | | | | | 2 | 1 | 1 | 50% |
| Drown | 14-15 | 1 | 1 | 0 | 0% | 2 | 2 | 0 | 0% |
| Brown | 16 | 2 | 2 | 0 | 0% | 5 | 3 | 2 | 40% |
| | 17 | 7 | 4 | 3 | 43% | 8 | 6 | 2 | 25% |
| | 11-13 | 1 | 1 | 0 | 0% | 1 | 0 | 1 | 100% |
| Charm | 14-15 | | | | | 8 | 2 | 6 | 75% |
| Cherry | 16 | 1 | 0 | 1 | 100% | 5 | 5 | 0 | 0% |
| | 17 | 5 | 5 | 0 | 0% | 6 | 6 | 0 | 0% |
| | 10 & under | | | | | 4 | 4 | 0 | 0% |
| | 11-13 | | | | | 5 | 2 | 3 | 60% |
| Custer | 14-15 | | | | | 6 | 5 | 1 | 17% |
| | 16 | 4 | 4 | 0 | 0% | 4 | 3 | 1 | 25% |
| | 17 | 10 | 7 | 3 | 30% | 8 | 2 | 6 | 75% |
| | 14-15 | | | | | 3 | 3 | 0 | 0% |
| Garfield | 16 | | | | | 1 | 1 | 0 | 0% |
| | 17 | 4 | 2 | 2 | 50% | | | | |
| | 10 & under | | | | | 1 | 0 | 1 | 100% |
| 01 | 11-13 | | | | | 1 | 0 | 1 | 100% |
| Greeley | 14-15 | | | | | 1 | 0 | 1 | 100% |
| | 17 | 1 | 1 | 0 | 0% | 2 | 2 | 0 | 0% |
| | 11-13 | | | | | 4 | 1 | 3 | 75% |
| 11.16 | 14-15 | 2 | 2 | 0 | 0% | 7 | 3 | 4 | 57% |
| Holt | 16 | 2 | 2 | 0 | 0% | 5 | 2 | 3 | 60% |
| | 17 | 10 | 8 | 2 | 20% | 6 | 2 | 4 | 67% |
| | 11-13 | | | | | 5 | 0 | 5 | 100% |
| Howard | 14-15 | 2 | 2 | 0 | 0% | 4 | 1 | 3 | 75% |
| Howard | 16 | 5 | 5 | 0 | 0% | 4 | 2 | 2 | 50% |
| | 17 | 4 | 2 | 2 | 50% | 2 | 0 | 2 | 100% |
| | 14-15 | | | | | 2 | 2 | 0 | 0% |
| Sherman | 16 | | | | | 3 | 0 | 3 | 100% |
| | 17 | | | | | 2 | 0 | 2 | 100% |
|) / = II s | 11-13 | | | | | 1 | 1 | 0 | 0% |
| Valley | 14-15 | | | | | 7 | 3 | 4 | 57% |

| | | | | ile Acces unty and | | | | | |
|------------|-----------|-------------------------------------|-------------------------|-----------------------|-------------------|-------------------------------------|-------------------------|-------------------|-------------------|
| | | | Criminal C | ourt Cases | ; | | Juvenile C | ourt Cases | • |
| County | Age Group | Total Criminal Court Cases | # Without Counsel | # With Counsel | % With Counsel | Total Juvenile Court Cases | # Without Counsel | # With Counsel | % With Counsel |
| Valley | 16 | 1 | 0 | 1 | 100% | 2 | 1 | 1 | 50% |
| Valley | 17 | 3 | 1 | 2 | 67% | 2 | 0 | 2 | 100% |
| District T | otal | 65 | 49 | 16 | 25% | 129 | 65 | 64 | 50% |

| | | | | nile Acces County a | | | | | |
|------------|---------|-------------------------------------|-------------------------|------------------------|-------------------|-------------------------------------|-------------------------|-------------------|-------------------|
| | | | Criminal C | ourt Cases | ; | | Juvenile C | ourt Cases | ; |
| County | Gender | Total Criminal Court Cases | # Without Counsel | # With Counsel | % With Counsel | Total Juvenile Court Cases | # Without Counsel | # With Counsel | % With Counsel |
| Descrip | Female | 6 | 6 | 0 | 0% | 8 | 6 | 2 | 25% |
| Brown | Male | 4 | 1 | 3 | 75% | 9 | 6 | 3 | 33% |
| | Female | 2 | 2 | 0 | 0% | 11 | 5 | 6 | 55% |
| Cherry | Male | 5 | 4 | 1 | 20% | 8 | 7 | 1 | 12% |
| | Unknown | | | | | 1 | 1 | 0 | 0% |
| | Female | 3 | 2 | 1 | 33% | 6 | 4 | 2 | 33% |
| Custer | Male | 11 | 9 | 2 | 18% | 19 | 11 | 8 | 42% |
| | Unknown | | | | | 2 | 1 | 1 | 50% |
| Garfield | Male | 3 | 2 | 1 | 33% | 4 | 4 | 0 | 0% |
| Garneiu | Unknown | 1 | 0 | 1 | 100% | | | | |
| | Female | | | | | 1 | 0 | 1 | 100% |
| Greeley | Male | 1 | 1 | 0 | 0% | 2 | 2 | 0 | 0% |
| | Unknown | | | | | 2 | 0 | 2 | 100% |
| Holt | Female | 4 | 4 | 0 | 0% | 6 | 3 | 3 | 50% |
| ПОІІ | Male | 10 | 8 | 2 | 20% | 16 | 5 | 11 | 69% |
| Howard | Female | 1 | 1 | 0 | 0% | 1 | 0 | 1 | 100% |
| помаги | Male | 10 | 8 | 2 | 20% | 14 | 3 | 11 | 79% |
| Sherman | Male | | | | | 7 | 2 | 5 | 71% |
| | Female | 1 | 1 | 0 | 0% | 3 | 2 | 1 | 33% |
| Valley | Male | 3 | 0 | 3 | 100% | 8 | 2 | 6 | 75% |
| | Unknown | | | | | 1 | 1 | 0 | 0% |
| District T | otal | 65 | 49 | 16 | 25% | 129 | 65 | 64 | 50% |

| | | | | | s to Cour lace/Ethi | | | | |
|-------------|--------------------|-------------------------------------|-------------------------|-------------------|------------------------|-------------------------------------|-------------------------|-------------------|-------------------|
| | | | Criminal C | | | _ | Juvenile C | ourt Cases | , |
| County | Race/ Ethnicity | Total Criminal Court Cases | # Without Counsel | # With Counsel | % With Counsel | Total Juvenile Court Cases | # Without Counsel | # With Counsel | % With Counsel |
| | Am. Indian | | | | | 1 | 0 | 1 | 100% |
| D | Hispanic | 1 | 1 | 0 | 0% | 2 | 2 | 0 | 0% |
| Brown | White | 8 | 6 | 2 | 25% | 14 | 10 | 4 | 29% |
| | Unknown | 1 | 0 | 1 | 100% | | | | |
| | Am. Indian | | | | | 6 | 5 | 1 | 17% |
| | White | 1 | 1 | 0 | 0% | 6 | 4 | 2 | 33% |
| Cherry | Other | | | | | 2 | 1 | 1 | 50% |
| | Unknown | 6 | 5 | 1 | 17% | 6 | 3 | 3 | 50% |
| | Black | | | | | 1 | 0 | 1 | 100% |
| | Hispanic | 2 | 1 | 1 | 50% | 1 | 0 | 1 | 100% |
| Custer | White | 6 | 6 | 0 | 0% | 16 | 13 | 3 | 19% |
| | Unknown | 6 | 4 | 2 | 33% | 9 | 3 | 6 | 67% |
| 0 . (.) | White | 2 | 1 | 1 | 50% | | | | |
| Garfield | Unknown | 2 | 1 | 1 | 50% | 4 | 4 | 0 | 0% |
| 0 | White | 1 | 1 | 0 | 0% | | | | |
| Greeley | Unknown | | | | | 5 | 2 | 3 | 60% |
| 11-14 | Hispanic | 1 | 1 | 0 | 0% | 3 | 2 | 1 | 33% |
| Holt | White | 13 | 11 | 2 | 15% | 19 | 6 | 13 | 68% |
| Howard | White | 8 | 7 | 1 | 12% | 11 | 2 | 9 | 82% |
| noward | Unknown | 3 | 2 | 1 | 33% | 4 | 1 | 3 | 75% |
| Charmen | White | | | | | 6 | 1 | 5 | 83% |
| Sherman | Unknown | | | | | 1 | 1 | 0 | 0% |
| Valley | White | 3 | 1 | 2 | 67% | 6 | 2 | 4 | 67% |
| Valley | Unknown | 1 | 0 | 1 | 100% | 6 | 3 | 3 | 50% |
| District To | otal | 65 | 49 | 16 | 25% | 129 | 65 | 64 | 50% |

Part (a) Juvenile Petitions and Adjudications

Nebraska Revised Statute 24-1007 (a) Juveniles prosecuted in juvenile court under subdivision (1), (2), (3)(b), or (4) of section 43-247, including the total number of filings and adjudications.

The Juvenile Petitions and Adjudications tables report the number of new juvenile cases and corresponding percent of adjudications by case type and demographic group for cases filed in 2018. The data consists of both county court and separate juvenile court cases. Only the most serious offense is counted for cases with multiple charges, pleas or findings. Cases are counted in the Admit column if at least one charge was admitted to in court. Supplemental petitions are not included in this data set. Cases filed in November or December of 2018 may not have reached the adjudication stage of proceedings. Juvenile cases where the age is unknown, if any, are included in the report.

| | | Juvenile Peti | | | | d Adju Distric | | e | | | | | |
|------------------|------------|---------------|------------|------------|-------|-------------------|------------|-------|---------|------------|-------|--------|------------|
| Dama | | Tra | ffic Offer | nse | Sta | tus Offe | nse | Mis | sdemear | nor | | Felony | |
| Demo- graphic | Cohort | Cases | Admit | % Admit | Cases | Admit | % Admit | Cases | Admit | % Admit | Cases | Admit | % Admit |
| | 10 & under | 0 | 0 | 0% | 3 | 1 | 33% | 0 | 0 | 0% | 0 | 0 | 0% |
| | 11-13 | 0 | 0 | 0% | 17 | 14 | 82% | 16 | 11 | 69% | 4 | 2 | 50% |
| Age Group | 14-15 | 0 | 0 | 0% | 35 | 32 | 91% | 79 | 63 | 80% | 19 | 16 | 84% |
| G. Gu.p | 16 | 1 | 1 | 100% | 8 | 7 | 88% | 76 | 55 | 72% | 19 | 13 | 68% |
| | 17 | 1 | 1 | 100% | 1 | 1 | 100% | 85 | 45 | 53% | 17 | 9 | 53% |
| | Female | 0 | 0 | 0% | 31 | 27 | 87% | 76 | 56 | 74% | 14 | 9 | 64% |
| Gender | Male | 2 | 2 | 100% | 33 | 28 | 85% | 179 | 117 | 65% | 45 | 31 | 69% |
| | Unknown | 0 | 0 | 0% | 0 | 0 | 0% | 1 | 1 | 100% | 0 | 0 | 0% |
| | Black | 0 | 0 | 0% | 1 | 1 | 100% | 3 | 2 | 67% | 0 | 0 | 0% |
| Race/ | Hispanic | 1 | 1 | 100% | 1 | 1 | 100% | 7 | 4 | 57% | 2 | 2 | 100% |
| Ethnicity | White | 1 | 1 | 100% | 3 | 3 | 100% | 33 | 26 | 79% | 7 | 5 | 71% |
| | Unknown | 0 | 0 | 0% | 59 | 50 | 85% | 213 | 142 | 67% | 50 | 33 | 66% |
| District 1 | otal | 2 | 2 | 100% | 64 | 55 | 86% | 256 | 174 | 68% | 59 | 40 | 68% |

| | | | Juver | | ses and County | | | | | | | | |
|----------|------------|-------|------------|------------|-------------------|----------|------------|-------|---------|------------|-------|--------|------------|
| | | Tra | ffic Offer | nse | Sta | tus Offe | nse | Mis | sdemear | nor | | Felony | |
| County | Age Group | Cases | Admit | % Admit | Cases | Admit | % Admit | Cases | Admit | % Admit | Cases | Admit | % Admit |
| | 11-13 | 0 | 0 | 0% | 1 | 1 | 100% | 3 | 3 | 100% | 0 | 0 | 0% |
| Duffele | 14-15 | 0 | 0 | 0% | 4 | 4 | 100% | 20 | 17 | 85% | 5 | 4 | 80% |
| Buffalo | 16 | 1 | 1 | 100% | 2 | 1 | 50% | 16 | 14 | 88% | 5 | 4 | 80% |
| | 17 | 1 | 1 | 100% | 1 | 1 | 100% | 18 | 10 | 56% | 3 | 2 | 67% |
| | 10 & under | 0 | 0 | 0% | 3 | 1 | 33% | 0 | 0 | 0% | 0 | 0 | 0% |
| | 11-13 | 0 | 0 | 0% | 16 | 13 | 81% | 13 | 8 | 62% | 4 | 2 | 50% |
| Hall | 14-15 | 0 | 0 | 0% | 31 | 28 | 90% | 59 | 46 | 78% | 14 | 12 | 86% |
| | 16 | 0 | 0 | 0% | 6 | 6 | 100% | 60 | 41 | 68% | 14 | 9 | 64% |
| | 17 | 0 | 0 | 0% | 0 | 0 | 0% | 67 | 35 | 52% | 14 | 7 | 50% |
| District | Total | 2 | 2 | 100% | 64 | 55 | 86% | 256 | 174 | 68% | 59 | 40 | 68% |

| | | | Juve | nile Ca | ses and Coun | Adjud | | | se Туре | 2, | | | |
|----------|---------|-------|------------|------------|-----------------|-----------|------------|-------|---------|------------|-------|--------|------------|
| | | Tra | ffic Offer | nse | Sta | tus Offei | nse | Mis | demear | nor | | Felony | |
| County | Gender | Cases | Admit | % Admit | Cases | Admit | % Admit | Cases | Admit | % Admit | Cases | Admit | % Admit |
| Duffala | Female | 0 | 0 | 0% | 4 | 4 | 100% | 18 | 15 | 83% | 2 | 1 | 50% |
| Buffalo | Male | 2 | 2 | 100% | 4 | 3 | 75% | 39 | 29 | 74% | 11 | 9 | 82% |
| | Female | 0 | 0 | 0% | 27 | 23 | 85% | 58 | 41 | 71% | 12 | 8 | 67% |
| Hall | Male | 0 | 0 | 0% | 29 | 25 | 86% | 140 | 88 | 63% | 34 | 22 | 65% |
| | Unknown | 0 | 0 | 0% | 0 | 0 | 0% | 1 | 1 | 100% | 0 | 0 | 0% |
| District | Total | 2 | 2 | 100% | 64 | 55 | 86% | 256 | 174 | 68% | 59 | 40 | 68% |

| | | | Juve | | ses and ounty a | | | | se Турє | 2, | | | |
|----------|----------|-------|-----------|------------|--------------------|-----------|------------|-------|---------|------------|-------|--------|------------|
| | | Tra | ffic Offe | nse | Sta | tus Offei | nse | Mis | demear | nor | | Felony | |
| County | Race | Cases | Admit | % Admit | Cases | Admit | % Admit | Cases | Admit | % Admit | Cases | Admit | % Admit |
| | Black | 0 | 0 | 0% | 1 | 1 | 100% | 3 | 2 | 67% | 0 | 0 | 0% |
| D. ffala | Hispanic | 1 | 1 | 100% | 1 | 1 | 100% | 7 | 4 | 57% | 2 | 2 | 100% |
| Buffalo | White | 1 | 1 | 100% | 3 | 3 | 100% | 32 | 25 | 78% | 7 | 5 | 71% |
| | Unknown | 0 | 0 | 0% | 3 | 2 | 67% | 15 | 13 | 87% | 4 | 3 | 75% |
| Hell | White | 0 | 0 | 0% | 0 | 0 | 0% | 1 | 1 | 100% | 0 | 0 | 0% |
| Hall | Unknown | 0 | 0 | 0% | 56 | 48 | 86% | 198 | 129 | 65% | 46 | 30 | 65% |
| District | Total | 2 | 2 | 100% | 64 | 55 | 86% | 256 | 174 | 68% | 59 | 40 | 68% |

Part (b) Juveniles Prosecuted in Adult Criminal Court - Case Type

Nebraska Revised Statute 24-1007 (b) Juveniles prosecuted in adult criminal court for felonies, misdemeanors, and traffic offenses. The information shall include juveniles sentenced to terms in adult jails and prisons and juveniles placed on adult probation.

Juveniles Prosecuted in Adult Criminal Court tables consist of criminal and traffic cases in county court and criminal cases in district court that reached the point of sentencing in 2018. Cases with multiple charges are counted once per case and reported as the most severe offense. Cases for juveniles ages 13 and below must be filed and stay in juvenile court; however, judges have the authority to allow these cases in criminal court. Therefore, only juveniles ages 14 through 17 at the time of the offense appear in adult criminal court data, with rare exceptions.

| Juveniles Prosecuted in Adult Criminal Court by Case Type District | | | | | | | | | | |
|--|----------|----------------|---------------|----------------|---|----------------|---|----------------|---|--|
| | | All C | ases | Tra | ıffic | Misder | neanor | Felony | | |
| Demographic | Cohort | Total Cases | % of Total | Total Cases | % of Total for Case Type Group | Total Cases | % of Total for Case Type Group | Total Cases | % of Total for Case Type Group | |
| Age Group | 14-15 | 1 | 4% | 1 | 100% | 0 | | 0 | | |
| | 16 | 4 | 15% | 0 | | 2 | 15% | 2 | 17% | |
| | 17 | 21 | 81% | 0 | | 11 | 85% | 10 | 83% | |
| Gender | Female | 3 | 12% | 0 | | 2 | 17% | 1 | 8% | |
| | Male | 22 | 88% | 1 | 100% | 10 | 83% | 11 | 92% | |
| | Unknown | 1 | | 0 | | 1 | | 0 | | |
| Race/Ethnicity | Black | 3 | 15% | 0 | | 1 | 12% | 2 | 18% | |
| | Hispanic | 8 | 40% | 0 | | 2 | 25% | 6 | 55% | |
| | White | 9 | 45% | 1 | 100% | 5 | 62% | 3 | 27% | |
| | Unknown | 6 | | 0 | | 5 | | 1 | | |
| District Total | | 26 | 100% | 1 | 4% | 13 | 50% | 12 | 46% | |

| Juven | Juveniles Prosecuted in Adult Criminal Court by Case Type, County and Age Group | | | | | | | | |
|--------------------|---|--------------|---------|-------------|--------|--|--|--|--|
| County Age Grou | Age Group | All Cases | Traffic | Misdemeanor | Felony | | | | |
| | Cioup | # | # | # | # | | | | |
| | 14-15 | 1 | 1 | 0 | 0 | | | | |
| Buffalo | 16 | 2 | 0 | 2 | 0 | | | | |
| | 17 | 14 | 0 | 8 | 6 | | | | |
| Hall | 16 | 2 | 0 | 0 | 2 | | | | |
| ПаII | 17 | 7 | 0 | 3 | 4 | | | | |
| District | Total | 26 | 1 | 13 | 12 | | | | |

| Juven | Juveniles Prosecuted in Adult Criminal Court by Case Type, County and Gender | | | | | | | | |
|---------------|--|--------------|---------|-------------|--------|--|--|--|--|
| County Gender | | All Cases | Traffic | Misdemeanor | Felony | | | | |
| | | # | # | # | # | | | | |
| | Female | 2 | 0 | 2 | 0 | | | | |
| Buffalo | Male | 14 | 1 | 7 | 6 | | | | |
| | Unknown | 1 | 0 | 1 | 0 | | | | |
| Hall | Female | 1 | 0 | 0 | 1 | | | | |
| Пан | Male | 8 | 0 | 3 | 5 | | | | |
| District | Total | 26 | 1 | 13 | 12 | | | | |

| Juveniles Prosecuted in Adult Criminal Court by Case Type, County and Race/Ethnicity | | | | | | | | | |
|--|----------|--------------|---------|-------------|--------|--|--|--|--|
| County | Race | All Cases | Traffic | Misdemeanor | Felony | | | | |
| • | | # | # | # | # | | | | |
| | Black | 2 | 0 | 0 | 2 | | | | |
| Buffalo | Hispanic | 4 | 0 | 2 | 2 | | | | |
| Dullalo | White | 6 | 1 | 4 | 1 | | | | |
| | Unknown | 5 | 0 | 4 | 1 | | | | |
| | Black | 1 | 0 | 1 | 0 | | | | |
| Hall | Hispanic | 4 | 0 | 0 | 4 | | | | |
| Пан | White | 3 | 0 | 1 | 2 | | | | |
| | Unknown | 1 | 0 | 1 | 0 | | | | |
| District | Total | 26 | 1 | 13 | 12 | | | | |

Part (b) Juveniles Prosecuted in Adult Criminal Court - Sentence

Nebraska Revised Statute 24-1007 (b) Juveniles prosecuted in adult criminal court for felonies, misdemeanors, and traffic offenses. The information shall include juveniles sentenced to terms in adult jails and prisons and juveniles placed on adult probation.

Juveniles Prosecuted in Adult Criminal Court tables include criminal and traffic cases in county court and criminal cases in district court that reached the point of sentencing in 2018. All sentencing types are included where multiple sentencing types occur within a case (ex. probation/jail). Age is calculated from the age at offense, not the age at sentencing.

| | Juveniles Prosecuted in Adult Criminal Court by Sentencing District | | | | | | | | | | |
|----------------|--|-----------------------|---------------|-----------------------|----------------|-----------------------|----------------|-----------------------|----------------|--|--|
| Demographic | | Total C | ases | Proba | ition | Jail | | Prison | | | |
| | Cohort | Number of Cases | % of Total | Number of Cases | % of Cohort | Number of Cases | % of Cohort | Number of Cases | % of Cohort | | |
| | 14-15 | 1 | 4% | 1 | 100% | 0 | 0% | 0 | 0% | | |
| Age Group | 16 | 4 | 15% | 3 | 75% | 1 | 25% | 1 | 25% | | |
| | 17 | 21 | 81% | 10 | 48% | 9 | 43% | 5 | 24% | | |
| | Female | 3 | 12% | 2 | 67% | 1 | 33% | 1 | 33% | | |
| Gender | Male | 22 | 88% | 12 | 55% | 8 | 36% | 5 | 23% | | |
| | Unknown | 1 | | 0 | | 1 | | 0 | | | |
| | Black | 3 | 15% | 0 | 0% | 3 | 100% | 0 | 0% | | |
| Doog/Ethnisity | Hispanic | 8 | 40% | 4 | 50% | 0 | 0% | 4 | 50% | | |
| Race/Ethnicity | White | 9 | 45% | 7 | 78% | 2 | 22% | 2 | 22% | | |
| | Unknown | 6 | | 3 | | 5 | | 0 | | | |
| Total Ca | ses | 26 | 100% | 14 | 54% | 10 | 38% | 6 | 23% | | |

Juveniles Prosecuted in Adult Criminal Court by Sentence, County and Age Group

| | Λαο | Total Cases | Probation | Jail | Prison |
|----------------|--------------|-----------------------|-----------------|-----------------------|-----------------------|
| County | Age Group | Number of Cases | Number of Cases | Number of Cases | Number of Cases |
| | 14-15 | 1 | 1 | 0 | 0 |
| Buffalo | 16 | 2 | 2 | 0 | 0 |
| | 17 | 14 | 6 | 8 | 3 |
| Hall | 16 | 2 | 1 | 1 | 1 |
| Пан | 17 | 7 | 4 | 1 | 2 |
| District Total | | 26 | 14 | 10 | 6 |

Juveniles Prosecuted in Adult Criminal Court by County and Gender Total Jail Prison Cases Probation County Gender Number Number Number Number of of of of Cases Cases Cases Cases 2 Female 2 1 0 Buffalo Male 14 7 6 3 Unknown 0 1 0 1 Female 1 0 0 1 Hall Male 8 5 2 2 **District Total** 26 14 10 6

Juveniles Prosecuted in Adult Criminal Court by Sentence, County and Race/Ethnicity

| | | , | -ucc, | | |
|----------|----------|-----------------------|-----------|------|-----------------------|
| | | Total Cases | Probation | Jail | Prison |
| County | Race | Number of Cases | of Number | | Number of Cases |
| | Black | 2 | 0 | 2 | 0 |
| Buffalo | Hispanic | 4 | 2 | 0 | 2 |
| Dullalo | White | 6 | 5 | 1 | 1 |
| | Unknown | 5 | 2 | 5 | 0 |
| | Black | 1 | 0 | 1 | 0 |
| Hall | Hispanic | 4 | 2 | 0 | 2 |
| пан | White | 3 | 2 | 1 | 1 |
| | Unknown | 1 | 1 | 0 | 0 |
| District | Total | 26 | 14 | 10 | 6 |

Part (c) Motions to Transfer Cases and Cases Transferred

Nebraska Revised Statute 24-1007 (c) The number of motions to transfer and the number of cases transferred to adult court from juvenile court and from adult criminal court to juvenile court.

The data for Motions to Transfer Cases and Cases Transferred consists of county court and district court adult criminal cases and county court and separate juvenile court juvenile cases within the same county. Motions to transfer cases and cases transferred that were entered in 2018 were included in the file. Cases may have been filed previously and transferred in 2018. There can be multiple motions to transfer a case and all are reported; transfers occur once per case.

| | Motions to Transfer Courts and Transfers District | | | | | | | | | | |
|----------------|--|---|---------------|------------------------------|---------------|---|---------------|---------------------------|---------------|--|--|
| | | Juvenile Court to Adult Court | | | | Adul | t Court | to Juvenile Cou | rt | | |
| Demographic | Cohort | Motion to Transfer Juv to Adult | % of Total | Transfers Juv to Adult | % of Total | Motion to Transfer Adult to Juv | % of Total | Transfers Adult to Juv | % of Total | | |
| | 14-15 | 3 | 33% | 0 | | 0 | | 1 | 17% | | |
| Age Group | 16 | 1 | 11% | 0 | | 2 | 17% | 3 | 50% | | |
| | 17 | 5 | 56% | 4 | 100% | 10 | 83% | 2 | 33% | | |
| Gender | Female | 0 | | 0 | | 3 | 25% | 2 | 33% | | |
| Gender | Male | 9 | 100% | 4 | 100% | 9 | 75% | 4 | 67% | | |
| | Asian/P.I. | 0 | | 0 | | 0 | | 1 | 17% | | |
| | Black | 1 | 20% | 1 | 33% | 2 | 20% | 0 | | | |
| Race/Ethnicity | Hispanic | 1 | 20% | 1 | 33% | 3 | 30% | 1 | 17% | | |
| | White | 3 | 60% | 1 | 33% | 5 | 50% | 4 | 67% | | |
| | Unknown | 4 | | 1 | | 2 | | 0 | | | |
| District Total | | 9 | | 4 | | 12 | | 6 | | | |

| Motions to Transfer Courts and Transfers, County and Age Group | | | | | | | | | |
|---|--------------|--------------------------|------------------------|----------------------------------|---------------------|--|--|--|--|
| County | Age Group | | le Court to t Court | Adult Court to Juvenile Court | | | | | |
| | | Motion to Transfer | Cases Transfered | Motion to Transfer | Cases Transfered | | | | |
| | 14-15 | 3 | 0 | 0 | 1 | | | | |
| Buffalo | 16 | 1 | 0 | 1 | 0 | | | | |
| | 17 | 3 | 3 | 5 | 1 | | | | |
| Hall | 16 | 0 | 0 | 1 | 3 | | | | |
| ΠαII | 17 | 2 | 1 | 5 | 1 | | | | |
| District | Total | 9 | 4 | 12 | 6 | | | | |

| | Motions to Transfer Courts and Transfers, County and Gender | | | | | | | | | |
|----------|--|--------------------------|-------------------------|----------------------------------|---------------------|--|--|--|--|--|
| | | | le Court to It Court | Adult Court to Juvenile Court | | | | | | |
| County | Gender | Motion to Transfer | Cases Transfered | Motion to Transfer | Cases Transfered | | | | | |
| Buffalo | Female | 0 | 0 | 1 | 1 | | | | | |
| Dullalo | Male | 7 | 3 | 5 | 1 | | | | | |
| Hall | Female | 0 | 0 | 2 | 1 | | | | | |
| ПаII | Male | 2 | 1 | 4 | 3 | | | | | |
| District | Total | 9 | 4 | 12 | 6 | | | | | |

| | Motions to Transfer Courts and Transfers, County and Race/Ethnicity | | | | | | | | | |
|----------|--|--|-------------------------|----------------------------------|---------------------|--|--|--|--|--|
| | | | le Court to It Court | Adult Court to Juvenile Court | | | | | | |
| County | Race/ Ethnicity | Motion to Transfer Transfered | | Motion to Transfer | Cases Transfered | | | | | |
| | Asian/P.I. | 0 | 0 | 0 | 1 | | | | | |
| | Black | 1 | 1 | 2 | 0 | | | | | |
| Buffalo | Hispanic | 1 | 1 | 0 | 0 | | | | | |
| | White | 3 | 1 | 2 | 1 | | | | | |
| | Unknown | 2 | 0 | 2 | 0 | | | | | |
| | Hispanic | 0 | 0 | 3 | 1 | | | | | |
| Hall | White | 0 | 0 | 3 | 3 | | | | | |
| | Unknown | 2 | 1 | 0 | 0 | | | | | |
| District | Total | 9 | 4 | 12 | 6 | | | | | |

Part (d) Juvenile Probation Activity

Nebraska Revised Statute 24-1007 (d) Juveniles placed on juvenile probation, the number of juveniles on probation in out-of-home care, the number of juveniles completing probation, the number of motions to revoke probation and probation revocations, and the average length of time on probation.

The Juvenile Probation Activity data is provided from the case management system, Nebraska Probation Application for Community Safety (NPACS). The table reports the number and percent of youth with various activity in 2018. Youth are counted once in each category, regardless of the number of out-of-home placements, motions to revoke, or cases they may have in the court system. Age groups are calculated specific to the activity as footnoted.

| | | Juveni | | oation . trict | Activit | У | | | |
|----------------|--------------|------------------------|---------------|--------------------------|---------------|---------------|---------------|-------------------------|---------------|
| Domographic | Cobort | Placed on Probation | | Out-of-home Placement | | Motic Rev | | Satisfactory Release | |
| Demographic | Cohort | # of Youth | % of Total | # of Youth | % of Total | # of Youth | % of Total | # of Youth | % of Total |
| | 11-13 | 36 | 7% | 14 | 5% | 4 | 2% | 58 | 11% |
| | 14-15 | 184 | 36% | 74 | 27% | 44 | 22% | 178 | 33% |
| Age Group | 16 | 124 | 25% | 78 | 29% | 46 | 23% | 120 | 22% |
| | 17 | 128 | 25% | 82 | 30% | 72 | 36% | 140 | 26% |
| | 18 | 34 | 7% | 22 | 8% | 36 | 18% | 38 | 7% |
| Gender | Female | 168 | 33% | 84 | 31% | 56 | 28% | 144 | 27% |
| Gender | Male | 338 | 67% | 186 | 69% | 146 | 72% | 390 | 73% |
| Race | Hispanic | 198 | 39% | 92 | 34% | 88 | 44% | 150 | 28% |
| Race | Not Hispanic | 308 | 61% | 178 | 66% | 114 | 56% | 384 | 72% |
| Ethnicity | Hispanic | 198 | 39% | 92 | 34% | 88 | 44% | 150 | 28% |
| Ethnicity | Not Hispanic | 308 | 61% | 178 | 66% | 114 | 56% | 384 | 72% |
| District Total | | 506 | 100% | 270 | 100% | 202 | 100% | 534 | 100% |

^{1.} Age at which the probation term began. 2. Age at the first admission to out-of-home placement. 3. Age as of the file date for motion to revoke. 4. Age as of the disposition date for motion to revoke. 5. Age as of the disposition date for discharge from probation.

Part (d) Juvenile Probation - Youth Risk Level and Length of Probation

Nebraska Revised Statute 24-1007 (d) Juveniles placed on juvenile probation, the number of juveniles on probation in out-of-home care, the number of juveniles completing probation, the number of motions to revoke probation and probation revocations, and the average length of time on probation.

Youth Level of Service/Case Management Inventory (YLS/CMI) is an assessment tool used to determine the level of risk and appropriate placement for youth on probation. The following table shows the classification results of youth upon entry and exit from probation. Youth that are determined to be low or moderate low risk go through Juvenile Community-Based Resource (JCBR/Low/Moderate Low), those determined to be high or moderate high risk go through Juvenile Community-Based Intervention (JCBI/High/Moderate HighRisk)

| | Youth Risk Levels and Length of Probation | | | | | | | | | | | |
|------------------|--|----------------------------------|---------------|--------------------|--------------|------------------------------------|----------------------------|--------|--|--|--|--|
| | | In | itial Risl | k Level | Final F | Risk Level | Avg Length of Probation | | | | | |
| Demo- graphic | Cohort | JCBR/ Low/ Moderate Low | JCBI/ High | No Assessment** | JCBR/ Low | JCBI/ High/ Moderate High | Total Youth | Months | | | | |
| | 11-13 | 8 | 10 | 0 | 6 | 3 | 9 | 8.3 | | | | |
| | 11-13 8 10 0 6 3 14-15 41 51 0 15 10 | | | | | | | | | | | |
| Age Group | 16 | 27 | 34 | 1 | 16 | 9 | 25 | 11.5 | | | | |
| | 17 | 29 | 35 | 0 | 24 | 13 | 37 | 13.3 | | | | |
| | 18 | 9 | 8 | 0 | 40 | 45 | 85 | 15.4 | | | | |
| Gender | Female | 47 | 37 | 0 | 36 | 21 | 57 | 12.7 | | | | |
| Gender | Male | 67 | 101 | 1 | 65 | 59 | 124 | 13.7 | | | | |
| | Am. Indian | 1 | 2 | 0 | 0 | 2 | 2 | 16.5 | | | | |
| Race | Black | 10 | 9 | 0 | 14 | 6 | 20 | 13.8 | | | | |
| Race | White | 60 | 87 | 1 | 58 | 51 | 109 | 14.1 | | | | |
| | Other | 43 | 40 | 0 | 29 | 21 | 50 | 11.2 | | | | |
| Ethnicity | Hispanic | 48 | 50 | 1 | 32 | 29 | 61 | 12.9 | | | | |
| Ethnicity | Not Hispanic | 66 | 88 | 0 | 69 | 51 | 120 | 13.6 | | | | |
| District Tot | al | 114 | 138 | 1 | 101 | 80 | 181 | 13.4 | | | | |

^{*} The Juvenile Court's jurisdicition terminates at the age of majority. The age group for 18 year olds average length of probation includes 18 and 19 year olds.

The Juvenile Court's jurisdiction terminates at the age of majority. The age group for 18 year olds average length of probation includes 18 and 19 year olds.

^{**} No YLS/CMI assessment completed prior to termination of probation due to a brief probation term or successful completion of pre-dispositional services.1 Age at which probation term began.2 Age as of the disposition date for discharge from probation 3 Age as of the disposition date for discharge from probation

^{**} No YLS/CMI assessment completed prior to termination of probation due to a brief probation term or successful completion of pre-dispositional services. 1 Age at which probation term began. 2 Age as of the disposition date for discharge from probation. 3 Age as of the disposition date for discharge from probation.

Part (e) Juveniles Access to Counsel

Nebraska Revised Statute 24-1007 (e) juveniles with and without access to counsel in juvenile and adult court, both appointed and retained.

The Juveniles Access to Counsel table displays the percent of juveniles represented by an attorney in criminal cases from county court and district court and juvenile cases from county court and separate juvenile court. Data includes new cases filed and cases transferred from one county to another during calendar year 2018. Cases filed in 2018 may not have reached the sentencing/adjudication stage of proceedings.

| Juvenile Access to Counsel District | | | | | | | | | | | |
|--|------------|-------------------------------------|-------------------------|-------------------|-------------------|-------------------------------------|-------------------------|-------------------|-------------------|--|--|
| | | | Criminal C | ourt Cases | • | Juvenile Court Cases | | | | | |
| Demographic | Cohort | Total Criminal Court Cases | # Without Counsel | # With Counsel | % With Counsel | Total Juvenile Court Cases | # Without Counsel | # With Counsel | % With Counsel | | |
| | 10 & under | | | | | 4 | 2 | 2 | 50% | | |
| | 11-13 | | | | | 70 | 8 | 62 | 89% | | |
| Age Group | 14-15 | 16 | 13 | 3 | 19% | 223 | 54 | 169 | 76% | | |
| Tigo ottop | 16 | 37 | 24 | 13 | 35% | 180 | 50 | 130 | 72% | | |
| | 17 | 92 | 44 | 48 | 52% | 169 | 51 | 118 | 70% | | |
| | Female | 27 | 17 | 10 | 37% | 188 | 47 | 141 | 75% | | |
| Gender | Male | 116 | 62 | 54 | 47% | 453 | 118 | 335 | 74% | | |
| | Unknown | 2 | 2 | 0 | 0% | 5 | 0 | 5 | 100% | | |
| | Asian/P.I. | 1 | 1 | 0 | 0% | | | | | | |
| | Black | 8 | 4 | 4 | 50% | 6 | 1 | 5 | 83% | | |
| D/Ethi-it | Hispanic | 49 | 27 | 22 | 45% | 16 | 5 | 11 | 69% | | |
| Race/Ethnicity | White | 71 | 42 | 29 | 41% | 60 | 19 | 41 | 68% | | |
| | Other | | | | | 2 | 0 | 2 | 100% | | |
| | Unknown | 16 | 7 | 9 | 56% | 562 | 140 | 422 | 75% | | |
| District Total | | 145 | 81 | 64 | 44% | 646 | 165 | 481 | 74% | | |

| | Juvenile Access to Counsel by County and Age Group | | | | | | | | | | | |
|----------|---|-------------------------------------|-------------------------|-------------------|-------------------|-------------------------------------|-------------------------|-------------------|-------------------|--|--|--|
| | | | Criminal C | ourt Cases | • | Juvenile Court Cases | | | | | | |
| County | Age Group | Total Criminal Court Cases | # Without Counsel | # With Counsel | % With Counsel | Total Juvenile Court Cases | # Without Counsel | # With Counsel | % With Counsel | | | |
| | 11-13 | | | | | 11 | 1 | 10 | 91% | | | |
| Buffalo | 14-15 | 4 | 2 | 2 | 50% | 46 | 11 | 35 | 76% | | | |
| Dullalo | 16 | 18 | 13 | 5 | 28% | 42 | 14 | 28 | 67% | | | |
| | 17 | 62 | 34 | 28 | 45% | 33 | 9 | 24 | 73% | | | |
| | 10 & under | | | | | 4 | 2 | 2 | 50% | | | |
| | 11-13 | | | | | 59 | 7 | 52 | 88% | | | |
| Hall | 14-15 | 12 | 11 | 1 | 8% | 177 | 43 | 134 | 76% | | | |
| | 16 | 19 | 11 | 8 | 42% | 138 | 36 | 102 | 74% | | | |
| | 17 | 30 | 10 | 20 | 67% | 136 | 42 | 94 | 69% | | | |
| District | District Total 145 81 64 44% 646 165 481 749 | | | | | | | 74% | | | | |

| | Juvenile Access to Counsel by County and Gender | | | | | | | | | | | |
|----------|--|--|-------------------------|-------------------|-------------------|-------------------------------------|-------------------------|-------------------|-------------------|--|--|--|
| | | | Criminal C | ourt Cases | ; | Juvenile Court Cases | | | | | | |
| County | Gender | Total Criminal Court Cases | # Without Counsel | # With Counsel | % With Counsel | Total Juvenile Court Cases | # Without Counsel | # With Counsel | % With Counsel | | | |
| | Female | 13 | 8 | 5 | 38% | 40 | 6 | 34 | 85% | | | |
| Buffalo | Male | 70 | 40 | 30 | 43% | 92 | 29 | 63 | 68% | | | |
| | Unknown | 1 | 1 | 0 | 0% | | | | | | | |
| | Female | 14 | 9 | 5 | 36% | 148 | 41 | 107 | 72% | | | |
| Hall | Male | 46 | 22 | 24 | 52% | 361 | 89 | 272 | 75% | | | |
| | Unknown | 1 1 0 0% 5 0 5 100% | | | | | | | | | | |
| District | Total | District Total 145 81 64 44% 646 165 481 74% | | | | | | | 74% | | | |

| | Juvenile Access to Counsel by County and Race/Ethnicity | | | | | | | | | | | |
|----------|--|-------------------------------------|-------------------------|-------------------|-------------------|-------------------------------------|-------------------------|-------------------|-------------------|--|--|--|
| | | | Criminal C | ourt Cases | ; | | Juvenile Court Cases | | | | | |
| County | Race/ Ethnicity | Total Criminal Court Cases | # Without Counsel | # With Counsel | % With Counsel | Total Juvenile Court Cases | # Without Counsel | # With Counsel | % With Counsel | | | |
| | Asian/P.I. | 1 | 1 | 0 | 0% | | | | | | | |
| | Black | 6 | 4 | 2 | 33% | 6 | 1 | 5 | 83% | | | |
| Buffalo | Hispanic | 17 | 10 | 7 | 41% | 15 | 5 | 10 | 67% | | | |
| Dullalo | White | 47 | 29 | 18 | 38% | 58 | 19 | 39 | 67% | | | |
| | Other | | | | | 2 | 0 | 2 | 100% | | | |
| | Unknown | 13 | 5 | 8 | 62% | 51 | 10 | 41 | 80% | | | |
| | Black | 2 | 0 | 2 | 100% | | | | | | | |
| Hall | Hispanic | 32 | 17 | 15 | 47% | 1 | 0 | 1 | 100% | | | |
| I Idli | White | 24 | 13 | 11 | 46% | 2 | 0 | 2 | 100% | | | |
| | Unknown | 3 | 2 | 1 | 33% | 511 | 130 | 381 | 75% | | | |
| District | District Total 145 81 64 44% 646 165 481 | | | | | | 74% | | | | | |

Part (a) Juvenile Petitions and Adjudications

Nebraska Revised Statute 24-1007 (a) Juveniles prosecuted in juvenile court under subdivision (1), (2), (3)(b), or (4) of section 43-247, including the total number of filings and adjudications.

The Juvenile Petitions and Adjudications tables report the number of new juvenile cases and corresponding percent of adjudications by case type and demographic group for cases filed in 2018. The data consists of both county court and separate juvenile court cases. Only the most serious offense is counted for cases with multiple charges, pleas or findings. Cases are counted in the Admit column if at least one charge was admitted to in court. Supplemental petitions are not included in this data set. Cases filed in November or December of 2018 may not have reached the adjudication stage of proceedings. Juvenile cases where the age is unknown, if any, are included in the report.

| | Juvenile Petitions and Adjudication by Case Type District | | | | | | | | | | | | |
|--------------------|--|-------|-----------------|------------|----------------|-------|------------|-------------|-------|------------|--------|-------|------------|
| Dama | | Tra | Traffic Offense | | Status Offense | | | Misdemeanor | | | Felony | | |
| Demo- graphic | Cohort | Cases | Admit | % Admit | Cases | Admit | % Admit | Cases | Admit | % Admit | Cases | Admit | % Admit |
| | 11-13 | 1 | 1 | 100% | 7 | 3 | 43% | 28 | 21 | 75% | 2 | 0 | 0% |
| Age | 14-15 | 19 | 15 | 79% | 10 | 6 | 60% | 50 | 25 | 50% | 6 | 6 | 100% |
| Group | 16 | 17 | 14 | 82% | 10 | 5 | 50% | 37 | 24 | 65% | 7 | 2 | 29% |
| | 17 | 22 | 16 | 73% | 4 | 4 | 100% | 52 | 25 | 48% | 4 | 2 | 50% |
| | Female | 24 | 21 | 88% | 13 | 9 | 69% | 61 | 39 | 64% | 3 | 3 | 100% |
| Gender | Male | 34 | 24 | 71% | 17 | 9 | 53% | 101 | 51 | 50% | 16 | 7 | 44% |
| | Unknown | 1 | 1 | 100% | 1 | 0 | 0% | 5 | 5 | 100% | 0 | 0 | 0% |
| | Asian/P.I. | 1 | 1 | 100% | 0 | 0 | 0% | 0 | 0 | 0% | 0 | 0 | 0% |
| | Black | 1 | 1 | 100% | 0 | 0 | 0% | 8 | 6 | 75% | 1 | 1 | 100% |
| Race/ Ethnicity | Hispanic | 5 | 4 | 80% | 4 | 1 | 25% | 20 | 12 | 60% | 0 | 0 | 0% |
| | White | 47 | 36 | 77% | 21 | 16 | 76% | 114 | 64 | 56% | 14 | 5 | 36% |
| | Unknown | 5 | 4 | 80% | 6 | 1 | 17% | 25 | 13 | 52% | 4 | 4 | 100% |
| District T | otal | 59 | 46 | 78% | 31 | 18 | 58% | 167 | 95 | 57% | 19 | 10 | 53% |

| | | | Juve | enile Ca | ases and Count | | dicatio Age Gr | | se Typ | e, | | | |
|------------|--------------|-------|-----------|------------|-------------------|----------|-------------------|-------|---------|------------|-------|--------|------------|
| | A = = | Tra | ffic Offe | nse | Sta | tus Offe | nse | Mis | sdemear | nor | | Felony | |
| County | Age Group | Cases | Admit | % Admit | Cases | Admit | % Admit | Cases | Admit | % Admit | Cases | Admit | % Admit |
| | 11-13 | 1 | 1 | 100% | 0 | 0 | 0% | 21 | 16 | 76% | 2 | 0 | 0% |
| Λ d a a | 14-15 | 11 | 10 | 91% | 7 | 4 | 57% | 27 | 16 | 59% | 2 | 2 | 100% |
| Adams | 16 | 13 | 11 | 85% | 4 | 0 | 0% | 19 | 13 | 68% | 4 | 2 | 50% |
| | 17 | 15 | 12 | 80% | 3 | 3 | 100% | 28 | 14 | 50% | 3 | 2 | 67% |
| | 11-13 | 0 | 0 | 0% | 3 | 1 | 33% | 1 | 1 | 100% | 0 | 0 | 0% |
| Clay | 14-15 | 3 | 1 | 33% | 2 | 1 | 50% | 3 | 1 | 33% | 1 | 1 | 100% |
| Clay | 16 | 2 | 2 | 100% | 1 | 1 | 100% | 2 | 0 | 0% | 1 | 0 | 0% |
| | 17 | 3 | 2 | 67% | 1 | 1 | 100% | 4 | 4 | 100% | 0 | 0 | 0% |
| | 14-15 | 0 | 0 | 0% | 0 | 0 | 0% | 0 | 0 | 0% | 1 | 1 | 100% |
| Fillmore | 16 | 1 | 1 | 100% | 0 | 0 | 0% | 0 | 0 | 0% | 0 | 0 | 0% |
| | 17 | 0 | 0 | 0% | 0 | 0 | 0% | 2 | 2 | 100% | 0 | 0 | 0% |
| | 14-15 | 0 | 0 | 0% | 0 | 0 | 0% | 1 | 1 | 100% | 0 | 0 | 0% |
| Franklin | 16 | 0 | 0 | 0% | 0 | 0 | 0% | 2 | 0 | 0% | 0 | 0 | 0% |
| - | 17 | 0 | 0 | 0% | 0 | 0 | 0% | 2 | 0 | 0% | 0 | 0 | 0% |
| | 11-13 | 0 | 0 | 0% | 2 | 1 | 50% | 0 | 0 | 0% | 0 | 0 | 0% |
| l la da a | 14-15 | 1 | 1 | 100% | 0 | 0 | 0% | 6 | 1 | 17% | 0 | 0 | 0% |
| Harlan | 16 | 0 | 0 | 0% | 3 | 3 | 100% | 3 | 3 | 100% | 0 | 0 | 0% |
| | 17 | 0 | 0 | 0% | 0 | 0 | 0% | 7 | 2 | 29% | 0 | 0 | 0% |
| | 11-13 | 0 | 0 | 0% | 0 | 0 | 0% | 1 | 1 | 100% | 0 | 0 | 0% |
| 1/ | 14-15 | 2 | 2 | 100% | 1 | 1 | 100% | 2 | 2 | 100% | 1 | 1 | 100% |
| Kearney | 16 | 0 | 0 | 0% | 2 | 1 | 50% | 4 | 4 | 100% | 0 | 0 | 0% |
| | 17 | 1 | 1 | 100% | 0 | 0 | 0% | 0 | 0 | 0% | 0 | 0 | 0% |
| | 11-13 | 0 | 0 | 0% | 0 | 0 | 0% | 1 | 1 | 100% | 0 | 0 | 0% |
| | 14-15 | 1 | 0 | 0% | 0 | 0 | 0% | 1 | 0 | 0% | 1 | 1 | 100% |
| Nuckolls | 16 | 0 | 0 | 0% | 0 | 0 | 0% | 1 | 0 | 0% | 0 | 0 | 0% |
| | 17 | 0 | 0 | 0% | 0 | 0 | 0% | 1 | 1 | 100% | 0 | 0 | 0% |
| | 11-13 | 0 | 0 | 0% | 2 | 1 | 50% | 4 | 2 | 50% | 0 | 0 | 0% |
| Dhal | 14-15 | 1 | 1 | 100% | 0 | 0 | 0% | 10 | 4 | 40% | 0 | 0 | 0% |
| Phelps | 16 | 1 | 0 | 0% | 0 | 0 | 0% | 4 | 3 | 75% | 2 | 0 | 0% |
| | 17 | 3 | 1 | 33% | 0 | 0 | 0% | 8 | 2 | 25% | 1 | 0 | 0% |
| Webster | 16 | 0 | 0 | 0% | 0 | 0 | 0% | 2 | 1 | 50% | 0 | 0 | 0% |
| District T | otal | 59 | 46 | 78% | 31 | 18 | 58% | 167 | 95 | 57% | 19 | 10 | 53% |

| | | | Juver | nile Cas | | | ication Gende | by Cas | е Туре | , | | | | |
|-------------|---------|-------|------------|------------|-------|----------------|------------------|--------|-------------|------------|-------|--------|------------|--|
| | | Tra | ffic Offer | nse | Sta | Status Offense | | | Misdemeanor | | | Felony | | |
| County | Gender | Cases | Admit | % Admit | Cases | Admit | % Admit | Cases | Admit | % Admit | Cases | Admit | % Admit | |
| | Female | 18 | 16 | 89% | 6 | 5 | 83% | 37 | 26 | 70% | 2 | 2 | 100% | |
| Adams | Male | 21 | 17 | 81% | 7 | 2 | 29% | 56 | 31 | 55% | 9 | 4 | 44% | |
| | Unknown | 1 | 1 | 100% | 1 | 0 | 0% | 2 | 2 | 100% | 0 | 0 | 0% | |
| Clay | Female | 0 | 0 | 0% | 1 | 1 | 100% | 5 | 2 | 40% | 0 | 0 | 0% | |
| Clay | Male | 8 | 5 | 62% | 6 | 3 | 50% | 5 | 4 | 80% | 2 | 1 | 50% | |
| C:lles s rs | Female | 1 | 1 | 100% | 0 | 0 | 0% | 1 | 1 | 100% | 1 | 1 | 100% | |
| Fillmore | Unknown | 0 | 0 | 0% | 0 | 0 | 0% | 1 | 1 | 100% | 0 | 0 | 0% | |
| Franklin | Male | 0 | 0 | 0% | 0 | 0 | 0% | 5 | 1 | 20% | 0 | 0 | 0% | |
| l la da a | Female | 1 | 1 | 100% | 2 | 1 | 50% | 5 | 3 | 60% | 0 | 0 | 0% | |
| Harlan | Male | 0 | 0 | 0% | 3 | 3 | 100% | 11 | 3 | 27% | 0 | 0 | 0% | |
| Kaaman | Female | 2 | 2 | 100% | 2 | 1 | 50% | 2 | 2 | 100% | 0 | 0 | 0% | |
| Kearney | Male | 1 | 1 | 100% | 1 | 1 | 100% | 5 | 5 | 100% | 1 | 1 | 100% | |
| | Female | 0 | 0 | 0% | 0 | 0 | 0% | 2 | 1 | 50% | 0 | 0 | 0% | |
| Nuckolls | Male | 1 | 0 | 0% | 0 | 0 | 0% | 1 | 0 | 0% | 1 | 1 | 100% | |
| | Unknown | 0 | 0 | 0% | 0 | 0 | 0% | 1 | 1 | 100% | 0 | 0 | 0% | |
| | Female | 2 | 1 | 50% | 2 | 1 | 50% | 8 | 3 | 38% | 0 | 0 | 0% | |
| Phelps | Male | 3 | 1 | 33% | 0 | 0 | 0% | 17 | 7 | 41% | 3 | 0 | 0% | |
| | Unknown | 0 | 0 | 0% | 0 | 0 | 0% | 1 | 1 | 100% | 0 | 0 | 0% | |
| \\/ok = + = | Female | 0 | 0 | 0% | 0 | 0 | 0% | 1 | 1 | 100% | 0 | 0 | 0% | |
| Webster | Male | 0 | 0 | 0% | 0 | 0 | 0% | 1 | 0 | 0% | 0 | 0 | 0% | |
| District T | otal | 59 | 46 | 78% | 31 | 18 | 58% | 167 | 95 | 57% | 19 | 10 | 53% | |

| | | | Juven | | ses and unty ar | | | | е Туре | , | | | |
|------------|------------|-------|------------|------------|--------------------|----------|------------|-------|---------|------------|--------|-------|------------|
| | | Tra | ffic Offer | nse | Sta | tus Offe | nse | Mis | sdemear | nor | Felony | | |
| County | Race | Cases | Admit | % Admit | Cases | Admit | % Admit | Cases | Admit | % Admit | Cases | Admit | % Admit |
| | Black | 1 | 1 | 100% | 0 | 0 | 0% | 8 | 6 | 75% | 1 | 1 | 100% |
| Adams | Hispanic | 4 | 3 | 75% | 2 | 0 | 0% | 17 | 10 | 59% | 0 | 0 | 0% |
| Adams | White | 33 | 28 | 85% | 8 | 6 | 75% | 55 | 33 | 60% | 9 | 4 | 44% |
| | Unknown | 2 | 2 | 100% | 4 | 1 | 25% | 15 | 10 | 67% | 1 | 1 | 100% |
| | Hispanic | 0 | 0 | 0% | 1 | 0 | 0% | 1 | 1 | 100% | 0 | 0 | 0% |
| Clay | White | 8 | 5 | 62% | 4 | 4 | 100% | 8 | 5 | 62% | 1 | 0 | 0% |
| | Unknown | 0 | 0 | 0% | 2 | 0 | 0% | 1 | 0 | 0% | 1 | 1 | 100% |
| | Hispanic | 1 | 1 | 100% | 0 | 0 | 0% | 0 | 0 | 0% | 0 | 0 | 0% |
| Fillmore | White | 0 | 0 | 0% | 0 | 0 | 0% | 1 | 1 | 100% | 0 | 0 | 0% |
| | Unknown | 0 | 0 | 0% | 0 | 0 | 0% | 1 | 1 | 100% | 1 | 1 | 100% |
| Franklin | White | 0 | 0 | 0% | 0 | 0 | 0% | 4 | 1 | 25% | 0 | 0 | 0% |
| rialikiili | Unknown | 0 | 0 | 0% | 0 | 0 | 0% | 1 | 0 | 0% | 0 | 0 | 0% |
| Harlan | Hispanic | 0 | 0 | 0% | 1 | 1 | 100% | 0 | 0 | 0% | 0 | 0 | 0% |
| Папап | White | 1 | 1 | 100% | 4 | 3 | 75% | 16 | 6 | 38% | 0 | 0 | 0% |
| | Asian/P.I. | 1 | 1 | 100% | 0 | 0 | 0% | 0 | 0 | 0% | 0 | 0 | 0% |
| Kearney | Hispanic | 0 | 0 | 0% | 0 | 0 | 0% | 1 | 1 | 100% | 0 | 0 | 0% |
| | White | 2 | 2 | 100% | 3 | 2 | 67% | 6 | 6 | 100% | 1 | 1 | 100% |
| Nuckolls | White | 1 | 0 | 0% | 0 | 0 | 0% | 2 | 1 | 50% | 0 | 0 | 0% |
| NUCKOIIS | Unknown | 0 | 0 | 0% | 0 | 0 | 0% | 2 | 1 | 50% | 1 | 1 | 100% |
| | Hispanic | 0 | 0 | 0% | 0 | 0 | 0% | 1 | 0 | 0% | 0 | 0 | 0% |
| Phelps | White | 2 | 0 | 0% | 2 | 1 | 50% | 21 | 11 | 52% | 3 | 0 | 0% |
| | Unknown | 3 | 2 | 67% | 0 | 0 | 0% | 4 | 0 | 0% | 0 | 0 | 0% |
| Webster | White | 0 | 0 | 0% | 0 | 0 | 0% | 1 | 0 | 0% | 0 | 0 | 0% |
| vvenster | Unknown | 0 | 0 | 0% | 0 | 0 | 0% | 1 | 1 | 100% | 0 | 0 | 0% |
| District T | otal | 59 | 46 | 78% | 31 | 18 | 58% | 167 | 95 | 57% | 19 | 10 | 53% |

Part (b) Juveniles Prosecuted in Adult Criminal Court - Case Type

Nebraska Revised Statute 24-1007 (b) Juveniles prosecuted in adult criminal court for felonies, misdemeanors, and traffic offenses. The information shall include juveniles sentenced to terms in adult jails and prisons and juveniles placed on adult probation.

Juveniles Prosecuted in Adult Criminal Court tables consist of criminal and traffic cases in county court and criminal cases in district court that reached the point of sentencing in 2018. Cases with multiple charges are counted once per case and reported as the most severe offense. Cases for juveniles ages 13 and below must be filed and stay in juvenile court; however, judges have the authority to allow these cases in criminal court. Therefore, only juveniles ages 14 through 17 at the time of the offense appear in adult criminal court data, with rare exceptions.

| Juveniles Prosecuted in Adult Criminal Court by Case Type District | | | | | | | | | | |
|--|--------|----------------|---------------|----------------|---|--|--|--|--|--|
| | | All C | ases | Misder | neanor | | | | | |
| Demographic | Cohort | Total Cases | % of Total | Total Cases | % of Total for Case Type Group | | | | | |
| Age Group | 17 | 1 | 100% | 1 | 100% | | | | | |
| Gender | Male | 1 | 100% | 1 | 100% | | | | | |
| Race/Ethnicity | White | 1 | 100% | 1 | 100% | | | | | |
| District Total 1 100% 1 100% | | | | | | | | | | |

| Juven | Juveniles Prosecuted in Adult Criminal Court by Case Type, County and Age Group | | | | | | | | | | | |
|------------------------|---|-------------------|---------|---------------|--------|--|--|--|--|--|--|--|
| County | Age Group | All Cases # | Traffic | Misdemeanor # | Felony | | | | | | | |
| Adams | 17 | 1 | 0 | 1 | 0 | | | | | | | |
| District Total 1 0 1 0 | | | | | | | | | | | | |

| Juveni | Juveniles Prosecuted in Adult Criminal Court by Case Type, County and Gender | | | | | | | | | | | |
|------------------------|--|-------------------|---------|---------------|-------------|--|--|--|--|--|--|--|
| County | Gender | All Cases # | Traffic | Misdemeanor # | Felony # | | | | | | | |
| Adams | Male | 1 | 0 | 1 | 0 | | | | | | | |
| District Total 1 0 1 0 | | | | | | | | | | | | |

| Crim | Juveniles Prosecuted in Adult Criminal Court by Case Type, County and Race/Ethnicity | | | | | | | | | |
|--------|--|--------------|-------------|--|--|--|--|--|--|--|
| County | Race | All Cases | Misdemeanor | | | | | | | |
| | | # | # | | | | | | | |
| Adams | dams White 1 1 | | | | | | | | | |

1

District Total

Part (b) Juveniles Prosecuted in Adult Criminal Court - Sentence

Nebraska Revised Statute 24-1007 (b) Juveniles prosecuted in adult criminal court for felonies, misdemeanors, and traffic offenses. The information shall include juveniles sentenced to terms in adult jails and prisons and juveniles placed on adult probation.

Juveniles Prosecuted in Adult Criminal Court tables include criminal and traffic cases in county court and criminal cases in district court that reached the point of sentencing in 2018. All sentencing types are included where multiple sentencing types occur within a case (ex. probation/jail). Age is calculated from the age at offense, not the age at sentencing.

| | Juveniles Prosecuted in Adult Criminal Court by Sentencing District | | | | | | | | | | | | |
|----------------|---|-----------------------|---------------|------------------------------|------|-----------------------|----------------|-----------------------|----------------|--|--|--|--|
| | | Total C | ases | Probation | | Jail | | Prison | | | | | |
| Demographic | Cohort | Number of Cases | % of Total | Number of Cohort % of Cohort | | Number of Cases | % of Cohort | Number of Cases | % of Cohort | | | | |
| Age Group | 17 | 1 | 100% | 1 | 100% | 0 | 0% | 0 | 0% | | | | |
| Gender | Male | 1 | 100% | 1 | 100% | 0 | 0% | 0 | 0% | | | | |
| Race/Ethnicity | White | 1 | 100% | 1 100% | | 0 | 0% | 0 | 0% | | | | |
| Total Cas | es | 1 | 100% | 1 | 100% | 0 | 0% | 0 | 0% | | | | |

| Juveniles Prosecuted in Adult Criminal Court by Sentence, County and Age Group | | | | | | | | | | |
|--|--------------|-----------------------|-----------------|-----------------------|-----------------------|--|--|--|--|--|
| | Λαο | Total Cases | Probation | Jail | Prison | | | | | |
| County | Age Group | Number of Cases | Number of Cases | Number of Cases | Number of Cases | | | | | |
| Adams | 17 | 1 | 1 | 0 | 0 | | | | | |
| District Total | | 1 | 1 | 0 | 0 | | | | | |

| Juven | Juveniles Prosecuted in Adult Criminal Court by Sentence, County and Gender | | | | | | | | | | |
|----------------|---|--------------------------|-----------------|-----------------------|-----------------------|--------|--|--|--|--|--|
| | | Total Cases Probation | | Probation | Jail | Prison | | | | | |
| County | Gender | Number of Cases | Number of Cases | Number of Cases | Number of Cases | | | | | | |
| Adams | Male | 1 | 1 | 0 | 0 | | | | | | |
| District Total | | 1 | 1 | 0 | 0 | | | | | | |

Juveniles Prosecuted in Adult Criminal Court by Sentence, County and Race/Ethnicity Total Jail Prison Cases Probation County Race Number Number Number Number of of of of Cases Cases Cases Cases Adams White 0 1 1 0

1

0

0

1

District Total

Part (c) Motions to Transfer Cases and Cases Transferred

Nebraska Revised Statute 24-1007 (c) The number of motions to transfer and the number of cases transferred to adult court from juvenile court and from adult criminal court to juvenile court.

The data for Motions to Transfer Cases and Cases Transferred consists of county court and district court adult criminal cases and county court and separate juvenile court juvenile cases within the same county. Motions to transfer cases and cases transferred that were entered in 2018 were included in the file. Cases may have been filed previously and transferred in 2018. There can be multiple motions to transfer a case and all are reported; transfers occur once per case.

| Motions to Transfer Courts and Transfers District | | | | | | | | | | | | |
|--|------------|---|---------------|------------------------------|---------------|---|---------------|---------------------------|---------------|--|--|--|
| | | Juven | ile Cou | rt to Adult C | ourt | Adul | t Court | to Juvenile Cou | rt | | | |
| Demographic | Cohort | Motion to Transfer Juv to Adult | % of Total | Transfers Juv to Adult | % of Total | Motion to Transfer Adult to Juv | % of Total | Transfers Adult to Juv | % of Total | | | |
| | 14-15 | 0 | | 0 | | 0 | | 12 | 28% | | | |
| Age Group | 16 | 1 | 12% | 0 | | 0 | | 18 | 42% | | | |
| | 17 | 7 | 88% | 4 | 100% | 0 | | 13 | 30% | | | |
| Gender | Female | 1 | 12% | 1 | 25% | 0 | | 20 | 47% | | | |
| Gender | Male | 7 | 88% | 3 | 75% | 0 | | 23 | 53% | | | |
| | Asian/P.I. | 0 | | 0 | | 0 | | 1 | 2% | | | |
| | Black | 1 | 14% | 0 | | 0 | | 1 | 2% | | | |
| Race/Ethnicity | Hispanic | 1 | 14% | 1 | 33% | 0 | | 3 | 7% | | | |
| | White | 5 | 71% | 2 | 67% | 0 | | 37 | 88% | | | |
| | Unknown | 1 | | 1 | | 0 | | 1 | | | | |
| District Total | | 8 | | 4 | | 0 | | 43 | | | | |

| Motions to Transfer Courts and Transfers, County and Age Group | | | | | | | | | | | |
|---|--------------|--------------------------|-------------------------|--------------------------|---------------------------|--|--|--|--|--|--|
| | | | le Court to It Court | | ourt to Juvenile Court | | | | | | |
| County | Age Group | Motion to Transfer | Cases Transfered | Motion to Transfer | Cases Transfered | | | | | | |
| | 14-15 | 0 | 0 | 0 | 9 | | | | | | |
| Adams | 16 | 1 | 0 | 0 | 14 | | | | | | |
| | 17 | 7 | 4 | 0 | 12 | | | | | | |
| Clay | 16 | 0 | 0 | 0 | 1 | | | | | | |
| Fillmore | 16 | 0 | 0 | 0 | 1 | | | | | | |
| | 14-15 | 0 | 0 | 0 | 3 | | | | | | |
| Kearney | 16 | 0 | 0 | 0 | 2 | | | | | | |
| | 17 | 0 | 0 | 0 | 1 | | | | | | |
| District T | otal | 8 | 4 | 0 | 43 | | | | | | |

| Motions to Transfer Courts and Transfers, County and Gender | | | | | | | | | | |
|--|--------|--|-------------------------|--------------------------|----------------------------------|--|--|--|--|--|
| | | | le Court to It Court | | Adult Court to Juvenile Court | | | | | |
| County | Gender | Motion to Transfer Transfered | | Motion to Transfer | Cases Transfered | | | | | |
| Adams | Female | 1 | 1 | 0 | 16 | | | | | |
| Auams | Male | 7 | 3 | 0 | 19 | | | | | |
| Clay | Male | 0 | 0 | 0 | 1 | | | | | |
| Fillmore | Female | 0 | 0 | 0 | 1 | | | | | |
| Voornov | Female | 0 | 0 | 0 | 3 | | | | | |
| Kearney | Male | 0 | 0 | 0 | 3 | | | | | |
| District T | otal | 8 | 4 | 0 | 43 | | | | | |

| Motions to Transfer Courts and Transfers, County and Race/Ethnicity | | | | | | | | | | | |
|--|--------------------|--------------------------|-------------------------|--------------------------|---------------------------|--|--|--|--|--|--|
| | | | le Court to It Court | | ourt to Juvenile Court | | | | | | |
| County | Race/ Ethnicity | Motion to Transfer | Cases Transfered | Motion to Transfer | Cases Transfered | | | | | | |
| | Black | 1 | 0 | 0 | 1 | | | | | | |
| Adams | Hispanic | 1 | 1 | 0 | 1 | | | | | | |
| Audilis | White | 5 | 2 | 0 | 32 | | | | | | |
| | Unknown | 1 | 1 | 0 | 1 | | | | | | |
| Clay | White | 0 | 0 | 0 | 1 | | | | | | |
| Fillmore | Hispanic | 0 | 0 | 0 | 1 | | | | | | |
| | Asian/P.I. | 0 | 0 | 0 | 1 | | | | | | |
| Kearney | Hispanic | 0 | 0 | 0 | 1 | | | | | | |
| | White | 0 | 0 | 0 | 4 | | | | | | |
| District T | otal | 8 | 4 | 0 | 43 | | | | | | |

Part (d) Juvenile Probation Activity

Nebraska Revised Statute 24-1007 (d) Juveniles placed on juvenile probation, the number of juveniles on probation in out-of-home care, the number of juveniles completing probation, the number of motions to revoke probation and probation revocations, and the average length of time on probation.

The Juvenile Probation Activity data is provided from the case management system, Nebraska Probation Application for Community Safety (NPACS). The table reports the number and percent of youth with various activity in 2018. Youth are counted once in each category, regardless of the number of out-of-home placements, motions to revoke, or cases they may have in the court system. Age groups are calculated specific to the activity as footnoted.

| | Juvenile Probation Activity District | | | | | | | | | | | |
|----------------|---|---------------|---------------|--------------------------|---------------|----------------------|---------------|----------------------|---------------|-------------------------|---------------|--|
| | Cabart | Place Prob | | Out-of-home Placement | | Motions to Revoke | | Probation Revoked | | Satisfactory Release | | |
| Demographic | Cohort | # of Youth | % of Total | # of Youth | % of Total | # of Youth | % of Total | # of Youth | % of Total | # of Youth | % of Total | |
| | 10 & under | 0 | 0% | 0 | 0% | 0 | 0% | 0 | 0% | 2 | 1% | |
| | 11-13 | 28 | 16% | 16 | 13% | 8 | 6% | 0 | 0% | 20 | 10% | |
| Ago Croup | 14-15 | 56 | 33% | 41 | 34% | 32 | 24% | 0 | 0% | 52 | 27% | |
| Age Group | 16 | 34 | 20% | 24 | 20% | 18 | 14% | 0 | 0% | 41 | 21% | |
| | 17 | 51 | 30% | 25 | 21% | 36 | 27% | 2 | 100% | 60 | 31% | |
| | 18 | 3 | 2% | 13 | 11% | 38 | 29% | 0 | 0% | 16 | 8% | |
| Gender | Female | 58 | 34% | 53 | 45% | 40 | 30% | 0 | 0% | 72 | 38% | |
| Gender | Male | 114 | 66% | 66 | 55% | 92 | 70% | 2 | 100% | 119 | 62% | |
| Race | Hispanic | 28 | 16% | 20 | 17% | 24 | 18% | 0 | 0% | 27 | 14% | |
| Race | Not Hispanic | 144 | 84% | 99 | 83% | 108 | 82% | 2 | 100% | 164 | 86% | |
| Ethnicity | Hispanic | 28 | 16% | 20 | 17% | 24 | 18% | 0 | 0% | 27 | 14% | |
| Ethinicity | Not Hispanic | 144 | 84% | 99 | 83% | 108 | 82% | 2 | 100% | 164 | 86% | |
| District Total | | 172 | 100% | 119 | 100% | 132 | 100% | 2 | 100% | 191 | 100% | |

^{1.} Age at which the probation term began. 2. Age at the first admission to out-of-home placement. 3. Age as of the file date for motion to revoke. 4. Age as of the disposition date for motion to revoke. 5. Age as of the disposition date for discharge from probation.

Part (d) Juvenile Probation - Youth Risk Level and Length of Probation

Nebraska Revised Statute 24-1007 (d) Juveniles placed on juvenile probation, the number of juveniles on probation in out-of-home care, the number of juveniles completing probation, the number of motions to revoke probation and probation revocations, and the average length of time on probation.

Youth Level of Service/Case Management Inventory (YLS/CMI) is an assessment tool used to determine the level of risk and appropriate placement for youth on probation. The following table shows the classification results of youth upon entry and exit from probation. Youth that are determined to be low or moderate low risk go through Juvenile Community-Based Resource (JCBR/Low/Moderate Low), those determined to be high or moderate high risk go through Juvenile Community-Based Intervention (JCBI/High/Moderate HighRisk)

| Y | Youth Risk Levels and Length of Probation | | | | | | | | | | |
|------------------|---|----------------------------------|---------------|--------------|------------------------------------|----------------------------|--------|--|--|--|--|
| _ | | Initial Risk | Level | Final F | Risk Level | Avg Length of Probation | | | | | |
| Demo- graphic | Cohort | JCBR/ Low/ Moderate Low | JCBI/ High | JCBR/ Low | JCBI/ High/ Moderate High | Total Youth | Months | | | | |
| | 11-13 | 5 | 9 | 3 | 1 | 4 | 9.8 | | | | |
| | 14-15 | 8 | 20 | 6 | 4 | 10 | 10.6 | | | | |
| Age Group | 16 | 4 | 13 | 6 | 5 | 11 | 15.4 | | | | |
| | 17 | 11 | 15 | 11 | 10 | 21 | 14.7 | | | | |
| | 18 | 2 | 0 | 17 | 29 | 46 | 17.0 | | | | |
| Gender | Female | 8 | 21 | 11 | 15 | 26 | 15.8 | | | | |
| Gender | Male | 22 | 36 | 32 | 34 | 66 | 15.0 | | | | |
| | Am. Indian | 0 | 2 | 0 | 3 | 3 | 16.3 | | | | |
| Dana | Black | 2 | 4 | 1 | 4 | 5 | 25.4 | | | | |
| Race | White | 22 | 42 | 33 | 37 | 70 | 14.8 | | | | |
| | Other | 6 | 9 | 9 | 5 | 14 | 13.4 | | | | |
| Ethnicity | Hispanic | 5 | 9 | 11 | 7 | 18 | 12.3 | | | | |
| Ethnicity | Not Hispanic | 25 | 48 | 32 | 42 | 74 | 16.0 | | | | |
| District Tot | al | 30 | 57 | 43 | 49 | 92 | 15.2 | | | | |

^{*} The Juvenile Court's jurisdicition terminates at the age of majority. The age group for 18 year olds average length of probation includes 18 and 19 year olds.

The Juvenile Court's jurisdiction terminates at the age of majority. The age group for 18 year olds average length of probation includes 18 and 19 year olds.

^{**} No YLS/CMI assessment completed prior to termination of probation due to a brief probation term or successful completion of pre-dispositional services.1 Age at which probation term began.2 Age as of the disposition date for discharge from probation 3 Age as of the disposition date for discharge from probation

^{**} No YLS/CMI assessment completed prior to termination of probation due to a brief probation term or successful completion of pre-dispositional services. 1 Age at which probation term began. 2 Age as of the disposition date for discharge from probation. 3 Age as of the disposition date for discharge from probation.

Part (e) Juveniles Access to Counsel

Nebraska Revised Statute 24-1007 (e) juveniles with and without access to counsel in juvenile and adult court, both appointed and retained.

The Juveniles Access to Counsel table displays the percent of juveniles represented by an attorney in criminal cases from county court and district court and juvenile cases from county court and separate juvenile court. Data includes new cases filed and cases transferred from one county to another during calendar year 2018. Cases filed in 2018 may not have reached the sentencing/adjudication stage of proceedings.

| Juvenile Access to Counsel District | | | | | | | | | | | |
|--|------------|-------------------------------------|-------------------------|-------------------|-------------------|-------------------------------------|-------------------------|-------------------|-------------------|--|--|
| | | | Criminal C | ourt Cases | • | | Juvenile C | ourt Cases | • | | |
| Demographic | Cohort | Total Criminal Court Cases | # Without Counsel | # With Counsel | % With Counsel | Total Juvenile Court Cases | # Without Counsel | # With Counsel | % With Counsel | | |
| | 10 & under | | | | | 2 | 1 | 1 | 50% | | |
| | 11-13 | | | | | 45 | 16 | 29 | 64% | | |
| Age Group | 14-15 | 4 | 3 | 1 | 25% | 98 | 51 | 47 | 48% | | |
| | 16 | 11 | 6 | 5 | 45% | 86 | 40 | 46 | 53% | | |
| | 17 | 27 | 23 | 4 | 15% | 90 | 57 | 33 | 37% | | |
| | Female | 10 | 9 | 1 | 10% | 113 | 53 | 60 | 53% | | |
| Gender | Male | 28 | 21 | 7 | 25% | 197 | 103 | 94 | 48% | | |
| | Unknown | 4 | 2 | 2 | 50% | 11 | 9 | 2 | 18% | | |
| | Asian/P.I. | | | | | 1 | 1 | 0 | 0% | | |
| | Black | | | | | 10 | 3 | 7 | 70% | | |
| Race/Ethnicity | Hispanic | 6 | 4 | 2 | 33% | 33 | 14 | 19 | 58% | | |
| | White | 29 | 25 | 4 | 14% | 225 | 121 | 104 | 46% | | |
| | Unknown | 7 | 3 | 4 | 57% | 52 | 26 | 26 | 50% | | |
| District Total | | 42 | 32 | 10 | 24% | 321 | 165 | 156 | 49% | | |

| | | | | | s to Cour d Age Gro | | | | |
|----------|------------|-------------------------------------|-------------------------|-------------------|------------------------|-------------------------------------|-------------------------|-------------------|-------------------|
| | | | Dy Co Criminal C | | | _ | Juvenile C | ourt Cases | |
| County | Age Group | Total Criminal Court Cases | # Without Counsel | # With Counsel | % With Counsel | Total Juvenile Court Cases | # Without Counsel | # With Counsel | % With Counsel |
| | 11-13 | | | | | 29 | 8 | 21 | 72% |
| Adams | 14-15 | 1 | 1 | 0 | 0% | 51 | 29 | 22 | 43% |
| Adams | 16 | 5 | 2 | 3 | 60% | 48 | 24 | 24 | 50% |
| | 17 | 16 | 12 | 4 | 25% | 51 | 29 | 22 | 43% |
| | 10 & under | | | | | 1 | 0 | 1 | 100% |
| | 11-13 | | | | | 4 | 2 | 2 | 50% |
| Clay | 14-15 | | | | | 11 | 4 | 7 | 64% |
| | 16 | | | | | 8 | 3 | 5 | 62% |
| | 17 | | | | | 9 | 6 | 3 | 33% |
| | 14-15 | | | | | 1 | 0 | 1 | 100% |
| Fillmore | 16 | | | | | 1 | 1 | 0 | 0% |
| | 17 | 1 | 1 | 0 | 0% | 3 | 2 | 1 | 33% |
| | 14-15 | | | | | 1 | 0 | 1 | 100% |
| Franklin | 16 | 1 | 1 | 0 | 0% | 2 | 1 | 1 | 50% |
| | 17 | | | | | 4 | 1 | 3 | 75% |
| | 11-13 | | | | | 2 | 1 | 1 | 50% |
| | 14-15 | 1 | 1 | 0 | 0% | 8 | 4 | 4 | 50% |
| Harlan | 16 | | | | | 8 | 2 | 6 | 75% |
| | 17 | 4 | 4 | 0 | 0% | 7 | 6 | 1 | 14% |
| | 11-13 | | | | | 3 | 1 | 2 | 67% |
| | 14-15 | 2 | 1 | 1 | 50% | 6 | 2 | 4 | 67% |
| Kearney | 16 | 3 | 3 | 0 | 0% | 6 | 2 | 4 | 67% |
| | 17 | 3 | 3 | 0 | 0% | 2 | 1 | 1 | 50% |
| | 11-13 | | | | | 1 | 0 | 1 | 100% |
| | 14-15 | | | | | 4 | 2 | 2 | 50% |
| Nuckolls | 16 | | | | | 1 | 1 | 0 | 0% |
| | 17 | | | | | 1 | 0 | 1 | 100% |
| | 11-13 | | | | | 6 | 4 | 2 | 33% |
| | 14-15 | | | | | 14 | 9 | 5 | 36% |
| Phelps | 16 | 2 | 0 | 2 | 100% | 8 | 5 | 3 | 38% |
| | 17 | 3 | 3 | 0 | 0% | 12 | 11 | 1 | 8% |
| | 10 & under | | | | | 1 | 1 | 0 | 0% |
| Webster | 14-15 | | | | | 2 | 1 | 1 | 50% |

| | | | | ile Acces ounty and | | | | | | | | |
|------------|--|--|--|------------------------|--|---|---|---|-----|--|--|--|
| | Criminal Court Cases Juvenile Court Cases | | | | | | | | | | | |
| County | County Age Group Total Criminal Court Cases Total # Without Counsel Co | | | | | | | | | | | |
| Webster | 16 | | | | | 4 | 1 | 3 | 75% | | | |
| vvenster | 17 1 1 0 0% | | | | | | | | | | | |
| District T | District Total 42 32 10 24% 321 165 156 49% | | | | | | | | | | | |

| | | | | | ss to Cou .nd Gend | | | | |
|------------|---------|-------------------------------------|-------------------------|-------------------|-----------------------|-------------------------------------|-------------------------|-------------------|-------------------|
| | | | Criminal C | ourt Cases | ; | | Juvenile C | ourt Cases | ; |
| County | Gender | Total Criminal Court Cases | # Without Counsel | # With Counsel | % With Counsel | Total Juvenile Court Cases | # Without Counsel | # With Counsel | % With Counsel |
| | Female | 8 | 7 | 1 | 12% | 70 | 33 | 37 | 53% |
| Adams | Male | 13 | 7 | 6 | 46% | 103 | 52 | 51 | 50% |
| | Unknown | 1 | 1 | 0 | 0% | 6 | 5 | 1 | 17% |
| Clavi | Female | | | | | 6 | 3 | 3 | 50% |
| Clay | Male | | | | | 27 | 12 | 15 | 56% |
| | Female | | | | | 3 | 1 | 2 | 67% |
| Fillmore | Male | 1 | 1 | 0 | 0% | 1 | 1 | 0 | 0% |
| | Unknown | | | | | 1 | 1 | 0 | 0% |
| Farablia | Female | | | | | 1 | 0 | 1 | 100% |
| Franklin | Male | 1 | 1 | 0 | 0% | 6 | 2 | 4 | 67% |
| | Female | 1 | 1 | 0 | 0% | 10 | 5 | 5 | 50% |
| Harlan | Male | 3 | 3 | 0 | 0% | 15 | 8 | 7 | 47% |
| | Unknown | 1 | 1 | 0 | 0% | | | | |
| 1/ | Female | 1 | 1 | 0 | 0% | 7 | 2 | 5 | 71% |
| Kearney | Male | 7 | 6 | 1 | 14% | 10 | 4 | 6 | 60% |
| | Female | | | | | 3 | 0 | 3 | 100% |
| Nuckolls | Male | | | | | 3 | 3 | 0 | 0% |
| | Unknown | | | | | 1 | 0 | 1 | 100% |
| | Female | | | | | 12 | 9 | 3 | 25% |
| Phelps | Male | 3 | 3 | 0 | 0% | 27 | 19 | 8 | 30% |
| | Unknown | 2 | 0 | 2 | 100% | 1 | 1 | 0 | 0% |
| | Female | | | | | 1 | 0 | 1 | 100% |
| Webster | Male | | | | | 5 | 2 | 3 | 60% |
| | Unknown | | | | | 2 | 2 | 0 | 0% |
| District T | otal | 42 | 32 | 10 | 24% | 321 | 165 | 156 | 49% |

| | Juvenile Access to Counsel by County and Race/Ethnicity Criminal Court Cases Juvenile Court Cases | | | | | | | | | | | |
|------------|---|-------------------------------------|-------------------------|-------------------|-------------------|-------------------------------------|-------------------------|-------------------|-------------------|--|--|--|
| | | | Criminal C | ourt Cases | 3 | | Juvenile C | ourt Cases | ; | | | |
| County | Race/ Ethnicity | Total Criminal Court Cases | # Without Counsel | # With Counsel | % With Counsel | Total Juvenile Court Cases | # Without Counsel | # With Counsel | % With Counsel | | | |
| | Black | | | | | 10 | 3 | 7 | 70% | | | |
| A -1 | Hispanic | 2 | 1 | 1 | 50% | 23 | 10 | 13 | 57% | | | |
| Adams | White | 17 | 13 | 4 | 24% | 120 | 65 | 55 | 46% | | | |
| | Unknown | 3 | 1 | 2 | 67% | 26 | 12 | 14 | 54% | | | |
| | Hispanic | | | | | 4 | 0 | 4 | 100% | | | |
| Clay | White | | | | | 23 | 12 | 11 | 48% | | | |
| | Unknown | | | | | 6 | 3 | 3 | 50% | | | |
| | Hispanic | | | | | 1 | 1 | 0 | 0% | | | |
| Fillmore | White | 1 | 1 | 0 | 0% | 2 | 2 | 0 | 0% | | | |
| | Unknown | | | | | 2 | 0 | 2 | 100% | | | |
| | Hispanic | 1 | 1 | 0 | 0% | 1 | 0 | 1 | 100% | | | |
| Franklin | White | | | | | 5 | 1 | 4 | 80% | | | |
| | Unknown | | | | | 1 | 1 | 0 | 0% | | | |
| | Hispanic | | | | | 1 | 1 | 0 | 0% | | | |
| Harlan | White | 4 | 4 | 0 | 0% | 24 | 12 | 12 | 50% | | | |
| | Unknown | 1 | 1 | 0 | 0% | | | | | | | |
| | Asian/P.I. | | | | | 1 | 1 | 0 | 0% | | | |
| 1/ | Hispanic | 2 | 1 | 1 | 50% | 2 | 1 | 1 | 50% | | | |
| Kearney | White | 6 | 6 | 0 | 0% | 13 | 4 | 9 | 69% | | | |
| | Unknown | | | | | 1 | 0 | 1 | 100% | | | |
| NI III | White | | | | | 4 | 2 | 2 | 50% | | | |
| Nuckolls | Unknown | | | | | 3 | 1 | 2 | 67% | | | |
| | Hispanic | 1 | 1 | 0 | 0% | 1 | 1 | 0 | 0% | | | |
| Phelps | White | 1 | 1 | 0 | 0% | 32 | 22 | 10 | 31% | | | |
| | Unknown | 3 | 1 | 2 | 67% | 7 | 6 | 1 | 14% | | | |
| \/\/a a=+= | White | | | | | 2 | 1 | 1 | 50% | | | |
| Webster | Unknown | | | | | 6 | 3 | 3 | 50% | | | |
| District T | otal | 42 | 32 | 10 | 24% | 321 | 165 | 156 | 49% | | | |

Part (a) Juvenile Petitions and Adjudications

Nebraska Revised Statute 24-1007 (a) Juveniles prosecuted in juvenile court under subdivision (1), (2), (3)(b), or (4) of section 43-247, including the total number of filings and adjudications.

The Juvenile Petitions and Adjudications tables report the number of new juvenile cases and corresponding percent of adjudications by case type and demographic group for cases filed in 2018. The data consists of both county court and separate juvenile court cases. Only the most serious offense is counted for cases with multiple charges, pleas or findings. Cases are counted in the Admit column if at least one charge was admitted to in court. Supplemental petitions are not included in this data set. Cases filed in November or December of 2018 may not have reached the adjudication stage of proceedings. Juvenile cases where the age is unknown, if any, are included in the report.

| | | J | uvenil | e Petiti | | d Adju Distric | | n by Ca | ise Typ | e | | | |
|------------------|------------|-------|------------|------------|-------|-------------------|------------|---------|---------|------------|-------|--------|------------|
| Dama | | Tra | ffic Offer | nse | Sta | tus Offei | nse | Mis | demear | nor | | Felony | |
| Demo- graphic | Cohort | Cases | Admit | % Admit | Cases | Admit | % Admit | Cases | Admit | % Admit | Cases | Admit | % Admit |
| | 10 & under | 0 | 0 | 0% | 1 | 0 | 0% | 0 | 0 | 0% | 0 | 0 | 0% |
| | 11-13 | 0 | 0 | 0% | 18 | 12 | 67% | 34 | 18 | 53% | 5 | 2 | 40% |
| Age Group | 14-15 | 4 | 3 | 75% | 28 | 23 | 82% | 85 | 60 | 71% | 14 | 13 | 93% |
| | 16 | 3 | 1 | 33% | 12 | 7 | 58% | 64 | 45 | 70% | 10 | 8 | 80% |
| | 17 | 1 | 0 | 0% | 9 | 6 | 67% | 63 | 45 | 71% | 19 | 15 | 79% |
| | Female | 3 | 2 | 67% | 30 | 17 | 57% | 67 | 48 | 72% | 6 | 5 | 83% |
| Gender | Male | 5 | 2 | 40% | 35 | 30 | 86% | 171 | 114 | 67% | 42 | 33 | 79% |
| | Unknown | 0 | 0 | 0% | 3 | 1 | 33% | 8 | 6 | 75% | 0 | 0 | 0% |
| | Am. Indian | 0 | 0 | 0% | 0 | 0 | 0% | 0 | 0 | 0% | 1 | 1 | 100% |
| | Asian/P.I. | 0 | 0 | 0% | 0 | 0 | 0% | 0 | 0 | 0% | 1 | 1 | 100% |
| Race/ | Black | 0 | 0 | 0% | 3 | 3 | 100% | 16 | 12 | 75% | 1 | 1 | 100% |
| Ethnicity | Hispanic | 1 | 1 | 100% | 8 | 7 | 88% | 59 | 47 | 80% | 8 | 8 | 100% |
| | White | 7 | 3 | 43% | 52 | 36 | 69% | 154 | 102 | 66% | 33 | 23 | 70% |
| | Unknown | 0 | 0 | 0% | 5 | 2 | 40% | 17 | 7 | 41% | 4 | 4 | 100% |
| District T | otal | 8 | 4 | 50% | 68 | 48 | 71% | 246 | 168 | 68% | 48 | 38 | 79% |

| | | Tro | ffic Offer | nse | Sto | tus Offe | nse | Mic | sdemear | or | | Felony | |
|-----------|------------|-------|------------|------------|-------|----------|------------|-------|---------|------------|-------|--------|------------|
| County | Age Group | Cases | Admit | % Admit | Cases | Admit | % Admit | Cases | Admit | % Admit | Cases | Admit | % Admit |
| | 11-13 | 0 | 0 | 0% | 1 | 1 | 100% | 0 | 0 | 0% | 0 | 0 | 0% |
| | 14-15 | 1 | 1 | 100% | 0 | 0 | 0% | 0 | 0 | 0% | 2 | 2 | 100% |
| Chase | 16 | 0 | 0 | 0% | 0 | 0 | 0% | 1 | 1 | 100% | 0 | 0 | 0% |
| | 17 | 0 | 0 | 0% | 0 | 0 | 0% | | | 100% | 0 | 0 | 0% |
| | 11-13 | | | | | | 0% | 1 | 1 | 20% | | | 0% |
| | | 0 | 0 | 0% | 2 | 0 | | 5 | 1 | | 0 | 0 | |
| Dawson | 14-15 | 0 | 0 | 0% | 3 | 3 | 100% | 25 | 20 | 80% | 4 | 4 | 100% |
| | 16 | 0 | 0 | 0% | 0 | 0 | 0% | 24 | 21 | 88% | 2 | 2 | 100% |
| | 17 | 0 | 0 | 0% | 4 | 3 | 75% | 26 | 22 | 85% | 15 | 12 | 80% |
| Dundy | 17 | 0 | 0 | 0% | 0 | 0 | 0% | 1 | 1 | 100% | 0 | 0 | 0% |
| | 11-13 | 0 | 0 | 0% | 1 | 1 | 100% | 0 | 0 | 0% | 0 | 0 | 0% |
| Frontier | 14-15 | 0 | 0 | 0% | 1 | 1 | 100% | 0 | 0 | 0% | 0 | 0 | 0% |
| | 17 | 0 | 0 | 0% | 1 | 1 | 100% | 0 | 0 | 0% | 0 | 0 | 0% |
| | 11-13 | 0 | 0 | 0% | 0 | 0 | 0% | 2 | 0 | 0% | 0 | 0 | 0% |
| Furnas | 14-15 | 0 | 0 | 0% | 1 | 1 | 100% | 3 | 1 | 33% | 1 | 1 | 100% |
| rumas | 16 | 0 | 0 | 0% | 0 | 0 | 0% | 4 | 3 | 75% | 0 | 0 | 0% |
| | 17 | 0 | 0 | 0% | 0 | 0 | 0% | 3 | 2 | 67% | 0 | 0 | 0% |
| Gosper | 14-15 | 0 | 0 | 0% | 0 | 0 | 0% | 1 | 0 | 0% | 0 | 0 | 0% |
| | 11-13 | 0 | 0 | 0% | 0 | 0 | 0% | 0 | 0 | 0% | 3 | 0 | 0% |
| | 14-15 | 1 | 0 | 0% | 0 | 0 | 0% | 1 | 0 | 0% | 1 | 0 | 0% |
| Hitchcock | 16 | 0 | 0 | 0% | 0 | 0 | 0% | 1 | 1 | 100% | 1 | 0 | 0% |
| | 17 | 0 | 0 | 0% | 0 | 0 | 0% | 1 | 1 | 100% | 0 | 0 | 0% |
| | 11-13 | 0 | 0 | 0% | 0 | 0 | 0% | 4 | 3 | 75% | 1 | 1 | 100% |
| | 14-15 | 0 | 0 | 0% | 4 | 4 | 100% | 6 | 6 | 100% | 1 | 1 | 100% |
| Keith | 16 | 0 | 0 | 0% | 0 | 0 | 0% | 1 | 1 | 100% | 0 | 0 | 0% |
| | 17 | 0 | 0 | 0% | 0 | 0 | 0% | 4 | 4 | 100% | 0 | 0 | 0% |
| | 10 & under | 0 | 0 | 0% | 1 | 0 | 0% | 0 | 0 | 0% | 0 | 0 | 0% |
| | 11-13 | 0 | 0 | 0% | 12 | 10 | 83% | 19 | 10 | 53% | 1 | 1 | 100% |
| Lincoln | 14-15 | 2 | 2 | 100% | 12 | 10 | 83% | 34 | 22 | 65% | 4 | 4 | 100% |
| | 16 | 3 | 1 | 33% | 6 | 3 | 50% | 22 | 14 | 64% | 3 | 3 | 100% |
| | 17 | 1 | 0 | 0% | 2 | 1 | 50% | 14 | 7 | 50% | 1 | 1 | 100% |
| | 14-15 | 0 | 0 | 0% | 1 | 0 | 0% | 0 | 0 | 0% | 0 | 0 | 0% |
| Logan | 16 | 0 | 0 | 0% | 0 | 0 | 0% | 0 | 0 | 0% | 1 | 1 | 100% |
| _09411 | 17 | 0 | 0 | 0% | 0 | 0 | 0% | 0 | 0 | 0% | 1 | 0 | 0% |
| | ., | , | 0 | 0% | 2 | J | 0% | | | 100% | ' | J | 0% |

| | | J | Juvenil | | s and A ounty a | | | | Туре, | | | | |
|----------------|---|---|---------|----|--------------------|---|-----|----|-------|-----|------|------------|------|
| | Traffic Offense Status Offense Misdemeanor Felony | | | | | | | | | | | | |
| County | Cases Admit /0 Cases Admit /0 Cases Admit /0 Cases Admit /0 | | | | | | | | | | | % Admit | |
| | 14-15 | 0 | 0 | 0% | 6 | 4 | 67% | 15 | 11 | 73% | 1 | 1 | 100% |
| Red Willow | 16 | 0 | 0 | 0% | 6 | 4 | 67% | 11 | 4 | 36% | 3 | 2 | 67% |
| | 17 0 0 0% 2 1 50% 13 7 54% 2 2 100% | | | | | | | | | | 100% | | |
| District Total | istrict Total 8 4 50% 68 48 71% 246 168 68% 48 38 79% | | | | | | | | | | | | |

| | | | Juveni | le Case | es and A | | | oy Case | Type, | | | | |
|--------------|---------|-------|------------|------------|----------|----------|------------|---------|---------|------------|-------|--------|------------|
| | | Tra | ffic Offer | nse | Sta | tus Offe | nse | Mis | sdemear | nor | | Felony | |
| County | Gender | Cases | Admit | % Admit | Cases | Admit | % Admit | Cases | Admit | % Admit | Cases | Admit | % Admit |
| Chase | Female | 0 | 0 | 0% | 1 | 1 | 100% | 0 | 0 | 0% | 0 | 0 | 0% |
| Chase | Male | 1 | 1 | 100% | 0 | 0 | 0% | 2 | 2 | 100% | 2 | 2 | 100% |
| | Female | 0 | 0 | 0% | 4 | 3 | 75% | 15 | 9 | 60% | 4 | 3 | 75% |
| Dawson | Male | 0 | 0 | 0% | 5 | 3 | 60% | 60 | 51 | 85% | 17 | 15 | 88% |
| | Unknown | 0 | 0 | 0% | 0 | 0 | 0% | 5 | 4 | 80% | 0 | 0 | 0% |
| Dundy | Male | 0 | 0 | 0% | 0 | 0 | 0% | 1 | 1 | 100% | 0 | 0 | 0% |
| Frontier | Male | 0 | 0 | 0% | 3 | 3 | 100% | 0 | 0 | 0% | 0 | 0 | 0% |
| F | Female | 0 | 0 | 0% | 1 | 1 | 100% | 2 | 2 | 100% | 0 | 0 | 0% |
| Furnas | Male | 0 | 0 | 0% | 0 | 0 | 0% | 10 | 4 | 40% | 1 | 1 | 100% |
| Gosper | Female | 0 | 0 | 0% | 0 | 0 | 0% | 1 | 0 | 0% | 0 | 0 | 0% |
| 11:4-1 | Female | 0 | 0 | 0% | 0 | 0 | 0% | 1 | 1 | 100% | 0 | 0 | 0% |
| Hitchcock | Male | 1 | 0 | 0% | 0 | 0 | 0% | 2 | 1 | 50% | 5 | 0 | 0% |
| 17 - :41- | Female | 0 | 0 | 0% | 2 | 2 | 100% | 10 | 10 | 100% | 1 | 1 | 100% |
| Keith | Male | 0 | 0 | 0% | 2 | 2 | 100% | 5 | 4 | 80% | 1 | 1 | 100% |
| | Female | 3 | 2 | 67% | 14 | 9 | 64% | 26 | 18 | 69% | 1 | 1 | 100% |
| Lincoln | Male | 3 | 1 | 33% | 16 | 14 | 88% | 61 | 34 | 56% | 8 | 8 | 100% |
| | Unknown | 0 | 0 | 0% | 3 | 1 | 33% | 2 | 1 | 50% | 0 | 0 | 0% |
| 1 | Female | 0 | 0 | 0% | 1 | 0 | 0% | 0 | 0 | 0% | 0 | 0 | 0% |
| Logan | Male | 0 | 0 | 0% | 0 | 0 | 0% | 0 | 0 | 0% | 2 | 1 | 50% |
| | Female | 0 | 0 | 0% | 7 | 1 | 14% | 12 | 8 | 67% | 0 | 0 | 0% |
| Red Willow | Male | 0 | 0 | 0% | 9 | 8 | 89% | 30 | 17 | 57% | 6 | 5 | 83% |
| | Unknown | 0 | 0 | 0% | 0 | 0 | 0% | 1 | 1 | 100% | 0 | 0 | 0% |
| District Tot | al | 8 | 4 | 50% | 68 | 48 | 71% | 246 | 168 | 68% | 48 | 38 | 79% |

| | | e | Juvenil | | s and A nty and | | | | Туре, | | | | |
|--------------|------------|-------|-----------|------------|--------------------|----------|------------|-------|---------|------------|-------|--------|------------|
| | | Tra | ffic Offe | nse | Sta | tus Offe | nse | Mis | sdemear | nor | | Felony | |
| County | Race | Cases | Admit | % Admit | Cases | Admit | % Admit | Cases | Admit | % Admit | Cases | Admit | % Admit |
| Chass | Hispanic | 0 | 0 | 0% | 0 | 0 | 0% | 1 | 1 | 100% | 1 | 1 | 100% |
| Chase | White | 1 | 1 | 100% | 1 | 1 | 100% | 1 | 1 | 100% | 1 | 1 | 100% |
| | Asian/P.I. | 0 | 0 | 0% | 0 | 0 | 0% | 0 | 0 | 0% | 1 | 1 | 100% |
| | Black | 0 | 0 | 0% | 1 | 1 | 100% | 13 | 9 | 69% | 0 | 0 | 0% |
| Dawson | Hispanic | 0 | 0 | 0% | 4 | 4 | 100% | 43 | 36 | 84% | 6 | 6 | 100% |
| | White | 0 | 0 | 0% | 4 | 1 | 25% | 21 | 18 | 86% | 13 | 10 | 77% |
| | Unknown | 0 | 0 | 0% | 0 | 0 | 0% | 3 | 1 | 33% | 1 | 1 | 100% |
| Dundy | Unknown | 0 | 0 | 0% | 0 | 0 | 0% | 1 | 1 | 100% | 0 | 0 | 0% |
| F | Hispanic | 0 | 0 | 0% | 1 | 1 | 100% | 0 | 0 | 0% | 0 | 0 | 0% |
| Frontier | White | 0 | 0 | 0% | 2 | 2 | 100% | 0 | 0 | 0% | 0 | 0 | 0% |
| _ | White | 0 | 0 | 0% | 0 | 0 | 0% | 8 | 5 | 62% | 1 | 1 | 100% |
| Furnas | Unknown | 0 | 0 | 0% | 1 | 1 | 100% | 4 | 1 | 25% | 0 | 0 | 0% |
| Gosper | Unknown | 0 | 0 | 0% | 0 | 0 | 0% | 1 | 0 | 0% | 0 | 0 | 0% |
| 1.04 | White | 1 | 0 | 0% | 0 | 0 | 0% | 2 | 2 | 100% | 5 | 0 | 0% |
| Hitchcock | Unknown | 0 | 0 | 0% | 0 | 0 | 0% | 1 | 0 | 0% | 0 | 0 | 0% |
| | Hispanic | 0 | 0 | 0% | 0 | 0 | 0% | 4 | 3 | 75% | 0 | 0 | 0% |
| Keith | White | 0 | 0 | 0% | 4 | 4 | 100% | 8 | 8 | 100% | 1 | 1 | 100% |
| | Unknown | 0 | 0 | 0% | 0 | 0 | 0% | 3 | 3 | 100% | 1 | 1 | 100% |
| | Am. Indian | 0 | 0 | 0% | 0 | 0 | 0% | 0 | 0 | 0% | 1 | 1 | 100% |
| | Black | 0 | 0 | 0% | 2 | 2 | 100% | 2 | 2 | 100% | 0 | 0 | 0% |
| Lincoln | Hispanic | 1 | 1 | 100% | 2 | 1 | 50% | 9 | 6 | 67% | 1 | 1 | 100% |
| | White | 5 | 2 | 40% | 29 | 21 | 72% | 77 | 45 | 58% | 7 | 7 | 100% |
| | Unknown | 0 | 0 | 0% | 0 | 0 | 0% | 1 | 0 | 0% | 0 | 0 | 0% |
| 1 | White | 0 | 0 | 0% | 0 | 0 | 0% | 0 | 0 | 0% | 1 | 0 | 0% |
| Logan | Unknown | 0 | 0 | 0% | 1 | 0 | 0% | 0 | 0 | 0% | 1 | 1 | 100% |
| | Black | 0 | 0 | 0% | 0 | 0 | 0% | 1 | 1 | 100% | 1 | 1 | 100% |
| D 134711 | Hispanic | 0 | 0 | 0% | 1 | 1 | 100% | 2 | 1 | 50% | 0 | 0 | 0% |
| Red Willow | White | 0 | 0 | 0% | 12 | 7 | 58% | 37 | 23 | 62% | 4 | 3 | 75% |
| | Unknown | 0 | 0 | 0% | 3 | 1 | 33% | 3 | 1 | 33% | 1 | 1 | 100% |
| District Tot | al | 8 | 4 | 50% | 68 | 48 | 71% | 246 | 168 | 68% | 48 | 38 | 79% |

Part (b) Juveniles Prosecuted in Adult Criminal Court - Case Type

Nebraska Revised Statute 24-1007 (b) Juveniles prosecuted in adult criminal court for felonies, misdemeanors, and traffic offenses. The information shall include juveniles sentenced to terms in adult jails and prisons and juveniles placed on adult probation.

Juveniles Prosecuted in Adult Criminal Court tables consist of criminal and traffic cases in county court and criminal cases in district court that reached the point of sentencing in 2018. Cases with multiple charges are counted once per case and reported as the most severe offense. Cases for juveniles ages 13 and below must be filed and stay in juvenile court; however, judges have the authority to allow these cases in criminal court. Therefore, only juveniles ages 14 through 17 at the time of the offense appear in adult criminal court data, with rare exceptions.

| Juveniles Prosecuted in Adult Criminal Court by Case Type District | | | | | | | | | | | | | |
|--|----------|----------------|---------------|----------------|---|----------------|---|----------------|---|--|--|--|--|
| All Cases Traffic Misdemeanor Felony | | | | | | | | | | | | | |
| Demographic | Cohort | Total Cases | % of Total | Total Cases | % of Total for Case Type Group | Total Cases | % of Total for Case Type Group | Total Cases | % of Total for Case Type Group | | | | |
| Age Group | 11-13 | 2 | 7% | 1 | 6% | 1 | 17% | 0 | | | | | |
| | 14-15 | 13 | 48% | 11 | 61% | 2 | 33% | 0 | | | | | |
| | 16 | 4 | 15% | 2 | 11% | 1 | 17% | 1 | 33% | | | | |
| | 17 | 8 | 30% | 4 | 22% | 2 | 33% | 2 | 67% | | | | |
| Gender | Female | 6 | 24% | 5 | 28% | 1 | 20% | 0 | | | | | |
| | Male | 19 | 76% | 13 | 72% | 4 | 80% | 2 | 100% | | | | |
| | Unknown | 2 | | 0 | | 1 | | 1 | | | | | |
| Race/Ethnicity | Hispanic | 14 | 70% | 10 | 71% | 3 | 75% | 1 | 50% | | | | |
| | White | 6 | 30% | 4 | 29% | 1 | 25% | 1 | 50% | | | | |
| | Unknown | 7 | | 4 | | 2 | | 1 | | | | | |
| District Total | | 27 | 100% | 18 | 67% | 6 | 22% | 3 | 11% | | | | |

| Juveniles | | Case | n Adult e Type, d Age (| Criminal Cou Group | ırt by | | | | | | | | |
|---|-------|------|-------------------------------|-----------------------|--------|--|--|--|--|--|--|--|--|
| County Age Group All Cases Traffic Misdemeanor Felony | | | | | | | | | | | | | |
| Group # # # # # | | | | | | | | | | | | | |
| | 11-13 | 2 | 1 | 1 | 0 | | | | | | | | |
| 14-15 13 11 2 0 | | | | | | | | | | | | | |
| Dawson | 16 | 3 | 2 | 1 | 0 | | | | | | | | |
| | 17 | 5 | 4 | 0 | 1 | | | | | | | | |
| Lincoln | 16 | 1 | 0 | 0 | 1 | | | | | | | | |
| LITICOITI | 17 | 2 | 0 | 1 | 1 | | | | | | | | |
| Red Willow 17 1 0 1 0 | | | | | | | | | | | | | |
| District Tota | al | 27 | 18 | 6 | 3 | | | | | | | | |

| Juveniles | Juveniles Prosecuted in Adult Criminal Court by Case Type, County and Gender | | | | | | | | | |
|----------------|--|--------------|---------|-------------|--------|--|--|--|--|--|
| County | Gender | All Cases | Traffic | Misdemeanor | Felony | | | | | |
| | | # | # | # | # | | | | | |
| | Female | 6 | 5 | 1 | 0 | | | | | |
| Dawson | Male | 16 | 13 | 3 | 0 | | | | | |
| | Unknown | 1 | 0 | 0 | 1 | | | | | |
| Lincoln | Male | 2 | 0 | 0 | 2 | | | | | |
| LITCOIT | Unknown | 1 | 0 | 1 | 0 | | | | | |
| Red Willow | Male | 1 | 0 | 1 | 0 | | | | | |
| District Total | al | 27 | 18 | 6 | 3 | | | | | |

| Juveniles Prosecuted in Adult Criminal Court by Case Type, County and Race/Ethnicity | | | | | | | | | |
|--|----------|--------------|---------|-------------|--------|--|--|--|--|
| County | Race | All Cases | Traffic | Misdemeanor | Felony | | | | |
| | | # | # | # | # | | | | |
| | Hispanic | 13 | 10 | 3 | 0 | | | | |
| Dawson | White | 5 | 4 | 1 | 0 | | | | |
| | Unknown | 5 | 4 | 0 | 1 | | | | |
| | Hispanic | 1 | 0 | 0 | 1 | | | | |
| Lincoln | White | 1 | 0 | 0 | 1 | | | | |
| | Unknown | 1 | 0 | 1 | 0 | | | | |
| Red Willow | Unknown | 1 | 0 | 1 | 0 | | | | |
| District Tota | al | 27 | 18 | 6 | 3 | | | | |

Part (b) Juveniles Prosecuted in Adult Criminal Court - Sentence

Nebraska Revised Statute 24-1007 (b) Juveniles prosecuted in adult criminal court for felonies, misdemeanors, and traffic offenses. The information shall include juveniles sentenced to terms in adult jails and prisons and juveniles placed on adult probation.

Juveniles Prosecuted in Adult Criminal Court tables include criminal and traffic cases in county court and criminal cases in district court that reached the point of sentencing in 2018. All sentencing types are included where multiple sentencing types occur within a case (ex. probation/jail). Age is calculated from the age at offense, not the age at sentencing.

| | Juveniles Prosecuted in Adult Criminal Court by Sentencing District | | | | | | | | | | | |
|----------------|--|-----------------------|---------------|-----------------------|----------------|-----------------------|----------------|-----------------------|----------------|--|--|--|
| | | Total C | ases | Proba | ition | Ja | ail | Prison | | | | |
| Demographic | Cohort | Number of Cases | % of Total | Number of Cases | % of Cohort | Number of Cases | % of Cohort | Number of Cases | % of Cohort | | | |
| | 11-13 | 2 | 7% | 2 | 100% | 0 | 0% | 0 | 0% | | | |
| Age Group | 14-15 | 13 | 48% | 13 | 100% | 0 | 0% | 0 | 0% | | | |
| Age Group | 16 | 4 | 15% | 4 | 100% | 0 | 0% | 0 | 0% | | | |
| | 17 | 8 | 30% | 8 | 100% | 2 | 25% | 0 | 0% | | | |
| | Female | 6 | 24% | 6 | 100% | 0 | 0% | 0 | 0% | | | |
| Gender | Male | 19 | 76% | 19 | 100% | 1 | 5% | 0 | 0% | | | |
| | Unknown | 2 | | 2 | | 1 | | 0 | | | | |
| | Hispanic | 14 | 70% | 14 | 100% | 1 | 7% | 0 | 0% | | | |
| Race/Ethnicity | White | 6 | 30% | 6 | 100% | 0 | 0% | 0 | 0% | | | |
| | Unknown | 7 | | 7 | | 1 | | 0 | | | | |
| Total Ca | ses | 27 | 100% | 27 | 100% | 2 | 7% | 0 | 0% | | | |

Juveniles Prosecuted in Adult Criminal Court by County and Age Group Total Jail Prison Cases Probation Age County Number Number Number Group Number of of of of Cases Cases Cases Cases 11-13 2 0 0 2 14-15 13 13 0 0 Dawson 16 3 3 0 0 17 5 5 1 0 16 1 1 0 0 Lincoln 17 2 2 1 0 0 Red Willow 1 1 0 17 **District Total** 27 27 2 0

Juveniles Prosecuted in Adult Criminal Court by Sentence, County and Gender

| | | Total Cases Probation | | Jail | Prison |
|-----------------|---------|--------------------------|-----------------|-----------------------|-----------------------|
| County | Gender | Number of Cases | Number of Cases | Number of Cases | Number of Cases |
| | Female | 6 | 6 | 0 | 0 |
| Dawson | Male | 16 | 16 | 0 | 0 |
| | Unknown | 1 | 1 | 1 | 0 |
| Lincoln | Male | 2 | 2 | 1 | 0 |
| LINCOIN | Unknown | 1 | 1 | 0 | 0 |
| Red Willow Male | | 1 | 1 | 0 | 0 |
| District Total | | 27 | 27 | 2 | 0 |

Juveniles Prosecuted in Adult Criminal Court by Sentence, County and Race/Ethnicity

| | | Total Cases Probation | | Jail | Prison |
|--------------------|----------|--------------------------|-----------------|-----------------------|-----------------------|
| County | Race | Number of Cases | Number of Cases | Number of Cases | Number of Cases |
| | Hispanic | 13 | 13 | 0 | 0 |
| Dawson | White | 5 | 5 | 0 | 0 |
| | Unknown | 5 | 5 | 1 | 0 |
| | Hispanic | 1 | 1 | 1 | 0 |
| Lincoln | White | 1 | 1 | 0 | 0 |
| | Unknown | 1 | 1 | 0 | 0 |
| Red Willow Unknown | | 1 | 1 | 0 | 0 |
| District Tota | al | 27 | 27 | 2 | 0 |

Part (c) Motions to Transfer Cases and Cases Transferred

Nebraska Revised Statute 24-1007 (c) The number of motions to transfer and the number of cases transferred to adult court from juvenile court and from adult criminal court to juvenile court.

The data for Motions to Transfer Cases and Cases Transferred consists of county court and district court adult criminal cases and county court and separate juvenile court juvenile cases within the same county. Motions to transfer cases and cases transferred that were entered in 2018 were included in the file. Cases may have been filed previously and transferred in 2018. There can be multiple motions to transfer a case and all are reported; transfers occur once per case.

| | Motions to Transfer Courts and Transfers District | | | | | | | | | | | |
|-----------------|--|---|---------------|------------------------------|---------------|---|---------------|---------------------------|---------------|--|--|--|
| | | Juven | ile Cou | t to Adult C | ourt | Adu | It Court t | to Juvenile Cour | t | | | |
| Demographic | Cohort | Motion to Transfer Juv to Adult | % of Total | Transfers Juv to Adult | % of Total | Motion to Transfer Adult to Juv | % of Total | Transfers Adult to Juv | % of Total | | | |
| | 14-15 | 0 | | 0 | | 2 | 33% | 3 | 21% | | | |
| Age Group | 16 | 2 | 15% | 0 | | 2 | 33% | 3 | 21% | | | |
| | 17 | 11 | 85% | 0 | | 2 | 33% | 8 | 57% | | | |
| Condon | Female | 7 | 54% | 0 | | 0 | | 1 | 7% | | | |
| Gender | Male | 6 | 46% | 0 | | 6 | 100% | 13 | 93% | | | |
| | Asian/P.I. | 0 | | 0 | | 1 | 20% | 1 | 8% | | | |
| Dana/Ethoricita | Hispanic | 4 | 31% | 0 | | 1 | 20% | 4 | 33% | | | |
| Race/Ethnicity | White | 9 | 69% | 0 | | 3 | 60% | 7 | 58% | | | |
| | Unknown | 0 | | 0 | | 1 | | 2 | | | | |
| District Total | | 13 | | 0 | | 6 | | 14 | | | | |

| Motions to Transfer Courts and Transfers, County and Age Group | | | | | | | | | | |
|---|--------------|--------------------------|-----------------------|----------------------------------|---------------------|--|--|--|--|--|
| | | | e Court to t Court | Adult Court to Juvenile Court | | | | | | |
| County | Age Group | Motion to Transfer | Cases Transfered | Motion to Transfer | Cases Transfered | | | | | |
| Chase | 14-15 | 0 | 0 | 2 | 2 | | | | | |
| Dawson | 14-15 | 0 | 0 | 0 | 1 | | | | | |
| Dawson | 17 | 7 | 0 | 2 | 4 | | | | | |
| Furnas | 16 | 0 | 0 | 0 | 2 | | | | | |
| ruillas | 17 | 0 | 0 | 0 | 3 | | | | | |
| Lincoln | 16 | 2 | 0 | 2 | 1 | | | | | |
| LITICOITI | 17 | 4 | 0 | 0 | 0 | | | | | |
| Red Willow | 17 | 0 | 0 | 0 | 1 | | | | | |
| District Tota | al | 13 | 0 | 6 | 14 | | | | | |

| Motions to Transfer Courts and Transfers, County and Gender | | | | | | | | | | |
|--|--------|--|-------------------------|----------------------------------|---------------------|--|--|--|--|--|
| | | | le Court to It Court | Adult Court to Juvenile Court | | | | | | |
| County | Gender | Motion to Transfer Transfered | | Motion to Transfer | Cases Transfered | | | | | |
| Chase | Male | 0 | 0 | 2 | 2 | | | | | |
| Dawaan | Female | 4 | 0 | 0 | 1 | | | | | |
| Dawson | Male | 3 | 0 | 2 | 4 | | | | | |
| Furnas | Male | 0 | 0 | 0 | 5 | | | | | |
| Lincoln | Female | 3 | 0 | 0 | 0 | | | | | |
| LINCOIN | Male | 3 | 0 | 2 | 1 | | | | | |
| Red Willow | Male | 0 | 0 | 0 | 1 | | | | | |
| District Tota | al | 13 | 0 | 6 | 14 | | | | | |

| 1 | Motions to Transfer Courts and Transfers, County and Race/Ethnicity | | | | | | | | | | | |
|----------------|--|--------------------------|-------------------------|----------------------------------|---------------------|--|--|--|--|--|--|--|
| | | | le Court to It Court | Adult Court to Juvenile Court | | | | | | | | |
| County | Race/ Ethnicity | Motion to Transfer | Cases Transfered | Motion to Transfer | Cases Transfered | | | | | | | |
| Chase | White | 0 | 0 | 1 | 1 | | | | | | | |
| Chase | Unknown | 0 | 0 | 1 | 1 | | | | | | | |
| | Asian/P.I. | 0 | 0 | 1 | 1 | | | | | | | |
| Dawson | Hispanic | 4 | 0 | 1 | 3 | | | | | | | |
| Dawson | White | 3 | 0 | 0 | 0 | | | | | | | |
| | Unknown | 0 | 0 | 0 | 1 | | | | | | | |
| Furnas | White | 0 | 0 | 0 | 5 | | | | | | | |
| Lincoln | White | 6 | 0 | 2 | 1 | | | | | | | |
| Red Willow | Hispanic | 0 | 0 | 0 | 1 | | | | | | | |
| District Total | al | 13 | 0 | 6 | 14 | | | | | | | |

Part (d) Juvenile Probation Activity

Nebraska Revised Statute 24-1007 (d) Juveniles placed on juvenile probation, the number of juveniles on probation in out-of-home care, the number of juveniles completing probation, the number of motions to revoke probation and probation revocations, and the average length of time on probation.

The Juvenile Probation Activity data is provided from the case management system, Nebraska Probation Application for Community Safety (NPACS). The table reports the number and percent of youth with various activity in 2018. Youth are counted once in each category, regardless of the number of out-of-home placements, motions to revoke, or cases they may have in the court system. Age groups are calculated specific to the activity as footnoted.

| | | Juveni | | oation . strict | Activit | y | | | |
|----------------|--------------|---------------|------------------------|--------------------|--------------------------|---------------|---------------|-------------------------|---------------|
| Domographio | Cohort | | Placed on Probation | | Out-of-home Placement | | ns to oke | Satisfactory Release | |
| Demographic | Conort | # of Youth | % of Total | # of Youth | % of Total | # of Youth | % of Total | # of Youth | % of Total |
| | 10 & under | 0 | 0% | 0 | 0% | 0 | 0% | 4 | 1% |
| | 11-13 | 46 | 10% | 14 | 9% | 14 | 8% | 92 | 19% |
| Ago Croup | 14-15 | 178 | 39% | 54 | 34% | 56 | 32% | 180 | 37% |
| Age Group | 16 | 100 | 22% | 38 | 24% | 34 | 19% | 88 | 18% |
| | 17 | 126 | 27% | 42 | 26% | 46 | 26% | 100 | 21% |
| | 18 | 10 | 2% | 12 | 8% | 26 | 15% | 20 | 4% |
| Gender | Female | 142 | 31% | 66 | 41% | 58 | 33% | 156 | 32% |
| Gender | Male | 318 | 69% | 94 | 59% | 118 | 67% | 328 | 68% |
| Race | Hispanic | 120 | 26% | 32 | 20% | 62 | 35% | 132 | 27% |
| Race | Not Hispanic | 340 | 74% | 128 | 80% | 114 | 65% | 352 | 73% |
| Ethnicity | Hispanic | 120 | 26% | 32 | 20% | 62 | 35% | 132 | 27% |
| Ethinolty | Not Hispanic | 340 | 74% | 128 | 80% | 114 | 65% | 352 | 73% |
| District Total | | 460 | 100% | 160 | 100% | 176 | 100% | 484 | 100% |

^{1.} Age at which the probation term began. 2. Age at the first admission to out-of-home placement. 3. Age as of the file date for motion to revoke. 4. Age as of the disposition date for motion to revoke. 5. Age as of the disposition date for discharge from probation.

Part (d) Juvenile Probation - Youth Risk Level and Length of Probation

Nebraska Revised Statute 24-1007 (d) Juveniles placed on juvenile probation, the number of juveniles on probation in out-of-home care, the number of juveniles completing probation, the number of motions to revoke probation and probation revocations, and the average length of time on probation.

Youth Level of Service/Case Management Inventory (YLS/CMI) is an assessment tool used to determine the level of risk and appropriate placement for youth on probation. The following table shows the classification results of youth upon entry and exit from probation. Youth that are determined to be low or moderate low risk go through Juvenile Community-Based Resource (JCBR/Low/Moderate Low), those determined to be high or moderate high risk go through Juvenile Community-Based Intervention (JCBI/High/Moderate HighRisk)

| | | Youth Ris | k Leve | ls and Length | of Pro | bation | | | |
|--------------------------------------|--------------|----------------------------------|---------------|--------------------|--------------|------------------------------------|----------------------------|----------------|--------|
| | | In | itial Risl | (Level | | Final Risk | Avg Length of Probation | | |
| Demographic Age Group Gender Race | Cohort | JCBR/ Low/ Moderate Low | JCBI/ High | No Assessment** | JCBR/ Low | JCBI/ High/ Moderate High | No Assessment** | Total Youth | Months |
| | 11-13 | 16 | 6 | 1 | 12 | 8 | 1 | 21 | 13.2 |
| | 14-15 | 57 | 24 | 8 | 38 | 8 | 5 | 51 | 7.8 |
| Age Group | 16 | 27 | 20 | 3 | 27 | 15 | 4 | 46 | 10.0 |
| | 17 | 31 | 23 | 9 | 34 | 17 | 4 | 55 | 12.6 |
| | 18 | 3 | 2 | 0 | 29 | 26 | 1 | 56 | 13.8 |
| Condor | Female | 44 | 21 | 6 | 54 | 22 | 6 | 82 | 9.0 |
| Gender | Male | 90 | 54 | 15 | 86 | 52 | 9 | 147 | 12.8 |
| | Am. Indian | 4 | 2 | 0 | 4 | 0 | 0 | 4 | 8.8 |
| Dana | Black | 5 | 4 | 4 | 7 | 1 | 3 | 11 | 10.2 |
| Race | White | 99 | 56 | 11 | 107 | 57 | 9 | 173 | 10.6 |
| | Other | 26 | 13 | 6 | 22 | 16 | 3 | 41 | 15.2 |
| Ethnicity | Hispanic | 37 | 16 | 7 | 34 | 17 | 5 | 56 | 13.6 |
| Ethilicity | Not Hispanic | 97 | 59 | 14 | 106 | 57 | 10 | 173 | 10.7 |
| District Tot | al | 134 | 75 | 21 | 140 | 74 | 15 | 229 | 11.5 |

^{*} The Juvenile Court's jurisdicition terminates at the age of majority. The age group for 18 year olds average length of probation includes 18 and 19 year olds.

The Juvenile Court's jurisdiction terminates at the age of majority. The age group for 18 year olds average length of probation includes 18 and 19 year olds.

^{**} No YLS/CMI assessment completed prior to termination of probation due to a brief probation term or successful completion of pre-dispositional services.1 Age at which probation term began.2 Age as of the disposition date for discharge from probation 3 Age as of the disposition date for discharge from probation

^{**} No YLS/CMI assessment completed prior to termination of probation due to a brief probation term or successful completion of pre-dispositional services. 1 Age at which probation term began. 2 Age as of the disposition date for discharge from probation. 3 Age as of the disposition date for discharge from probation.

Part (e) Juveniles Access to Counsel

Nebraska Revised Statute 24-1007 (e) juveniles with and without access to counsel in juvenile and adult court, both appointed and retained.

The Juveniles Access to Counsel table displays the percent of juveniles represented by an attorney in criminal cases from county court and district court and juvenile cases from county court and separate juvenile court. Data includes new cases filed and cases transferred from one county to another during calendar year 2018. Cases filed in 2018 may not have reached the sentencing/adjudication stage of proceedings.

| | Juvenile Access to Counsel District | | | | | | | | | | | |
|----------------|--|-------------------------------------|-------------------------|-------------------|-------------------|-------------------------------------|-------------------------|-------------------|-------------------|--|--|--|
| | | | Criminal C | ourt Cases | • | | Juvenile C | ourt Cases | • | | | |
| Demographic | Cohort | Total Criminal Court Cases | # Without Counsel | # With Counsel | % With Counsel | Total Juvenile Court Cases | # Without Counsel | # With Counsel | % With Counsel | | | |
| | 10 & under | | | | | 1 | 0 | 1 | 100% | | | |
| | 11-13 | 9 | 9 | 0 | 0% | 76 | 21 | 55 | 72% | | | |
| Age Group | 14-15 | 30 | 27 | 3 | 10% | 168 | 64 | 104 | 62% | | | |
| | 16 | 44 | 38 | 6 | 14% | 124 | 50 | 74 | 60% | | | |
| | 17 | 68 | 49 | 19 | 28% | 107 | 38 | 69 | 64% | | | |
| | Female | 42 | 42 | 0 | 0% | 141 | 45 | 96 | 68% | | | |
| Gender | Male | 107 | 80 | 27 | 25% | 316 | 122 | 194 | 61% | | | |
| | Unknown | 2 | 1 | 1 | 50% | 19 | 6 | 13 | 68% | | | |
| | Am. Indian | | | | | 1 | 0 | 1 | 100% | | | |
| | Asian/P.I. | 1 | 0 | 1 | 100% | 1 | 1 | 0 | 0% | | | |
| Doog/Ethnisity | Black | | | | | 23 | 6 | 17 | 74% | | | |
| Race/Ethnicity | Hispanic | 30 | 28 | 2 | 7% | 93 | 30 | 63 | 68% | | | |
| | White | 87 | 74 | 13 | 15% | 319 | 121 | 198 | 62% | | | |
| | Unknown | 33 | 21 | 12 | 36% | 39 | 15 | 24 | 62% | | | |
| District Total | | 151 | 123 | 28 | 19% | 476 | 173 | 303 | 64% | | | |

| | | | | le Access | | | | | |
|------------------|------------|----------------------------|--------------|---------------------------|---------|----------------------------|--------------|---------------------------|------------------|
| | | | | ınty and | | _ | | | |
| County | Age Group | Total Criminal Court | # Without | with Cases # With Counsel | % With | Total Juvenile Court | # Without | with Cases # With Counsel | % With Counse |
| | | Cases | Counsel | Councer | Councer | Cases | Counsel | Councer | Counco |
| | 11-13 | | | | | 1 | 0 | 1 | 100% |
| Chase | 14-15 | 2 | 0 | 2 | 100% | 5 | 3 | 2 | 40% |
| Chase | 16 | 1 | 1 | 0 | 0% | 4 | 3 | 1 | 25% |
| | 17 | 3 | 3 | 0 | 0% | 2 | 2 | 0 | 0% |
| | 11-13 | 1 | 1 | 0 | 0% | 10 | 3 | 7 | 70% |
| Dawson | 14-15 | 4 | 4 | 0 | 0% | 42 | 12 | 30 | 71% |
| Dawson | 16 | 6 | 5 | 1 | 17% | 34 | 6 | 28 | 82% |
| | 17 | 18 | 12 | 6 | 33% | 50 | 18 | 32 | 64% |
| | 14-15 | | | | | 1 | 0 | 1 | 100% |
| Dundy | 16 | 1 | 1 | 0 | 0% | 2 | 1 | 1 | 50% |
| | 17 | | | | | 1 | 0 | 1 | 100% |
| | 11-13 | 2 | 2 | 0 | 0% | 1 | 0 | 1 | 100% |
| | 14-15 | | | | | 1 | 0 | 1 | 100% |
| Frontier | 16 | 5 | 5 | 0 | 0% | | | | |
| | 17 | 4 | 1 | 3 | 75% | 1 | 0 | 1 | 100% |
| | 11-13 | | | | | 2 | 0 | 2 | 100% |
| | 14-15 | | | | | 6 | 2 | 4 | 67% |
| Furnas | 16 | 2 | 1 | 1 | 50% | 7 | 3 | 4 | 57% |
| | 17 | 8 | 4 | 4 | 50% | 4 | 1 | 3 | 75% |
| Gosper | 14-15 | | | | | 1 | 0 | 1 | 100% |
| | 11-13 | | | | | 3 | 1 | 2 | 67% |
| I litala a a al. | 14-15 | | | | | 3 | 1 | 2 | 67% |
| Hitchcock | 16 | 1 | 1 | 0 | 0% | 2 | 1 | 1 | 50% |
| | 17 | 3 | 3 | 0 | 0% | 1 | 0 | 1 | 100% |
| | 11-13 | | | | | 9 | 2 | 7 | 78% |
| 1/ a ; t-1- | 14-15 | 1 | 1 | 0 | 0% | 26 | 15 | 11 | 42% |
| Keith | 16 | 2 | 2 | 0 | 0% | 8 | 5 | 3 | 38% |
| | 17 | 2 | 2 | 0 | 0% | 7 | 4 | 3 | 43% |
| | 10 & under | | | | | 1 | 0 | 1 | 100% |
| | 11-13 | 6 | 6 | 0 | 0% | 41 | 13 | 28 | 68% |
| Lincoln | 14-15 | 19 | 18 | 1 | 5% | 60 | 21 | 39 | 65% |
| | 16 | 21 | 18 | 3 | 14% | 45 | 18 | 27 | 60% |
| | 17 | 20 | 18 | 2 | 10% | 21 | 6 | 15 | 71% |

| Juvenile Access to Counsel by County and Age Group | | | | | | | | | | | |
|---|-----------|-------------------------------------|-------------------------|-------------------|-------------------|-------------------------------------|-------------------------|-------------------|-------------------|--|--|
| | | | Criminal C | ourt Cases | ; | | Juvenile C | ourt Cases | ; | | |
| County | Age Group | Total Criminal Court Cases | # Without Counsel | # With Counsel | % With Counsel | Total Juvenile Court Cases | # Without Counsel | # With Counsel | % With Counsel | | |
| | 14-15 | | | | | 1 | 0 | 1 | 100% | | |
| Logan | 16 | | | | | 1 | 0 | 1 | 100% | | |
| | 17 | | | | | 1 | 0 | 1 | 100% | | |
| Perkins | 11-13 | | | | | 1 | 0 | 1 | 100% | | |
| PEIKIIIS | 17 | 3 | 0 | 3 | 100% | 1 | 1 | 0 | 0% | | |
| | 11-13 | | | | | 8 | 2 | 6 | 75% | | |
| Red Willow | 14-15 | 3 | 3 | 0 | 0% | 22 | 10 | 12 | 55% | | |
| Red Willow | 16 | 3 | 2 | 1 | 33% | 21 | 13 | 8 | 38% | | |
| | 17 | 5 | 4 | 1 | 20% | 18 | 6 | 12 | 67% | | |
| | 14-15 | 1 | 1 | 0 | 0% | | | | | | |
| Thomas | 16 | 2 | 2 | 0 | 0% | | | | | | |
| | 17 | 2 | 2 | 0 | 0% | | | | | | |
| District Total 151 123 28 19% 476 173 303 64% | | | | | | | | | | | |

| Juvenile Access to Counsel by County and Gender | | | | | | | | | | | |
|--|---------|-------------------------------------|-------------------------|-------------------|-------------------|-------------------------------------|-------------------------|-------------------|-------------------|--|--|
| | | | Criminal C | ourt Cases | ; | | Juvenile C | ourt Cases | ; | | |
| County | Gender | Total Criminal Court Cases | # Without Counsel | # With Counsel | % With Counsel | Total Juvenile Court Cases | # Without Counsel | # With Counsel | % With Counsel | | |
| Chass | Female | | | | | 3 | 2 | 1 | 33% | | |
| Chase | Male | 6 | 4 | 2 | 33% | 9 | 6 | 3 | 33% | | |
| | Female | 11 | 11 | 0 | 0% | 33 | 9 | 24 | 73% | | |
| Dawson | Male | 17 | 11 | 6 | 35% | 96 | 28 | 68 | 71% | | |
| | Unknown | 1 | 0 | 1 | 100% | 7 | 2 | 5 | 71% | | |
| Dundy | Male | 1 | 1 | 0 | 0% | 4 | 1 | 3 | 75% | | |
| Frantian | Female | 5 | 5 | 0 | 0% | | | | | | |
| Frontier | Male | 6 | 3 | 3 | 50% | 3 | 0 | 3 | 100% | | |
| F | Female | | | | | 3 | 0 | 3 | 100% | | |
| Furnas | Male | 10 | 5 | 5 | 50% | 16 | 6 | 10 | 62% | | |
| Gosper | Female | | | | | 1 | 0 | 1 | 100% | | |
| Litabasak | Female | | | | | 1 | 0 | 1 | 100% | | |
| Hitchcock | Male | 4 | 4 | 0 | 0% | 8 | 3 | 5 | 62% | | |
| I/ a : th | Female | 2 | 2 | 0 | 0% | 23 | 11 | 12 | 52% | | |
| Keith | Male | 3 | 3 | 0 | 0% | 27 | 15 | 12 | 44% | | |
| | Female | 20 | 20 | 0 | 0% | 56 | 17 | 39 | 70% | | |
| Lincoln | Male | 45 | 39 | 6 | 13% | 102 | 37 | 65 | 64% | | |
| | Unknown | 1 | 1 | 0 | 0% | 10 | 4 | 6 | 60% | | |
| Lawan | Female | | | | | 1 | 0 | 1 | 100% | | |
| Logan | Male | | | | | 2 | 0 | 2 | 100% | | |
| Perkins | Male | 3 | 0 | 3 | 100% | 2 | 1 | 1 | 50% | | |
| | Female | 2 | 2 | 0 | 0% | 20 | 6 | 14 | 70% | | |
| Red Willow | Male | 9 | 7 | 2 | 22% | 47 | 25 | 22 | 47% | | |
| | Unknown | | | | | 2 | 0 | 2 | 100% | | |
| Thomas | Female | 2 | 2 | 0 | 0% | | | | | | |
| Thomas | Male | 3 | 3 | 0 | 0% | | | | | | |
| District Total | al | 151 | 123 | 28 | 19% | 476 | 173 | 303 | 64% | | |

| | | | | le Access ty and Ra | | | | | |
|------------|--------------------|-------------------------------------|-------------------------|------------------------|-------------------|-------------------------------------|-------------------------|-------------------|-------------------|
| | | | | ourt Cases | | | Juvenile C | ourt Cases | |
| County | Race/ Ethnicity | Total Criminal Court Cases | # Without Counsel | # With Counsel | % With Counsel | Total Juvenile Court Cases | # Without Counsel | # With Counsel | % With Counsel |
| | Hispanic | 3 | 3 | 0 | 0% | 4 | 3 | 1 | 25% |
| Chase | White | 1 | 0 | 1 | 100% | 8 | 5 | 3 | 38% |
| | Unknown | 2 | 1 | 1 | 50% | | | | |
| | Asian/P.I. | 1 | 0 | 1 | 100% | 1 | 1 | 0 | 0% |
| | Black | | | | | 16 | 5 | 11 | 69% |
| Dawson | Hispanic | 14 | 14 | 0 | 0% | 63 | 15 | 48 | 76% |
| | White | 6 | 5 | 1 | 17% | 50 | 15 | 35 | 70% |
| | Unknown | 8 | 3 | 5 | 62% | 6 | 3 | 3 | 50% |
| | Hispanic | | | | | 1 | 1 | 0 | 0% |
| Dundy | White | 1 | 1 | 0 | 0% | 2 | 0 | 2 | 100% |
| · | Unknown | | | | | 1 | 0 | 1 | 100% |
| | Hispanic | | | | | 1 | 0 | 1 | 100% |
| Frontier | White | 8 | 5 | 3 | 38% | 2 | 0 | 2 | 100% |
| | Unknown | 3 | 3 | 0 | 0% | | | | |
| | White | 6 | 3 | 3 | 50% | 13 | 4 | 9 | 69% |
| Furnas | Unknown | 4 | 2 | 2 | 50% | 6 | 2 | 4 | 67% |
| Gosper | Unknown | | | | | 1 | 0 | 1 | 100% |
| | White | 2 | 2 | 0 | 0% | 8 | 3 | 5 | 62% |
| Hitchcock | Unknown | 2 | 2 | 0 | 0% | 1 | 0 | 1 | 100% |
| | Hispanic | 1 | 1 | 0 | 0% | 8 | 4 | 4 | 50% |
| Keith | White | 4 | 4 | 0 | 0% | 29 | 14 | 15 | 52% |
| | Unknown | | | | | 13 | 8 | 5 | 38% |
| | Am. Indian | | | | | 1 | 0 | 1 | 100% |
| | Black | | | | | 5 | 1 | 4 | 80% |
| Lincoln | Hispanic | 10 | 8 | 2 | 20% | 13 | 5 | 8 | 62% |
| | White | 48 | 44 | 4 | 8% | 147 | 52 | 95 | 65% |
| | Unknown | 8 | 8 | 0 | 0% | 2 | 0 | 2 | 100% |
| | White | | | | 0,0 | 1 | 0 | 1 | 100% |
| Logan | Unknown | | | | | 2 | 0 | 2 | 100% |
| | White | 1 | 0 | 1 | 100% | 2 | 1 | 1 | 50% |
| Perkins | Unknown | 2 | 0 | 2 | 100% | | | ' | 0070 |
| | Black | | | | 10070 | 2 | 0 | 2 | 100% |
| Red Willow | Hispanic | 2 | 2 | 0 | 0% | 3 | 2 | 1 | 33% |
| | Hispanic | | 4 | U | U 70 | J | _ | ı | 33% |

| | Juvenile Access to Counsel by County and Race/Ethnicity | | | | | | | | | | | | |
|-----------------------|--|-------------------------------------|-------------------------|-------------------|-------------------|-------------------------------------|-------------------------|-------------------|-------------------|--|--|--|--|
| | | | Criminal C | ourt Cases | 3 | Juvenile Court Cases | | | | | | | |
| County | Race/ Ethnicity | Total Criminal Court Cases | # Without Counsel | # With Counsel | % With Counsel | Total Juvenile Court Cases | # Without Counsel | # With Counsel | % With Counsel | | | | |
| Red Willow | White | 5 | 5 | 0 | 0% | 57 | 27 | 30 | 53% | | | | |
| Red Willow | Unknown | 4 | 2 | 2 | 50% | 7 | 2 | 5 | 71% | | | | |
| Thomas White 5 5 0 0% | | | | | | | | | | | | | |
| District Total | al | 151 | 123 | 28 | 19% | 476 | 173 | 303 | 64% | | | | |

Part (a) Juvenile Petitions and Adjudications

Nebraska Revised Statute 24-1007 (a) Juveniles prosecuted in juvenile court under subdivision (1), (2), (3)(b), or (4) of section 43-247, including the total number of filings and adjudications.

The Juvenile Petitions and Adjudications tables report the number of new juvenile cases and corresponding percent of adjudications by case type and demographic group for cases filed in 2018. The data consists of both county court and separate juvenile court cases. Only the most serious offense is counted for cases with multiple charges, pleas or findings. Cases are counted in the Admit column if at least one charge was admitted to in court. Supplemental petitions are not included in this data set. Cases filed in November or December of 2018 may not have reached the adjudication stage of proceedings. Juvenile cases where the age is unknown, if any, are included in the report.

| | Juvenile Petitions and Adjudication by Case Type District | | | | | | | | | | | | |
|--------------------|--|-------|------------|------------|-------|----------------|------------|-------|---------|------------|--------|-------|------------|
| Demo- | | Tra | ffic Offer | nse | Sta | Status Offense | | | sdemear | nor | Felony | | |
| graphic | Cohort | Cases | Admit | % Admit | Cases | Admit | % Admit | Cases | Admit | % Admit | Cases | Admit | % Admit |
| | 10 & under | 0 | 0 | 0% | 0 | 0 | 0% | 1 | 1 | 100% | 0 | 0 | 0% |
| | 11-13 | 0 | 0 | 0% | 10 | 8 | 80% | 26 | 18 | 69% | 5 | 4 | 80% |
| Age Group | 14-15 | 2 | 1 | 50% | 15 | 14 | 93% | 85 | 65 | 76% | 9 | 7 | 78% |
| 0.00.0 | 16 | 3 | 3 | 100% | 9 | 8 | 89% | 75 | 57 | 76% | 4 | 2 | 50% |
| | 17 | 1 | 0 | 0% | 6 | 6 | 100% | 71 | 49 | 69% | 5 | 4 | 80% |
| | Female | 1 | 0 | 0% | 21 | 18 | 86% | 86 | 59 | 69% | 3 | 2 | 67% |
| Gender | Male | 5 | 4 | 80% | 19 | 18 | 95% | 170 | 129 | 76% | 20 | 15 | 75% |
| | Unknown | 0 | 0 | 0% | 0 | 0 | 0% | 2 | 2 | 100% | 0 | 0 | 0% |
| | Am. Indian | 0 | 0 | 0% | 5 | 5 | 100% | 28 | 16 | 57% | 1 | 0 | 0% |
| | Asian/P.I. | 0 | 0 | 0% | 0 | 0 | 0% | 1 | 1 | 100% | 0 | 0 | 0% |
| | Black | 0 | 0 | 0% | 0 | 0 | 0% | 2 | 2 | 100% | 0 | 0 | 0% |
| Race/ Ethnicity | Hispanic | 1 | 0 | 0% | 3 | 3 | 100% | 44 | 36 | 82% | 2 | 2 | 100% |
| Lamioney | White | 4 | 3 | 75% | 9 | 6 | 67% | 111 | 90 | 81% | 9 | 6 | 67% |
| | Other | 0 | 0 | 0% | 0 | 0 | 0% | 1 | 1 | 100% | 0 | 0 | 0% |
| | Unknown | 1 | 1 | 100% | 23 | 22 | 96% | 71 | 44 | 62% | 11 | 9 | 82% |
| District 1 | Total . | 6 | 4 | 67% | 40 | 36 | 90% | 258 | 190 | 74% | 23 | 17 | 74% |

| | | j | Juvenil | | s and A ounty a | | | y Case ' | Туре, | | | | |
|----------------|------------|-------|-----------|------------|--------------------|----------|------------|----------|---------|------------|-------|--------|------------|
| | | Tra | ffic Offe | nse | Sta | tus Offe | nse | Mis | sdemear | nor | | Felony | |
| County | Age Group | Cases | Admit | % Admit | Cases | Admit | % Admit | Cases | Admit | % Admit | Cases | Admit | % Admit |
| | 11-13 | 0 | 0 | 0% | 1 | 1 | 100% | 0 | 0 | 0% | 1 | 1 | 100% |
| D D# | 14-15 | 0 | 0 | 0% | 3 | 3 | 100% | 11 | 8 | 73% | 1 | 1 | 100% |
| Box Butte | 16 | 0 | 0 | 0% | 0 | 0 | 0% | 13 | 10 | 77% | 1 | 0 | 0% |
| | 17 | 0 | 0 | 0% | 1 | 1 | 100% | 8 | 6 | 75% | 1 | 1 | 100% |
| | 11-13 | 0 | 0 | 0% | 0 | 0 | 0% | 0 | 0 | 0% | 1 | 0 | 0% |
| 01 | 14-15 | 0 | 0 | 0% | 0 | 0 | 0% | 6 | 4 | 67% | 1 | 0 | 0% |
| Cheyenne | 16 | 0 | 0 | 0% | 1 | 1 | 100% | 3 | 3 | 100% | 0 | 0 | 0% |
| | 17 | 0 | 0 | 0% | 0 | 0 | 0% | 4 | 0 | 0% | 1 | 0 | 0% |
| | 11-13 | 0 | 0 | 0% | 0 | 0 | 0% | 8 | 6 | 75% | 0 | 0 | 0% |
| _ | 14-15 | 1 | 1 | 100% | 0 | 0 | 0% | 11 | 9 | 82% | 0 | 0 | 0% |
| Dawes | 16 | 0 | 0 | 0% | 0 | 0 | 0% | 12 | 8 | 67% | 0 | 0 | 0% |
| | 17 | 0 | 0 | 0% | 0 | 0 | 0% | 10 | 3 | 30% | 0 | 0 | 0% |
| | 16 | 0 | 0 | 0% | 0 | 0 | 0% | 1 | 0 | 0% | 0 | 0 | 0% |
| Deuel | 17 | 0 | 0 | 0% | 0 | 0 | 0% | 2 | 2 | 100% | 0 | 0 | 0% |
| | 11-13 | 0 | 0 | 0% | 2 | 0 | 0% | 1 | 0 | 0% | 0 | 0 | 0% |
| Garden | 16 | 0 | 0 | 0% | 1 | 0 | 0% | 0 | 0 | 0% | 0 | 0 | 0% |
| | 17 | 0 | 0 | 0% | 0 | 0 | 0% | 1 | 0 | 0% | 0 | 0 | 0% |
| | 14-15 | 0 | 0 | 0% | 0 | 0 | 0% | 2 | 1 | 50% | 1 | 1 | 100% |
| Kimball | 16 | 1 | 1 | 100% | 0 | 0 | 0% | 0 | 0 | 0% | 0 | 0 | 0% |
| | 17 | 0 | 0 | 0% | 0 | 0 | 0% | 2 | 0 | 0% | 0 | 0 | 0% |
| | 14-15 | 0 | 0 | 0% | 1 | 1 | 100% | 3 | 3 | 100% | 0 | 0 | 0% |
| Morrill | 16 | 0 | 0 | 0% | 0 | 0 | 0% | 1 | 1 | 100% | 0 | 0 | 0% |
| | 17 | 0 | 0 | 0% | 0 | 0 | 0% | 1 | 1 | 100% | 0 | 0 | 0% |
| | 10 & under | 0 | 0 | 0% | 0 | 0 | 0% | 1 | 1 | 100% | 0 | 0 | 0% |
| | 11-13 | 0 | 0 | 0% | 7 | 7 | 100% | 17 | 12 | 71% | 3 | 3 | 100% |
| Scotts Bluff | 14-15 | 0 | 0 | 0% | 9 | 8 | 89% | 51 | 40 | 78% | 6 | 5 | 83% |
| | 16 | 1 | 1 | 100% | 7 | 7 | 100% | 42 | 33 | 79% | 3 | 2 | 67% |
| | 17 | 1 | 0 | 0% | 4 | 4 | 100% | 40 | 36 | 90% | 3 | 3 | 100% |
| | 14-15 | 1 | 0 | 0% | 2 | 2 | 100% | 1 | 0 | 0% | 0 | 0 | 0% |
| Sheridan | 16 | 1 | 1 | 100% | 0 | 0 | 0% | 3 | 2 | 67% | 0 | 0 | 0% |
| | 17 | 0 | 0 | 0% | 1 | 1 | 100% | 3 | 1 | 33% | 0 | 0 | 0% |
| District Total | al | 6 | 4 | 67% | 40 | 36 | 90% | 258 | 190 | 74% | 23 | 17 | 74% |

| | | | Juveni | le Case | es and A County | | | oy Case | Type, | | | | |
|---------------|---------|-------|------------|------------|--------------------|----------|------------|---------|---------|------------|-------|--------|------------|
| | | Tra | ffic Offer | nse | Sta | tus Offe | nse | Mis | sdemear | nor | | Felony | |
| County | Gender | Cases | Admit | % Admit | Cases | Admit | % Admit | Cases | Admit | % Admit | Cases | Admit | % Admit |
| Box Butte | Female | 0 | 0 | 0% | 1 | 1 | 100% | 8 | 6 | 75% | 2 | 1 | 50% |
| DOX DUILE | Male | 0 | 0 | 0% | 4 | 4 | 100% | 24 | 18 | 75% | 2 | 2 | 100% |
| Chavanna | Female | 0 | 0 | 0% | 0 | 0 | 0% | 6 | 2 | 33% | 0 | 0 | 0% |
| Cheyenne | Male | 0 | 0 | 0% | 1 | 1 | 100% | 7 | 5 | 71% | 3 | 0 | 0% |
| Dawes | Female | 0 | 0 | 0% | 0 | 0 | 0% | 10 | 5 | 50% | 0 | 0 | 0% |
| Dawes | Male | 1 | 1 | 100% | 0 | 0 | 0% | 31 | 21 | 68% | 0 | 0 | 0% |
| David | Female | 0 | 0 | 0% | 0 | 0 | 0% | 1 | 0 | 0% | 0 | 0 | 0% |
| Deuel | Male | 0 | 0 | 0% | 0 | 0 | 0% | 2 | 2 | 100% | 0 | 0 | 0% |
| 0 | Female | 0 | 0 | 0% | 2 | 0 | 0% | 0 | 0 | 0% | 0 | 0 | 0% |
| Garden | Male | 0 | 0 | 0% | 1 | 0 | 0% | 2 | 0 | 0% | 0 | 0 | 0% |
| Kinala all | Female | 0 | 0 | 0% | 0 | 0 | 0% | 1 | 0 | 0% | 0 | 0 | 0% |
| Kimball | Male | 1 | 1 | 100% | 0 | 0 | 0% | 3 | 1 | 33% | 1 | 1 | 100% |
| N.4 | Female | 0 | 0 | 0% | 1 | 1 | 100% | 2 | 2 | 100% | 0 | 0 | 0% |
| Morrill | Male | 0 | 0 | 0% | 0 | 0 | 0% | 3 | 3 | 100% | 0 | 0 | 0% |
| | Female | 0 | 0 | 0% | 14 | 13 | 93% | 56 | 44 | 79% | 1 | 1 | 100% |
| Scotts Bluff | Male | 2 | 1 | 50% | 13 | 13 | 100% | 93 | 76 | 82% | 14 | 12 | 86% |
| | Unknown | 0 | 0 | 0% | 0 | 0 | 0% | 2 | 2 | 100% | 0 | 0 | 0% |
| Charidan | Female | 1 | 0 | 0% | 3 | 3 | 100% | 2 | 0 | 0% | 0 | 0 | 0% |
| Sheridan | Male | 1 | 1 | 100% | 0 | 0 | 0% | 5 | 3 | 60% | 0 | 0 | 0% |
| District Tota | al | 6 | 4 | 67% | 40 | 36 | 90% | 258 | 190 | 74% | 23 | 17 | 74% |

| | | | Juvenil | | s and A | | | y Case ' | Туре, | | | | |
|----------------|------------|-------|-----------|------------|---------|----------|------------|----------|---------|------------|-------|--------|------------|
| | | Tra | ffic Offe | nse | Sta | tus Offe | nse | Mis | sdemear | nor | | Felony | |
| County | Race | Cases | Admit | % Admit | Cases | Admit | % Admit | Cases | Admit | % Admit | Cases | Admit | % Admit |
| | Am. Indian | 0 | 0 | 0% | 1 | 1 | 100% | 2 | 2 | 100% | 0 | 0 | 0% |
| Box Butte | Hispanic | 0 | 0 | 0% | 1 | 1 | 100% | 5 | 3 | 60% | 0 | 0 | 0% |
| box bulle | White | 0 | 0 | 0% | 3 | 3 | 100% | 22 | 19 | 86% | 4 | 3 | 75% |
| | Unknown | 0 | 0 | 0% | 0 | 0 | 0% | 3 | 0 | 0% | 0 | 0 | 0% |
| Chavanna | White | 0 | 0 | 0% | 0 | 0 | 0% | 7 | 3 | 43% | 2 | 0 | 0% |
| Cheyenne | Unknown | 0 | 0 | 0% | 1 | 1 | 100% | 6 | 4 | 67% | 1 | 0 | 0% |
| | Am. Indian | 0 | 0 | 0% | 0 | 0 | 0% | 15 | 8 | 53% | 0 | 0 | 0% |
| | Black | 0 | 0 | 0% | 0 | 0 | 0% | 1 | 1 | 100% | 0 | 0 | 0% |
| Dawes | Hispanic | 0 | 0 | 0% | 0 | 0 | 0% | 6 | 6 | 100% | 0 | 0 | 0% |
| | White | 1 | 1 | 100% | 0 | 0 | 0% | 12 | 10 | 83% | 0 | 0 | 0% |
| | Unknown | 0 | 0 | 0% | 0 | 0 | 0% | 7 | 1 | 14% | 0 | 0 | 0% |
| Deuel | White | 0 | 0 | 0% | 0 | 0 | 0% | 3 | 2 | 67% | 0 | 0 | 0% |
| Garden | White | 0 | 0 | 0% | 3 | 0 | 0% | 2 | 0 | 0% | 0 | 0 | 0% |
| IZ:bII | Hispanic | 0 | 0 | 0% | 0 | 0 | 0% | 1 | 0 | 0% | 0 | 0 | 0% |
| Kimball | White | 1 | 1 | 100% | 0 | 0 | 0% | 3 | 1 | 33% | 1 | 1 | 100% |
| Morrill | White | 0 | 0 | 0% | 1 | 1 | 100% | 5 | 5 | 100% | 0 | 0 | 0% |
| | Am. Indian | 0 | 0 | 0% | 1 | 1 | 100% | 8 | 6 | 75% | 1 | 0 | 0% |
| | Asian/P.I. | 0 | 0 | 0% | 0 | 0 | 0% | 1 | 1 | 100% | 0 | 0 | 0% |
| | Black | 0 | 0 | 0% | 0 | 0 | 0% | 1 | 1 | 100% | 0 | 0 | 0% |
| Scotts Bluff | Hispanic | 1 | 0 | 0% | 2 | 2 | 100% | 32 | 27 | 84% | 2 | 2 | 100% |
| | White | 0 | 0 | 0% | 2 | 2 | 100% | 53 | 47 | 89% | 2 | 2 | 100% |
| | Other | 0 | 0 | 0% | 0 | 0 | 0% | 1 | 1 | 100% | 0 | 0 | 0% |
| | Unknown | 1 | 1 | 100% | 22 | 21 | 95% | 55 | 39 | 71% | 10 | 9 | 90% |
| Ob a mid | Am. Indian | 0 | 0 | 0% | 3 | 3 | 100% | 3 | 0 | 0% | 0 | 0 | 0% |
| Sheridan | White | 2 | 1 | 50% | 0 | 0 | 0% | 4 | 3 | 75% | 0 | 0 | 0% |
| District Total | al | 6 | 4 | 67% | 40 | 36 | 90% | 258 | 190 | 74% | 23 | 17 | 74% |

Part (b) Juveniles Prosecuted in Adult Criminal Court - Case Type

Nebraska Revised Statute 24-1007 (b) Juveniles prosecuted in adult criminal court for felonies, misdemeanors, and traffic offenses. The information shall include juveniles sentenced to terms in adult jails and prisons and juveniles placed on adult probation.

Juveniles Prosecuted in Adult Criminal Court tables consist of criminal and traffic cases in county court and criminal cases in district court that reached the point of sentencing in 2018. Cases with multiple charges are counted once per case and reported as the most severe offense. Cases for juveniles ages 13 and below must be filed and stay in juvenile court; however, judges have the authority to allow these cases in criminal court. Therefore, only juveniles ages 14 through 17 at the time of the offense appear in adult criminal court data, with rare exceptions.

| | Juveniles Prosecuted in Adult Criminal Court by Case Type District | | | | | | | | | | | | |
|----------------|--|----------------|---------------|----------------|---|----------------|---|----------------|---|--|--|--|--|
| | | All Cases | | Tra | ıffic | Misder | neanor | Fel | ony | | | | |
| Demographic | Cohort | Total Cases | % of Total | Total Cases | % of Total for Case Type Group | Total Cases | % of Total for Case Type Group | Total Cases | % of Total for Case Type Group | | | | |
| Age Group | 16 | 1 | 17% | 0 | | 1 | 100% | 0 | | | | | |
| | 17 | 5 | 83% | 1 | 100% | 0 | | 4 | 100% | | | | |
| Gender | Female | 1 | 25% | 1 | 100% | 0 | | 0 | | | | | |
| | Male | 3 | 75% | 0 | | 0 | | 3 | 100% | | | | |
| | Unknown | 2 | | 0 | | 1 | | 1 | | | | | |
| Race/Ethnicity | Am. Indian | 1 | 50% | 1 | 100% | 0 | | 0 | | | | | |
| | Hispanic | 1 | 50% | 0 | | 0 | | 1 | 100% | | | | |
| | Unknown | 4 | | 0 | | 1 | | 3 | | | | | |
| District Total | | 6 | 100% | 1 | 17% | 1 | 17% | 4 | 67% | | | | |

| Juveniles Prosecuted in Adult Criminal Court by Case Type, County and Age Group | | | | | | | | | | | | | |
|---|---|---|---|---|---|--|--|--|--|--|--|--|--|
| County | County Age Group All Cases Traffic Misdemeanor Felony | | | | | | | | | | | | |
| | Group # # # # | | | | | | | | | | | | |
| Cheyenne | 17 | 1 | 0 | 0 | 1 | | | | | | | | |
| Deuel | 17 | 2 | 0 | 0 | 2 | | | | | | | | |
| Scotts Bluff | 17 | 1 | 0 | 0 | 1 | | | | | | | | |
| Charidan | 16 | 1 | 0 | 1 | 0 | | | | | | | | |
| Silelidan | Sheridan 17 1 1 0 0 | | | | | | | | | | | | |
| District Total 6 1 1 4 | | | | | | | | | | | | | |

| Juveniles Prosecuted in Adult Criminal Court by Case Type, County and Gender | | | | | | | | |
|--|---------|--------------|---------|-------------|--------|--|--|--|
| County | Gender | All Cases | Traffic | Misdemeanor | Felony | | | |
| | | # | # | # | # | | | |
| Cheyenne | Unknown | 1 | 0 | 0 | 1 | | | |
| Deuel | Male | 2 | 0 | 0 | 2 | | | |
| Scotts Bluff | Male | 1 | 0 | 0 | 1 | | | |
| Sheridan | Female | 1 | 1 | 0 | 0 | | | |
| SHEHUAH | Unknown | 1 | 0 | 1 | 0 | | | |
| District Tota | al | 6 | 1 | 1 | 4 | | | |

| Juveniles Prosecuted in Adult Criminal Court by Case Type, County and Race/Ethnicity | | | | | | | | | |
|--|------------|--------------|---------|-------------|--------|--|--|--|--|
| County | Race | All Cases | Traffic | Misdemeanor | Felony | | | | |
| | | # | # | # | # | | | | |
| Cheyenne | Unknown | 1 | 0 | 0 | 1 | | | | |
| Deuel | Unknown | 2 | 0 | 0 | 2 | | | | |
| Scotts Bluff | Hispanic | 1 | 0 | 0 | 1 | | | | |
| Sheridan | Am. Indian | 1 | 1 | 0 | 0 | | | | |
| Sileliuali | Unknown | 1 | 0 | 1 | 0 | | | | |
| District Tota | al | 6 | 1 | 1 | 4 | | | | |

Part (b) Juveniles Prosecuted in Adult Criminal Court - Sentence

Nebraska Revised Statute 24-1007 (b) Juveniles prosecuted in adult criminal court for felonies, misdemeanors, and traffic offenses. The information shall include juveniles sentenced to terms in adult jails and prisons and juveniles placed on adult probation.

Juveniles Prosecuted in Adult Criminal Court tables include criminal and traffic cases in county court and criminal cases in district court that reached the point of sentencing in 2018. All sentencing types are included where multiple sentencing types occur within a case (ex. probation/jail). Age is calculated from the age at offense, not the age at sentencing.

| Juveniles Prosecuted in Adult Criminal Court by Sentencing District | | | | | | | | | | | |
|--|------------|-----------------------|---------------|-----------------------|----------------|-----------------------|----------------|-----------------------|----------------|--|--|
| | | Total Cases | | Proba | Probation | | Jail | | son | | |
| Demographic | Cohort | Number of Cases | % of Total | Number of Cases | % of Cohort | Number of Cases | % of Cohort | Number of Cases | % of Cohort | | |
| Ago Croup | 16 | 1 | 17% | 0 | 0% | 1 | 100% | 0 | 0% | | |
| Age Group | 17 | 5 | 83% | 3 | 60% | 3 | 60% | 1 | 20% | | |
| | Female | 1 | 25% | 0 | 0% | 1 | 100% | 0 | 0% | | |
| Gender | Male | 3 | 75% | 2 | 67% | 2 | 67% | 1 | 33% | | |
| | Unknown | 2 | | 1 | | 1 | | 0 | | | |
| | Am. Indian | 1 | 50% | 0 | 0% | 1 | 100% | 0 | 0% | | |
| Race/Ethnicity | Hispanic | 1 | 50% | 0 | 0% | 1 | 100% | 1 | 100% | | |
| | Unknown | 4 | | 3 | | 2 | | 0 | | | |
| Total Ca | ases | 6 | 100% | 3 | 50% | 4 | 67% | 1 | 17% | | |

Juveniles Prosecuted in Adult Criminal Court by County and Age Group Total Jail Prison Cases Probation Age County Number Number Number Group Number of of of of Cases Cases Cases Cases Cheyenne 17 0 0 1 1 Deuel 17 2 2 1 0 Scotts Bluff 17 1 1 0 1 16 1 0 1 0 Sheridan 17 1 0 1 0 **District Total** 6 3 4 1

Juveniles Prosecuted in Adult Criminal Court by Sentence, County and Gender

| | | Total Cases | Probation | Jail | Prison |
|----------------|---------|-----------------------|-----------------|-----------------------|-----------------------|
| County | Gender | Number of Cases | Number of Cases | Number of Cases | Number of Cases |
| Cheyenne | Unknown | 1 | 1 | 0 | 0 |
| Deuel | Male | 2 | 2 | 1 | 0 |
| Scotts Bluff | Male | 1 | 0 | 1 | 1 |
| Sheridan | Female | 1 | 0 | 1 | 0 |
| Silelluali | Unknown | 1 | 0 | 1 | 0 |
| District Total | | 6 | 3 | 4 | 1 |

Juveniles Prosecuted in Adult Criminal Court by Sentence, County and Race/Ethnicity

| | | Total Cases | Probation | Jail | Prison |
|----------------|------------|-----------------------|-----------------|-----------------------|-----------------------|
| County | Race | Number of Cases | Number of Cases | Number of Cases | Number of Cases |
| Cheyenne | Unknown | 1 | 1 | 0 | 0 |
| Deuel | Unknown | 2 | 2 | 1 | 0 |
| Scotts Bluff | Hispanic | 1 | 0 | 1 | 1 |
| Sheridan | Am. Indian | 1 | 0 | 1 | 0 |
| Silelluali | Unknown | 1 | 0 | 1 | 0 |
| District Total | | 6 | 3 | 4 | 1 |

Part (c) Motions to Transfer Cases and Cases Transferred

Nebraska Revised Statute 24-1007 (c) The number of motions to transfer and the number of cases transferred to adult court from juvenile court and from adult criminal court to juvenile court.

The data for Motions to Transfer Cases and Cases Transferred consists of county court and district court adult criminal cases and county court and separate juvenile court juvenile cases within the same county. Motions to transfer cases and cases transferred that were entered in 2018 were included in the file. Cases may have been filed previously and transferred in 2018. There can be multiple motions to transfer a case and all are reported; transfers occur once per case.

| Motions to Transfer Courts and Transfers District | | | | | | | | | | | |
|--|------------|---|---------------|------------------------------|---------------|---|---------------|---------------------------|---------------|--|--|
| | | Juven | ile Cour | t to Adult Co | ourt | Adu | It Court | to Juvenile Cou | rt | | |
| Demographic | Cohort | Motion to Transfer Juv to Adult | % of Total | Transfers Juv to Adult | % of Total | Motion to Transfer Adult to Juv | % of Total | Transfers Adult to Juv | % of Total | | |
| | 14-15 | 0 | | 0 | | 0 | | 5 | 45% | | |
| Age Group | 16 | 0 | | 0 | | 0 | | 1 | 9% | | |
| | 17 | 5 | 100% | 0 | | 1 | 100% | 5 | 45% | | |
| Condor | Female | 0 | | 0 | | 0 | | 3 | 27% | | |
| Gender | Male | 5 | 100% | 0 | | 1 | 100% | 8 | 73% | | |
| | Am. Indian | 2 | 67% | 0 | | 0 | | 0 | | | |
| Doog/Ethnicity | Hispanic | 1 | 33% | 0 | | 0 | | 0 | | | |
| Race/Ethnicity | White | 0 | | 0 | | 1 | 100% | 7 | 100% | | |
| | Unknown | 2 | | 0 | | 0 | | 4 | | | |
| District Total | | 5 | | 0 | | 1 | | 11 | | | |

| Motions to Transfer Courts and Transfers, County and Age Group | | | | | | | | | |
|---|--------------|--------------------------|-------------------------|----------------------------------|---------------------|--|--|--|--|
| | | | le Court to It Court | Adult Court to Juvenile Court | | | | | |
| County | Age Group | Motion to Transfer | Cases Transfered | Motion to Transfer | Cases Transfered | | | | |
| Dawes | 17 | 3 | 0 | 0 | 0 | | | | |
| Kimball | 14-15 | 0 | 0 | 0 | 1 | | | | |
| | 14-15 | 0 | 0 | 0 | 4 | | | | |
| Scotts Bluff | 16 | 0 | 0 | 0 | 1 | | | | |
| | 17 | 2 | 0 | 1 | 5 | | | | |
| District Total | | 5 | 0 | 1 | 11 | | | | |

| Motions to Transfer Courts and Transfers, County and Gender | | | | | | | | | |
|--|---------------|---|--|----------------------------------|---------------------|--|--|--|--|
| | | | le Court to It Court | Adult Court to Juvenile Court | | | | | |
| County | County Gender | | Motion to Transfer Transfered | | Cases Transfered | | | | |
| Dawes | Male | 3 | 0 | 0 | 0 | | | | |
| Kimball | Male | 0 | 0 | 0 | 1 | | | | |
| Scotts Bluff | Female | 0 | 0 | 0 | 3 | | | | |
| Scous Bluii | Male | 2 | 0 | 1 | 7 | | | | |
| District Tota | al | 5 | 0 | 1 | 11 | | | | |

| Motions to Transfer Courts and Transfers, County and Race/Ethnicity | | | | | | | | | |
|--|--------------------|--------------------------|-------------------------|----------------------------------|---------------------|--|--|--|--|
| | | | le Court to It Court | Adult Court to Juvenile Court | | | | | |
| County | Race/ Ethnicity | Motion to Transfer | Cases Transfered | Motion to Transfer | Cases Transfered | | | | |
| Dawes | Am. Indian | 2 | 0 | 0 | 0 | | | | |
| Dawes | Unknown | 1 | 0 | 0 | 0 | | | | |
| Kimball | White | 0 | 0 | 0 | 1 | | | | |
| | Hispanic | 1 | 0 | 0 | 0 | | | | |
| Scotts Bluff | White | 0 | 0 | 1 | 6 | | | | |
| | Unknown | 1 | 0 | 0 | 4 | | | | |
| District Tota | al | 5 | 0 | 1 | 11 | | | | |

Part (d) Juvenile Probation Activity

Nebraska Revised Statute 24-1007 (d) Juveniles placed on juvenile probation, the number of juveniles on probation in out-of-home care, the number of juveniles completing probation, the number of motions to revoke probation and probation revocations, and the average length of time on probation.

The Juvenile Probation Activity data is provided from the case management system, Nebraska Probation Application for Community Safety (NPACS). The table reports the number and percent of youth with various activity in 2018. Youth are counted once in each category, regardless of the number of out-of-home placements, motions to revoke, or cases they may have in the court system. Age groups are calculated specific to the activity as footnoted.

| | Juvenile Probation Activity District | | | | | | | | | | |
|----------------|---|---------------|---------------|--------------------------|---------------|----------------------|---------------|-------------------------|---------------|--|--|
| Domographic | Cobort | Place Prob | | Out-of-home Placement | | Motions to Revoke | | Satisfactory Release | | | |
| Demographic | Cohort | # of Youth | % of Total | # of Youth | % of Total | # of Youth | % of Total | # of Youth | % of Total | | |
| | 11-13 | 42 | 13% | 18 | 12% | 8 | 6% | 44 | 14% | | |
| | 14-15 | 94 | 29% | 40 | 27% | 28 | 22% | 130 | 41% | | |
| Age Group | 16 | 80 | 25% | 38 | 26% | 32 | 25% | 72 | 23% | | |
| | 17 | 96 | 30% | 48 | 33% | 44 | 34% | 62 | 20% | | |
| | 18 | 12 | 4% | 2 | 1% | 18 | 14% | 6 | 2% | | |
| Gender | Female | 120 | 37% | 40 | 27% | 30 | 23% | 146 | 46% | | |
| Gender | Male | 204 | 63% | 106 | 73% | 100 | 77% | 168 | 54% | | |
| Race | Hispanic | 124 | 38% | 62 | 42% | 54 | 42% | 130 | 41% | | |
| Race | Not Hispanic | 200 | 62% | 84 | 58% | 76 | 58% | 184 | 59% | | |
| Ethnicity | Hispanic | 124 | 38% | 62 | 42% | 54 | 42% | 130 | 41% | | |
| Ethnicity | Not Hispanic | 200 | 62% | 84 | 58% | 76 | 58% | 184 | 59% | | |
| District Total | | 324 | 100% | 146 | 100% | 130 | 100% | 314 | 100% | | |

^{1.} Age at which the probation term began. 2. Age at the first admission to out-of-home placement. 3. Age as of the file date for motion to revoke. 4. Age as of the disposition date for motion to revoke. 5. Age as of the disposition date for discharge from probation.

Part (d) Juvenile Probation - Youth Risk Level and Length of Probation

Nebraska Revised Statute 24-1007 (d) Juveniles placed on juvenile probation, the number of juveniles on probation in out-of-home care, the number of juveniles completing probation, the number of motions to revoke probation and probation revocations, and the average length of time on probation.

Youth Level of Service/Case Management Inventory (YLS/CMI) is an assessment tool used to determine the level of risk and appropriate placement for youth on probation. The following table shows the classification results of youth upon entry and exit from probation. Youth that are determined to be low or moderate low risk go through Juvenile Community-Based Resource (JCBR/Low/Moderate Low), those determined to be high or moderate high risk go through Juvenile Community-Based Intervention (JCBI/High/Moderate HighRisk)

| Y | Youth Risk Levels and Length of Probation | | | | | | | | | |
|------------------|---|----------------------------------|---------------|--------------|------------------------------------|----------------------------|--------|--|--|--|
| | | Initial Risk | Level | Final F | Risk Level | Avg Length of Probation | | | | |
| Demo- graphic | Cohort | JCBR/ Low/ Moderate Low | JCBI/ High | JCBR/ Low | JCBI/ High/ Moderate High | Total Youth | Months | | | |
| | 11-13 | 12 | 9 | 9 | 2 | 11 | 6.2 | | | |
| | 14-15 | 27 | 20 | 25 | 7 | 32 | 8.7 | | | |
| Age Group | 16 | 24 | 16 | 17 | 14 | 31 | 12.0 | | | |
| | 17 | 23 | 25 | 19 | 18 | 37 | 12.1 | | | |
| | 18 | 3 | 3 | 24 | 17 | 41 | 12.1 | | | |
| Gender | Female | 41 | 19 | 42 | 17 | 59 | 8.8 | | | |
| Gender | Male | 48 | 54 | 52 | 41 | 93 | 12.3 | | | |
| | Am. Indian | 13 | 14 | 11 | 14 | 25 | 14.2 | | | |
| Dana | Black | 3 | 1 | 3 | 1 | 4 | 7.8 | | | |
| Race | White | 44 | 34 | 42 | 25 | 67 | 11.5 | | | |
| | Other | 29 | 24 | 38 | 18 | 56 | 9.1 | | | |
| Ethnicity | Hispanic | 35 | 27 | 42 | 21 | 63 | 9.4 | | | |
| Ethnicity | Not Hispanic | 54 | 46 | 52 | 37 | 89 | 12.1 | | | |
| District Tot | al | 89 | 73 | 94 | 58 | 152 | 11.0 | | | |

^{*} The Juvenile Court's jurisdicition terminates at the age of majority. The age group for 18 year olds average length of probation includes 18 and 19 year olds.

The Juvenile Court's jurisdiction terminates at the age of majority. The age group for 18 year olds average length of probation includes 18 and 19 year olds.

^{**} No YLS/CMI assessment completed prior to termination of probation due to a brief probation term or successful completion of pre-dispositional services.1 Age at which probation term began.2 Age as of the disposition date for discharge from probation 3 Age as of the disposition date for discharge from probation

^{**} No YLS/CMI assessment completed prior to termination of probation due to a brief probation term or successful completion of pre-dispositional services. 1 Age at which probation term began. 2 Age as of the disposition date for discharge from probation. 3 Age as of the disposition date for discharge from probation.

Part (e) Juveniles Access to Counsel

Nebraska Revised Statute 24-1007 (e) juveniles with and without access to counsel in juvenile and adult court, both appointed and retained.

The Juveniles Access to Counsel table displays the percent of juveniles represented by an attorney in criminal cases from county court and district court and juvenile cases from county court and separate juvenile court. Data includes new cases filed and cases transferred from one county to another during calendar year 2018. Cases filed in 2018 may not have reached the sentencing/adjudication stage of proceedings.

| | Juvenile Access to Counsel District | | | | | | | | | | |
|----------------|--|-------------------------------------|-------------------------|-------------------|-------------------|-------------------------------------|-------------------------|-------------------|-------------------|--|--|
| | | | Criminal C | ourt Cases | ; | | Juvenile C | ourt Cases | • | | |
| Demographic | Cohort | Total Criminal Court Cases | # Without Counsel | # With Counsel | % With Counsel | Total Juvenile Court Cases | # Without Counsel | # With Counsel | % With Counsel | | |
| | 10 & under | | | | | 1 | 1 | 0 | 0% | | |
| | 11-13 | 1 | 1 | 0 | 0% | 52 | 20 | 32 | 62% | | |
| Age Group | 14-15 | 6 | 6 | 0 | 0% | 162 | 55 | 107 | 66% | | |
| | 16 | 15 | 14 | 1 | 7% | 109 | 43 | 66 | 61% | | |
| | 17 | 44 | 31 | 13 | 30% | 109 | 40 | 69 | 63% | | |
| | Female | 17 | 15 | 2 | 12% | 136 | 51 | 85 | 62% | | |
| Gender | Male | 46 | 36 | 10 | 22% | 292 | 106 | 186 | 64% | | |
| | Unknown | 3 | 1 | 2 | 67% | 5 | 2 | 3 | 60% | | |
| | Am. Indian | 5 | 4 | 1 | 20% | 43 | 11 | 32 | 74% | | |
| | Asian/P.I. | | | | | 1 | 1 | 0 | 0% | | |
| | Black | 1 | 1 | 0 | 0% | 2 | 2 | 0 | 0% | | |
| Race/Ethnicity | Hispanic | 11 | 9 | 2 | 18% | 69 | 36 | 33 | 48% | | |
| | White | 31 | 28 | 3 | 10% | 155 | 52 | 103 | 66% | | |
| | Other | | | | | 2 | 1 | 1 | 50% | | |
| | Unknown | 18 | 10 | 8 | 44% | 161 | 56 | 105 | 65% | | |
| District Total | | 66 | 52 | 14 | 21% | 433 | 159 | 274 | 63% | | |

| Juvenile Access to Counsel by County and Age Group | | | | | | | | | | |
|---|------------|-------------------------------------|-------------------------|-------------------|-------------------|-------------------------------------|-------------------------|---|-------------------|--|
| Criminal Court Cases Juvenile Court Cases | | | | | | | | | | |
| County | Age Group | Total Criminal Court Cases | # Without Counsel | # With Counsel | % With Counsel | Total Juvenile Court Cases | # Without Counsel | # With Counsel | % With Counsel | |
| Banner | 17 | 3 | 3 | 0 | 0% | | | | | |
| | 11-13 | | | | | 2 | 0 | 2 | 100% | |
| 5 5 " | 14-15 | 2 | 2 | 0 | 0% | 21 | 4 | 17 | 81% | |
| Box Butte | 16 | 5 | 5 | 0 | 0% | 15 | 6 | 9 | 60% | |
| | 17 | 5 | 5 | 0 | 0% | 13 | 4 | # With Counsel 2 17 | 69% | |
| | 11-13 | | | | | 1 | 0 | 1 | 100% | |
| | 14-15 | | | | | 8 | 0 | 8 | 100% | |
| Cheyenne | 16 | 1 | 1 | 0 | 0% | 4 | 0 | # With Counsel 0 2 4 17 6 9 4 9 0 1 0 8 0 4 1 6 4 4 3 12 6 9 6 6 0 1 0 2 0 5 0 1 0 1 0 1 0 1 0 1 0 1 0 1 0 1 0 1 0 1 | 100% | |
| | 17 | | | | | 7 | 1 | | 86% | |
| | 11-13 | 1 | 1 | 0 | 0% | 8 | 4 | 4 | 50% | |
| | 14-15 | | | | | 15 | 3 | 12 | 80% | |
| Dawes | 16 | 2 | 1 | 1 | 50% | 15 | 6 | 9 | 60% | |
| | 17 | 6 | 4 | 2 | 33% | 12 | 6 | # With Counsel 2 17 9 9 1 8 4 6 4 12 9 6 1 2 5 1 1 1 1 6 2 3 4 1 1 0 19 55 37 38 4 | 50% | |
| | 16 | | | | | 1 | 0 | 1 | 100% | |
| Deuel | 17 | 2 | 0 | 2 | 100% | 2 | 0 | # With Counsel 2 17 9 1 8 4 6 4 12 9 6 1 2 5 1 1 1 1 6 2 3 4 1 1 0 19 55 37 38 4 | 100% | |
| | 11-13 | | | | | 5 | 0 | 5 | 100% | |
| 0 1 | 14-15 | | | | | 1 | 0 | 1 | 100% | |
| Garden | 16 | | | | | 1 | 0 | # With Counsel 2 17 9 9 1 8 4 6 4 12 9 6 1 2 5 1 1 1 1 6 2 3 4 1 1 0 19 55 37 38 4 | 100% | |
| | 17 | 1 | 1 | 0 | 0% | 1 | 0 | | 100% | |
| | 11-13 | | | | | 1 | 0 | 1 | 100% | |
| 16. 1 11 | 14-15 | | | | | 6 | 0 | # With Counsel 2 17 9 9 1 8 4 6 4 12 9 6 1 2 5 1 1 1 1 6 2 3 4 1 1 0 19 55 37 38 4 | 100% | |
| Kimball | 16 | | | | | 2 | 0 | | 100% | |
| | 17 | | | | | 3 | 0 | | 100% | |
| | 14-15 | | | | | 5 | 1 | 4 | 80% | |
| Morrill | 16 | 1 | 1 | 0 | 0% | 2 | 1 | 1 | 50% | |
| | 17 | 1 | 1 | 0 | 0% | 2 | 1 | # With Counsel 2 17 9 9 1 8 4 6 4 12 9 6 1 2 5 1 1 1 1 6 2 3 4 1 1 0 19 55 37 38 4 | 50% | |
| | 10 & under | | | | | 1 | 1 | 0 | 0% | |
| | 11-13 | | | | | 35 | 16 | 19 | 54% | |
| Scotts Bluff | 14-15 | 3 | 3 | 0 | 0% | 98 | 43 | 55 | 56% | |
| | 16 | 5 | 5 | 0 | 0% | 65 | 28 | 37 | 57% | |
| | 17 | 25 | 16 | 9 | 36% | 65 | 27 | # With Counsel 2 17 9 9 1 8 4 6 4 12 9 6 1 2 5 1 1 1 1 6 2 3 4 1 1 0 19 55 37 38 4 | 58% | |
| 01 | 14-15 | 1 | 1 | 0 | 0% | 8 | 4 | 4 | 50% | |
| Sheridan | 16 | 1 | 1 | 0 | 0% | 4 | 2 | Counsel 2 17 9 9 1 8 4 6 4 12 9 6 1 2 5 1 1 1 1 6 2 3 4 1 1 0 19 55 37 38 4 | 50% | |

| Juvenile Access to Counsel by County and Age Group | | | | | | | | | |
|---|-----------|-------------------------------------|-------------------------|-------------------|-------------------|-------------------------------------|-------------------------|-------------------|-------------------|
| | | Criminal Court Cases | | | | Juvenile Court Cases | | | |
| County | Age Group | Total Criminal Court Cases | # Without Counsel | # With Counsel | % With Counsel | Total Juvenile Court Cases | # Without Counsel | # With Counsel | % With Counsel |
| Sheridan | 17 | 1 | 1 | 0 | 0% | 4 | 1 | 3 | 75% |
| District Total | | 66 | 52 | 14 | 21% | 433 | 159 | 274 | 63% |

| | | | | ile Access ounty an | | | | | |
|---------------|---------|-------------------------------------|-------------------------|------------------------|-------------------|-------------------------------------|-------------------------|---|-------------------|
| County | Gender | Criminal Court Cases | | | | | Juvenile C | ourt Cases | ; |
| | | Total Criminal Court Cases | # Without Counsel | # With Counsel | % With Counsel | Total Juvenile Court Cases | # Without Counsel | # With Counsel | % With Counsel |
| Banner | Male | 3 | 3 | 0 | 0% | | | | |
| D D# | Female | 2 | 2 | 0 | 0% | 14 | 4 | 10 | 71% |
| Box Butte | Male | 10 | 10 | 0 | 0% | 37 | 10 | Counsel | 73% |
| Chavanna | Female | | | | | 6 | 1 | # With Counsel 10 27 5 14 5 26 1 2 4 2 1 11 5 1 54 94 1 2 7 | 83% |
| Cheyenne | Male | 1 | 1 | 0 | 0% | 14 | 0 | 14 | 100% |
| | Female | 3 | 3 | 0 | 0% | 12 | 7 | 5 | 42% |
| Dawes | Male | 3 | 2 | 1 | 33% | 38 | 12 | 26 | 68% |
| | Unknown | 3 | 1 | 2 | 67% | | | | |
| Deuel | Female | | | | | 1 | 0 | 1 | 100% |
| Deuei | Male | 2 | 0 | 2 | 100% | 2 | 0 | 2 2 | 100% |
| | Female | | | | | 2 | 0 | 2 | 100% |
| Garden | Male | 1 | 1 | 0 | 0% | 4 | 0 | 4 | 100% |
| | Unknown | | | | | 2 | 0 | # With Counsel 10 27 5 14 5 26 1 2 4 2 1 11 5 1 54 94 1 2 | 100% |
| Kimball | Female | | | | | 1 | 0 | # With Counsel 10 27 5 14 5 26 1 2 4 2 1 11 5 1 54 94 1 2 7 | 100% |
| Niiiibaii | Male | | | | | 11 | 0 | 11 | 100% |
| Morrill | Female | | | | | 5 | 0 | 5 | 100% |
| IVIOITIII | Male | 2 | 2 | 0 | 0% | 4 | 3 | # With Counsel 10 27 5 14 5 26 1 2 4 2 1 11 5 1 54 94 1 2 7 | 25% |
| | Female | 12 | 10 | 2 | 17% | 88 | 34 | 54 | 61% |
| Scotts Bluff | Male | 21 | 14 | 7 | 33% | 173 | 79 | 94 | 54% |
| | Unknown | | | | | 3 | 2 | 1 | 33% |
| Sheridan | Female | | | | | 7 | 5 | 2 | 29% |
| Silelluali | Male | 3 | 3 | 0 | 0% | 9 | 2 | 7 | 78% |
| District Tota | al | 66 | 52 | 14 | 21% | 433 | 159 | 274 | 63% |

| Juvenile Access to Counsel by County and Race/Ethnicity | | | | | | | | | | |
|--|--------------------|-------------------------------------|-------------------------|-------------------|-------------------|-------------------------------------|-------------------------|---|-------------------|--|
| | | | Criminal C | • | | Juvenile Court Cases | | | | |
| County | Race/ Ethnicity | Total Criminal Court Cases | # Without Counsel | # With Counsel | % With Counsel | Total Juvenile Court Cases | # Without Counsel | # With Counsel | % With Counsel | |
| | Am. Indian | 1 | 1 | 0 | 0% | | | | | |
| Banner | Black | 1 | 1 | 0 | 0% | | | | | |
| | Hispanic | 1 | 1 | 0 | 0% | | | | | |
| | Am. Indian | | | | | 4 | 0 | 4 | 100% | |
| D. D. U. | Hispanic | 1 | 1 | 0 | 0% | 7 | 5 | 2 | 29% | |
| Box Butte | White | 9 | 9 | 0 | 0% | 33 | 8 | 25 | 76% | |
| | Unknown | 2 | 2 | 0 | 0% | 7 | 1 | 6 | 86% | |
| | Hispanic | | | | | 1 | 0 | # With Counsel 4 2 25 | 100% | |
| Cheyenne | White | 1 | 1 | 0 | 0% | 9 | 1 | 8 | 89% | |
| | Unknown | | | | | 10 | 0 | 10 | 100% | |
| | Am. Indian | 1 | 1 | 0 | 0% | 19 | 5 | 14 | 74% | |
| | Black | | | | | 1 | 1 | 0 | 0% | |
| _ | Hispanic | | | | | 6 | 1 | 5 | 83% | |
| | White | 2 | 2 | 0 | 0% | 15 | 7 | 8 | 53% | |
| | Unknown | 6 | 3 | 3 | 50% | 9 | 5 | 5 14 7 1 0 0 1 5 8 7 8 5 4 4 0 3 10 0 7 10 0 1 10 | 44% | |
| | White | | | | | 3 | 0 | # With Counsel 4 2 25 6 1 8 10 14 0 5 8 4 3 7 1 3 9 5 1 9 0 0 22 34 1 83 5 | 100% | |
| Deuel | Unknown | 2 | 0 | 2 | 100% | | | | | |
| | White | 1 | 1 | 0 | 0% | 7 | 0 | # With Counsel 4 2 25 6 1 8 10 14 0 5 8 4 3 7 1 3 9 5 1 9 0 0 22 34 1 83 5 | 100% | |
| Garden | Unknown | | | | | 1 | 0 | 1 | 100% | |
| | Hispanic | | | | | 3 | 0 | 3 | 100% | |
| Kimball | White | | | | | 9 | 0 | 9 | 100% | |
| | White | 2 | 2 | 0 | 0% | 8 | 3 | # With Counsel 4 2 25 6 1 8 10 14 0 5 8 4 3 7 1 3 9 5 1 9 0 0 22 34 1 83 5 | 62% | |
| Morrill | Unknown | | | | | 1 | 0 | | 100% | |
| | Am. Indian | 3 | 2 | 1 | 33% | 10 | 1 | 9 | 90% | |
| | Asian/P.I. | | | | | 1 | 1 | 0 | 0% | |
| | Black | | | | | 1 | 1 | 0 | 0% | |
| Scotts Bluff | Hispanic | 9 | 7 | 2 | 22% | 52 | 30 | 22 | 42% | |
| | White | 14 | 11 | 3 | 21% | 65 | 31 | | 52% | |
| | Other | | | | | 2 | 1 | | 50% | |
| | Unknown | 7 | 4 | 3 | 43% | 133 | 50 | | 62% | |
| | Am. Indian | | | | | 10 | 5 | | 50% | |
| Sheridan | White | 2 | 2 | 0 | 0% | 6 | 2 | | 67% | |
| | Unknown | 1 | 1 | 0 | 0% | | | | | |

| Juvenile Access to Counsel by County and Race/Ethnicity | | | | | | | | | | |
|--|--------------------|-------------------------------------|-------------------------|-------------------|-------------------|-------------------------------------|-------------------------|-------------------|-------------------|--|
| County | | Criminal Court Cases | | | | | Juvenile Court Cases | | | |
| | Race/ Ethnicity | Total Criminal Court Cases | # Without Counsel | # With Counsel | % With Counsel | Total Juvenile Court Cases | # Without Counsel | # With Counsel | % With Counsel | |
| District Total | | 66 | 52 | 14 | 21% | 433 | 159 | 274 | 63% | |

Appendix I Nebraska Revised Statute 24-1007

Revised Statutes » Chapter 24 » 24-1007

24-1007. State Court Administrator; compile judicial workload statistics; how; juveniles in Nebraska's justice system; annual report; contents.

- (1) The State Court Administrator shall compile uniform and accurate statistics which will assist in the evaluation of judicial workloads. The judicial workload statistics shall be based on caseload numbers weighted by category of case. The judicial workload statistics shall be compiled annually for each district, county, and separate juvenile court judicial district in the state.
- (2) The State Court Administrator shall develop and provide an annual report to the Legislature and the Governor on juveniles in Nebraska's justice system. The report to the Legislature shall be provided electronically. For purposes of this section, juvenile has the same meaning as in section 43-245. The report shall include, but not be limited to, geographic and demographic information on the following:
- (a) Juveniles prosecuted in juvenile court under subdivision (1), (2), (3)(b), or (4) of section 43-247, including the total number of filings and adjudications;
- (b) Juveniles prosecuted in adult criminal court for felonies, misdemeanors, and traffic offenses. The information shall include juveniles sentenced to terms in adult jails and prisons and juveniles placed on adult probation;
- (c) The number of motions to transfer and the number of cases transferred to adult court from juvenile court and from adult criminal court to juvenile court;
- (d) Juveniles placed on juvenile probation, the number of juveniles on probation in out-of-home care, the number of juveniles completing probation, the number of motions to revoke probation and probation revocations, and the average length of time on probation;
- (e) Juveniles with and without access to counsel in juvenile and adult court, both appointed and retained; and
- (f) Rates of recidivism.

Source:

Laws 1995, LB 189, § 5;

Laws 2014, LB464, § 3.

Appendix II Administrative Office of Probation

The Probation information was collected from the Administrative Office of Probation's case management system, Nebraska Probation Application for community Safety (NPACS). Traditional probationers and Problem Solving Court probationers are included in this analysis. The following are explanations of the data.

- 1. Youth Level of Service/ Case Management Inventory (YLS/CMI) score: Youth Placed on Probation Initial Classification based on YLS/CMI Level provides an analysis of the number of youth whose first YLS/CMI score would place them in the Juvenile Community-Based Resource (JCBR) classification, or the Juvenile Community-Based Intervention (JCBI) classification. JCBR are commonly referred to as the low risk youth and their cases are managed accordingly, while the JCBI youth have scores of moderate high, high or very high. JCBI youth have more supervision requirements to address their high risk. Some youth do not have an YLS/CMI assessment completed before their probation is terminated. This can be due to a brief probation term, or successful completion of pre-adjudicated services.
- 2. CY16 Placed on Probation: the count of all youth that were formally placed on Probation between January 1, 2016 and December 31, 2016.
- 3. CY 16 Placed Out of Home: this information is a count of all youth who were placed in an out of home placement (OHP) at some point during the 2016 year. This information represents the number of youth that were out of home, not the number of placements. For example, one youth may be out of home in detention, move to a shelter and eventually transition home. The youth would be counted once even though they had two different OHP. One youth was placed in OHP on their 19th birthday prior to being released from Probation. That youth was included in the placed at 18 years old age bracket and then the appropriate gender, race and ethnicity group.
- 4. CY 16 Motion to Revoke: the count of all youth that received a motion to revoke on any of their active cases in 2016. A youth may have multiple court cases being processed concurrently, but the youth would only be counted once in this report.
- 5. CY 16 Revocations Only: the number of youth that had probation revoked on one or more cases. Individual youth are counted and not the number of cases that were revoked. When a motion to revoke is filed, the court has several options that they can pursue including: revoking the probation case and terminating the probation term, extending the probation term, sending the youth to YRTC and continuing probation after that placement, or dismissing the motion to revoke. For this category, only those youth whose cases were revoked and terminated are included. Further details regarding revocations can be found in the Juvenile Probation's Detailed Analysis.
- 6. CY 16 Successful Discharge: the number of youth who were successfully discharged from Probation, during 2016, on one or more court cases. Successful completion includes completion of pre-adjudication, pre-disposition, traditional probation, early release and YRTC probation. Length of Probation is provided in months. Some youth may be listed as discharged from probation without an official start date. These are youth that may have completed pre-adjudication or pre-dispositional services. These youth are not officially disposed to probation but there is a court case completion/discharge date entered because the court case is closed. Some youth will also appear to be discharged at 19 or later due to the time lapse between court proceeding and case closure. Youth can also be discharged past 19 years old if Nebraska Probation is providing interstate probation supervision.
- 7. CY 16 All Discharges YLS: this information contains a listing of youth that were discharged during the 2016 year. Age is presented at time of probation start (which may be prior to CY16), and age at time of discharge. Length of probation is displayed in months. Some youth may be listed as discharged from probation without an official start date. These are youth that may have completed pre-adjudication or pre-dispositional services. These youth are not officially disposed to probation but there is a court case completion/discharge date entered because the court case is closed. A final YLS/CMI score and classification is also provided for any analysis on the number of youth that were discharged at each level. It is not uncommon for there to be more youth at a JCBR level discharged as opposed to JCBI. This is due to the process of stepping high risk youth down to a lower supervision level before discharging them from probation.

Age calculations

- 1. Youth placed on probation: age at which their probation term began during that calendar year.
- 2. Out of home placement: age at the first admission to out of home placement during that calendar year.
- 3. Motions to Revoke: age at which the motion to revoke was filed/created during that calendar year.
- 4. Probation Revoked: age on the date which the disposition for the motion to revoke was applied during that calendar year.
- 5. Satisfactory Release: age on the date which the disposition for discharge from probation occurred during that calendar year.
- 6. Initial Risk Level: age at which their probation term began during that calendar year. Youth are assessed just prior to or after they begin their probation term. For consistency, the age when they began their probation term was calculated.
- 7. Final Risk Level: age on the date which the disposition for discharge from probation occurred during that calendar year. Youth may be assessed within six months of their release. For consistency, the age when they were discharged from probation was calculated and reported in regards to their final risk assessment level.
- 8. Length of Probation: age on the date which the disposition for discharge from probation occurred during that calendar year.

Appendix III § 1-1001. Uniform definitions of recidivism for Nebraska State Probation and Nebraska Problem-Solving Courts

For the purpose of accurately assessing post-program recidivism across justice programs, Nebraska State Probation and Nebraska Problem-Solving Courts shall utilize the following uniform definitions of recidivism for all adults and juveniles within their respective programs.

(A) Adults:

As applied to adults, recidivism shall mean a final conviction of a Class I or II misdemeanor, a Class IV felony or above, or a Class W misdemeanor based on a violation of state law or an ordinance of any city or village enacted in conformance with state law, within 3 years of being successfully released.

(B) Juveniles:

- (1) As applied to juveniles, recidivism shall mean that within 1 year of being successfully released from a probation or problem-solving court program the juvenile has:
 - (a) an adjudication pursuant to Neb. Rev. Stat. § 43-247(1) or (2).
- (b) for a juvenile 14 years or older, a final conviction for a Class W misdemeanor based on a violation of state traffic laws or ordinances of any city or village enacted in conformance with state law; or
 - (c) a prosecution and final conviction as an adult for any crimes set forth in subsection (A) above.
- (2) For juveniles that age out of the juvenile system within 1 year of program exit and who did not recidivate post-program as juveniles, the adult definition of post-program recidivism, including any drug-related or alcohol-related conviction, shall apply.
- § 1-1001 adopted September 25, 2013.