

# Problem-Solving Courts Quarterly Report:

Date Range: October 1 - December 31, 2021 (unless noted)

Race	# of Adults	# of Youths
American Indian or Alaskan Native	20	-
Asian or Pacific Islander	3	-
Black	53	2
Other	61	2
White	506	6
Unknown	1	-
Total	644	10

### **Current Population**

December 31, 2021

In Referral Adults: 71

Youth: 0

Average Supervision Cost (FY21) In Program
Adults: 644

Youth: 10

Adult - \$12.13 / day Youth - \$ 14.59 / day

Ethnicity	# of Adults	# of Youths
Hispanic Origin	80	1
Not of Hispanic Origin	563	9
Unknown	1	-
Total	644	10

15,484
Adult Drug Tests Collected

October - December 2021

159

Youth Drug Tests Collected

#### Access to Behavioral/Mental Health Services (Q4 2021)

#### Adult:

**238** individuals accessed financial assistance service dollars using

417 vouchers.

Total voucher amount:

\$477,638.50

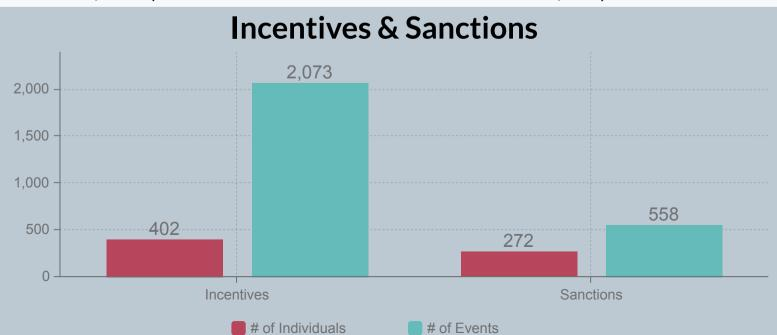
#### Youth:

7 individuals accessed financial assistance service dollars using

13 vouchers.

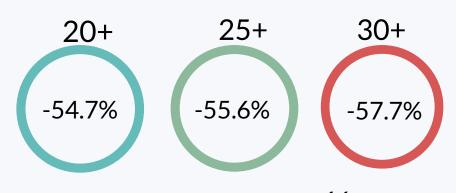
Total voucher amount:

\$ 26,640.15



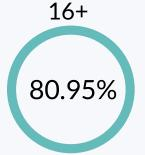
## **PSC Risk Reduction**

Initial Risk score on 1st LS/CMI and decrease in the average LS/CMI score between a graduated adult's first and last assessment.





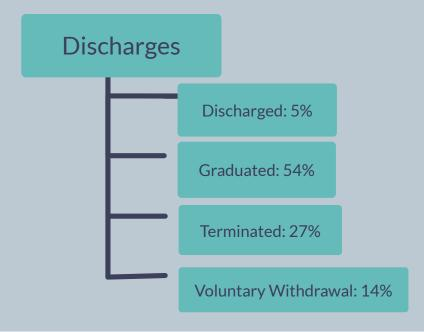
Initial Risk score on 1st YLS/CMI and decrease in the average YLS/CMI score between a graduated youth's first and last assessment.



of individuals graduated (October - December 2021)

# Successful Completions

Every successful PSC completion is one more productive and contributing member of their community.



### Statewide Recidivism Rate - Adult Only



of individuals who were successfully released from Problem-Solving Court, were found responsible for another qualifying offense within 3 years of their release. This current recidivism rate is reported as of December 31, 2021.