

Adult Probation Quarterly Report

Date Range:

Jan 1 - March 31, 2025 (unless noted)

	# of Probationers
6/30/2024	13,951
12/30/2024	13,998
3/31/2025	13,854

Source: Administrative Dashboard 3/31/2025

Adult Probation Population Trends, and Risk Assessments completed during the quarter

		Moderate to Low Risk
LS/CMI	58%	42%
NAPS	27%	73%

Adult Probation refers to individuals sentenced to a term of traditional probation including individuals sentenced to post-release supervision (PRS) Any data that excludes PRS will be noted as such

> **Average Supervision Cost** (FY23)

Traditional Probation \$3.81 / day Intensive Supervision \$5.33 / day AI \$14.90 / day

Alternatives to incarceration (AI) population includes PRS, Reframe, SSAS and TIP classifications.

Ethnicity	% of Probationers	
Hispanic Origin	22%	
Not of Hispanic Origin	78%	

	% of Probationers
American Indian or Alaska Native	543 (4%)
Asian Or Pacific Islander	175 (1%)
Black	1882 (14%)
Other	2317 (18%)
White	8284 (63%)



2,571

Investigations Ordered

Jan - Mar 2025

	Individuals Tested	
82,454	9,090	

20,550 # of Reporting Center Visits for All Probationers

4.374

of Individuals Served

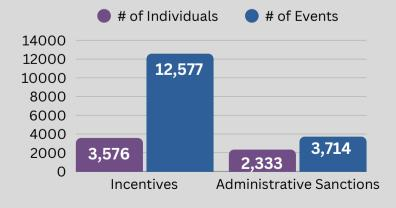
Average LS/CMI Score by Classification Group

Traditional Probation	Intensive Supervision	Reframe	SSAS
13.1	21.0	26.2	28.3
(N=4,010)	(N=3,981)	(N=204)	(N=544)

Traditional Probation; Intensive Supervision, SSAS - Specialized Substance Abuse Supervision Only current, active adults with a LS/CMI assessment are included by classification. Not all adults are required to have an LS/CMI assessment.

Incentives and Sanctions

Custodial Sanctions



# of Sanctions	# of Individuals	Average Custody Duration	Total Days Served
345	255	11	3,783

64%

of Motions to Revoke filed were due to New Law Violations



the remaining 36% were due to Technical Violations

83%

Jan - Mar 2025

of probation cases are

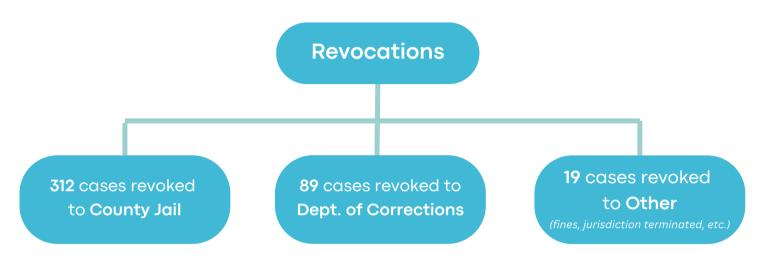
Not Revoked

Completed: 70% Unsatisfactory: 11%

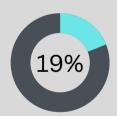
Revoked: 17%

Other: 2%

Completed includes completion of probation and early release.
Other includes death, district override, problem-solving court.



Statewide Recidivism Rate



of adults who were successfully discharged from Probation, were found responsible for another qualifying offense within three years of their release. This current recidivism rate is reported as of Mar 31, 2025. At this time, PRS cannot be separated within the recidivism data and are included in this percentage.

Recidivism by Risk Level

As predicted by the validated risk assessment tool, Level of Service/ Case Management Inventory (LS/CMI), the total population of low risk adults who discharge successfully between April 1, 2021 and April 1, 2022 (Supreme Court requires 3 years from date of release) recidivated at a lower rate than the total population of medium or high risk adults.

