Specialized Substance Abuse Supervision (SSAS)



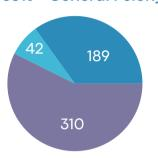
Quarterly Report:

Date Range: Jan 1 - March 31, 2025 (unless noted)

3 Types of SSAS Clients

57% - Felony Drug 8% - DUI-Third

35% - General Felony



541 Current Population (Mar 31, 2025)

SSAS is a specialized supervision model that works with high risk individuals, as an alternative to incarceration. This intensive case management approach, addresses individual client needs as it relates to their high risk substance use and behavioral health issues.

Ethnicity	# of Probationers
Hispanic Origin	92 (17%)
Not of Hispanic Origin	449 (83%)
Race	# of Probationers
American Indian or Alaskan Native	38 (7%)
Asian or Pacific Islander	12 (2%)
Black	77 (14%)
Other	66 (12%)
White	348 (64%)

7,849
Drug Tests Collected
527
of Individuals Tested



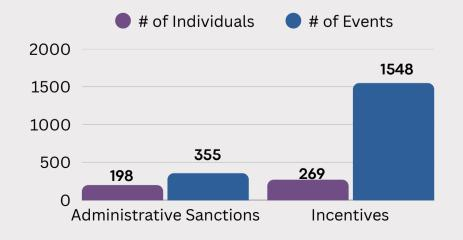
20,550 # of Reporting Center Visits for All Probationers

9 # of Individuals Served (CAM)

Average LS/CMI Score by Type of SSAS Client

DUI-3rd+ 26.6 General Felony 29.3 Felony Drug 28.5

Incentives and Sanctions



Custodial Sanctions

# of Sanctions	# of Individuals
79	56
Average Custody Duration	Total Days Served
7.5	591

Access to Behavioral/Mental Health Services (Q1 2025)

Evaluations:

20 individuals accessed financial assistance service dollars using 20 vouchers.

Total voucher amount: \$6.838.00



Treatment:

36 individuals accessed financial assistance service dollars using **55** youchers.

Total voucher amount:

\$65,770.00

85%

of Motions to Revoke filed were due to New Law Violations 59%

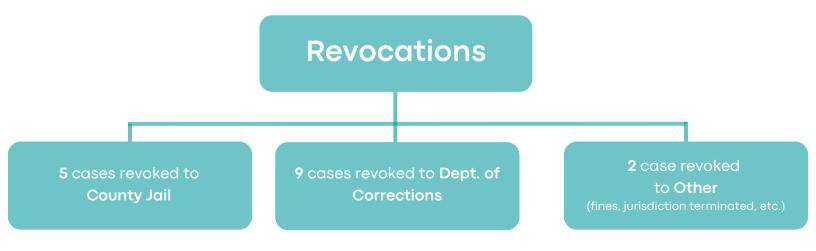
Completed: 31% Unsatisfactory: 26%

Revoked: 41% Other: 3%



the remaining 15% were due to Technical Violations of SSAS probation cases are **Not Revoked**

Completed includes completion of probation and early release. Other includes death, district override, problem-solving court.



Initial Risk score on 1st LS/CMI and decrease in the average LS/CMI score between a graduated adult's first and last assessment.





