

Juvenile Justice Reform Initiative: Quarterly Outcome Report

Date Range: October 1 - December 31, 2021 (unless noted)

Current Population

(December 31, 2021)

Male: 1,488

Delinguent: 1,317

Status: 171

Female: 657

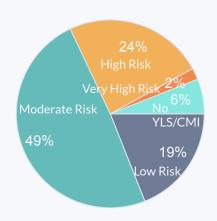
Delinquent: 500

Status: 157

\$34.54 / day

FY 21 Average Supervision Cost

2,145 **Current Population** (December 31, 2021)



Ethnicity	# of Juveniles
Hispanic Origin	567
Not of Hispanic Origin	1,578
Total	2,145
White	60%

American Indian or Alaskan Native

Asian or Pacific Islander

Maintain detention for only those youth who pose a significant risk to the community or risk to flee the jurisdiction of the court.

of youth, who were detained, met the criteria on the detention screening instrument.

Detention Screenings Conducted



Black

Other

47% of youth screened were released home or to an alternative.

15%

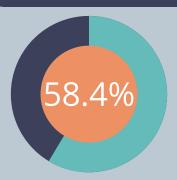
A higher percentage of youth will be involved in pro-social activities including school and employment.



66%

of youth that were discharged in the last 3 months reduced their risk in the education and employment domain. The discharged youth were initially placed on probation with a high YLS/CMI score for education and employment and have reduced their risk related to those key areas by the end of the probation term.

An increase in status youth who are diverted from the juvenile justice system or who receive a decreased term of probation supervision.



Status youth spend 58.4% less time on probation than delinquent youth.

Months

Delinguent



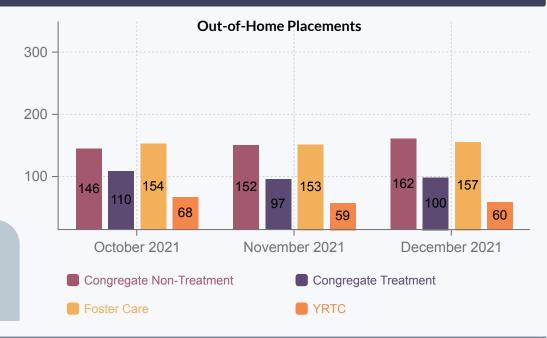
Months Status



of youth are supervised while at home. The remaining 25% are supervised in out-of-home placements, on December 31, 2021.

In the last 3 months

- 328 youth have accessed funds for **Community-Based Treatment** services.
- 809 youth have accessed funds for **Community-Based Non-Treatment** services.



Youth involved in the juvenile justice system will receive targeted supervision and services that reduce post-program recidivism.

Investigations Ordered

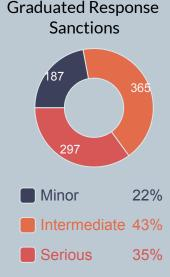
671
Drug Tests Collected
5098

of all youth released from Probation saw a decrease in their overall risk score.

of youth were successfully released from Probation.

2,873 GRADUATED RESPONSE

INCENTIVES



Statewide Recidivism Rate

19%

of youth that were successfully discharged from Probation, were found responsible for a subsequent qualifying adjudication within one year of their release. This current recidivism rate is reported as of December 31, 2021.

Recidivism by Risk Level

As predicted by the validated risk assessment tool, Youth Level of Risk/Case Management Inventory (YLS/CMI), the total population of low risk youth who discharged successfully between September 30, 2019 and September 30, 2020 recidivated at a lower rate than the total population of moderate or high risk youth.

